

Labor

29

PART 1910 (§ 1910.1000 to END)

Revised as of July 1, 1999

CONTAINING A CODIFICATION OF DOCUMENTS OF GENERAL APPLICABILITY AND FUTURE EFFECT

AS OF JULY 1, 1999

With Ancillaries

Published by the Office of the Federal Register National Archives and Records Administration

as a Special Edition of the Federal Register



U.S. GOVERNMENT PRINTING OFFICE WASHINGTON: 1999

Table of Contents

	Page
Explanation	v
Title 29:	
Subtitle B—Regulations Relating to Labor (Continued):	
Chapter XVII—Occupational Safety and Health Administration, Department of Labor	5
Finding Aids:	
Material Approved for Incorporation by Reference	541
Table of CFR Titles and Chapters	543
Alphabetical List of Agencies Appearing in the CFR	561
Table of OMB Control Numbers	571
List of CER Sections Affected	573

Cite this Code: CFR

To cite the regulations in this volume use title, part and section number. Thus, 29 CFR 1910.1000 refers to title 29, part 1910, section 1000.

Explanation

The Code of Federal Regulations is a codification of the general and permanent rules published in the Federal Register by the Executive departments and agencies of the Federal Government. The Code is divided into 50 titles which represent broad areas subject to Federal regulation. Each title is divided into chapters which usually bear the name of the issuing agency. Each chapter is further subdivided into parts covering specific regulatory areas.

Each volume of the Code is revised at least once each calendar year and issued on a quarterly basis approximately as follows:

Title 1 through Title 16	as of January 1
Title 17 through Title 27	
Title 28 through Title 41	
Title 42 through Title 50	

The appropriate revision date is printed on the cover of each volume.

LEGAL STATUS

The contents of the Federal Register are required to be judicially noticed (44 U.S.C. 1507). The Code of Federal Regulations is prima facie evidence of the text of the original documents (44 U.S.C. 1510).

HOW TO USE THE CODE OF FEDERAL REGULATIONS

The Code of Federal Regulations is kept up to date by the individual issues of the Federal Register. These two publications must be used together to determine the latest version of any given rule.

To determine whether a Code volume has been amended since its revision date (in this case, July 1, 1999), consult the "List of CFR Sections Affected (LSA)," which is issued monthly, and the "Cumulative List of Parts Affected," which appears in the Reader Aids section of the daily Federal Register. These two lists will identify the Federal Register page number of the latest amendment of any given rule.

EFFECTIVE AND EXPIRATION DATES

Each volume of the Code contains amendments published in the Federal Register since the last revision of that volume of the Code. Source citations for the regulations are referred to by volume number and page number of the Federal Register and date of publication. Publication dates and effective dates are usually not the same and care must be exercised by the user in determining the actual effective date. In instances where the effective date is beyond the cutoff date for the Code a note has been inserted to reflect the future effective date. In those instances where a regulation published in the Federal Register states a date certain for expiration, an appropriate note will be inserted following the text.

OMB CONTROL NUMBERS

The Paperwork Reduction Act of 1980 (Pub. L. 96-511) requires Federal agencies to display an OMB control number with their information collection request.

Many agencies have begun publishing numerous OMB control numbers as amendments to existing regulations in the CFR. These OMB numbers are placed as close as possible to the applicable recordkeeping or reporting requirements.

OBSOLETE PROVISIONS

Provisions that become obsolete before the revision date stated on the cover of each volume are not carried. Code users may find the text of provisions in effect on a given date in the past by using the appropriate numerical list of sections affected. For the period before January 1, 1986, consult either the List of CFR Sections Affected, 1949–1963, 1964–1972, or 1973–1985, published in seven separate volumes. For the period beginning January 1, 1986, a "List of CFR Sections Affected" is published at the end of each CFR volume.

INCORPORATION BY REFERENCE

What is incorporation by reference? Incorporation by reference was established by statute and allows Federal agencies to meet the requirement to publish regulations in the Federal Register by referring to materials already published elsewhere. For an incorporation to be valid, the Director of the Federal Register must approve it. The legal effect of incorporation by reference is that the material is treated as if it were published in full in the Federal Register (5 U.S.C. 552(a)). This material, like any other properly issued regulation, has the force of law.

What is a proper incorporation by reference? The Director of the Federal Register will approve an incorporation by reference only when the requirements of 1 CFR part 51 are met. Some of the elements on which approval is based are:

- (a) The incorporation will substantially reduce the volume of material published in the Federal Register.
- (b) The matter incorporated is in fact available to the extent necessary to afford fairness and uniformity in the administrative process.
- (c) The incorporating document is drafted and submitted for publication in accordance with 1 CFR part 51.

Properly approved incorporations by reference in this volume are listed in the Finding Aids at the end of this volume.

What if the material incorporated by reference cannot be found? If you have any problem locating or obtaining a copy of material listed in the Finding Aids of this volume as an approved incorporation by reference, please contact the agency that issued the regulation containing that incorporation. If, after contacting the agency, you find the material is not available, please notify the Director of the Federal Register, National Archives and Records Administration, Washington DC 20408, or call (202) 523–4534.

CFR INDEXES AND TABULAR GUIDES

A subject index to the Code of Federal Regulations is contained in a separate volume, revised annually as of January 1, entitled CFR INDEX AND FINDING AIDS. This volume contains the Parallel Table of Statutory Authorities and Agency Rules (Table I). A list of CFR titles, chapters, and parts and an alphabetical list of agencies publishing in the CFR are also included in this volume.

An index to the text of "Title 3—The President" is carried within that volume. The Federal Register Index is issued monthly in cumulative form. This index is based on a consolidation of the "Contents" entries in the daily Federal Register.

A List of CFR Sections Affected (LSA) is published monthly, keyed to the revision dates of the $50\ CFR$ titles.

REPUBLICATION OF MATERIAL

There are no restrictions on the republication of material appearing in the Code of Federal Regulations.

INQUIRIES

For a legal interpretation or explanation of any regulation in this volume, contact the issuing agency. The issuing agency's name appears at the top of odd-numbered pages.

For inquiries concerning CFR reference assistance, call 202–523–5227 or write to the Director, Office of the Federal Register, National Archives and Records Administration, Washington, DC 20408.

SALES

The Government Printing Office (GPO) processes all sales and distribution of the CFR. For payment by credit card, call 202–512–1800, M–F, 8 a.m. to 4 p.m. e.s.t. or fax your order to 202–512–2233, 24 hours a day. For payment by check, write to the Superintendent of Documents, Attn: New Orders, P.O. Box 371954, Pittsburgh, PA 15250–7954. For GPO Customer Service call 202–512–1803.

ELECTRONIC SERVICES

The full text of the Code of Federal Regulations, The United States Government Manual, the Federal Register, Public Laws, Weekly Compilation of Presidential Documents and the Privacy Act Compilation are available in electronic format at www.access.gpo.gov/nara ("GPO Access"). For more information, contact Electronic Information Dissemination Services, U.S. Government Printing Office. Phone 202–512–1530, or 888–293–6498 (toll–free). E–mail, gpoaccess@gpo.gov.

The Office of the Federal Register also offers a free service on the National Archives and Records Administration's (NARA) World Wide Web site for public law numbers, Federal Register finding aids, and related information. Connect to NARA's web site at www.nara.gov/fedreg. The NARA site also contains links to GPO Access.

RAYMOND A. MOSLEY,

Director,

Office of the Federal Register.

July 1, 1999.

THIS TITLE

Title 29—LABOR is composed of nine volumes. The parts in these volumes are arranged in the following order: parts 0-99, parts 100-499, parts 500-899, parts 900-1899, parts 1900-1910.999, part 1910.1000-End, parts 1911-1925, part 1926, and part 1927 to end. The contents of these volumes represent all current regulations codified under this title as of July 1, 1999.

The OMB control numbers for title 29 CFR part 1910 appear in §1910.8. For the convenience of the user, §1910.8 appears in the Finding Aids section of the volume containing §1910.1000 to the end.

Redesignation tables appear in the Finding Aids section of the eighth volume.

Subject indexes appear following the occupational safety and health standards (part 1910), and following the safety and health regulations for: Longshoring (part 1918), Gear Certification (part 1919), and Construction (part 1926).

For this volume, Shelley C. Featherson was Chief Editor. The Code of Federal Regulations publication program is under the direction of Frances D. McDonald, assisted by Alomha S. Morris.

Would you like to know...

if any changes have been made to the Code of Federal Regulations or what documents have been published in the Federal Register without reading the Federal Register every day? If so, you may wish to subscribe to the LSA (List of CFR Sections Affected), the Federal Register Index, or both.


LSA

The LSA (List of CFR Sections Affected) is designed to lead users of the Code of Federal Regulations to amendatory actions published in the Federal Register. The LSA is issued monthly in cumulative form. Entries indicate the nature of the changes—such as revised, removed, or corrected. \$27 per year.

Federal Register Index

The index, covering the contents of the daily Federal Register, is issued monthly in cumulative form. Entries are carried primarily under the names of the issuing agencies. Significant subjects are carried as cross-references. \$25 per year.

A finding aid is included in each publication which lists *Federal Register* page numbers with the date of publication in the *Federal Register*.



Superintendent of Do	cuments Subscription Order Form
LSA (List of CFR	following indicated subscriptions for one year: Sections Affected), (LCS) for \$27 per year. Index (FRSU) \$25 per year.
The total cost of my order is \$	(Includes regular shipping and handling.)
Price is subject to change. International customers please add 25%.	For privacy check box below: Do not make my name available to other mailers
Company or personal name	Check method of payment:☐ Check payable to Superintendent of Documents
Street address	GPO Deposit Account
City, State, ZIP code	☐ VISA ☐ MasterCard ☐ ☐ (expiration date)
Daytime phone with area code	Credit card No. (must be 20 digits)
Purchase order No. (optional)	Thank you for your order!
MosterCord V.SAT	Authorizing signature 1/97
Fax your orders (202) 512–2250	Mail To: Superintendent of Documents PO Box 371954
Phone your orders (202) 512-1800	Pittsburgh PA 15250-7954

Title 29—Labor

(This book contains Part 1910 (§1910.1000 to End))

SUBTITLE B—REGULATIONS RELATING TO LABOR (Continued)

Sebilibe Wedge Michelling to Empow (continue	<i>(</i> 1)
	Part
CHAPTER XVII—Occupational Safety and Health Administration, Department of Labor	1910

CROSS REFERENCES: Railroad Retirement Board: See Employees' Benefits, 20 CFR Chapter II.

Social Security Administration, Department of Health and Human Services: See Employees' Benefits, 20 CFR Chapter III.

EDITORIAL NOTE: Other regulations issued by the Department of Labor appear in 20 CFR Chapters I, IV, V, VI, VII and IX; 29 CFR Subtitle A, Chapters II, IV, V, XXV; 30 CFR Chapter I; 41 CFR Chapters 50, 60, and 61; 48 CFR Chapter 29. For Standards for a Merit System of Personnel Administration: See 5 CFR Part 900.

Subtitle B—Regulations Relating to Labor (Continued)

CHAPTER XVII—OCCUPATIONAL SAFETY AND HEALTH ADMINISTRATION, DEPARTMENT OF LABOR (Continued)

EDITORIAL NOTE: Chapter XVII is continued in the volumes containing 29 CFR Parts 1911 to 1925, Part 1926, and Part 1927 to End.

Page 7		<i>Part</i> 1910
499	Subject index for 29 CFR part 1910—Occupational safety and health standards	

PART 1910—OCCUPATIONAL SAFE-TY AND HEALTH STANDARDS (Continued)

Subpart Z—Toxic and Hazardous Substances

Sec.	
1910.1000	Air contaminants.
1910.1001	Asbestos.
1910.1002	Coal tar pitch volatiles; interpre-
tatio	n of term.
1910.1003	13 Carcinogens (4-Nitrobiphenyl,
etc.).	
1910.1004	alpha-Naphthylamine.
1910.1005	[Reserved]
1910.1006	Methyl chloromethyl ether.
1910.1007	3,'—Dichlorobenzidine (and its
salts)	
1910.1008	bis-Chloromethyl ether.
1910.1009	beta-Naphthylamine.
1910.1010	Benzidine.
1910.1011	4-Aminodiphenyl.
1910.1012	Ethyleneimine.
1910.1013	beta-Propiolactone.
1910.1014	2-Acetylaminofluorene.
1910.1015	4-Dimethylaminoazobenzene.
1910.1016	N-Nitrosodimethylamine.
1910.1017	Vinyl chloride.
1910.1018	Inorganic arsenic.
1910.1020	Access to employee exposure and
medio	cal records.
1910.1025	Lead.
1910.1027	Cadmium.
1910.1028	Benzene.
1910.1029	Coke oven emissions.
1910.1030	Bloodborne pathogens.
1910.1043	Cotton dust.
1910.1044	1,2-dibromo-3-chloropropane.
1910.1045	Acrylonitrile.
1910.1047	Ethylene oxide.
1910.1048	Formaldehyde.
1910.1050	Methylenedianiline.
1910.1051	1,3-Butadiene.
1910.1052	Methylene Chloride.
1910.1096	Ionizing radiation.
1910.1200	Hazard communication.
1910.1201	Retention of DOT markings, plac-

Subpart Z—Toxic and Hazardous Substances

1910.1450 Occupational exposure to haz-

Subject Index for 29 CFR Part 1910—Occu-

PATIONAL SAFETY AND HEALTH STAND-

ardous chemicals in laboratories.

ards and labels.

AUTHORITY: Sections 4 6 and 8 of the Occu-Actional Safety and Health Act of 1970 (29 U.S.C. 653, 655, 657); Secretary of Labor's Order No. 12-71 (36 FR 8754), 8-76 (41 FR 25059), 9-83 (48 FR 35736), or 6-96 (62 FR 111), as applicable; and 29 CFR part 1911.

All of subpart 7 issued under sec 6(b) of the Occupational Safety and Health Act, except those substances that have exposure limits listed in Tables Z-1, Z-2, and Z-3 of 29CFR 1910.1000. The latter were issued under sec. 6(a) (29 U.S.C. 655(a))

Section 1910.1000, Tables Z-1, Z-2 and Z-3 $\,$ also issued under 5 U.S.C. 553, Section 1910.1000 Tables Z-1, Z-2, and Z-3 not issued under 29 CFR part 1911 except for the arsenic (organic compounds), benzene, and cotton dust listings

Section 1910.1001 also issued under section 107 of the Contract Work Hours and Safety Standards Act (40 U.S.C. 333) and 5 U.S.C. 553.

Section 1910.1002 not issued under 29 U.S.C. 655 or 29 CFR part 1911; also issued under 5 U.S.C. 553.

Sections 1910.1018, 1910.1029 and 1910.1200 are also issued under 29 U.S.C. 653.

SOURCE: 39 FR 23502, June 27, 1974, unless otherwise noted. Redesignated at 40 FR 23072, May 28, 1975.

§1910.1000 Air contaminants.

An employee's exposure to any substance listed in Tables Z-1, Z-2, or Z-3 of this section shall be limited in accordance with the requirements of the following paragraphs of this section.

(a) Table Z-1—(1) Substances with limits preceded by "C"—Ceiling Values. An employee's exposure to any substance in Table Z-1, the exposure limit of which is preceded by a "C", shall at no time exceed the exposure limit given for that substance. If instantaneous monitoring is not feasible, then the ceiling shall be assessed as a 15-minute time weighted average exposure which shall not be exceeded at any time during the working day.

(2) Other substances—8-hour Time Weighted Averages. An employee's exposure to any substance in Table Z-1, the exposure limit of which is not preceded by a "C", shall not exceed the 8-hour Time Weighted Average given for that substance in any 8-hour work shift of a 40-hour work week.

(b) Table Z-2. An employee's exposure to any substance listed in Table Z-2 shall not exceed the exposure limits specified as follows:

(1) 8-hour time weighted averages. An employee's exposure to any substance listed in Table Z-2, in any 8-hour work shift of a 40-hour work week, shall not exceed the 8-hour time weighted average limit given for that substance in Table Z-2.

- (2) Acceptable ceiling concentrations. An employee's exposure to a substance listed in Table Z-2 shall not exceed at any time during an 8-hour shift the acceptable ceiling concentration limit given for the substance in the table, except for a time period, and up to a concentration not exceeding the maximum duration and concentration allowed in the column under "acceptable maximum peak above the acceptable ceiling concentration for an 8-hour shift."
- (3) Example. During an 8-hour work shift, an employee may be exposed to a concentration of Substance A (with a 10 ppm TWA, 25 ppm ceiling and 50 ppm peak) above 25 ppm (but never above 50 ppm) only for a maximum period of 10 minutes. Such exposure must be compensated by exposures to concentrations less than 10 ppm so that the cumulative exposure for the entire 8-hour work shift does not exceed a weighted average of 10 ppm.
- (c) Table Z-3. An employee's exposure to any substance listed in Table Z-3, in any 8-hour work shift of a 40-hour work week, shall not exceed the 8-hour time weighted average limit given for that substance in the table.
- (d) Computation formulae. The computation formula which shall apply to employee exposure to more than one substance for which 8-hour time weighted averages are listed in subpart Z of 29 CFR part 1910 in order to determine whether an employee is exposed over the regulatory limit is as follows:
- (1)(i) The cumulative exposure for an 8-hour work shift shall be computed as follows:

$$E = (C_a T_a + C_b T_b + \dots C_n T_n) \div 8$$

Where:

- \boldsymbol{E} is the equivalent exposure for the working shift.
- $\mbox{\bf C}$ is the concentration during any period of time $\mbox{\bf T}$ where the concentration remains constant.
- T is the duration in hours of the exposure at the concentration C.

The value of E shall not exceed the $8\mbox{-}hour$ time weighted average specified in subpart Z of 29 CFR part 1910 for the substance involved.

(ii) To illustrate the formula prescribed in paragraph (d)(1)(i) of this section, assume that Substance A has an 8-hour time weighted average limit of 100 ppm noted in Table Z-1. Assume

that an employee is subject to the following exposure:

Two hours exposure at 150 ppm Two hours exposure at 75 ppm Four hours exposure at 50 ppm

Substituting this information in the formula, we have

 $(2\times150+2\times75+4\times50)$ ÷8=81.25 ppm

Since $81.25~\rm ppm$ is less than $100~\rm ppm$, the 8-hour time weighted average limit, the exposure is acceptable.

(2)(i) In case of a mixture of air contaminants an employer shall compute the equivalent exposure as follows:

$$E_m = (C_1 \div L_1 + C_2 \div L_2) + \dots (C_n \div L_n)$$

Where:

 \boldsymbol{E}_{m} is the equivalent exposure for the mixture.

- C is the concentration of a particular contaminant.
- L is the exposure limit for that substance specified in subpart Z of 29 CFR part 1910. The value of $E_{\rm m}$ shall not exceed unity (1).
- (ii) To illustrate the formula prescribed in paragraph (d)(2)(i) of this section, consider the following exposures:

Substance	Actual con- centration of 8-hour ex- posure (ppm)	8-hour TWA PEL (ppm)
B	500 45 40	1,000 200 200

Substituting in the formula, we have:

 $E_{\rm m}{=}500{\div}1,000{+}45{\div}200{+}40{\div}200$

 E_m =0.500+0.225+0.200

 $E_m = 0.925$

Since $E_{\rm m}$ is less than unity (1), the exposure combination is within acceptable limits.

(e) To achieve compliance with paragraphs (a) through (d) of this section, administrative or engineering controls must first be determined and implemented whenever feasible. When such controls are not feasible to achieve full compliance, protective equipment or any other protective measures shall be used to keep the exposure of employees to air contaminants within the limits prescribed in this section. Any equipment and/or technical measures used for this purpose must be approved for each particular use by a competent industrial hygienist or other technically qualified person. Whenever respirators

are used, their use shall comply with 1910.134.
(f) *Effective dates*. The exposure limits specified have been in effect with the

method of compliance specified in paragraph (e) of this section since May 29, 1971.

TABLE Z-1-LIMITS FOR AIR CONTAMINANTS

TABLE Z=1—LIWITS FOR AIR CONTAINIIVANTS				
Substance	CAS No. (c)	ppm (a) 1	mg/m ³ (b) ¹	Skin designation
Acetaldehyde	75-07-0	200	360	
Acetic acid	64–19–7	10	25	
Acetic anhydride	108-24-7	5	20	
Acetone	67-64-1	1000	2400	
Acetonitrile	75-05-8	40	70	
2-Acetylaminofluorine; see 1910.1014	53-96-3			
Acetylene tetrabromide	79-27-6	1	14	
Acrolein	107-02-8	0.1	0.25	
Acrylamide	79-06-1		0.3	X
Acrylonitrile; see 1910.1045	107-13-1			
Aldrin	309-00-2		0.25	X
Allyl alcohol	107-18-6	2	5	X
Allyl chloride	107-05-1	1	3	
Allyl glycidyl ether (AGE)	106-92-3	(C)10	(C)45	
Allyl propyl disulfide	2179-59-1	2	12	
alpha-Alumina	1344-28-1			
Total dust			15	
Respirable fraction			5	
Aluminum, metal (as Al)	7429-90-5		_	
Total dust	0 00 0		15	
Respirable fraction			5	
4-Aminodiphenyl; see 1910.1011	92-67-1			
2-Aminoethanol; see Ethanolamine.	02 07 T			
2-Aminopyridine	504-29-0	0.5	2	
Ammonia	7664–41–7	50	35	
Ammonium sulfamate	7773-06-0	00	00	
Total dust	1113 00 0		15	
Respirable fraction			5	
n-Amyl acetate	628-63-7	100	525	
sec-Amyl acetate	626-38-0	125	650	
Aniline and homologs	62-53-3	5	19	X
Anisidine (o-, p-isomers)	29191–52–4	l	0.5	l x
Antimony and compounds (as Sb)	7440–36–0		0.5	^
ANTU (alpha Naphthylthiourea)	86-88-4		0.3	
Arsenic, inorganic compounds (as As); see 1910.1018	7440–38–2		0.0	
Arsenic, organic compounds (as As), see 1510.1010	7440-38-2		0.5	
Arsine	7784-42-1	0.05	0.2	
Asbestos; see 1910.1001	(4)	0.00	0.2	
Azinphos-methyl	86–50–0		0.2	X
Barium, soluble compounds (as Ba)	7440-39-3		0.5	
Barium sulfate	7727–43–7		0.0	
Total dust			15	
Respirable fraction			5	
Benomyl	17804-35-2			
Total dust			15	
Respirable fraction			5	
Benzene; see 1910.1028	71-43-2			
·				
See Table Z–2 for the limits applicable in the operations or sectors excluded in 1910.1028 ^d				
Benzidine; see 1910.1010	92-87-5			
p-Benzoquinone; see Quinone.				
Benzo(a)pyrene; see Coal tar pitch volatiles				
Benzoyl peroxide	94-36-0		5	
Benzyl chloride	100-44-7	1	5	
Beryllium and beryllium compounds (as Be)	7440-41-7		(2)	
Biphenyl; see Diphenyl.			''	
Bismuth telluride, Undoped	1304-82-1			
Total dust			15	
Respirable fraction			5	
Boron oxide	1303-86-2			
	1000 00 2			
Total dust	1000 00 2		15	
Total dust	7637-07-2		15 (C)3	
		(C)1 0.1		

TABLE Z-1—LIMITS FOR AIR CONTAMINANTS—Continued

TABLE Z=1—LIMITS FOR A	IR CONTAININ	ANTS—COITE	lueu	
Substance	CAS No. (c)	ppm (a) 1	mg/m ³ (b) ¹	Skin designation
Butadiene (1,3-Butadiene); See 29 CFR 1910.1051; 29 CFR 1910.19(l). Butanethiol; see Butyl mercaptan.	106–99–0	1 ppm/5 ppm STEL		
2-Butanone (Methyl ethyl ketone)	78-93-3	200	590	
2-Butoxyethanol	111-76-2	50	240	X
n-Butyl-acetate	123-86-4	150	710	
sec-Butyl acetate	105–46–4	200	950	
tert-Butyl acetate	540-88-5	200	950	
n-Butyl alcohol	71–36–3	100	300	
sec-Butyl alcoholtert-Butyl alcohol	78–92–2	150 100	450 300	
Butylamine	75–65–0 109–73–9	(C)5	(C)15	x
tert-Butyl chromate (as CrO ₃)	1189–85–1	(0)3	(C)0.1	l x
n-Butyl glycidyl ether (BGE)	2426-08-6	50	270	**
Butyl mercaptan	109-79-5	10	35	
p-tert-Butyltoluene	98-51-1	10	60	
Cadmium (as Cd); see 1910.1027	7440–43–9			
Calcium carbonate	1317–65–3			
Total dust			15	
Respirable fraction Calcium hydroxide	1305–62–0		5	
Total dust	1000-02-0		15	
Respirable fraction			5	
Calcium oxide	1305-78-8		5	
Calcium silicate	1344-95-2			
Total dust			15	
Respirable fraction	7770 40 0		5	
Calcium sulfate Total dust	7778–18–9		15	
Respirable fraction			5	
Camphor, synthetic	76-22-2		2	
Carbaryl (Sevin)	63-25-2		5	
Carbon black	1333-86-4		3.5	
Carbon dioxide	124–38–9	5000	9000	
Carbon disulfide	75–15–0	50	(2)	
Carbon monoxide Carbon tetrachloride	630-08-0	50	55	
Cellulose	56-23-5 9004-34-6		(²)	
Total dust	0004 04 0		15	
Respirable fraction			5	
Chlordane	57-74-9		0.5	X
Chlorinated camphene	8001–35–2		0.5	X
Chlorinated diphenyl oxide	55720-99-5	(0)4	0.5	
Chlorine	7782–50–5 10049–04–4	(C)1 0.1	(C)3 0.3	
Chlorine trifluoride	7790–91–2	(C)0.1	(C)0.4	
Chloroacetaldehyde	107-20-0	(C)1	(C)3	
a-Chloroacetophenone (Phenacyl chloride)	532-27-4	0.05	0.3	
Chlorobenzene	108-90-7	75	350	
o-Chlorobenzylidene malononitrile	2698-41-1	0.05	0.4	
Chlorobromomethane	74–97–5	200	1050	
2-Chloro-1,3-butadiene; see beta-Chloroprene. Chlorodiphenyl (42% Chlorine) (PCB)	53469–21–9		1	x
Chlorodiphenyl (54% Chlorine) (PCB)	11097-69-1		0.5	l
1-Chloro-2,3-epoxypropane; see Epichlorohydrin.	11007 00 1		0.0	^
2-Chloroethanol; see Ethylene chlorohydrin.				
Chloroethylene; see Vinyl chloride.				
Chloroform (Trichloromethane)	67–66–3	(C)50	(C)240	
bis(Chloromethyl) ether; see 1910.1008	542-88-1			
Chloromethyl methyl ether; see 1910.1006	107–30–2	20	400	
1-Chloro-1-nitropropane Chloropicrin	600–25–9 76–06–2	20 0.1	100 0.7	
beta-Chloroprene	126-99-8	25	90	X
2-Chloro-6-(trichloromethyl) pyridine	1929-82-4			
Total dust			15	
Respirable fraction			5	
Chromic acid and chromates (as CrO ₃)	(4)		(²)	
Chromium (II) compounds. (as Cr)	7//0 /7 2		0.5	
Chromium (III) compounds.	7440–47–3		0.5	
(as Cr)	7440-47-3		0.5	
Chromium metal and insol. salts (as Cr)	7440-47-3	l	1	l

TABLE Z-1—LIMITS FOR AIR CONTAMINANTS—Continued

Substance	CAS No. (c)	ppm (a) 1	mg/m ³ (b) ¹	Skin designation
Chrysene; see Coal tar pitch volatiles.				
Clopidol	2971-90-6			
Total dust			15	
Respirable fraction			5	
Coal dust (less than 5% SiO ₂), respirable fraction			(3)	
fraction.			()	
Coal tar pitch volatiles (benzene soluble fraction), anthra-	65966-93-2		0.2	
cene, BaP, phenanthrene, acridine, chrysene, pyrene.				
Cobalt metal, dust, and fume (as Co)	7440-48-4		0.1	
Coke oven emissions; see 1910.1029. Copper	7440–50–8			
Fume (as Cu)	7440-30-6		0.1	
Dusts and mists (as Cu)			1	
Cotton duste; see 1910.1043			1	
Crag herbicide (Sesone)	136-78-7			
Total dust			15	
Respirable fraction			5	
Cresol, all isomers	1319–77–3	5	22	X
Crotonaldehyde	123–73–9;	2	6	
Cumene	4170–30–3 98–82–8	50	245	X
Cyanides (as CN)	(4)	50	5	l â
Cyclohexane	110–82–7	300	1050	
Cyclohexanol	108–93–0	50	200	
Cyclohexanone	108-94-1	50	200	
Cyclohexene	110-83-8	300	1015	
Cyclopentadiene	542-92-7	75	200	
2,4-D (Dichlorophenoxyacetic acid)	94–75–7		10	
Decaborane	17702-41-9	0.05	0.3	X
Demeton (Systox)	8065-48-3		0.1	X
Diacetone alcohol (4-Hydroxy-4-methyl-2-pentanone)	123–42–2	50	240	
Diazomethane	334-88-3	0.2	0.4	
Diborane	19287–45–7	0.2	0.4	
1,2-Dibromo-3-chloropropane (DBCP); see 1910.1044	96–12–8	0.1	0.1	
1,2-Dibromoethane; see Ethylene dibromide.				
Dibutyl phosphate	107-66-4	1	5	
Dibutyl phthalate	84-74-2		5	
o-Dichlorobenzene	95–50–1	(C)50	(C)300	
p-Dichlorobenzene	106–46–7	75	450	
3,'-Dichlorobenzidine; see 1910.1007	91–94–1 75–71–8	1000	4950	
1,3-Dichloro-5,5-dimethyl hydantoin	118–52–5	1000	0.2	
Dichlorodiphenyltrichloroethane (DDT)	50-29-3		1	X
1,1-Dichloroethane	75–34–3	100	400	
1,2-Dichloroethane; see Ethylene dichloride.				
1,2-Dichloroethylene	540-59-0	200	790	
Dichloroethyl ether	111–44–4	(C)15	(C)90	X
Dichloromethane; see Methylene chloride.	75 40 4	4000	4000	
Dichloromonofluoromethane	75–43–4	1000	4200	
1,2-Dichloropropane; see Propylene dichloride.	594–72–9	(C)10	(C)60	
Dichlorotetrafluoroethane	76–14–2	1000	7000	
Dichlorvos (DDVP)	62–73–7		1	X
Dicyclopentadienyl iron	102–54–5			
Total dust			15	
Respirable fraction			5	
Dieldrin	60–57–1		0.25	X
Diethylamine	109-89-7	25	75	
2-Diethylaminoethanol	100–37–8	10	50	X
Diethyl ether; see Ethyl ether. Difluorodibromomethane	75–61–6	100	860	
Diglycidyl ether (DGE)	2238-07-5	(C)0.5	(C)2.8	
Dihydroxybenzene; see Hydroquinone.		(3)0.0	(5)2.0	
Diisobutyl ketone	108-83-8	50	290	
Diisopropylamine	108-18-9	5	20	X
4-Dimethylaminoazobenzene; see 1910.1015	60–11–7			
Dimethoxymethane; see Methylal.				
Dimethyl acetamide	127–19–5	10 10	35 18	X
Dimethylamine	124-40-3			

TABLE Z-1—LIMITS FOR AIR CONTAMINANTS—Continued

TABLE Z=1—LIMITS FOR AIR CONTAMINANTS—Continued						
Substance	CAS No. (c)	ppm (a) 1	mg/m ³ (b) ¹	Skin designation		
Dimethylaniline (N,N-Dimethylaniline)	121–69–7	5	25	X		
Dimethyl-1,2-dibromo-2,2-dichloroethyl phosphate Dimethylformamide	300–76–5 68–12–2	10	3 30	X		
2,6-Dimethyl-4-heptanone; see Diisobutyl ketone. 1,1-Dimethylhydrazine	57–14–7	0.5	1	X		
Dimethylphthalate	131–11–3		5			
Dimethyl sulfate	77–78–1	1	5	X		
Dinitrobenzene (all isomers)	F20 20 0		1	X		
(ortho) (meta)	528-29-0 99-65-0					
(para)	100-25-4					
Dinitro-o-cresol	534-52-1		0.2	X		
Dinitrotoluene	25321-14-6		1.5	X		
Dioxane (Diethylene dioxide)	123-91-1	100	360	X		
Diphenyl (Biphenyl) Diphenylmethane diisocyanate; see Methylene bisphenyl	92–52–4	0.2	1			
isocyanate.						
Dipropylene glycol methyl ether	34590-94-8	100	600	X		
Di-sec octyl phthalate (Di-(2-ethylhexyl) phthalate)	117–81–7		5			
Emery	12415–34–8					
Total dust			15			
Respirable fraction	72–20–8		5 0.1	X		
Epichlorohydrin	106-89-8	5	19	X		
EPN	2104-64-5		0.5	X		
1,2-Epoxypropane; see Propylene oxide. 2,3-Epoxy-1-propanol; see Glycidol.						
Ethanethiol; see Ethyl mercaptan. Ethanolamine	141–43–5	3	6			
2-Ethoxyethanol (Cellosolve)	110-80-5	200	740	X		
2-Ethoxyethyl acetate (Cellosolve acetate)	111–15–9	100	540	X		
Ethyl acetate	141–78–6	400	1400			
Ethyl acrylate	140-88-5	25	100	X		
Ethyl alcohol (Ethanol)	64–17–5	1000	1900			
EthylamineEthyl amyl ketone (5-Methyl-3-heptanone)	75–04–7 541–85–5	10 25	18 130			
Ethyl benzene	100-41-4	100	435			
Ethyl bromide	74–96–4	200	890			
Ethyl butyl ketone (3-Heptanone)	106-35-4	50	230			
Ethyl chloride	75-00-3	1000	2600			
Ethyl ether Ethyl formate	60–29–7 109–94–4	400 100	1200 300			
Ethyl mercaptan	75–08–1	(C)10	(C)25			
Ethyl silicate	78-10-4	100	850			
Ethylene chlorohydrin	107-07-3	5	16	X		
Ethylenediamine	107–15–3	10	25			
Ethylene dibromideEthylene dichloride (1,2-Dichloroethane)	106-93-4		(2) (2)			
Ethylene glycol dinitrate	107–06–2 628–96–6	(C)0.2	(C)1	X		
Ethylene glycol methyl acetate; see Methyl cellosolve acetate.	020 00 0	(0)0.2	(0).			
Ethyleneimine; see 1910.1012	151–56–4					
Ethylene oxide; see 1910.1047	75–21–8					
Ethylidene chloride; see 1,1-Dichloroethane. N-Ethylmorpholine	400 74 0	20	94	X		
Ferbam	100–74–3 14484–64–1	20	94	^		
Total dust	14404 04 1		15			
Ferrovanadium dust	12604-58-9		1			
Fluorides (as F)	(4)		2.5			
Fluorine	7782-41-4	0.1	0.2			
Fluorotrichloromethane (Trichlorofluoromethane)	75–69–4 50–00–0	1000	5600			
Formic acid	64–18–6	5	9			
Furfural	98-01-1	5	20	X		
Furfuryl alcohol	98-00-0	50	200			
Grain dust (oat, wheat, barley)			10			
Glycerin (mist)	56–81–5		4.5			
Total dustRespirable fraction			15 5			
Glycidol	556-52-5	50	150			
Glycol monoethyl ether; see 2-Ethoxyethanol.				l		

TABLE Z-1—LIMITS FOR AIR CONTAMINANTS—Continued

TABLE Z-1—LIMITS FOR A				Older de 1 11
Substance	CAS No. (c)	ppm (a) 1	mg/m ³ (b) ¹	Skin designation
Graphite, natural, respirable dust	7782–42–5		(3)	
Graphite, synthetic			15	
Respirable fraction			5	
Guthion; see Azinphos methyl.	40007.04.5			
Gypsum Total dust	13397–24–5		15	
Respirable fraction			5	
Hafnium	7440-58-6		0.5	
Heptachlor	76–44–8 142–82–5	500	0.5 2000	X
Heptane (n-Heptane) Hexachloroethane	67-72-1	1	10	x
Hexachloronaphthalene	1335–87–1		0.2	X
n-Hexane	110-54-3	500	1800	
2-Hexanone (Methyl n-butyl ketone)	591–78–6 108–10–1	100 100	410 410	
sec-Hexyl acetate	108-84-9	50	300	
Hydrazine	302-01-2	1	1.3	X
Hydrogen bromide	10035-10-6	3	10	
Hydrogen chloride	7647–01–0 74–90–8	(C)5 10	(C)7 11	×
Hydrogen fluoride (as F)	7664–39–3		(2)	
Hydrogen peroxide	7722–84–1	1	1.4	
Hydrogen selenide (as Se)	7783–07–5 7783–06–4	0.05	0.2 (2)	
Hydroquinone	123–31–9		2	
lodine	7553-56-2	(C)0.1	(C)1	
Iron oxide fume	1309–37–1	100	10	
Isoamyl acetate	123–92–2 123–51–3	100	525 360	
Isobutyl acetate	110-19-0	150	700	
Isobutyl alcohol	78–83–1	100	300	
Isopropyl acetate	78–59–1 108–21–4	25 250	140 950	
Isopropyl alcohol	67–63–0	400	980	
Isopropylamine	75–31–0	5	12	
Isopropyl ether	108–20–3 4016–14–2	500 50	2100 240	
Kaolin	1332–58–7	30	240	
Total dust			15	
Respirable fraction	462 E4 4		5	
KeteneLead, inorganic (as Pb); see 1910.1025	463–51–4 7439–92–1	0.5	0.9	
Limestone	1317–65–3			
Total dust			15	
Respirable fraction Lindane	58-89-9		5 0.5	X
Lithium hydride	7580–67–8		0.025	
L.P.G. (Liquefied petroleum gas)	68476-85-7	1000	1800	
Magnesite Total dust	546–93–0		15	
Respirable fraction			5	
Magnesium oxide fume	1309-48-4			
Total particulate	121–75–5		15	
Total dust	121-73-3		15	X
Maleic anhydride	108–31–6	0.25	1	
Manganese compounds (as Mn)	7439–96–5 7439–96–5		(C)5	
Manganese fume (as Mn)	1317–65–3		(C)5	
Total dust			15	
Respirable fraction	7420 07 0		5	
Mercury (aryl and inorganic) (as Hg)	7439–97–6 7439–97–6		(2) (2)	
Mercury (vapor) (as Hg)	7439–97–6		(2)	
Mesityl oxide	141–79–7	25	100	
Methanethiol; see Methyl mercaptan. Methoxychlor	72-43-5			
Total dust	, 2 - 40 - 0		15	
2-Methoxyethanol (Methyl cellosolve)	109-86-4	25	80	X
2-Methoxyethyl acetate (Methyl cellosolve acetate)	110–49–6 79–20–9	25 200	120 610	X
wieuryi acetate	19-20-9	200	. 010	1

TABLE Z-1—LIMITS FOR AIR CONTAMINANTS—Continued

Substance	CAS No. (c)	ppm (a) 1	mg/m ³ (b) ¹	Skin designation
Methyl acetylene (Propyne)	74–99–7	1000	1650	
Methyl acetylene-propadiene mixture (MAPP)		1000	1800	
Methyl acrylate	96–33–3	10	35	X
Methylal (Dimethoxy-methane)	109-87-5	1000	3100	
Methyl alcohol	67–56–1 74–89–5	200 10	260 12	
Methyl amyl alcohol; see Methyl isobutyl carbinol.	74-09-3	10	12	
Methyl n-amyl ketone	110-43-0	100	465	
Methyl bromide	74–83–9	(C)20	(C)80	X
Methyl butyl ketone; see 2-Hexanone.		, ,	, ,	
Methyl cellosolve; see 2-Methoxyethanol.				
Methyl cellosolve acetate; see 2-Methoxyethyl acetate.	74.07.0		(2)	
Methyl chloride	74–87–3 71–55–6	350	(²) 1900	
Methylcyclohexane	108-87-2	500	2000	
Methylcyclohexanol	25639-42-3	100	470	
o-Methylcyclohexanone	583-60-8	100	460	X
Methylene chloride	75-09-2		(2)	
Methyl ethyl ketone (MEK); see 2-Butanone.				
Methyl formate	107–31–3	100	250	×
Methyl hydrazine (Monomethyl hydrazine)	60–34–4 74–88–4	(C)0.2 5	(C)0.35 28	l â
Methyl isoamyl ketone	110–12–3	100	475	^
Methyl isobutyl carbinol	108–11–2	25	100	l x
Methyl isobutyl ketone; see Hexone.				
Methyl isocyanate	624-83-9	0.02	0.05	X
Methyl mercaptan	74–93–1	(C)10	(C)20	
Methyl methacrylate	80–62–6	100	410	
Methyl propyl ketone; see 2-Pentanone. alpha-Methyl styrene	98-83-9	(C)100	(C)480	
Methylene bisphenyl isocyanate (MDI)	101–68–8	(C)100 (C)0.02	(C)460 (C)0.2	
Mica; see Silicates.	101-00-0	(0)0.02	(0)0.2	
Molybdenum (as Mo)	7439-98-7			
Soluble compounds			5	
Insoluble compounds.				
Total dust			15	
Monomethyl aniline	100–61–8	2	9	X
Monomethyl hydrazine; see Methyl hydrazine. Morpholine	110–91–8	20	70	×
Naphtha (Coal tar)	8030–30–6	100	400	^
Naphthalene	91–20–3	10	50	
alpha-Naphthylamine; see 1910.1004	134-32-7			
beta-Naphthylamine; see 1910.1009	91–59–8			
Nickel carbonyl (as Ni)	13463-39-3	0.001	0.007	
Nickel, metal and insoluble compounds (as Ni)	7440-02-0		1	
Nickel, soluble compounds (as Ni)	7440–02–0 54–11–5		1 0.5	X
Nitric acid	7697–37–2	2	5	^
Nitric oxide	10102-43-9	25	30	
p-Nitroaniline	100-01-6	1	6	X
Nitrobenzene	98-95-3	1	5	X
p-Nitrochlorobenzene	100-00-5		1	X
4-Nitrodiphenyl; see 1910.1003	92–93–3	400	040	
Nitrogen dioxide	79–24–3	100	310	
Nitrogen dioxide	10102–44–0 7783–54–2	(C)5 10	(C)9 29	
Nitroglycerin	55-63-0	(C)0.2	(C)2	X
Nitromethane	75–52–5	100	250	, ,
1-Nitropropane	108-03-2	25	90	
2-Nitropropane	79-46-9	25	90	
N-Nitrosodimethylamine; see 1910.1016.				
Nitrotoluene (all isomers)	00.70.0	5	30	X
o-isomer	88-72-2			
m-isomerp-isomer	99–08–1 99–99–0			
Nitrotrichloromethane; see Chloropicrin.	33-33-0			
Octachloronaphthalene	2234-13-1		0.1	X
Octane	111–65–9	500	2350	
Oil mist, mineral	8012-95-1		5	
Osmium tetroxide (as Os)	20816-12-0		0.002	
Oxalic acid	144–62–7 7783–41–7		1	
		0.05	0.1	

TABLE Z-1—LIMITS FOR AIR CONTAMINANTS—Continued

Substance	CAS No. (c)	ppm (a) 1	mg/m ³ (b) ¹	Skin designation
Ozone	10028-15-6 4685-14-7; 1910-42-5; 2074-50-2	0.1	0.2 0.5	х
Parathion	56-38-2		0.1	Х
Particulates not otherwise regulated (PNOR) f.				
Total dust			15	
Respirable fractionPCB; see Chlorodiphenyl (42% and 54% chlorine).			5	
Pentaborane	19624-22-7	0.005	0.01	
Pentachloronaphthalene	1321–64–8		0.5	X
Pentachlorophenol	87–86–5		0.5	X
Pentaerythritol	115–77–5		15	
Respirable fraction			5	
Pentane	109-66-0	1000	2950	
2-Pentanone (Methyl propyl ketone)	107-87-9	200	700	
Perchloroethylene (Tetrachloroethylene) Perchloromethyl mercaptan	127–18–4 594–42–3	0.1	(2) 0.8	
Perchloryl fluoride	7616–94–6	3	13.5	
Petroleum distillates (Naphtha) (Rubber Solvent)		500	2000	
Phenol	108-95-2	5	19	X
p-Phenylene diamine	106-50-3	1	0.1	X
Phenyl ether, vaporPhenyl ether-biphenyl mixture, vapor	101–84–8	1	7	
Phenylethylene; see Styrene.			,	
Phenyl glycidyl ether (PGE)	122-60-1	10	60	
Phenylhydrazine	100-63-0	5	22	X
Phosdrin (Mevinphos)Phosgene (Carbonyl chloride)	7786–34–7 75–44–5	0.1	0.1 0.4	Х
Phosphine	7803–51–2	0.1	0.4	
Phosphoric acid	7664–38–2		1	
Phosphorus (yellow)	7723-14-0		0.1	
Phosphorus pentachloride	10026-13-8		1	
Phosphorus pentasulfidePhosphorus trichloride	1314-80-3	0.5	1 3	
Phthalic anhydride	7719–12–2 85–44–9	2	12	
Picloram	1918-02-1	_		
Total dust			15	
Respirable fraction	00 00 4		5	v
Picric acidPindone (2-Pivalyl-1,3-indandione)	88–89–1 83–26–1		0.1 0.1	X
Plaster of Paris	26499–65–0		0.1	
Total dust			15	
Respirable fraction			5	
Platinum (as Pt)	7440–06–4			
Metal Soluble salts			0.002	
Portland cement	65997-15-1		0.002	
Total dust			15	
Respirable fraction			5	
Propaneobeta-Propriolactone; see 1910.1013	74–98–6 57–57–8	1000	1800	
n-Propyl acetate	109-60-4	200	840	
n-Propyl alcohol	71–23–8	200	500	
n-Propyl nitrate	627-13-4	25	110	
Propylene dichloride	78–87–5	75	350	.,
Propylene imine	75–55–8	2	5	X
Propylene oxidePropyne; see Methyl acetylene.	75–56–9	100	240	
Pyrethrum	8003-34-7		5	
Pyridine	110-86-1	5	15	
Quinone	106–51–4	0.1	0.4	
RDX; see Cyclonite.	7440–16–6		0.1	
Rhodium (as Rh), metal fume and insoluble compounds Rhodium (as Rh), soluble compounds	7440–16–6 7440–16–6		0.1 0.001	
Ronnel	299–84–3		15	
Rotenone	83–79–4		5	
Rouge				
Total dust			15	
Respirable fraction			5 0.2	

TABLE Z-1—LIMITS FOR AIR CONTAMINANTS—Continued

TABLE Z=1—LIMITS FOR A	IR CONTAMIN	ANTS—Conti	nuea	
Substance	CAS No. (c)	ppm (a) 1	mg/m ³ (b) ¹	Skin designation
Selenium hexafluoride (as Se)	7783–79–1	0.05	0.4	
Silica, amorphous, precipitated and gel	112926-00-8		(3)	
Silica, amorphous, diatomaceous earth, containing less than	61790-53-2		(3)	
1% crystalline silica.				
Silica, crystalline cristobalite, respirable dust	14464-46-1		(3)	
Silica, crystalline quartz, respirable dust	14808-60-7		(3)	
Silica, crystalline tripoli (as quartz), respirable dust	1317–95–9 15468–32–3		(3) (3)	
Silica, fused, respirable dust	60676-86-0		(3)	
Silicates (less than 1% crystalline silica)	000.0 00 0		' '	
Mica (respirable dust)	12001-26-2		(3)	
Soapstone, total dust			(3)	
Soapstone, respirable dust			(3)	
Talc (containing asbestos); use asbestos limit; see 29			(3)	
CFR 1910.1001.	14007 00 0		(3)	
Talc (containing no asbestos), respirable dust	14807–96–6		(3)	
Silicon	7440–21–3			
Total dust	7440-21-3		15	
Respirable fraction			5	
Silicon carbide	409–21–2		-	
Total dust			15	
Respirable fraction			5	
Silver, metal and soluble compounds (as Ag)	7440–22–4		0.01	
Soapstone; see Silicates.	00.74.0		0.05	V
Sodium fluoroacetate	62–74–8 1310–73–2		0.05 2	Х
Starch	9005-25-8			
Total dust	3003 23 0		15	
Respirable fraction			5	
Stibine	7803-52-3	0.1	0.5	
Stoddard solvent	8052-41-3	500	2900	
Strychnine	57-24-9		0.15	
Styrene	100-42-5		(2)	
Sucrose	57–50–1			
Total dustRespirable fraction			15	
Sulfur dioxide	7446-09-5	5	5 13	
Sulfur hexafluoride	2551–62–4	1000	6000	
Sulfuric acid	7664–93–9		1	
Sulfur monochloride	10025-67-9	1	6	
Sulfur pentafluoride	5714-22-7	0.025	0.25	
Sulfuryl fluoride	2699-79-8	5	20	
Systox; see Demeton.				
2,4,5-T (2,4,5-trichlorophenoxyacetic acid)	93–76–5		10	
Talc; see Silicates. Tantalum, metal and oxide dust	7440–25–7		5	
TEDP (Sulfotep)	3689-24-5		0.2	х
Tellurium and compounds (as Te)	13494–80–9		0.1	^
Tellurium hexafluoride (as Te)	7783-80-4	0.02	0.2	
Temephos	3383-96-8			
Total dust			15	
Respirable fraction			5	
TEPP (Tetraethyl pyrophosphate)	107-49-3		0.05	X
Terphenyls	26140-60-3	(C)1	(C)9	
1,1,2,1-Tetrachloro-1,2-difluoroethane	76–11–9 76–12–0	500 500	4170 4170	
1,1,2,2-Tetrachloroethane	79–34–5	5	35	x
Tetrachloroethylene; see Perchloroethylene.	70 04 0			,
Tetrachloromethane; see Carbon tetrachloride.				
Tetrachloronaphthalene	1335-88-2		2	X
Tetraethyl lead (as Pb)	78-00-2		0.075	X
Tetrahydrofuran	109–99–9	200	590	
Tetramethyl lead (as Pb)	75–74–1		0.075	X
Tetramethyl succinonitrile	3333-52-6	0.5	3	Х
Tetral (2.4.6 Trinitrophonylmothylnitromina)	509-14-8	1	8	_
Tetryl (2,4,6-Trinitrophenylmethylnitramine)	479–45–8 7440–28–0		1.5 0.1	X X
4,4'-Thiobis (6-tert, Butyl-m-cresol)	96-69-5		0.1	^
Total dust	55 55 6		15	
Respirable fraction			5	
Thiram	137–26–8	l	5	

TABLE Z-1—LIMITS FOR AIR CONTAMINANTS—Continued

Substance	CAS No. (c)	ppm (a) 1	mg/m ³ (b) ¹	Skin designation
Tin, inorganic compounds (except oxides) (as Sn)	7440–31–5		2	
Tin, organic compounds (as Sn)	7440-31-5		0.1	
Titanium dioxide	13463-67-7			
Total dust			15	
Toluene	108-88-3		(2)	
Toluene-2,4-diisocyanate (TDI)	584-84-9	(C)0.02	(C)0.14	
o-Toluidine	95-53-4	5	22	l x
Toxaphene; see Chlorinated camphene.		_		
Tremolite; see Silicates.				
Tributyl phosphate	126-73-8		5	
1,1,1-Trichloroethane; see Methyl chloroform.				
1,1,2-Trichloroethane	79-00-5	10	45	l x
Trichloroethylene	79–01–6		(2)	
Trichloromethane; see Chloroform.			()	
Trichloronaphthalene	1321-65-9		5	X
1,2,3-Trichloropropane	96–18–4	50	300	
1,1,2-Trichloro-1,2,2-trifluoroethane	76–13–1	1000	7600	
Triethylamine	121-44-8	25	100	
Trifluorobromomethane	75–63–8	1000	6100	
2,4,6-Trinitrophenol; see Picric acid.	70 00 0	1000	0.00	
2,4,6-Trinitrophenylmethylnitramine; see Tetryl.				
2,4,6-Trinitrotoluene (TNT)	118–96–7		1.5	X
Triorthocresyl phosphate	78–30–8		0.1	^
Triphenyl phosphate	115–86–6		3	
Turpentine	8006-64-2	100	560	
Uranium (as U)	7440–61–1	100	000	
Soluble compounds	7440 01 1		0.05	
Insoluble compounds			0.25	
Vanadium	1314-62-1		0.20	
Respirable dust (as V ₂ O ₅)	.0 02 .		(C)0.5	
Fume (as V ₂ O ₅)			(C)0.1	
Vegetable oil mist			(0)0.1	
Total dust			15	
Respirable fraction			5	
Vinyl benzene; see Styrene.				
Vinyl chloride; see 1910.1017	75-01-4			
Vinyl cyanide; see Acrylonitrile.				
Vinyl toluene	25013-15-4	100	480	
Warfarin	81–81–2		0.1	
Xylenes (o-, m-, p-isomers)	1330–20–7	100	435	
Xylidine	1300-73-8	5	25	X
Yttrium	7440–65–5		1	
Zinc chloride fume	7646-85-7		1	
Zinc oxide fume	1314–13–2		5	
Zinc oxide	1314–13–2			
Total dust			15	
Respirable fraction			5	
Zinc stearate	557-05-1			
	007 00-1		15	
Total dust				
Total dust Respirable fraction			5	

¹The PELs are 8-hour TWAs unless otherwise noted; a (C) designation denotes a ceiling limit. They are to be determined from breathing-zone air samples.

(a) Parts of vapor or gas per million parts of contaminated air by volume at 25 ° C and 760 torr.

(b) Milligrams of substance per cubic meter of air. When entry is in this column only, the value is exact; when listed with a ppm

entry, it is approximate.

(c) The CAS number is for information only. Enforcement is based on the substance name. For an entry covering more than one metal compound, measured as the metal, the CAS number for the metal is given—not CAS numbers for the individual com-

one metal compound, measured as the metal, the CAS number for the metal is given—not CAS numbers for the individual compounds.

(d) The final benzene standard in 1910.1028 applies to all occupational exposures to benzene except in some circumstances the distribution and sale of fuels, sealed containers and pipelines, coke production, oil and gas drilling and production, natural gas processing, and the percentage exclusion for liquid mixtures; for the excepted subsegments, the benzene limits in Table Z–2 apply. See 1910.1028 for specific circumstances.

(e) This 8-hour TWA applies to respirable dust as measured by a vertical elutriator cotton dust sampler or equivalent instrument. The time-weighted average applies to the cottom waste processing operations of waste recycling (sorting, blending, cleaning and willowing) and garnetting. See also 1910.1043 for cotton dust limits applicable to other sectors.

(f) All inert or nuisance dusts, whether mineral, inorganic, or organic, not listed specifically by substance name are covered by the Particulates Not Otherwise Regulated (PNOR) limit which is the same as the inert or nuisance dust limit of Table Z–3.

2 See Table Z–2.

3 See Table Z–3.

4 Varies with compound.

⁴ Varies with compound.

TABLE Z-2

TABLE Z Z				
Substance	8-hour time weighted av-	Acceptable ceiling con-	above the acce	maximum peak ptable ceiling con- or an 8-hr shift
	erage	centration	Concentration	Maximum dura- tion
Benzene ^a (Z37.40–1969) Beryllium and beryllium compounds (Z37.29–1970) Cadmium fume ^b (Z37.5–1970) Cadmium dust ^b (Z37.5–1970)	10 ppm 2 μg/m³ 0.1 mg/m³ 0.2 mg/m³	25 ppm 5 μg/m³ 0.3 mg/m³ 0.6 mg/m³.	50 ppm 25 μg/m³	10 minutes. 30 minutes.
Carbon disulfide (Z37.3–1968)	20 ppm 10 ppm	30 ppm 25 ppm	100 ppm 200 ppm	30 minutes. 5 min. in any 4 hrs.
Chromic acid and chromates (Z37.7–1971)	20 ppm 50 ppm	1 mg/10m ³ . 30 ppm 100 ppm	50 ppm 200 ppm	5 minutes. 5 min. in any 3 hrs.
Fluoride as dust (Z37.28–1969) Formaldehyde; see 1910.1048 Hydrogen fluoride (Z37.28–1969) Hydrogen sulfide (Z37.2–1966)	2.5 mg/m ³ 3 ppm	20 ppm	50 ppm	10 mins. once,
				only if no other meas. exp. oc- curs.
Mercury (Z37.8–1971)	100 ppm	1 mg/10m ³ 200 ppm	300 ppm	5 mins. in any 3 hrs.
Methylene Chloride: See § 1919.52 Organo (alkyl) mercury (Z37.30–1969) Styrene (Z37.15–1969)	0.01 mg/m ³ 100 ppm	0.04 mg/m ³ 200 ppm	600 ppm	5 mins. in any 3
Tetrachloroethylene (Z37.22–1967)	100 ppm	200 ppm	300 ppm	5 mins. in any 3 hrs.
Toluene (Z37.12–1967)	200 ppm 100 ppm	300 ppm 200 ppm	500 ppm 300 ppm	10 minutes. 5 mins. in any 2 hrs.

TABLE Z-3-MINERAL DUSTS

Substance	mppcf a	mg/m³
Silica: Crystalline		
Overda (Decariable)	250 ь	10 mg/m ^{3 e}
Quartz (Respirable)	%SiO ₂ +5	% SiO ₂ + 2
		30 mg/m ³
Quartz (Total Dust)		% SiO ₂ + 2
Cristobalite: Use ½ the value calculated from the count or mass formulae for quartz		
Tridymite: Use ½ the value calculated from the formulae for quartz		80 mg/m ³
Amorphous, including natural diatomaceous earth	20	%SiO ₂
Silicates (less than 1% crystalline silica):		
Mica	20	
Soapstone	20 20°	
Talc (not containing asbestos)	200	
Tremolite, asbestiform (see 29 CFR 1910.1001).		
Portland cement	50	
Graphite (Natural)	15	
Coal Dust:		
Respirable fraction less than 5% SiO ₂		2.4 mg/m ³ °

a This standard applies to the industry segments exempt from the 1 ppm 8-hour TWA and 5 ppm STEL of the benzene standard at 1910.1028.
b This standard applies to any operations or sectors for which the Cadmium standard, 1910.1027, is stayed or otherwise not in effect.

TABLE Z-3-MINERAL DUSTS-Continued

Substance	mppcf a	mg/m³
Respirable fraction greater than 5% SiO ₂		10 mg/m³ e %SiO₂+2
Inert or Nuisance Dust: d Respirable fraction Total dust	15 50	5 mg/m ³ 15 mg/m ³

Note—Conversion factors - mppcf X 35.3 = million particles per cubic meter = particles per c.c.

^a Millions of particles per cubic foot of air, based on impinger samples counted by light-field techniques.

b The percentage of crystaline silica in the formula is the amount determined from airborne samples, except in those instances in which other methods have been shown to be applicable.

*Containing less than 1% quartz; if 1% quartz or more, use quartz limit.

d All inert or nuisance dusts, whether mineral, inorganic, or organic, not listed specifically by substance name are covered by this limit, which is the same as the Particulates Not Otherwise Regulated (PNOR) limit in Table Z-1.

Both concentration and percent quartz for the application of this limit are to be determined from the fraction passing a size-selector with the following characteristics:

Aerodynamic diameter (unit density sphere)	Percent passing selector
2	90 75 50 25 0

The measurements under this note refer to the use of an AEC (now NRC) instrument. The respirable fraction of coal dust is determined with an MRE; the figure corresponding to that of 2.4 mg/m^3 in the table for coal dust is $4.5 \text{ mg/m}^{3.K}$.

[58 FR 35340, June 30. 1993; 58 FR 40191, July 27, 1993, as amended at 61 FR 56831, Nov. 4, 1996; 62 FR 1600, Jan. 10, 1997; 62 FR 42018, Aug. 4, 1997]

§1910.1001 Asbestos.

- (a) Scope and application. (1) This section applies to all occupational exposures to asbestos in all industries covered by the Occupational Safety and Health Act, except as provided in paragraph (a)(2) and (3) of this section.
- (2) This section does not apply to construction work as defined in 29 CFR 1910.12(b). (Exposure to asbestos in construction work is covered by 29 CFR 1926.1101).
- (3) This section does not apply to shipbuilding repairing, and shipbreaking employments and related employments as defined in 29 CFR 1915.4. (Exposure to asbestos in these employments is covered by 29 CFR 1915.1001).

(b) Definitions.

Asbestos includes chrysotile, amosite, crocidolite. tremolite asbestos. anthophyllite asbestos, actinolite asbestos, and any of these minerals that have been chemically treated and/or altered.

Asbestos-containing material (ACM) means any material containing more than 1% asbestos.

Assistant Secretary means the Assistant Secretary of Labor for Occupational Safety and Health, U.S. Department of Labor, or designee.

Authorized person means any person authorized by the employer and required by work duties to be present in regulated areas.

Building/facility owner is the legal entity, including a lessee, which exercises control over management and record keeping functions relating to a building and/or facility in which activities covered by this standard take place.

Certified industrial hygienist (CIH) means one certified in the practice of industrial hygiene by the American Board of Industrial Hygiene.

Director means the Director of the National Institute for Occupational Safety and Health, U.S. Department of Health and Human Services, or des-

Employee exposure means that exposure to airborne asbestos that would occur if the employee were not using respiratory protective equipment.

Fiber means a particulate form of asbestos 5 micrometers or longer, with a

The percentage of crystalline silica in the formula is the amount determined from airborne samples, except in those instances

length-to-diameter ratio of at least 3 to 1.

High-efficiency particulate air (HEPA) filter means a filter capable of trapping and retaining at least 99.97 percent of 0.3 micrometer diameter mono-disperse particles.

Homogeneous area means an area of surfacing material or thermal system insulation that is uniform in color and texture.

Industrial hygienist means a professional qualified by education, training, and experience to anticipate, recognize, evaluate and develop controls for occupational health hazards.

PACM means "presumed asbestos containing material."

Presumed asbestos containing material means thermal system insulation and surfacing material found in buildings constructed no later than 1980. The designation of a material as "PACM" may be rebutted pursuant to paragraph (j) (8) of this section.

Regulated area means an area established by the employer to demarcate areas where airborne concentrations of asbestos exceed, or there is a reasonable possibility they may exceed, the permissible exposure limits.

Surfacing ACM means surfacing material which contains more than 1% asbestos

Surfacing material means material that is sprayed, troweled-on or otherwise applied to surfaces (such as acoustical plaster on ceilings and fireproofing materials on structural members, or other materials on surfaces for acoustical, fireproofing, and other purposes).

Thermal System Insulation (TSI) means ACM applied to pipes, fittings, boilers, breeching, tanks, ducts or other structural components to prevent heat loss or gain.

Thermal System Insulation ACM means thermal system insulation which contains more than 1% asbestos.

(c) Permissible exposure limit (PELS)—(1) Time-weighted average limit (TWA). The employer shall ensure that no employee is exposed to an airborne concentration of asbestos in excess of 0.1 fiber per cubic centimeter of air as an eight (8)-hour time-weighted average (TWA) as determined by the method

prescribed in Appendix A to this section, or by an equivalent method.

(2) Excursion limit. The employer shall ensure that no employee is exposed to an airborne concentration of asbestos in excess of 1.0 fiber per cubic centimeter of air (1 f/cc) as averaged over a sampling period of thirty (30) minutes as determined by the method prescribed in Appendix A to this section, or by an equivalent method.

(d) Exposure monitoring—(1) General. (i) Determinations of employee exposure shall be made from breathing zone air samples that are representative of the 8-hour TWA and 30-minute short-term exposures of each employee.

- (ii) Representative 8-hour TWA employee exposures shall be determined on the basis of one or more samples representing full-shift exposures for each shift for each employee in each job classification in each work area. Representative 30-minute short-term employee exposures shall be determined on the basis of one or more samples representing 30 minute exposures associated with operations that are most likely to produce exposures above the excursion limit for each shift for each job classification in each work area.
- (2) Initial monitoring. (i) Each employer who has a workplace or work operation covered by this standard, except as provided for in paragraphs (d)(2)(ii) and (d)(2)(iii) of this section, shall perform initial monitoring of employees who are, or may reasonably be expected to be exposed to airborne concentrations at or above the TWA permissible exposure limit and/or excursion limit.
- (ii) Where the employer has monitored after March 31, 1992, for the TWA permissible exposure limit and/or the excursion limit, and the monitoring satisfies all other requirements of this section, the employer may rely on such earlier monitoring results to satisfy the requirements of paragraph (d)(2)(i) of this section.
- (iii) Where the employer has relied upon objective data that demonstrate that asbestos is not capable of being released in airborne concentrations at or above the TWA permissible exposure limit and/or excursion limit under the expected conditions of processing, use,

or handling, then no initial monitoring is required.

- (3) Monitoring frequency (periodic monitoring) and patterns. After the initial determinations required by paragraph (d)(2)(i) of this section, samples shall be of such frequency and pattern as to represent with reasonable accuracy the levels of exposure of the employees. In no case shall sampling be at intervals greater than six months for employees whose exposures may reasonably be foreseen to exceed the TWA permissible exposure limit and/or excursion limit.
- (4) Changes in monitoring frequency. If either the initial or the periodic monitoring required by paragraphs (d)(2) and (d)(3) of this section statistically indicates that employee exposures are below the TWA permissible exposures limit and/or excursion limit, the employer may discontinue the monitoring for those employees whose exposures are represented by such monitoring.
- (5) Additional monitoring. Notwithstanding the provisions of paragraphs (d)(2)(ii) and (d)(4) of this section, the employer shall institute the exposure monitoring required under paragraphs (d)(2)(i) and (d)(3) of this section whenever there has been a change in the production, process, control equipment, personnel or work practices that may result in new or additional exposures above the TWA permissible exposure limit and/or excursion limit or when the employer has any reason to suspect that a change may result in new or additional exposures above the PEL and/or excursion limit.
- (6) Method of monitoring. (i) All samples taken to satisfy the monitoring requirements of paragraph (d) of this section shall be personal samples collected following the procedures specified in Appendix A.
- (ii) All samples taken to satisfy the monitoring requirements of paragraph (d) of this section shall be evaluated using the OSHA Reference Method (ORM) specified in Appendix A of this section, or an equivalent counting method.
- (iii) If an equivalent method to the ORM is used, the employer shall ensure that the method meets the following criteria:

- (A) Replicate exposure data used to establish equivalency are collected in side-by-side field and laboratory comparisons; and
- (B) The comparison indicates that 90% of the samples collected in the range 0.5 to 2.0 times the permissible limit have an accuracy range of plus or minus 25 percent of the ORM results at a 95% confidence level as demonstrated by a statistically valid protocol; and
- (C) The equivalent method is documented and the results of the comparison testing are maintained.
- (iv) To satisfy the monitoring requirements of paragraph (d) of this section, employers must use the results of monitoring analysis performed by laboratories which have instituted quality assurance programs that include the elements as prescribed in Appendix A of this section.
- (7) Employee notification of monitoring results. (i) The employer shall, within 15 working days after the receipt of the results of any monitoring performed under the standard, notify the affected employees of these results in writing either individually or by posting of results in an appropriate location that is accessible to affected employees.
- (ii) The written notification required by paragraph (d)(7)(i) of this section shall contain the corrective action being taken by the employer to reduce employee exposure to or below the TWA and/or excursion limit, wherever monitoring results indicated that the TWA and/or excursion limit had been exceeded.
- (e) Regulated Areas—(1) Establishment. The employer shall establish regulated areas wherever airborne concentrations of asbestos and/or PACM are in excess of the TWA and/or excursion limit prescribed in paragraph (c) of this section.
- (2) Demarcation. Regulated areas shall be demarcated from the rest of the workplace in any manner that minimizes the number of persons who will be exposed to asbestos.
- (3) *Access*. Access to regulated areas shall be limited to authorized persons or to persons authorized by the Act or regulations issued pursuant thereto.
- (4) Provision of respirators. Each person entering a regulated area shall be

supplied with and required to use a respirator, selected in accordance with paragraph (g)(2) of this section.

(5) Prohibited activities. The employer shall ensure that employees do not eat, drink, smoke, chew tobacco or gum, or apply cosmetics in the regulated areas.

- (f) Methods of compliance—(1) Engineering controls and work practices. (i) The employer shall institute engineering controls and work practices to reduce and maintain employee exposure to or below the TWA and/or excursion limit prescribed in paragraph (c) of this section, except to the extent that such controls are not feasible.
- (ii) Wherever the feasible engineering controls and work practices that can be instituted are not sufficient to reduce employee exposure to or below the TWA and/or excursion limit prescribed in paragraph (c) of this section, the employer shall use them to reduce employee exposure to the lowest levels achievable by these controls and shall supplement them by the use of respiratory protection that complies with the requirements of paragraph (g) of this section.
- (iii) For the following operations, wherever feasible engineering controls and work practices that can be instituted are not sufficient to reduce the employee exposure to or below the TWA and/or excursion limit prescribed in paragraph (c) of this section, the employer shall use them to reduce employee exposure to or below 0.5 fiber per cubic centimeter of air (as an eight-hour time-weighted average) or 2.5 fibers/cc for 30 minutes (short-term exposure) and shall supplement them by the use of any combination of respiratory protection that complies with the requirements of paragraph (g) of this section, work practices and feasible engineering controls that will reduce employee exposure to or below the TWA and to or below the excursion limit permissible prescribed in paragraph (c) of this section: Coupling cutoff in primary asbestos cement pipe manufacturing; sanding in primary and secondary asbestos cement sheet manufacturing; grinding in primary and secondary friction product manufacturing; carding and spinning in dry textile processes; and grinding and sanding in primary plastics manufacturing.

- (iv) Local exhaust ventilation. Local exhaust ventilation and dust collection systems shall be designed, constructed, installed, and maintained in accordance with good practices such as those found in the American National Standard Fundamentals Governing the Design and Operation of Local Exhaust Systems, ANSI Z9.2–1979.
- (v) Particular tools. All hand-operated and power-operated tools which would produce or release fibers of asbestos, such as, but not limited to, saws, scorers, abrasive wheels, and drills, shall be provided with local exhaust ventilation systems which comply with paragraph (f)(1)(iv) of this section.
- (vi) Wet methods. Insofar as practicable, asbestos shall be handled, mixed, applied, removed, cut, scored, or otherwise worked in a wet state sufficient to prevent the emission of airborne fibers so as to expose employees to levels in excess of the TWA and/or excursion limit, prescribed in paragraph (c) of this section, unless the usefulness of the product would be diminished thereby.

(vii) [Reserved]

- (viii) Particular products and operations. No asbestos cement, mortar, coating, grout, plaster, or similar material containing asbestos, shall be removed from bags, cartons, or other containers in which they are shipped, without being either wetted, or enclosed, or ventilated so as to prevent effectively the release of airborne fibers.
- (ix) Compressed air. Compressed air shall not be used to remove asbestos or materials containing asbestos unless the compressed air is used in conjunction with a ventilation system which effectively captures the dust cloud created by the compressed air.
- (x) Flooring. Sanding of asbestos-containing flooring material is prohibited.
- (2) Compliance program. (i) Where the TWA and/or excursion limit is exceeded, the employer shall establish and implement a written program to reduce employee exposure to or below the TWA and to or below the excursion limit by means of engineering and work practice controls as required by paragraph (f)(1) of this section, and by the use of respiratory protection where

required or permitted under this section.

(ii) Such programs shall be reviewed and updated as necessary to reflect significant changes in the status of the employer's compliance program.

- (iii) Written programs shall be submitted upon request for examination and copying to the Assistant Secretary, the Director, affected employees and designated employee representatives.
- (iv) The employer shall not use employee rotation as a means of compliance with the TWA and/or excursion limit.
- (3) Specific compliance methods for brake and clutch repair:
- (i) Engineering controls and work practices for brake and clutch repair and service. During automotive brake and clutch inspection, disassembly, repair and assembly operations, the employer shall institute engineering controls and work practices to reduce employee exposure to materials containing asbestos using a negative pressure enclosure/HEPA vacuum system method or low pressure/wet cleaning method, which meets the detailed requirements set out in Appendix F to this section. The employer may also comply using an equivalent method which follows written procedures which the employer demonstrates can achieve results equivalent to Method A in Appendix F to this section. For facilities in which no more than 5 pair of brakes or 5 clutches are inspected, disassembled, repaired, or assembled per week, the method set forth in paragraph [D] of Appendix F to this section may be used.
- (ii) The employer may also comply by using an equivalent method which follows written procedures, which the employer demonstrates can achieve equivalent exposure reductions as do the two "preferred methods." Such demonstration must include toring data conducted under workplace conditions closely resembling the process, type of asbestos containing materials, control method, work practices and environmental conditions which the equivalent method will be used, or objective data, which document that under all reasonably foreseeable conditions of brake and clutch repair appli-

- cations, the method results in exposures which are equivalent to the methods set out in Appendix F to this section.
- (g) Respiratory protection—(1) General. For employees who use respirators required by this section, the employer must provide respirators that comply with the requirements of this paragraph. Respirators must be used during:
- (i) Periods necessary to install or implement feasible engineering and work-practice controls.
- (ii) Work operations, such as maintenance and repair activities, for which engineering and work-practice controls are not feasible.
- (iii) Work operations for which feasible engineering and work-practice controls are not yet sufficient to reduce employee exposure to or below the TWA and/or excursion limit.
 - (iv) Emergencies.
- (2) Respirator program. (i) The employer must implement a respiratory protection program in accordance with 29 CFR 1910.134 (b) through (d) (except (d)(1)(iii)), and (f) through (m).
- (ii) The employer must provide a tight-fitting, powered, air-purifying respirator instead of any negative-pressure respirator specified in Table 1 of this section when an employee chooses to use this type of respirator and the respirator provides adequate protection to the employee.
- (iii) No employee must be assigned to tasks requiring the use of respirators if, based on their most recent medical examination, the examining physician determines that the employee will be unable to function normally using a respirator, or that the safety or health of the employee or other employees will be impaired by the use of a respirator. Such employees must be assigned to another job or given the opportunity to transfer to a different position, the duties of which they can perform. If such a transfer position is available, the position must be with the same employer, in the same geographical area, and with the same seniority, status, and rate of pay the employee had just prior to such transfer.

(3) Respirator selection. The employer priate respirator from Table 1 of this must select and provide the approsection.

TABLE 1—RESPIRATORY PROTECTION FOR ASBESTOS FIBERS

Airborne concentration of asbestos or conditions of use	Required respirator
Not in excess of 1 f/cc (10 X PEL)	Half-mask air purifying respirator other than a disposable respirator, equipped with high efficiency filters.
Not in excess of 5 f/cc (50 X PEL)	Full facepiece air-purifying respirator equipped with high efficiency filters.
Not in excess of 10 f/cc (100 X PEL)	Any powered air-purifying respirator equipped with high efficiency filters or any supplied air respirator operated in continuous flow mode.
Not in excess of 100 f/cc (1,000 X PEL)	Full facepiece supplied air respirator operated in pressure demand mode.
Greater than 100 f/cc (1,000 X PEL) or unknown concentration.	Full facepiece supplied air respirator operated in pressure demand mode, equipped with an auxiliary positive pressure self-contained breathing apparatus.

NOTE: a. Respirators assigned for high environmental concentrations may be used at lower concentrations, or when required respirator use is independent of concentration.

b. A high efficiency filter means a filter that is at least 99.97 percent efficient against mono-dispersed particles of 0.3 micrometers in diameter or larger.

- (h) Protective work clothing and equipment—(1) Provision and use. If an employee is exposed to asbestos above the TWA and/or excursion limit, or where the possibility of eye irritation exists, the employer shall provide at no cost to the employee and ensure that the employee uses appropriate protective work clothing and equipment such as, but not limited to:
- (i) Coveralls or similar full-body work clothing;
- (ii) Gloves, head coverings, and foot coverings; and
- (iii) Face shields, vented goggles, or other appropriate protective equipment which complies with 1910.133 of this Part.
- (2) Removal and storage. (i) The employer shall ensure that employees remove work clothing contaminated with asbestos only in change rooms provided in accordance with paragraph (i)(1) of this section.
- (ii) The employer shall ensure that no employee takes contaminated work clothing out of the change room, except those employees authorized to do so for the purpose of laundering, maintenance, or disposal.
- (iii) Contaminated work clothing shall be placed and stored in closed containers which prevent dispersion of the asbestos outside the container.
- (iv) Containers of contaminated protective devices or work clothing which are to be taken out of change rooms or the workplace for cleaning, maintenance or disposal, shall bear labels in accordance with paragraph (j)(4) of this section.

- (3) Cleaning and replacement. (i) The employer shall clean, launder, repair, or replace protective clothing and equipment required by this paragraph to maintain their effectiveness. The employer shall provide clean protective clothing and equipment at least weekly to each affected employee.
- (ii) The employer shall prohibit the removal of asbestos from protective clothing and equipment by blowing or shaking. (iii) Laundering of contaminated clothing shall be done so as to prevent the release of airborne fibers of asbestos in excess of the permissible exposure limits prescribed in paragraph (c) of this section.
- (iv) Any employer who gives contaminated clothing to another person for laundering shall inform such person of the requirement in paragraph (h)(3)(iii) of this section to effectively prevent the release of airborne fibers of asbestos in excess of the permissible exposure limits.
- (v) The employer shall inform any person who launders or cleans protective clothing or equipment contaminated with asbestos of the potentially harmful effects of exposure to asbestos.
- (vi) Contaminated clothing shall be transported in sealed impermeable bags, or other closed, impermeable containers, and labeled in accordance with paragraph (j) of this section.
- (i) Hygiene facilities and practices—(1) Change rooms. (i) The employer shall provide clean change rooms for employees who work in areas where their airborne exposure to asbestos is above the TWA and/or excursion limit.

- (ii) The employer shall ensure that change rooms are in accordance with 1910.141(e) of this part, and are equipped with two separate lockers or storage facilities, so separated as to prevent contamination of the employee's street clothes from his protective work clothing and equipment.
- (2) Showers. (i) The employer shall ensure that employees who work in areas where their airborne exposure is above the TWA and/or excursion limit, shower at the end of the work shift.
- (ii) The employer shall provide shower facilities which comply with 1910.141(d)(3) of this part.
- (iii) The employer shall ensure that employees who are required to shower pursuant to paragraph (i)(2)(i) of this section do not leave the workplace wearing any clothing or equipment worn during the work shift.
- (3) Lunchrooms. (i) The employer shall provide lunchroom facilities for employees who work in areas where their airborne exposure is above the TWA and/or excursion limit.
- (ii) The employer shall ensure that lunchroom facilities have a positive pressure, filtered air supply, and are readily accessible to employees.
- (iii) The employer shall ensure that employees who work in areas where their airborne exposure is above the PEL and/or excursion limit wash their hands and faces prior to eating, drinking or smoking.
- (iv) The employer shall ensure that employees do not enter lunchroom facilities with protective work clothing or equipment unless surface asbestos fibers have been removed from the clothing or equipment by vacuuming or other method that removes dust without causing the asbestos to become airborne.
- (4) Smoking in work areas. The employer shall ensure that employees do not smoke in work areas where they are occupationally exposed to asbestos because of activities in that work area.
- (j) Communication of hazards to employees—Introduction. This section applies to the communication of information concerning asbestos hazards in general industry to facilitate compliance with this standard. Asbestos exposure in general industry occurs in a wide variety of industrial and commer-

- cial settings. Employees who manufacture asbestos-containing products may be exposed to asbestos fibers. Employees who repair and replace automotive brakes and clutches may be exposed to asbestos fibers. In addition, employees engaged in housekeeping activities in industrial facilities with asbestos product manufacturing operations, and in public and commercial buildings with installed asbestos containing materials may be exposed to asbestos fibers. Most of these workers are covered by this general industry standard, with the exception of state or local governmental employees in non-state plan states. It should be noted that employees who perform housekeeping activities during and after construction activities are covered by the asbestos construction standard, 29 CFR 1926.1101, formerly 1926.58. However, housekeeping employees, regardless of industry designation, should know whether building components they maintain may expose them to asbestos. The same hazard communication provisions will protect employees who perform housekeeping operations in all three asbestos standards; general industry, construction, and shipyard employment. As noted in the construction standard, building owners are often the only and/or best source of information concerning the presence of previously installed asbestos containing building materials. Therefore they, along with employers of potentially exposed employees, are assigned specific information conveying and retention duties under this section.
- (1) Installed Asbestos Containing Material. Employers and building owners are required to treat installed TSI and sprayed on and troweled-on surfacing materials as ACM in buildings constructed no later than 1980 for purposes of this standard. These materials are designated "presumed ACM or PACM", and are defined in paragraph (b) of this section. Asphalt and vinyl flooring material installed no later than 1980 also must be treated as asbestos-containing. The employer or building owner may demonstrate that PACM and flooring material do not contain asbestos by complying with paragraph (j)(8)(iii) of this section.

- (2) Duties of employers and building and facility owners. (i) Building and facility owners shall determine the presence, location, and quantity of ACM and/or PACM at the work site. Employers and building and facility owners shall exercise due diligence in complying with these requirements to inform employers and employees about the presence and location of ACM and PACM.
- (ii) Building and facility owners shall maintain records of all information required to be provided pursuant to this section and/or otherwise known to the building owner concerning the presence, location and quantity of ACM and PACM in the building/facility. Such records shall be kept for the duration of ownership and shall be transferred to successive owners.
- (iii) Building and facility owners shall inform employers of employees, and employers shall inform employees who will perform housekeeping activities in areas which contain ACM and/or PACM of the presence and location of ACM and/or PACM in such areas which may be contacted during such activities.
- (3) Warning signs—(i) Posting. Warning signs shall be provided and displayed at each regulated area. In addition, warning signs shall be posted at all approaches to regulated areas so that an employee may read the signs and take necessary protective steps before entering the area.
- (ii) Sign specifications. (A) The warning signs required by paragraph (j)(3) of this section shall bear the following information:

DANGER

ASBESTOS

CANCER AND LUNG DISEASE HAZARD

AUTHORIZED PERSONNEL ONLY

(B) In addition, where the use of respirators and protective clothing is required in the regulated area under this section, the warning signs shall include the following:

RESPIRATORS AND PROTECTIVE CLOTHING

ARE REQUIRED IN THIS AREA (iii) [Reserved]

- (iv) The employer shall ensure that employees working in and contiguous to regulated areas comprehend the warning signs required to be posted by paragraph (j)(3)(i) of this section. Means to ensure employee comprehension may include the use of foreign languages, pictographs and graphics.
- (v) At the entrance to mechanical rooms/areas in which employees reasonably can be expected to enter and which contain ACM and/or PACM, the building owner shall post signs which identify the material which is present, its location, and appropriate work practices which, if followed, will ensure that ACM and/or PACM will not be disturbed. The employer shall ensure, to the extent feasible, that employees who come in contact with these signs can comprehend them. Means to ensure employee comprehension may include the use of foreign languages, pictographs, graphics, and awareness train-
- (4) Warning labels—(i) Labeling. Warning labels shall be affixed to all raw materials, mixtures, scrap, waste, debris, and other products containing asfibers, or to their tainers.When a building owner or employer identifies previously installed ACM and/or PACM, labels or signs shall be affixed or posted so that employees will be notified of what materials contain ACM and/or PACM. The employer shall attach such labels in areas where they will clearly be noticed by employees who are likely to be exposed, such as at the entrance to mechanical room/ areas. Signs required by paragraph (j)(3) of this section may be posted in lieu of labels so long as they contain information required for labelling.
- (ii) Label specifications. The labels shall comply with the requirements of 29 CFR 1910.1200(f) of OSHA's Hazard Communication standard, and shall include the following information:

DANGER

CONTAINS ASBESTOS FIBERS

AVOID CREATING DUST

CANCER AND LUNG DISEASE HAZARD

(5) Material safety data sheets. Employers who are manufacturers or importers of asbestos or asbestos products

- shall comply with the requirements regarding development of material safety data sheets as specified in 29 CFR 1910.1200(g) of OSHA's Hazard Communication standard, except as provided by paragraph (j)(6) of this section.
- (6) The provisions for labels required by paragraph (j)(4) of this section or for material safety data sheets required by paragraph (j)(5) of this section do not apply where:
- (i) Asbestos fibers have been modified by a bonding agent, coating, binder, or other material provided that the manufacturer can demonstrate that during any reasonably foreseeable use, handling, storage, disposal, processing, or transportation, no airborne concentrations of fibers of asbestos in excess of the TWA permissible exposure level and/or excursion limit will be released or
- (ii) Asbestos is present in a product in concentrations less than 1.0%.
- (7) Employee information and training.
 (i) The employer shall institute a training program for all employees who are exposed to airborne concentrations of asbestos at or above the PEL and/or excursion limit and ensure their participation in the program.
- (ii) Training shall be provided prior to or at the time of initial assignment and at least annually thereafter.
- (iii) The training program shall be conducted in a manner which the employee is able to understand. The employer shall ensure that each employee is informed of the following:
- (A) The health effects associated with asbestos exposure:
- (B) The relationship between smoking and exposure to asbestos producing lung cancer:
- (C) The quantity, location, manner of use, release, and storage of asbestos, and the specific nature of operations which could result in exposure to asbestos;
- (D) The engineering controls and work practices associated with the employee's job assignment;
- (E) The specific procedures implemented to protect employees from exposure to asbestos, such as appropriate work practices, emergency and clean-up procedures, and personal protective equipment to be used;

- (F) The purpose, proper use, and limitations of respirators and protective clothing, if appropriate;
- (G) The purpose and a description of the medical surveillance program required by paragraph (l) of this section;
- (H) The content of this standard, including appendices.
- (I) The names, addresses and phone numbers of public health organizations which provide information, materials, and/or conduct programs concerning smoking cessation. The employer may distribute the list of such organizations contained in Appendix I to this section, to comply with this requirement
- (J) The requirements for posting signs and affixing labels and the meaning of the required legends for such signs and labels.
- (iv) The employer shall also provide, at no cost to employees who perform housekeeping operations in an area which contains ACM or PACM, an asbestos awareness training course, which shall at a minimum contain the following elements: health effects of asbestos, locations of ACM and PACM in the building/facility, recognition of ACM and PACM damage and deterioration, requirements in this standard relating to housekeeping, and proper response to fiber release episodes, to all employees who perform housekeeping work in areas where ACM and/or PACM is present. Each such employee shall be so trained at least once a year.
- (v) Access to information and training materials.
- (A) The employer shall make a copy of this standard and its appendices readily available without cost to all affected employees.
- (B) The employer shall provide, upon request, all materials relating to the employee information and training program to the Assistant Secretary and the training program to the Assistant Secretary and the Director.
- (C) The employer shall inform all employees concerning the availability of self-help smoking cessation program material. Upon employee request, the employer shall distribute such material, consisting of NIH Publication No. 89–1647, or equivalent self-help material, which is approved or published by

a public health organization listed in Appendix I to this section.

- (8) Criteria to rebut the designation of installed material as PACM. (i) At any time, an employer and/or building owner may demonstrate, for purposes of this standard, that PACM does not contain asbestos. Building owners and/ or employers are not required to communicate information about the presence of building material for which such a demonstration pursuant to the requirements of paragraph (j)(8)(ii) of this section has been made. However, in all such cases, the information, data and analysis supporting the determination that PACM does not contain asbestos, shall be retained pursuant to paragraph (m) of this section.
- (ii) An employer or owner may demonstrate that PACM does not contain asbestos by the following:
- (A) Having a completed inspection conducted pursuant to the requirements of AHERA (40 CFR 763, Subpart E) which demonstrates that no ACM is present in the material: or
- (B) Performing tests of the material containing PACM which demonstrate that no ACM is present in the material. Such tests shall include analysis of bulk samples collected in the manner described in 40 CFR 763.86. The tests, evaluation and sample collection shall be conducted by an accredited inspector or by a CIH. Analysis of samples shall be performed by persons or labwith proficiency onstrated by current successful participation in a nationally recognized testing program such as the National Voluntary Laboratory Accreditation Program (NVLAP) or the National Institute for Standards and Technology (NIST) or the Round Robin for bulk samples administered by the American Industrial Hygiene Association (AIHA) or an equivalent nationally-recognized round robin testing program.
- (iii) The employer and/or building owner may demonstrate that flooring material including associated mastic and backing does not contain asbestos, by a determination of an industrial hygienist based upon recognized analytical techniques showing that the material is not ACM.
- (k) *Housekeeping.* (1) All surfaces shall be maintained as free as prac-

ticable of ACM waste and debris and accompanying dust.

- (2) All spills and sudden releases of material containing asbestos shall be cleaned up as soon as possible.
- (3) Surfaces contaminated with asbestos may not be cleaned by the use of compressed air.
- (4) Vacuuming. HEPA-filtered vacuuming equipment shall be used for vacuuming asbestos containing waste and debris. The equipment shall be used and emptied in a manner which minimizes the reentry of asbestos into the workplace.
- (5) Shoveling, dry sweeping and dry clean-up of asbestos may be used only where vacuuming and/or wet cleaning are not feasible.
- (6) Waste disposal. Waste, scrap, debris, bags, containers, equipment, and clothing contaminated with asbestos consigned for disposal, shall be collected, recycled and disposed of in sealed impermeable bags, or other closed, impermeable containers.
- (7) Care of asbestos-containing flooring material.
- (i) Sanding of asbestos-containing floor material is prohibited.
- (ii) Stripping of finishes shall be conducted using low abrasion pads at speeds lower than 300 rpm and wet methods.
- (iii) Burnishing or dry buffing may be performed only on asbestos-containing flooring which has sufficient finish so that the pad cannot contact the asbestos-containing material.
- (8) Waste and debris and accompanying dust in an area containing accessible ACM and/or PACM or visibly deteriorated ACM, shall not be dusted or swept dry, or vacuumed without using a HEPA filter.
- (l) Medical surveillance—(1) General— (i) Employees covered. The employer shall institute a medical surveillance program for all employees who are or will be exposed to airborne concentrations of fibers of asbestos at or above the TWA and/or excursion limit.
- (ii) Examination by a physician. (A) The employer shall ensure that all medical examinations and procedures are performed by or under the supervision of a licensed physician, and shall

be provided without cost to the employee and at a reasonable time and place.

- (B) Persons other than licensed physicians, who administer the pulmonary function testing required by this section, shall complete a training course in spirometry sponsored by an appropriate academic or professional institution.
- (2) Pre-placement examinations. (i) Before an employee is assigned to an occupation exposed to airborne concentrations of asbestos fibers at or above the TWA and/or excursion limit, a pre-placement medical examination shall be provided or made available by the employer.
- (ii) Such examination shall include, as a minimum, a medical and work history; a complete physical examination of all systems with emphasis on the respiratory system, the cardiovascular system and digestive tract; completion of the respiratory disease standardized

questionnaire in Appendix D to this section, Part 1; a chest roentgenogram (posterior-anterior 14×17 inches); pulmonary function tests to include forced vital capacity (FVC) and forced expiratory volume at 1 second (FEV(1.0)); and any additional tests deemed appropriate by the examining physician. Interpretation and classification of chest roentgenogram shall be conducted in accordance with Appendix E to this section.

- (3) *Periodic examinations.* (i) Periodic medical examinations shall be made available annually.
- (ii) The scope of the medical examination shall be in conformance with the protocol established in paragraph (l)(2)(ii) of this section, except that the frequency of chest roentgenogram shall be conducted in accordance with Table 2, and the abbreviated standardized questionnaire contained in, Part 2 of Appendix D to this section shall be administered to the employee.

TABLE 2—FREQUENCY OF CHEST ROENTGENOGRAM

Years since first exposure	Age of employee				
rears since hist exposure	15 to 35	35+ to 45	45+		
0 to 10	Every 5 years Every 5 years	Every 5 years	Every 5 years. Every 1 year.		

- (4) Termination of employment examinations. (i) The employer shall provide, or make available, a termination of employment medical examination for any employee who has been exposed to airborne concentrations of fibers of asbestos at or above the TWA and/or excursion limit.
- (ii) The medical examination shall be in accordance with the requirements of the periodic examinations stipulated in paragraph (l)(3) of this section, and shall be given within 30 calendar days before or after the date of termination of employment.
- (5) Recent examinations. No medical examination is required of any employee, if adequate records show that the employee has been examined in accordance with any of paragraphs ((1)(2) through (1)(4)) of this section within the past 1 year period. A pre-employment medical examination which was required as a condition of employment by the employer, may not be used by

that employer to meet the requirements of this paragraph, unless the cost of such examination is borne by the employer.

- (6) *Information provided to the physician*. The employer shall provide the following information to the examining physician:
- (i) A copy of this standard and Appendices D and E.
- (ii) A description of the affected employee's duties as they relate to the employee's exposure.
- (iii) The employee's representative exposure level or anticipated exposure level.
- (iv) A description of any personal protective and respiratory equipment used or to be used.
- (v) Information from previous medical examinations of the affected employee that is not otherwise available to the examining physician.
- (7) *Physician's written opinion.* (i) The employer shall obtain a written signed

opinion from the examining physician. This written opinion shall contain the results of the medical examination and shall include:

- (A) The physician's opinion as to whether the employee has any detected medical conditions that would place the employee at an increased risk of material health impairment from exposure to asbestos;
- (B) Any recommended limitations on the employee or upon the use of personal protective equipment such as clothing or respirators;
- (C) A statement that the employee has been informed by the physician of the results of the medical examination and of any medical conditions resulting from asbestos exposure that require further explanation or treatment; and
- (D) A statement that the employee has been informed by the physician of the increased risk of lung cancer attributable to the combined effect of smoking and asbestos exposure.
- (ii) The employer shall instruct the physician not to reveal in the written opinion given to the employer specific findings or diagnoses unrelated to occupational exposure to asbestos.
- (iii) The employer shall provide a copy of the physician's written opinion to the affected employee within 30 days from its receipt.
- (m) Recordkeeping—(1) Exposure measurements.

NOTE: The employer may utilize the services of competent organizations such as industry trade associations and employee associations to maintain the records required by this section.

- (i) The employer shall keep an accurate record of all measurements taken to monitor employee exposure to asbestos as prescribed in paragraph (d) of this section.
- (ii) This record shall include at least the following information:
 - (A) The date of measurement;
- (B) The operation involving exposure to asbestos which is being monitored;
- (C) Sampling and analytical methods used and evidence of their accuracy;
- (D) Number, duration, and results of samples taken;
- (E) Type of respiratory protective devices worn, if any; and

- (F) Name, social security number and exposure of the employees whose exposure are represented.
- (iii) The employer shall maintain this record for at least thirty (30) years, in accordance with 29 CFR 1910 20
- (2) Objective data for exempted operations. (i) Where the processing, use, or handling of products made from or containing asbestos is exempted from other requirements of this section under paragraph (d)(2)(iii) of this section, the employer shall establish and maintain an accurate record of objective data reasonably relied upon in support of the exemption.
- (ii) The record shall include at least the following:
- (A) The product qualifying for exemption;
- (B) The source of the objective data;
- (C) The testing protocol, results of testing, and/or analysis of the material for the release of asbestos;
- (D) A description of the operation exempted and how the data support the exemption; and
- (E) Other data relevant to the operations, materials, processing, or employee exposures covered by the exemption.
- (iii) The employer shall maintain this record for the duration of the employer's reliance upon such objective data.
- (3) Medical surveillance. (i) The employer shall establish and maintain an accurate record for each employee subject to medical surveillance by paragraph (l)(1)(i) of this section, in accordance with 29 CFR 1910.20.
- (ii) The record shall include at least the following information:
- (A) The name and social security number of the employee;
 - (B) Physician's written opinions;
- (C) Any employee medical complaints related to exposure to asbestos; and
- (D) A copy of the information provided to the physician as required by paragraph (l)(6) of this section.
- (iii) The employer shall ensure that this record is maintained for the duration of employment plus thirty (30) years, in accordance with 29 CFR 1910.20.

- (4) *Training.* The employer shall maintain all employee training records for one (1) year beyond the last date of employment of that employee.
- (5) Availability. (i) The employer, upon written request, shall make all records required to be maintained by this section available to the Assistant Secretary and the Director for examination and copying.
- (ii) The employer, upon request shall make any exposure records required by paragraph (m)(1) of this section available for examination and copying to affected employees, former employees, designated representatives and the Assistant Secretary, in accordance with 29 CFR 1910.20 (a) through (e) and (g) through (i).
- (iii) The employer, upon request, shall make employee medical records required by paragraph (m)(3) of this section available for examination and copying to the subject employee, to anyone having the specific written consent of the subject employee, and the Assistant Secretary, in accordance with 29 CFR 1910.20.
- (6) Transfer of records. (i) The employer shall comply with the requirements concerning transfer of records set forth in 29 CFR 1910.20(h).
- (ii) Whenever the employer ceases to do business and there is no successor employer to receive and retain the records for the prescribed period, the employer shall notify the Director at least 90 days prior to disposal of records and, upon request, transmit them to the Director.
- (n) Observation of monitoring—(1) Employee observation. The employer shall provide affected employees or their designated representatives an opportunity to observe any monitoring of employee exposure to asbestos conducted in accordance with paragraph (d) of this section.
- (2) Observation procedures. When observation of the monitoring of employee exposure to asbestos requires entry into an area where the use of protective clothing or equipment is required, the observer shall be provided with and be required to use such clothing and equipment and shall comply with all other applicable safety and health procedures.

- (o) *Dates*—(1) *Effective date.* This standard shall become effective October 11, 1994.
- (2) The provisions of 29 CFR 1910.1001 remain in effect until the start-up dates of the equivalent provisions of this standard.
- (3) *Start-up dates.* All obligations of this standard commence on the effective date except as follows:
- (i) Exposure monitoring. Initial monitoring required by paragraph (d)(2) of this section shall be completed by October 1, 1995.
- (ii) Regulated areas. Regulated areas required to be established by paragraph (e) of this section as a result of initial monitoring shall be set up by October 1. 1995.
- (iii) Respiratory protection. Respiratory protection required by paragraph (g) of this section shall be provided by October 1, 1995.
- (iv) *Hygiene and lunchroom facilities*. Construction plans for change rooms, showers, lavatories, and lunchroom facilities shall be completed by October 1, 1995.
- (v) Communication of hazards. Identification, notification, labeling and sign posting, and training required by paragraph (j) of this section shall be provided by October 1, 1995.
- (vi) *Medical surveillance*. Medical surveillance not previously required by paragraph (1) of this section shall be provided by October 1, 1995.
- (vii) *Compliance program.* Written compliance programs required by paragraph (f)(2) of this section shall be completed and available for inspection and copying by October 1, 1995.11
- (viii) *Methods of compliance*. The engineering and work practice controls as required by paragraph (f) shall be implemented by October 1, 1995.
- (p) Appendices. (1) Appendices A, C, D, E, and F to this section are incorporated as part of this section and the contents of these Appendices are mandatory.
- (2) Appendices B, G, H, I, and J to this section are informational and are not intended to create any additional obligations not otherwise imposed or to detract from any existing obligations.

APPENDIX A TO §1910.1001—OSHA REFERENCE METHOD—MANDATORY

This mandatory appendix specifies the procedure for analyzing air samples for asbestos and specifies quality control procedures that must be implemented by laboratories performing the analysis. The sampling and analytical methods described below represent the elements of the available monitoring methods (such as Appendix B of their regulation, the most current version of the OSHA method ID–160, or the most current version of the NIOSH Method 7400). All employers who are required to conduct air monitoring under paragraph (d) of the standard are required to utilize analytical laboratories that use this procedure, or an equivalent method, for collecting and analyzing samples.

Sampling and Analytical Procedure

- 1. The sampling medium for air samples shall be mixed cellulose ester filter membranes. These shall be designated by the manufacturer as suitable for asbestos counting. See below for rejection of blanks.
- 2. The preferred collection device shall be the 25-mm diameter cassette with an open-faced 50-mm electrically conductive extension cowl. The 37-mm cassette may be used if necessary but only if written justification for the need to use the 37-mm filter cassette accompanies the sample results in the employee's exposure monitoring record. Do not reuse or reload cassettes for asbestos sample collection.
- 3. An air flow rate between 0.5 liter/min and 2.5 liters/min shall be selected for the 25-mm cassette. If the 37-mm cassette is used, an air flow rate between 1 liter/min and 2.5 liters/min shall be selected.
- 4. Where possible, a sufficient air volume for each air sample shall be collected to yield between 100 and 1,300 fibers per square millimeter on the membrane filter. If a filter darkens in appearance or if loose dust is seen on the filter, a second sample shall be started.
- 5. Ship the samples in a rigid container with sufficient packing material to prevent dislodging the collected fibers. Packing material that has a high electrostatic charge on its surface (e.g., expanded polystyrene) cannot be used because such material can cause loss of fibers to the sides of the cassette.
- Calibrate each personal sampling pump before and after use with a representative filter cassette installed between the pump and the calibration devices.
- 7. Personal samples shall be taken in the "breathing zone" of the employee (i.e., attached to or near the collar or lapel near the worker's face).
- 8. Fiber counts shall be made by positive phase contrast using a microscope with an 8 to 10 X eyepiece and a 40 to 45 X objective for a total magnification of approximately 400 X

and a numerical aperture of 0.65 to 0.75. The microscope shall also be fitted with a green or blue filter.

- 9. The microscope shall be fitted with a Walton-Beckett eyepiece graticule calibrated for a field diameter of 100 micrometers (+/-2 micrometers).
- 10. The phase-shift detection limit of the microscope shall be about 3 degrees measured using the HSE phase shift test slide as outlined below.
- a. Place the test slide on the microscope stage and center it under the phase objective.
- b. Bring the blocks of grooved lines into focus.

Note: The slide consists of seven sets of grooved lines (ca. 20 grooves to each block) in descending order of visibility from sets 1 to 7, seven being the least visible. The requirements for asbestos counting are that the microscope optics must resolve the grooved lines in set 3 completely, although they may appear somewhat faint, and that the grooved lines in sets 6 and 7 must be invisible. Sets 4 and 5 must be at least partially visible but may vary slightly in visibility between microscopes. A microscope that fails to meet these requirements has either too low or too high a resolution to be used for asbestos counting.

- c. If the image deteriorates, clean and adjust the microscope optics. If the problem persists, consult the microscope manufacturer.
- 11. Each set of samples taken will include 10% field blanks or a minimum of 2 field blanks. These blanks must come from the same lot as the filters used for sample collection. The field blank results shall be averaged and subtracted from the analytical results before reporting. A set consists of any sample or group of samples for which an evaluation for this standard must be made. Any samples represented by a field blank having a fiber count in excess of the detection limit of the method being used shall be rejected.
- 12. The samples shall be mounted by the acetone/triacetin method or a method with an equivalent index of refraction and similar clarity.
- 13. Observe the following counting rules. a. Count only fibers equal to or longer than
- a. Count only fibers equal to or longer than 5 micrometers. Measure the length of curved fibers along the curve.
- b. In the absence of other information, count all particles as asbesto that have a length-to-width ratio (aspect ratio) of 3:1 or greater.
- c. Fibers lying entirely within the boundary of the Walton-Beckett graticule field shall receive a count of 1. Fibers crossing the boundary once, having one end within the circle, shall receive the count of one half (½). Do not count any fiber that crosses the graticule boundary more than once. Reject

and do not count any other fibers even though they may be visible outside the graticule area.

- d. Count bundles of fibers as one fiber unless individual fibers can be identified by observing both ends of an individual fiber.
- e. Count enough graticule fields to yield 100 fibers. Count a minimum of 20 fields; stop counting at 100 fields regardless of fiber count.
- 14. Blind recounts shall be conducted at the rate of 10 percent.

Quality Control Procedures

- 1. Intralaboratory program. Each laboratory and/or each company with more than one microscopist counting slides shall establish a statistically designed quality assurance program involving blind recounts and comparisons between microscopists to monitor the variability of counting by each microscopist and between microscopists. In a company with more than one laboratory, the program shall include all laboratories and shall also evaluate the laboratory-to-laboratory variability.
- 2.a. Interlaboratory program. Each laboratory analyzing asbestos samples for compliance determination shall implement an interlaboratory quality assurance program that as a minimum includes participation of at least two other independent laboratories. Each laboratory shall participate in round robin testing at least once every 6 months with at least all the other laboratories in its interlaboratory quality assurance group. Each laboratory shall submit slides typical of its own work load for use in this program. The round robin shall be designed and results analyzed using appropriate statistical methodology.
- 2.b. All laboratories should also participate in a national sample testing scheme such as the Proficiency Analytical Testing Program (PAT), or the Asbestos Registry sponsored by the American Industrial Hygiene Association (AIHA).
- 3. All individuals performing asbestos analysis must have taken the NIOSH course for sampling and evaluating airborne asbestos dust or an equalivalent course.
- 4. When the use of different microscopes contributes to differences between counters and laboratories, the effect of the different microscope shall be evaluated and the microscope shall be replaced, as necessary.
- 5. Current results of these quality assurance programs shall be posted in each laboratory to keep the microscopists informed.

APPENDIX B TO \$1910.1001—DETAILED PROCEDURES FOR ASBESTOS SAMPLING AND ANALYSIS—NON-MANDATORY

Matrix Air:

OSHA Permissible Exposure Lim-

A known volume of air is drawn through a 25-mm diameter cassette containing a mixed-cellulose ester filter. The cassette must be equipped with an electrically conductive 50-mm extension cowl. The sampling time and rate are chosen to give a fiber density of between 100 to 1,300 fibers/mm² on the filter.

Analytical Procedure: A portion of the sample filter is cleared and prepared for asbestos fiber counting by Phase Contrast Microscopy (PCM) at 400X.

Commercial manufacturers and products mentioned in this method are for descriptive use only and do not constitute endorsements by USDOL-OSHA. Similar products from other sources can be substituted.

1. Introduction

This method describes the collection of airborne asbestos fibers using calibrated sampling pumps with mixed-cellulose ester (MCE) filters and analysis by phase contrast microscopy (PCM). Some terms used are unique to this method and are defined below:

Asbestos: A term for naturally occurring fibrous minerals. Asbestos includes chrysotile, crocidolite, amosite (cummingtonite-grunerite asbestos), tremolite asbestos, actinolite asbestos, anthophyllite asbestos, and any of these minerals that have been chemically treated and/or altered. The precise chemical formulation of each species will vary with the location from which it was mined. Nominal compositions are listed:

Asbestos Fiber: A fiber of asbestos which meets the criteria specified below for a fiber. Aspect Ratio: The ratio of the length of a fiber to it's diameter (e.g. 3:1, 5:1 aspect ra-

Cleavage Fragments: Mineral particles formed by comminution of minerals, especially those characterized by parallel sides and a moderate aspect ratio (usually less than 20:1).

Detection Limit: The number of fibers necessary to be 95% certain that the result is greater than zero.

tios).

Differential Counting: The term applied to the practice of excluding certain kinds of fibers from the fiber count because they do not appear to be asbestos.

Fiber: A particle that is 5 μ m or longer, with a length-to-width ratio of 3 to 1 or longer.

Field: The area within the graticule circle that is superimposed on the microscope image.

Set: The samples which are taken, submitted to the laboratory, analyzed, and for which, interim or final result reports are generated.

Tremolite, Anthophyllite, and Actinolite: The non-asbestos form of these minerals which meet the definition of a fiber. It includes any of these minerals that have been chemically treated and/or altered.

Walton-Beckett Graticule: An eyepiece graticule specifically designed for asbestos fiber counting. It consists of a circle with a projected diameter of 100 2 μm (area of about 0.00785 mm^2) with a crosshair having ticmarks at 3- μm intervals in one direction and 5- μm in the orthogonal direction. There are marks around the periphery of the circle to demonstrate the proper sizes and shapes of fibers. This design is reproduced in Figure 1. The disk is placed in one of the microscope eyepieces so that the design is superimposed on the field of view.

1.1. History

Early surveys to determine asbestos exposures were conducted using impinger counts of total dust with the counts expressed as million particles per cubic foot. The British Asbestos Research Council recommended filter membrane counting in 1969. In July 1969, the Bureau of Occupational Safety and Health published a filter membrane method for counting asbestos fibers in the United States. This method was refined by NIOSH and published as P CAM 239. On May 29, 1971, OSHA specified filter membrane sampling with phase contrast counting for evaluation of asbestos exposures at work sites in the United States. The use of this technique was again required by OSHA in 1986. Phase contrast microscopy has continued to be the method of choice for the measurement of occupational exposure to asbestos.

1.2. Principle

Air is drawn through a MCE filter to capture airborne asbestos fibers. A wedge shaped portion of the filter is removed, placed on a glass microscope slide and made transparent. A measured area (field) is viewed by PCM. All the fibers meeting defined criteria for asbestos are counted and considered a measure of the airborne asbestos concentration.

1.3. Advantages and Disadvantages

There are four main advantages of PCM over other methods:

(1) The technique is specific for fibers. Phase contrast is a fiber counting technique which excludes non-fibrous particles from the analysis.

(2) The technique is inexpensive and does not require specialized knowledge to carry out the analysis for total fiber counts.

(3) The analysis is quick and can be performed on-site for rapid determination of air concentrations of asbestos fibers.

(4) The technique has continuity with historical epidemiological studies so that estimates of expected disease can be inferred from long-term determinations of asbestos exposures.

The main disadvantage of PCM is that it does not positively identify asbestos fibers. Other fibers which are not asbestos may be included in the count unless differential counting is performed. This requires a great deal of experience to adequately differentiate asbestos from non-asbestos fibers. Positive identification of asbestos must be performed by polarized light or electron microscopy techniques. A further disadvantage of PCM is that the smallest visible fibers are about 0.2 µm in diameter while the finest asbestos fibers may be as small as 0.02 µm in diameter. For some exposures, substantially more fibers may be present than are actually counted

1.4. Workplace Exposure

Asbestos is used by the construction industry in such products as shingles, floor tiles, asbestos cement, roofing felts, insulation and acoustical products. Non-construction uses include brakes, clutch facings, paper, paints, plastics, and fabrics. One of the most significant exposures in the workplace is the removal and encapsulation of asbestos in schools, public buildings, and homes. Many workers have the potential to be exposed to asbestos during these operations.

About 95% of the asbestos in commercial use in the United States is chrysotile. Crocidolite and amosite make up most of the remainder. Anthophyllite and tremolite or actinolite are likely to be encountered as contaminants in various industrial products.

1.5. Physical Properties

Asbestos fiber possesses a high tensile strength along its axis, is chemically inert, non-combustible, and heat resistant. It has a high electrical resistance and good sound absorbing properties. It can be weaved into cables, fabrics or other textiles, and also matted into asbestos papers, felts, or mats.

2. Range and Detection Limit

2.1. The ideal counting range on the filter is 100 to 1,300 fibers/mm². With a Walton-

Beckett graticule this range is equivalent to 0.8 to 10 fibers/field. Using NIOSH counting statistics, a count of 0.8 fibers/field would give an approximate coefficient of variation (CV) of 0.13.

2.2. The detection limit for this method is 4.0 fibers per 100 fields or 5.5 fibers/mm². This was determined using an equation to estimate the maximum CV possible at a specific concentration (95% confidence) and a Lower Control Limit of zero. The CV value was then used to determine a corresponding concentration from historical CV vs fiber relationships. As an example:

Lower Control Limit (95% Confidence) = AC - 1.645(CV)(AC)

Where:

AC = Estimate of the airborne fiber concentration (fibers/cc) Setting the Lower Control Limit = 0 and solving for CV:

0 = AC - 1.645(CV)(AC)

CV = 0.61

This value was compared with CV vs. count curves. The count at which CV = 0.61 for Leidel-Busch counting statistics or for an OSHA Salt Lake Technical Center (OSHA-SLTC) CV curve (see Appendix A for further information) was 4.4 fibers or 3.9 fibers per 100 fields, respectively. Although a lower detection limit of 4 fibers per 100 fields is supported by the OSHA-SLTC data, both data sets support the 4.5 fibers per 100 fields value.

3. Method Performance-Precision and Accuracy

Precision is dependent upon the total number of fibers counted and the uniformity of the fiber distribution on the filter. A general rule is to count at least 20 and not more than 100 fields. The count is discontinued when 100 fibers are counted, provided that 20 fields have already been counted. Counting more than 100 fibers results in only a small gain in precision. As the total count drops below 10 fibers, an accelerated loss of precision is noted.

At this time, there is no known method to determine the absolute accuracy of the asbestos analysis. Results of samples prepared through the Proficiency Analytical Testing (PAT) Program and analyzed by the OSHA-SLTC showed no significant bias when compared to PAT reference values. The PAT samples were analyzed from 1987 to 1989 (N=36) and the concentration range was from 120 to 1,300 fibers/mm².

4. Interferences

Fibrous substances, if present, may interfere with asbestos analysis

Some common fibers are:

fiberglass anhydrite plant fibers perlite veins

gypsum some synthetic fibers membrane structures sponge spicules diatoms microorganisms

wollastonite

The use of electron microscopy or optical tests such as polarized light, and dispersion staining may be used to differentiate these materials from asbestos when necessary.

5. Sampling

5.1. Equipment

5.1.1. Sample assembly (The assembly is shown in Figure 3). Conductive filter holder consisting of a 25-mm diameter, 3-piece cassette having a 50-mm long electrically conductive extension cowl. Backup pad, 25-mm, cellulose. Membrane filter, mixed-cellulose ester (MCE), 25-mm, plain, white, 0.4 to 1.2µm pore size.

Notes: (a) Do not re-use cassettes.

- (b) Fully conductive cassettes are required to reduce fiber loss to the sides of the cassette due to electrostatic attraction.
- (c) Purchase filters which have been selected by the manufacturer for asbestos counting or analyze representative filters for fiber background before use. Discard the filter lot if more than 4 fibers/100 fields are found.
- (d) To decrease the possibility of contamination, the sampling system (filter-backup pad-cassette) for asbestos is usually preassembled by the manufacturer.
- (e) Other cassettes, such as the Bellmouth, may be used within the limits of their validation.

5.1.2. Gel bands for sealing cassettes.

5.1.3 Sampling pump.
Each pump must be a battery operated, self-contained unit small enough to be placed on the monitored employee and not interfere with the work being performed. The pump must be capable of sampling at the collection rate for the required sampling time.

5.1.4. Flexible tubing, 6-mm bore.

5.1.5. Pump calibration.

Stopwatch and bubble tube/burette or electronic meter.

5.2. Sampling Procedure

5.2.1. Seal the point where the base and cowl of each cassette meet with a gel band or tape.

5.2.2. Charge the pumps completely before beginning.

5.2.3. Connect each pump to a calibration cassette with an appropriate length of 6-mm bore plastic tubing. Do not use luer connectors—the type of cassette specified above has built-in adapters.

5.2.4. Select an appropriate flow rate for the situation being monitored. The sampling flow rate must be between 0.5 and 5.0 L/min for personal sampling and is commonly set

between 1 and 2 L/min. Always choose a flow rate that will not produce overloaded filters.

5.2.5. Calibrate each sampling pump before and after sampling with a calibration cassette in-line (Note: This calibration cassette should be from the same lot of cassettes used for sampling). Use a primary standard (e.g. bubble burette) to calibrate each pump. If possible, calibrate at the sampling site.

Note: If sampling site calibration is not possible, environmental influences may affect the flow rate. The extent is dependent on the type of pump used. Consult with the pump manufacturer to determine dependence on environmental influences. If the pump is affected by temperature and pressure changes, correct the flow rate using the formula shown in the section "Sampling Pump Flow Rate Corrections" at the end of this appendix.

5.2.6. Connect each pump to the base of each sampling cassette with flexible tubing. Remove the end cap of each cassette and take each air sample open face. Assure that each sample cassette is held open side down in the employee's breathing zone during sampling. The distance from the nose/mouth of the employee to the cassette should be about 10 cm. Secure the cassette on the collar or lapel of the employee using spring clips or other similar devices.

5.2.7. A suggested minimum air volume when sampling to determine TWA compliance is 25 L. For Excursion Limit (30 min sampling time) evaluations, a minimum air volume of 48 L is recommended.

5.2.8. The most significant problem when sampling for asbestos is overloading the filter with non-asbestos dust. Suggested maximum air sample volumes for specific environments are:

Environment	Air vol. (L)
Asbestos removal operations (visible dust)	100 240 400 to 2,400

Caution: Do not overload the filter with dust. High levels of non-fibrous dust particles may obscure fibers on the filter and lower the count or make counting impossible. If more than about 25 to 30% of the field area is obscured with dust, the result may be biased low. Smaller air volumes may be necessary when there is excessive non-as-bestos dust in the air.

While sampling, observe the filter with a small flashlight. If there is a visible layer of dust on the filter, stop sampling, remove and seal the cassette, and replace with a new sampling assembly. The total dust loading should not exceed 1 mg.

5.2.9. Blank samples are used to determine if any contamination has occurred during

sample handling. Prepare two blanks for the first 1 to 20 samples. For sets containing greater than 20 samples, prepare blanks as 10% of the samples. Handle blank samples in the same manner as air samples with one exception: Do not draw any air through the blank samples. Open the blank cassette in the place where the sample cassettes are mounted on the employee. Hold it open for about 30 seconds. Close and seal the cassette appropriately. Store blanks for shipment with the sample cassettes.

5.2.10. Immediately after sampling, close and seal each cassette with the base and plastic plugs. Do not touch or puncture the filter membrane as this will invalidate the analysis.

5.2.11 Attach and secure a sample seal around each sample cassette in such a way as to assure that the end cap and base plugs cannot be removed without destroying the seal. Tape the ends of the seal together since the seal is not long enough to be wrapped end-to-end. Also wrap tape around the cassette at each joint to keep the seal secure.

5.3. Sample Shipment

5.3.1. Send the samples to the laboratory with paperwork requesting asbestos analysis. List any known fibrous interferences present during sampling on the paperwork. Also, note the workplace operation(s) sampled.

5.3.2. Secure and handle the samples in such that they will not rattle during shipment nor be exposed to static electricity. Do not ship samples in expanded polystyrene peanuts, vermiculite, paper shreds, or excelsior. Tape sample cassettes to sheet bubbles and place in a container that will cushion the samples in such a manner that they will not rattle.

5.3.3. To avoid the possibility of sample contamination, always ship bulk samples in separate mailing containers.

6. Analysis

6.1. Safety Precautions

6.1.1. Acetone is extremely flammable and precautions must be taken not to ignite it. Avoid using large containers or quantities of acetone. Transfer the solvent in a ventilated laboratory hood. Do not use acetone near any open flame. For generation of acetone vapor, use a spark free heat source.

6.1.2. Any asbestos spills should be cleaned up immediately to prevent dispersal of fibers. Prudence should be exercised to avoid contamination of laboratory facilities or exposure of personnel to asbestos. Asbestos spills should be cleaned up with wet methods and/or a High Efficiency Particulate-Air (HEPA) filtered vacuum.

Caution: Do not use a vacuum without a HEPA filter—It will disperse fine asbestos fibers in the air.

6.2. Equipment

6.2.1. Phase contrast microscope with binocular or trinocular head.

6.2.2. Widefield or Huygenian 10X eyepieces (NOTE: The eyepiece containing the graticule must be a focusing eyepiece. Use a 40X phase objective with a numerical aperture of 0.65 to

6.2.3. Kohler illumination (if possible) with green or blue filter.

6.2.4. Walton-Beckett Graticule, type G-22 with 100 \pm 2 μm projected diameter.

6.2.5. Mechanical stage.

A rotating mechanical stage is convenient for use with polarized light.

6.2.6. Phase telescope.

 $\emph{6.2.7.}$ Stage micrometer with 0.01-mm subdivisions.

6.2.8. Phase-shift test slide, mark II (Available from PTR optics Ltd., and also McCrone).

6.2.9. Precleaned glass slides, 25 mm X 75 mm. One end can be frosted for convenience in writing sample numbers, etc., or paste-on labels can be used.

6.2.10. Cover glass #1 ½.
6.2.11. Scalpel (#10, curved blade).

6.2.12. Fine tipped forceps.

6.2.13. Aluminum block for clearing filter (see Appendix D and Figure 4).

6.2.14. Automatic adjustable pipette, 100- to 500-μ L.

6.2.15. Micropipette, 5 μ L.

6.3. Reagents

6.3.1. Acetone (HPLC grade).

6.3.2. Triacetin (glycerol triacetate).

6.3.3. Lacquer or nail polish.

6.4. Standard Preparation

A way to prepare standard asbestos samples of known concentration has not been developed. It is possible to prepare replicate samples of nearly equal concentration. This has been performed through the PAT program. These asbestos samples are distributed by the AIHA to participating laboratories.

Since only about one-fourth of a 25-mm sample membrane is required for an asbestos count, any PAT sample can serve as a "standard" for replicate counting.

6.5. Sample Mounting

Note: See Safety Precautions in Section 6.1. before proceeding. The objective is to produce samples with a smooth (non-grainy) background in a medium with a refractive index of approximately 1.46. The technique below collapses the filter for easier focusing and produces permanent mounts which are useful for quality control and interlaboratory comparison.

An aluminum block or similar device is required for sample preparation.

6.5.1. Heat the aluminum block to about 70 °C. The hot block should not be used on any surface that can be damaged by either the heat or from exposure to acetone

6.5.2. Ensure that the glass slides and cover glasses are free of dust and fibers.

6.5.3. Remove the top plug to prevent a vacuum when the cassette is opened. Clean the outside of the cassette if necessary. Cut the seal and/or tape on the cassette with a razor blade. Very carefully separate the base from the extension cowl, leaving the filter and backup pad in the base.

6.5.4. With a rocking motion cut a triangular wedge from the filter using the scalpel. This wedge should be one-sixth to onefourth of the filter. Grasp the filter wedge with the forceps on the perimeter of the filter which was clamped between the cassette pieces. DO NOT TOUCH the filter with your finger. Place the filter on the glass slide sample side up. Static electricity will usually keep the filter on the slide until it is cleared.

6.5.5. Place the tip of the micropipette containing about 200 µ L acetone into the aluminum block. Insert the glass slide into the receiving slot in the aluminum block. Inject the acetone into the block with slow, steady pressure on the plunger while holding the pipette firmly in place. Wait 3 to 5 seconds for the filter to clear, then remove the pipette and slide from the aluminum block.

6.5.6. Immediately (less than 30 seconds) place 2.5 to 3.5 μ L of triacetin on the filter (Note: Waiting longer than 30 seconds will result in increased index of refraction and decreased contrast between the fibers and the preparation. This may also lead to sepa-

ration of the cover slip from the slide).
6.5.7. Lower a cover slip gently onto the filter at a slight angle to reduce the possibility of forming air bubbles. If more than 30 seconds have elapsed between acetone exposure and triacetin application, glue the edges of the cover slip to the slide with lacquer or nail polish.

6.5.8. If clearing is slow, warm the slide for 15 min on a hot plate having a surface temperature of about 50 $^{\circ}\text{C}$ to hasten clearing. The top of the hot block can be used if the slide is not heated too long.

6.5.9. Counting may proceed immediately after clearing and mounting are completed.

6.6. Sample Analysis

Completely align the microscope according to the manufacturer's instructions. Then, align the microscope using the following general alignment routine at the beginning of every counting session and more often if necessary.

6.6.1. Alignment

(1) Clean all optical surfaces. Even a small amount of dirt can significantly degrade the

(2) Rough focus the objective on a sample.

- (3) Close down the field iris so that it is visible in the field of view. Focus the image of the iris with the condenser focus. Center the image of the iris in the field of view.
- (4) Install the phase telescope and focus on the phase rings. Critically center the rings. Misalignment of the rings results in astigmatism which will degrade the image.
- (5) Place the phase-shift test slide on the microscope stage and focus on the lines. The analyst must see line set 3 and should see at least parts of 4 and 5 but, not see line set 6 or 6. A microscope/microscopist combination which does not pass this test may not be used.

6.6.2. Counting Fibers

- (1) Place the prepared sample slide on the mechanical stage of the microscope. Position the center of the wedge under the objective lens and focus upon the sample.
- (2) Start counting from one end of the wedge and progress along a radial line to the other end (count in either direction from perimeter to wedge tip). Select fields randomly, without looking into the eyepieces, by slightly advancing the slide in one direction with the mechanical stage control.
- (3) Continually scan over a range of focal planes (generally the upper 10 to 15 μ m of the filter surface) with the fine focus control during each field count. Spend at least 5 to 15 seconds per field.
- (4) Most samples will contain asbestos fibers with fiber diameters less than 1 μ m. Look carefully for faint fiber images. The small diameter fibers will be very hard to see. However, they are an important contribution to the total count.
- (5) Count only fibers equal to or longer than 5 μ m. Measure the length of curved fibers along the curve.
- (6) Count fibers which have a length to width ratio of 3:1 or greater.
- (7) Count all the fibers in at least 20 fields. Continue counting until either 100 fibers are counted or 100 fields have been viewed; whichever occurs first. Count all the fibers in the final field.
- (8) Fibers lying entirely within the boundary of the Walton-Beckett graticule field shall receive a count of 1. Fibers crossing the boundary once, having one end within the circle shall receive a count of ½. Do not count any fiber that crosses the graticule boundary more than once. Reject and do not count any other fibers even though they may be visible outside the graticule area. If a fiber touches the circle, it is considered to cross the line.
- (9) Count bundles of fibers as one fiber unless individual fibers can be clearly identified and each individual fiber is clearly not connected to another counted fiber. See Figure 1 for counting conventions.

- (10) Record the number of fibers in each field in a consistent way such that filter non-uniformity can be assessed.
- (11) Regularly check phase ring alignment. (12) When an agglomerate (mass of material) covers more than 25% of the field of view, reject the field and select another. Do not include it in the number of fields counted.
- (13) Perform a "blind recount" of 1 in every 10 filter wedges (slides). Re-label the slides using a person other than the original counter.

6.7. Fiber Identification

As previously mentioned in Section 1.3., PCM does not provide positive confirmation of asbestos fibers. Alternate differential counting techniques should be used if discrimination is desirable. Differential counting may include primary discrimination based on morphology, polarized light analysis of fibers, or modification of PCM data by Scanning Electron or Transmission Electron Microscopy.

A great deal of experience is required to routinely and correctly perform differential counting. It is discouraged unless it is legally necessary. Then, only if a fiber is obviously not asbestos should it be excluded from the count. Further discussion of this technique can be found in reference 8.10.

If there is a question whether a fiber is asbestos or not, follow the rule:

"WHEN IN DOUBT, COUNT."

6.8. Analytical Recommendations—Quality Control System

6.8.1. All individuals performing asbestos analysis must have taken the NIOSH course for sampling and evaluating airborne asbestos or an equivalent course.

6.8.2. Each laboratory engaged in asbestos counting shall set up a slide trading arrangement with at least two other laboratories in order to compare performance and eliminate inbreeding of error. The slide exchange occurs at least semiannually. The round robin results shall be posted where all analysts can view individual analyst's results.

6.8.3. Each laboratory engaged in asbestos counting shall participate in the Proficiency Analytical Testing Program, the Asbestos Analyst Registry or equivalent.

6.8.4. Each analyst shall select and count prepared slides from a "slide bank". These are quality assurance counts. The slide bank shall be prepared using uniformly distributed samples taken from the workload. Fiber densities should cover the entire range routinely analyzed by the laboratory. These slides are counted blind by all counters to establish an original standard deviation. This historical distribution is compared with the quality assurance counts. A counter must have 95% of all quality control samples counted within three standard deviations of the historical mean. This count is then integrated into a

new historical mean and standard deviation for the slide.

The analyses done by the counters to establish the slide bank may be used for an interim quality control program if the data are treated in a proper statistical fashion.

7. Calculations

7.1. Calculate the estimated airborne asbestos fiber concentration on the filter sample using the following formula:

AC = Airborne fiber concentration

$$AC = \frac{\left[\left(\frac{FB}{FL} \right) - \left(\frac{BFB}{BFL} \right) \right] \times ECA}{1000 \times FR \times T \times MFA}$$

FB = Total number of fibers greater than 5 μ m counted

 $\label{eq:FL} FL = Total \ number \ of \ fields \ counted \ on \ the \\ filter$

BFB = Total number of fibers greater than 5 μ m counted in the blank BFL = Total number of fields counted on the

blank

ECA = Effective collecting area of filter (385 mm² nominal for a 25-mm filter.)

FR = Pump flow rate (L/min)

MFA = Microscope count field area (mm²). This is $0.00785 \ mm^2$ for a Walton-Beckett Graticule.

T = Sample collection time (min)

1,000 = Conversion of L to cc

Note: The collection area of a filter is seldom equal to 385 mm². It is appropriate for laboratories to routinely monitor the exact diameter using an inside micrometer. The collection area is calculated according to the formula:

Area = $\pi(d/2)^2$

7.2. Short-cut Calculation

Since a given analyst always has the same interpupillary distance, the number of fields per filter for a particular analyst will remain constant for a given size filter. The field size for that analyst is constant (i.e. the analyst is using an assigned microscope and is not changing the reticle).

For example, if the exposed area of the filter is always 385 mm² and the size of the field is always 0.00785 mm², the number of fields per filter will always be 49,000. In addition it is necessary to convert liters of air to cc. These three constants can then be combined such that ECA/(1,000 X MFA)=49. The previous equation simplifies to:

$$AC = \frac{\left(\frac{FB}{FL}\right) - \left(\frac{BFB}{BFL}\right) \times 49}{FR \times T}$$

7.3. Recount Calculations

As mentioned in step 13 of Section 6.6.2., a "blind recount" of 10% of the slides is performed. In all cases, differences will be observed between the first and second counts of the same filter wedge. Most of these differences will be due to chance alone, that is, due to the random variability (precision) of the count method. Statistical recount criteria enables one to decide whether observed differences can be explained due to chance alone or are probably due to systematic differences between analysts, microscopes, or other biasing factors.

The following recount criterion is for a pair of counts that estimate AC in fibers/cc. The criterion is given at the type-I error level. That is, there is 5% maximum risk that we will reject a pair of counts for the reason that one might be biased, when the large observed difference is really due to chance

Reject a pair of counts if:

$$\left| \sqrt{AC_2} - \sqrt{AC_1} \right| > 2.78$$

$$\times \left(\sqrt{AC_{AVG}} \right) \times CV_{FB}$$

Where:

 $AC1 \hspace{-0.05cm}=\hspace{-0.05cm} lower \hspace{0.5cm} estimated \hspace{0.5cm} airborne \hspace{0.5cm} fiber \hspace{0.5cm} concentration$

AC2=higher estimated airborne fiber concentration

ACavg=average of the two concentration estimates

 CV_{FB} =CV for the average of the two concentration estimates

If a pair of counts are rejected by this criterion then, recount the rest of the filters in the submitted set. Apply the test and reject any other pairs failing the test. Rejection shall include a memo to the industrial hygienist stating that the sample failed a statistical test for homogeneity and the true air concentration may be significantly different than the reported value.

7.4. Reporting Results

Report results to the industrial hygienist as fibers/cc. Use two significant figures. If multiple analyses are performed on a sample, an average of the results is to be reported unless any of the results can be rejected for cause.

8. References

8.1. Dreesen, W.C., et al, *U.S. Public Health Service: A Study of Asbestosis in the Asbestos Textile Industry*, (Public Health Bulletin No. 241), US Treasury Dept., Washington, DC, 1938.

8.2. Asbestos Research Council: The Measurement of Airborne Asbestos Dust by the Membrane Filter Method (Technical Note), Asbestos Research Council, Rockdale, Lancashire, Great Britain, 1969.

8.3. Bayer, S.G., Zumwalde, R.D., Brown, T.A., Equipment and Procedure for Mounting Millipore Filters and Counting Asbestos Fibers by Phase Contrast Microscopy, Bureau of Occupational Health, U.S. Dept. of Health, Education and Welfare, Cincinnati, OH, 1969.

8.4. NIOSH Manual of Analytical Methods, 2nd ed., Vol. 1 (DHEW/NIOSH Pub. No. 77-157-A). National Institute for Occupational Safety and Health, Cincinnati, OH, 1977. pp. 239-1-239-21.

8.5. Asbestos, Code of Federal Regulations 29 CFR 1910.1001. 1971.

8.6. Occupational Exposure to Asbestos, Tremolite, Anthophyllite, and Actinolite. Final Rule, FEDERAL REGISTER 51:119 (20 June 1986). pp.22612-22790.

8.7. Asbestos, Tremolite, Anthophyllite, and Actinolite, Code of Federal Regulations 1910.1001. 1988. pp 711-752.

8.8. Criteria for a Recommended Standard-Occupational Exposure to Asbestos (DHEW/ NIOSH Pub. No. HSM 72-10267), National Institute for Occupational Safety and Health NIOSH, Cincinnati,OH, 1972. pp. III-1-III-24.

8.9. Leidel, N.A., Bayer, S.G., Zumwalde, R.D., Busch, K.A., USPHS/NIOSH Membrane Filter Method for Evaluating Airborne Asbestos Fibers (DHEW/NIOSH Pub. No. 79-127). National Institute for Occupational Safety and Health, Cincinnati, OH, 1979.

8.10. Dixon, W.C., Applications of Optical Microscopy in Analysis of Asbestos and Quartz, Analytical Techniques in Occupational Health Chemistry, edited by D.D. Dollberg and A.W. Verstuyft. Wash. DC: American Chemical Society, (ACS Symposium Series 120) 1980. pp. 13-41.

Quality Control

The OSHA asbestos regulations require each laboratory to establish a quality control program. The following is presented as an example of how the OSHA-SLTC constructed its internal CV curve as part of meeting this requirement. Data is from 395 samples collected during OSHA compliance inspections and analyzed from October 1980 through April 1986.

Each sample was counted by 2 to 5 different counters independently of one another. The standard deviation and the CV statistic was calculated for each sample. This data was then plotted on a graph of CV vs. fibers/mm². A least squares regression was performed using the following equation: $CV = antilog1_{10}[A(log_{10}(x))^2 + B(log_{10}(x)) + C]$

where: x =the number of fibers/mm² Application of least squares gave:

A = 0.182205

B = -0.973343

C = 0.327499

Using these values, the equation becomes: $CV = antilog_{10} [0.182205(local (x))^2 - 0.973343(log_{10}(x)) + 0.327499]$ [0.182205(log₁₀

Sampling Pump Flow Rate Corrections

This correction is used if a difference greater than 5% in ambient temperature and/ or pressure is noted between calibration and sampling sites and the pump does not compensate for the differences.

$$Q_{act} = Q_{cal} \times \sqrt{\left(\frac{P_{cal}}{P_{act}}\right) \times \left(\frac{T_{act}}{T_{cal}}\right)}$$

 Q_{act} = actual flow rate

Q_{cal} = calibrated flow rate (if a rotameter was used, the rotameter value)

P_{cal} = uncorrected air pressure at calibration Pact = uncorrected air pressure at sampling

T_{act} = temperature at sampling site (K) T_{cal} = temperature at calibration (K)

Walton-Beckett Graticule

When ordering the Graticule for asbestos counting, specify the exact disc diameter needed to fit the ocular of the microscope and the diameter (mm) of the circular counting area. Instructions for measuring the dimensions necessary are listed:

(1) Insert any available graticule into the focusing eyepiece and focus so that the graticule lines are sharp and clear.

(2) Align the microscope.

(3) Place a stage micrometer on the microscope object stage and focus the microscope on the graduated lines.

(4) Measure the magnified grid length, PL (μ m), using the stage micrometer.

(5) Remove the graticule from the microscope and measure its actual grid length, AL (mm). This can be accomplished by using a mechanical stage fitted with verniers, or a jeweler's loupe with a direct reading scale.

(6) Let $D=100~\mu$ m. Calculate the circle diameter, d_c (mm), for the Walton-Beckett graticule and specify the diameter when making a purchase:

$$d_{c} = \frac{AL \times D}{PL}$$

Example: If PL=108 μ m, AL=2.93 mm and $D=100 \mu m$, then,

$$d_c = \frac{2.93 \times 100}{108} = 2.71 \text{mm}$$

(7) Each eyepiece-objective-reticle combination on the microscope must be calibrated. Should any of the three be changed (by zoom adjustment, disassembly, replacement, etc.), the combination must be recalibrated. Calibration may change if interpupillary distance is changed. Measure the field diameter, D (acceptable range: $100\pm2~\mu$ m) with a stage micrometer upon receipt of the graticule from the manufacturer. Determine the field area (mm²).

Field Area = Δ (D/2)² If D=100 μ m=0.1 mm, then

Field Area= Δ (0.1 mm/2)²=0.00785 mm²

The Graticule is available from: Graticules Ltd., Morley Road, Tonbridge TN9 IRN, Kent, England (Telephone 011-44-732-359061). Also available from PTR Optics Ltd., 145 Newton Street, Waltham, MA 02154 [telephone (617) 891-6000] or McCrone Accessories

and Components, 2506 S. Michigan Ave., Chicago, IL 60616 [phone (312)-842-7100]. The graticule is custom made for each microscope.

COUNTS FOR THE FIBERS IN THE FIGURE

Structure No.	Count	Explanation
1 to 6	1	Single fibers all contained within the circle.
7	1/2	Fiber crosses circle once.
8	0	Fiber too short.
9	2	Two crossing fibers.
10	0	Fiber outside graticule.
11	0	Fiber crosses graticule twice.
12	1/2	Although split, fiber only crosses
		once.

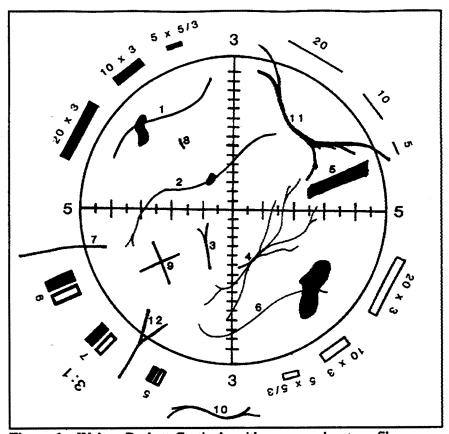


Figure 1: Walton-Beckett Graticule with some explanatory fibers.

29 CFR Ch. XVII (7-1-99 Edition)

§ 1910.1001

APPENDIX C TO §1910.1001 [RESERVED]

APPENDIX D TO §1910.1001—MEDICAL QUESTIONNAIRES; MANDATORY

This mandatory appendix contains the medical questionnaires that must be administered to all employees who are exposed to asbestos above the permissible exposure limit, and who will therefore be included in their employer's medical surveillance pro-

gram. Part 1 of the appendix contains the Initial Medical Questionnaire, which must be obtained for all new hires who will be covered by the medical surveillance requirements. Part 2 includes the abbreviated Periodical Medical Questionnaire, which must be administered to all employees who are provided periodic medical examinations under the medical surveillance provisions of the standard.

Part 1 INITIAL MEDICAL QUESTIONNAIRE

1.	NAME					
2.	SOCIAL SECURITY # 1 2 3	4 5	- -	7	-8	- 9
3.	CLOCK NUMBER	10 11	1 12	13	14	15
4.	PRESENT OCCUPATION	·				
5.	PLANT	······				
6.	ADDRESS					
7.		(Zip Co	ode)			
8.	TELEPHONE NUMBER	·				
9.	INTERVIEWER			·		
10.	DATE	16 1	7 18	19	20	21
	Date of Birth Month Day Year					
12.	Place of Birth	· · · · · · · · · · · · · · · · · · ·				
13.		. Male . Female				
14.	-	. Single . Marrie . Widowe	d	4. Se Di	eparat ivorce	ced/ ed
15.	;	. White . Black . Asian	5.	India	an _	
16.	What is the highest grade comple (For example 12 years is complet	ed in school of his	hool? gh scho	ol)		·
occ	UPATIONAL HISTORY					
17A	. Have you ever worked full time per week or more) for 6 months			1. 3	Yes _	_ 2. No
	IF YES TO 17A:					
В	. Have you ever worked for a year any dusty job?	or more	in	1. 3 3. 1	Yes Does I	2. No Not Apply

	Specify job/industry Total	l Years Wo	cked
	Was dust exposure: 1. Mild 2. Moderate		
c.	Have you even been exposed to gas or 1. chemical fumes in your work? Specify job/industry Tota		
	Was exposure: 1. Mild 2. Moderate	_ 3. Sev	ere
D.	What has been your usual occupation or jobthe worked at the longest?	one you h	ave
	1. Job occupation		
	2. Number of years employed in this occupation		
	3. Position/job title		
indu	4. Business, field or stry		
	ord on lines the years in which you have worked stries, e.g. 1960-1969)	in any of	these
Have	you ever worked:	YES	NO
Ε.	In a mine?	[]	[_]
F.	In a quarry?	()	[_]
G.	In a foundry?	[_]	()
н.	In a pottery?	()	[_]
I.	In a cotton, flax or hemp mill?	()	[_]
J.	With asbestos?	[_]	[_]
18.	PAST MEDICAL HISTORY	YES	NO
	The second section and because		()
Α.	Do you consider yourself to be in good health?		LJ
_	If "NO" state reason		[_]
В.			
	If "YES" state nature of defect		
С.	Have you any hearing defect?		
	If "YES" state nature of defect		

D.	Are you suffering from or have you ever suffered	from:
	a. Epilepsy (or fits, seizures, convulsions)?	(<u>_</u>) (<u>_</u>)
	b. Rheumatic fever?	[_] [_]
	c. Kidney disease?	(_) (_)
	d. Bladder disease?	[_] [_]
	e. Diabetes?	(<u></u>) (<u></u>)
	f. Jaundice?	(_) (_)
19.	CHEST COLDS AND CHEST ILLNESSES	
19A.	If you get a cold, does it $\underline{usually}$ go to your chest? (Usually means more than 1/2 the time)	1. Yes 2. No 3. Don't get colds
20 A .	During the past 3 years, have you had any chest illnesses that have kept you off work, indoors a home, or in bed?	
в.	IF YES TO 20A: Did you produce phlegm with any of these chest illnesses?	1. Yes 2. No 3. Does Not Apply
c.	In the last 3 years, how many such illnesses with (increased) phlegm did you have which lasted a week or more?	Number of illnesses
C.	with (increased) phlegm did you have which	No such illnesses
	with (increased) phlegm did you have which lasted a week or more? Did you have any lung trouble before the age of	No such illnesses
21.	with (increased) phlegm did you have which lasted a week or more? Did you have any lung trouble before the age of 16?	No such illnesses
21.	with (increased) phlegm did you have which lasted a week or more? Did you have any lung trouble before the age of 16? Have you ever had any of the following?	1. Yes 2. No
21.	with (increased) phlegm did you have which lasted a week or more? Did you have any lung trouble before the age of 16? Have you ever had any of the following? 1A. Attacks of bronchitis? IF YES TO 1A:	1. Yes 2. No 1. Yes 2. No 1. Yes 2. No 1. Yes 2. No
21.	with (increased) phlegm did you have which lasted a week or more? Did you have any lung trouble before the age of 16? Have you ever had any of the following? 1A. Attacks of bronchitis? IF YES TO 1A: B. Was it confirmed by a doctor?	No such illnesses
21.	with (increased) phlegm did you have which lasted a week or more? Did you have any lung trouble before the age of 16? Have you ever had any of the following? 1A. Attacks of bronchitis? IF YES TO 1A: B. Was it confirmed by a doctor? C. At what age was your first attack?	1. Yes 2. No 1. Yes 2. No 1. Yes 2. No 1. Yes 2. No 3. Does Not Apply Age in Years Does Not Apply

29 CFR Ch. XVII (7-1-99 Edition)

	3A. Hay Fever?	1.	Yes	2. No	
	IF YES TO 3A: B. Was it confirmed by a doctor?	1.	Yes Does Not	2. No Apply	_
	C. At what age did it start?		Age in Ye Does Not	ars Apply	
23A.	Have you ever had chronic bronchitis?	1.	Yes	2. No	
В.	IF YES TO 23A: Do you still have it?	1.	Yes Does Not	2. No Apply	_
c.	Was it confirmed by a doctor?	1. 3.	Yes Does Not	2. No Apply	_
D.	At what age did it start?		Age in Yo Does Not	ars Apply	_
24A.	Have you ever had emphysema?	1.	Yes	2. No	
В.	IF YES TO 24A: Do you still have it?	1.	Yes Does Not	2. No Apply	
c.	Was it confirmed by a doctor?	1. 3.	Yes Does Not	2. No Apply	_
D.	At what age did it start?		Age in You	ears Apply	_
25A.	Have you ever had asthma?	1.	Yes	2. No	
В.	IF YES TO 25A: Do you still have it?	1. 3.	Yes Does Not	2. No Apply	_
c.	Was it confirmed by a doctor?	1. 3.	Yes Does Not	2. No Apply	_
D.	At what age did it start?		Age in Y Does Not		
Е.	If you no longer have it, at what age did it stop?		Age stop Does Not	ped Apply	_
26.	Have you ever had:				
A.	Any other chest illness?	1.	Yes	2. No	·
	If was mlassa smerify				

в.	Any chest operations?	1. Y	es	2. No
	If yes, please specify			
c.	Any chest injuries?	1. 1	es	2. No
	If yes, please specify			
27A.	Has a doctor ever told you that you had heart trouble?	1. 1	res	2. No
В.	IF YES TO 27A: Have you ever had treatment for heart trouble in the past 10 years?	1. Y 3. I	es <u> </u>	2. No
28A.	Has a doctor ever told you that you had high blood pressure?	1. 3	es	2. No
В.	IF YES TO 28A: Have you had any treatment for high blood pressure (hypertension) in the past 10 years?	1. 3 3. I	res <u> </u>	2. No
29.	When did you last have your chest X-rayed? (Ye	ear)	25 26	27 28
30.	Where did you last have your chest X-rayed (if	known)?	
	What was the outcome?			
FAMI	What was the outcome?			
<u>FAMI</u> 31.	LY HISTORY Were either of your natural parents ever told by chronic lung condition such as:		octor th	nat they had
	LY HISTORY Were either of your natural parents ever told by chronic lung condition such as:	y a do	octor th	nat they had
31.	LY HISTORY Were either of your natural parents ever told by chronic lung condition such as: FATHER 1. Yes 2. No 3. Don't 1. Know	y a do	octor th	nat they had
31.	Were either of your natural parents ever told be chronic lung condition such as: FATHER 1. Yes 2. No 3. Don't 1.	y a do	MOTH 2. No	nat they had MER 3. Don't
31. A.	LY HISTORY Were either of your natural parents ever told by chronic lung condition such as: FATHER 1. Yes 2. No 3. Don't 1. Know Chronic	y a do Yes	MOTH 2. No	nat they had MER 3. Don't
31. A. B.	Were either of your natural parents ever told by chronic lung condition such as: FATHER 1. Yes 2. No 3. Don't 1. Know Chronic Bronchitis?	y a do Yes	MOTH 2. No	nat they had MER 3. Don't
31. A. B.	Were either of your natural parents ever told by chronic lung condition such as: FATHER 1. Yes 2. No 3. Don't 1. Know Chronic Bronchitis?	y a do Yes	MOTH 2. No	nat they had MER 3. Don't
31. A. B. C.	Were either of your natural parents ever told by chronic lung condition such as: FATHER 1. Yes 2. No 3. Don't 1. Know Chronic Bronchitis? Emphysema? Asthma?	y a do	MOTH 2. No	nat they had MER 3. Don't
31. A. B. C. D.	Were either of your natural parents ever told be chronic lung condition such as: FATHER 1. Yes 2. No 3. Don't 1. Know Chronic Bronchitis? Emphysema? Asthma? Lung cancer? Other chest	y a do	MOTH 2. No	nat they had MER 3. Don't

H. Please specify cause of death

14.				
COUGI	<u> </u>			
32A.	Do you usually have a cough? (Count a cough with first smoke or on first going out of doors. Exclude clearing of throat.) [If no, skip to question 32C.]	1.	Yes	2. No
В.	Do you usually cough as much as 4 to 6 times a day 4 or more days out of the week?	1.	Yes	2. No
C.	Do you usually cough at all on getting up or first thing in the morning?	1.	Yes _	2. No _
D.	Do you usually cough at all during the rest of the day or at night?	1.	Yes	2. No
IF Y	ES TO ANY OF ABOVE (32A, B, C, or D), ANSWER THE LL, CHECK <u>DOES</u> <u>NOT APPLY</u> AND SKIP TO NEXT PAGE	FOLI	LOWING. 1	F NO
E.	Do you usually cough like this on most days for 3 consecutive months or more during the year?	1. 3.	Yes Does not	2. No
F.	For how many years have you had the cough?		Number of Does not	years apply
33A.	Do you usually bring up phlegm from your chest? (Count phlegm with the first smoke or on first going out of doors. Exclude phlegm from the nose. Count swallowed phlegm.) (If no, skip to 33C)	1.	Yes	2. No
В.	Do you usually bring up phlegm like this as much as twice a day 4 or more days out of the week?	1.	Yes _	2. No
c.	Do you usually bring up phlegm at all on getting up or first thing in the morning?	1.	Yes	2. No _
D.	Do you usually bring up phlegm at all during the rest of the day or at night?	1.	Yes	2. No
	ES TO ANY OF THE ABOVE (33A, B, C, or D), ANSWER O TO ALL, CHECK DOES NOT APPLY AND SKIP TO 34A.	THE	FOLLOWING	: :
E.	Do you bring up phlegm like this on most days for 3 consecutive months or more during the year?	1. 3.	Yes Does not	2. No _ apply _

F. For how many years have you had trouble with phlegm?	Number of years Does not apply
EPISODES OF COUGH AND PHLEGM	
34A. Have you had periods or episodes of (increased*) cough and phlegm lasting for 3 weeks or more each year? *(For persons who usually have cough and/or phlegm)	1. Yes 2. No
<pre>If YES TO 34A B. For how long have you had at least 1 such episode per year?</pre>	Number of years Does not apply
WHEEZING	
35A. Does your chest ever sound wheezy or	
whistling 1. When you have a cold? 2. Occasionally apart from colds? 3. Most days or nights?	1. Yes 2. No 1. Yes 2. No 1. Yes 2. No
IF YES TO 1, 2, or 3 in 35A B. For how many years has this been present?	Number of years Does not apply
36A. Have you ever had an attack of wheezing that has made you feel short of breath?	1. Yes 2. No
IF YES TO 36A B. How old were you when you had your first such attack?	Age in years Does not apply
C. Have you had 2 or more such episodes?	1. Yes 2. No 3. Does not apply
D. Have you ever required medicine or treatment for the(se) attack(s)?	1. Yes 2. No 3. Does not apply
BREATHLESSNESS	
 If disabled from walking by any condition other than heart or lung disease, please describe and proceed to question 39A. Nature of condition(s) 	
38A. Are you troubled by shortness of breath when hurrying on the level or walking up a slight hill?	1. Yes 2. No

	IF YES TO 38A	
В.	Do you have to walk slower than people of your age on the level because of breath-lessness?	1. Yes 2. No 3. Does not apply
c.	Do you ever have to stop for breath when walking at your own pace on the level?	1. Yes 2. No 3. Does not apply
Ď.	Do you ever have to stop for breath after walking about 100 yards (or after a few minutes) on the level?	1. Yes 2. No 3. Does not apply
Е.	Are you too breathless to leave the house or breathless on dressing or climbing one flight of stairs?	1. Yes 2. No 3. Does not apply
TOBA	CCO SMOKING	
39A.	Have you ever smoked cigarettes? (No means less than 20 packs of cigarettes or 12 oz. of tobacco in a lifetime or less than 1 cigarette a day for 1 year.)	1. Yes 2. No
	IF YES TO 39A	
В.	Do you now smoke cigarettes (as of one month ago)	1. Yes 2. No 3. Does not apply
c.	How old were you when you first started regular cigarette smoking?	Age in years Does not apply
D.	If you have stopped smoking cigarettes completely, how old were you when you stopped?	Age stopped Check if still smoking Does not apply
E.	How many cigarettes do you smoke per day now?	Cigarettes per day Does not apply
F.	On the average of the entire time you smoked, how many cigarettes did you smoke per day?	Cigarettes per day Does not apply
G.	Do or did you inhale the cigarette smoke?	1. Does not apply 2. Not at all 3. Slightly 4. Moderately 5. Deeply
40A.	Have you ever smoked a pipe regularly? (Yes means more than 12 oz. of tobacco in a lifetime.)	1. Yes 2. No

IF YES TO 40A: FOR PERSONS WHO HAVE EVER SMOKED A PIPE

В.	 How old were you when you started to smoke a pipe regularly? 	1	Age	
	2. If you have stopped smoking a pipe completely, how old were you when you stopped?	1 (Age stopped Check if still smoking pipe Does not apply	_
c.	On the average over the entire time you smoked a pipe, how much pipe tobacco did you smoke per week?	1	oz. per week (a stan pouch of tobacco con 1 1/2 oz.) Does not apply	dard tain
D.	How much pipe tobacco are you smoking no	1	oz, per week Not currently smoking a pipe	
Ε.	Do you or did you inhale the pipe smoke	?	 Never smoked Not at all Slightly Moderately Deeply 	_ _ _
41A.	<pre>Have you ever smoked cigars regularly? (Yes means more than 1 cigar a week for year)</pre>	a	1. Yes 2. No	
FOR I	IF YES TO 41A PERSONS WHO HAVE EVER SMOKED CIGARS			
В.	 How old were you when you started smoking cigars regularly? 		Age	
	If you have stopped smoking cigars completely, how old were you when you stopped.		Age stopped Check if still smoking cigars Does not apply	_ _
c.	On the average over the entire time you smoked cigars, how many cigars did you smoke per week?		Cigars per week Does not apply	_
D.	How many cigars are you smoking per wee now?	k	Cigars per week Check if not smoking cigars currently	-
E.	Do or did you inhale the cigar smoke?		 Never smoked Not at all Slightly Moderately Deeply 	<u>-</u>
Sign	ature	Date _		

Part 2 PERIODIC MEDICAL QUESTIONNAIRE

•	NAME	
	SOCIAL SECURITY # 1 2 3	3 4 5 6 7 8 9
•	CLOCK NUMBER	10 11 12 13 14 15
	PRESENT OCCUPATION	
	PLANT	
	ADDRESS	
		(Zip Code)
•	TELEPHONE NUMBER	
•	INTERVIEWER	
0.	DATE	<u> 16 17 18 19 20 21 </u>
1.	What is your marital status?	
2.	OCCUPATIONAL HISTORY	
2A.	In the past year, did you work full time (30 hours per week or more) for 6 months or more?	1. Yes 2. No
	IF YES TO 12A:	
2B.	In the past year, did you work in a dusty job?	1. Yes 2. No 3. Does Not Apply
zc.	Was dust exposure: 1. Mild	d 2. Moderate 3. Severe
2D.	In the past year, were you exposed to gas or chemical fumes in your work?	1. Yes 2, No
2E.	Was exposure: 1. Mild	d 3. Moderate 3. Severe _
2F.	In the past year, what was your: 1. Job, 2. Pos:	/occupation? ition/job title?

13.	RECENT MEDICAL HISTORY				
13A.	Do you consider yourself to be in good health?	Yes	No		
	If NO, state reason				
13B.	In the past year, have you developed:	Epilepsy? Rheumatic fever Kidney disease? Bladder disease Diabetes? Jaundice? Cancer?			
14.	CHEST COLDS AND CHEST ILLNESSES				
14A.	If you get a cold, does it (Usually means more than 1/	usually go to you 2 the time)	r chest? 1. Yes 2. No 3. Don't get colds		
15A.	During the past year, have you had any chest illnesses that have kept you off work, indoors at home, or in bed? 1. Yes 2. No 3. Does Not Apply				
	IF YES TO 15A:				
15B.	Did you produce phlegm with of these chest illnesses?	any	1. Yes 2. No 3. Does Not Apply		
15C.	In the past year, how many such illnesses with (increased) phlegm did you have which lasted a week or more?		Number of illnesses No such illnesses		
16.	RESPIRATORY SYSTEM				
	In the past year have you had:				
	Yes or No Further Comment on Positive				
	Asthma _		<u>Answers</u>		
	Bronchitis				
	Hay Fever				
	Other Allergies				

		Yes or No	Further Comment on Positive Answers
	Pneumonia		
	Tuberculosis		
	Chest Surgery		
	Other Lung Problems		
	Heart Disease		
	Do you have:		
		Yes or No	Further Comment on Positive Answers
	Frequent colds		
	Chronic cough		
	Shortness of breath when walking or climbing one flight or stairs		
	Do you:		
	Wheeze		
	Cough up phlegm		
	Smoke cigarettes		Packs per day How many years
Date	te Signature		ure

APPENDIX E TO §1910.1001—INTERPRETATION AND CLASSIFICATION OF CHEST ROENTGENOGRAMS—MANDATORY

- (a) Chest roentgenograms shall be interpreted and classified in accordance with a professionally accepted Classification system and recorded on an interpretation form following the format of the CDC/NIOSH (M) 2.8 form. As a minimum, the content within the bold lines of this form (items 1 though 4) shall be included. This form is not to be submitted to NIOSH.
- (b) Roentgenograms shall be interpreted and classified only by a B-reader, a board eligible/certified radiologist, or an experienced physician with known expertise in pneumoconioses.
- (c) All interpreters, whenever interpreting chest roentgenograms made under this section, shall have immediately available for reference a complete set of the ILO-U/C International Classification of Radiographs for Pneumoconioses, 1980.

APPENDIX F TO \$1910.1001—WORK PRACTICES AND ENGINEERING CONTROLS FOR AUTOMOTIVE BRAKE AND CLUTCH INSPECTION, DISASSEMBLY, REPAIR AND ASSEMBLY—MANDATORY

This mandatory appendix specifies engineering controls and work practices that must be implemented by the employer during automotive brake and clutch inspection, disassembly, repair, and assembly operations. Proper use of these engineering controls and work practices by trained employees will reduce employees' asbestos exposure below the permissible exposure level during clutch and brake inspection, disassembly, repair, and assembly operations. The employer shall institute engineering controls and work practices using either the method set forth in paragraph [A] or paragraph [B] of this appendix, or any other method which the employer can demonstrate to be equivalent in terms of reducing employee exposure to asbestos as defined and which meets the

requirements described in paragraph [C] of this appendix, for those facilities in which no more than 5 pairs of brakes or 5 clutches are inspected, disassembled, reassembled and/or repaired per week, the method set forth in paragraph [D] of this appendix may be used:

[A] Negative Pressure Enclosure/HEPA Vacuum System Method

- (1) The brake and clutch inspection, disassembly, repair, and assembly operations shall be enclosed to cover and contain the clutch or brake assembly and to prevent the release of asbestos fibers into the worker's breathing zone.
- (2) The enclosure shall be sealed tightly and thoroughly inspected for leaks before work begins on brake and clutch inspection, disassembly, repair, and assembly.
- (3) The enclosure shall be such that the worker can clearly see the operation and shall provide impermeable sleeves through which the worker can handle the brake and clutch inspection, disassembly, repair and assembly. The integrity of the sleeves and ports shall be examined before work begins.
- (4) A HEPA-filtered vacuum shall be employed to maintain the enclosure under negative pressure throughout the operation. Compressed-air may be used to remove asbestos fibers or particles from the enclosure.
- (5) The HEPA vacuum shall be used first to loosen the asbestos containing residue from the brake and clutch parts and then to evacuate the loosened asbestos containing material from the enclosure and capture the material in the vacuum filter.
- (6) The vacuum's filter, when full, shall be first wetted with a fine mist of water, then removed and placed immediately in an impermeable container, labeled according to paragraph (j)(4) of this section and disposed of according to paragraph (k) of this section.
- (7) Any spills or releases of asbestos containing waste material from inside of the enclosure or vacuum hose or vacuum filter shall be immediately cleaned up and disposed of according to paragraph (k) of this section.

[B] Low Pressure/Wet Cleaning Method

- (1) A catch basin shall be placed under the brake assembly, positioned to avoid splashes and spills.
- (2) The reservoir shall contain water containing an organic solvent or wetting agent. The flow of liquid shall be controlled such that the brake assembly is gently flooded to prevent the asbestos-containing brake dust from becoming airborne.
- (3) The aqueous solution shall be allowed to flow between the brake drum and brake support before the drum is removed.
- (4) After removing the brake drum, the wheel hub and back of the brake assembly shall be thoroughly wetted to suppress dust.

- (5) The brake support plate, brake shoes and brake components used to attach the brake shoes shall be thoroughly washed before removing the old shoes.
- (6) In systems using filters, the filters, when full, shall be first wetted with a fine mist of water, then removed and placed immediately in an impermeable container, labeled according to paragraph (j)(4) of this section and disposed of according to paragraph (k) of this section.
- (7) Any spills of asbestos-containing aqueous solution or any asbestos-containing waste material shall be cleaned up immediately and disposed of according to paragraph (k) of this section.
- (8) The use of dry brushing during low pressure/wet cleaning operations is prohibited.

[C] Equivalent Methods

An equivalent method is one which has sufficient written detail so that it can be reproduced and has been demonstrated that the exposures resulting from the equivalent method are equal to or less than the exposures which would result from the use of the method described in paragraph [A] of this appendix. For purposes of making this comparison, the employer shall assume that exposures resulting from the use of the method described in paragraph [A] of this appendix shall not exceed 0.016 f/cc, as measured by the OSHA reference method and as averaged over at least 18 personal samples.

[D] Wet Method.

- (1) A spray bottle, hose nozzle, or other implement capable of delivering a fine mist of water or amended water or other delivery system capable of delivering water at low pressure, shall be used to first thoroughly wet the brake and clutch parts. Brake and clutch components shall then be wiped clean with a cloth.
- (2) The cloth shall be placed in an impermeable container, labelled according to paragraph (j)(4) of this section and then disposed of according to paragraph (k) of this section, or the cloth shall be laundered in a way to prevent the release of asbestos fibers in excess of 0.1 fiber per cubic centimeter of air.
- (3) Any spills of solvent or any asbestos containing waste material shall be cleaned up immediately according to paragraph (k) of this section.
- (4) The use of dry brushing during the wet method operations is prohibited.

APPENDIX G TO \$1910.1001—SUBSTANCE TECHNICAL INFORMATION FOR ASBESTOS—NON-MANDATORY

I. Substance Identification

A. Substance: "Asbestos" is the name of a class of magnesium-silicate minerals that

occur in fibrous form. Minerals that are included in this group are chrysotile, crocidolite, amosite, tremolite asbestos, anthophyllite asbestos, and actinolite asbestos.

- B. Asbestos is used in the manufacture of heat-resistant clothing, automative brake and clutch linings, and a variety of building materials including floor tiles, roofing felts, ceiling tiles, asbestos-cement pipe and sheet, and fire-resistant drywall. Asbestos is also present in pipe and boiler insulation materials, and in sprayed-on materials located on beams, in crawlspaces, and between walls.
- C. The potential for a product containing asbestos to release breatheable fibers depends on its degree of friability. Friable means that the material can be crumbled with hand pressure and is therefore likely to emit fibers. The fibrous or fluffy sprayed-on materials used for fireproofing, insulation, or sound proofing are considered to be friable, and they readily release airborne fibers if disturbed. Materials such as vinyl-asbestos floor tile or roofing felts are considered nonfriable and generally do not emit airborne fibers unless subjected to sanding or sawing operations. Asbestos-cement pipe or sheet can emit airborne fibers if the materials are cut or sawed, or if they are broken during demolition operations.
- D. Permissible exposure: Exposure to airborne asbestos fibers may not exceed 0.2 fibers per cubic centimeter of air (0.1 f/cc) averaged over the 8-hour workday.

II. Health Hazard Data

- A. Asbestos can cause disabling respiratory disease and various types of cancers if the fibers are inhaled. Inhaling or ingesting fibers from contaminated clothing or skin can also result in these diseases. The symptoms of these diseases generally do not appear for 20 or more years after initial exposure.
- B. Exposure to asbestos has been shown to cause lung cancer, mesothelioma, and cancer of the stomach and colon. Mesothelioma is a rare cancer of the thin membrane lining of the chest and abdomen. Symptoms of mesothelioma include shortness of breath, pain in the walls of the chest, and/or abdominal pain.

III. Respirators and Protective Clothing

A. Respirators: You are required to wear a respirator when performing tasks that result in asbestos exposure that exceeds the permissible exposure limit (PEL) of 0.1 f/cc. These conditions can occur while your employer is in the process of installing engineering controls to reduce asbestos exposure, or where engineering controls are not feasible to reduce asbestos exposure. Air-purifying respirators equipped with a high-efficiency particulate air (HEPA) filter can be used where airborne asbestos fiber con-

centrations do not exceed 2 f/cc; otherwise, air-supplied, positive-pressure, full facepiece respirators must be used. Disposable respirators or dust masks are not permitted to be used for asbestos work. For effective protection, respirators must fit your face and head snugly. Your employer is required to conduct fit tests when you are first assigned a respirator and every 6 months thereafter. Respirators should not be loosened or removed in work situations where their use is required.

B. Protective clothing: You are required to wear protective clothing in work areas where asbestos fiber concentrations exceed the permissible exposure limit.

IV. Disposal Procedures and Cleanup

- A. Wastes that are generated by processes where asbestos is present include:
- Empty asbestos shipping containers.
- 2. Process wastes such as cuttings, trimmings, or reject material.
- 3. Housekeeping waste from sweeping or vacuuming.
- 4. Asbestos fireproofing or insulating material that is removed from buildings.
- 5. Building products that contain asbestos removed during building renovation or demolition.
- 6. Contaminated disposable protective clothing.
- B. Empty shipping bags can be flattened under exhaust hoods and packed into airtight containers for disposal. Empty shipping drums are difficult to clean and should be sealed.
- C. Vacuum bags or disposable paper filters should not be cleaned, but should be sprayed with a fine water mist and placed into a labeled waste container.
- D. Process waste and housekeeping waste should be wetted with water or a mixture of water and surfactant prior to packaging in disposable containers.
- E. Material containing asbestos that is removed from buildings must be disposed of in leak-tight 6-mil thick plastic bags, plastic-lined cardboard containers, or plastic-lined metal containers. These wastes, which are removed while wet, should be sealed in containers before they dry out to minimize the release of asbestos fibers during handling.

V. Access to Information

- A. Each year, your employer is required to inform you of the information contained in this standard and appendices for asbestos. In addition, your employer must instruct you in the proper work practices for handling materials containing asbestos, and the correct use of protective equipment.
- B. Your employer is required to determine whether you are being exposed to asbestos. You or your representative has the right to observe employee measurements and to

record the results obtained. Your employer is required to inform you of your exposure, and, if you are exposed above the permissible limit, he or she is required to inform you of the actions that are being taken to reduce your exposure to within the permissible limit.

C. Your employer is required to keep records of your exposures and medical examinations. These exposure records must be kept for at least thirty (30) years. Medical records must be kept for the period of your employment plus thirty (30) years.

D. Your employer is required to release your exposure and medical records to your physician or designated representative upon your written request.

APPENDIX H TO \$1910.1001—MEDICAL SURVEILLANCE GUIDELINES FOR AS-BESTOS NON-MANDATORY

I. Route of Entry Inhalation, Ingestion

II. Toxicology

Clinical evidence of the adverse effects associated with exposure to asbestos is present in the form of several well-conducted epidemiological studies of occupationally exposed workers, family contacts of workers, and persons living near asbestos mines. These studies have shown a definite association between exposure to asbestos and an increased incidence of lung cancer, pleural and peritoneal mesothelioma, gastrointestinal cancer, and asbestosis. The latter is a disabling fibrotic lung disease that is caused only by exposure to asbestos. Exposure to asbestos has also been associated with an increased incidence of esophageal, kidney, laryngeal, pharyngeal, and buccal cavity cancers. As with other known chronic occupational diseases, disease associated with asbestos generally appears about 20 years following the first occurrence of exposure: There are no known acute effects associated with exposure to asbestos.

Epidemiological studies indicate that the risk of lung cancer among exposed workers who smoke cigarettes is greatly increased over the risk of lung cancer among non-exposed smokers or exposed nonsmokers. These studies suggest that cessation of smoking will reduce the risk of lung cancer for a person exposed to asbestos but will not reduce it to the same level of risk as that existing for an exposed worker who has never smoked.

III. Signs and Symptoms of Exposure-Related Disease

The signs and symptoms of lung cancer or gastrointestinal cancer induced by exposure to asbestos are not unique, except that a chest X-ray of an exposed patient with lung cancer may show pleural plaques, pleural calcification, or pleural fibrosis. Symptoms

characteristic of mesothelioma include shortness of breath, pain in the walls of the chest, or abdominal pain. Mesothelioma has a much longer latency period compared with lung cancer (40 years versus 15–20 years), and mesothelioma is therefore more likely to be found among workers who were first exposed to asbestos at an early age. Mesothelioma is always fatal.

Asbestosis is pulmonary fibrosis caused by the accumulation of asbestos fibers in the lungs. Symptoms include shortness of breath, coughing, fatigue, and vague feelings of sickness. When the fibrosis worsens, shortness of breath occurs even at rest. The diagnosis of asbestosis is based on a history of exposure to asbestos, the presence of characteristic radiologic changes, end-inspiratory crackles (rales), and other clinical fea-tures of fibrosing lung disease. Pleural plaques and thickening are observed on Xrays taken during the early stages of the disease. Asbestosis is often a progressive disease even in the absence of continued exposure, although this appears to be a highly individualized characteristic. In severe cases, death may be caused by respiratory or cardiac failure.

IV. Surveillance and Preventive Considerations

As noted above, exposure to asbestos has been linked to an increased risk of lung cancer, mesothelioma, gastrointestinal cancer, and asbestosis among occupationally exposed workers. Adequate screening tests to determine an employee's potential for developing serious chronic diseases, such as cancer, from exposure to asbestos do not presently exist. However, some tests, particularly chest X-rays and pulmonary function tests, may indicate that an employee has been overexposed to asbestos increasing his or her risk of developing exposure-related chronic diseases. It is important for the physician to become familiar with the operating conditions in which occupational exposure to asbestos is likely to occur. This is particularly important in evaluating medical and work histories and in conducting physical examinations. When an active employee has been identified as having been overexposed to asbestos, measures taken by the employer to eliminate or mitigate further exposure should also lower the risk of serious longterm consequences.

The employer is required to institute a medical surveillance program for all employees who are or will be exposed to asbestos at or above the permissible exposure limit (0.1 fiber per cubic centimeter of air). All examinations and procedures must be performed by or under the supervision of a licensed physician, at a reasonable time and place, and at no cost to the employee.

Although broad latitude is given to the physician in prescribing specific tests to be

included in the medical surveillance program, OSHA requires inclusion of the following elements in the routine examination:

(i) Medical and work histories with special emphasis directed to symptoms of the respiratory system, cardiovascular system, and digestive tract.

(ii) Completion of the respiratory disease questionnaire contained in Appendix D.

(iii) A physical examination including a chest roentgenogram and pulmonary function test that includes measurement of the employee's forced vital capacity (FVC) and forced expiratory volume at one second (FEV₁).

(iv) Any laboratory or other test that the examining physician deems by sound medical practice to be necessary.

The employer is required to make the prescribed tests available at least annually to those employees covered; more often than specified if recommended by the examining physician; and upon termination of employment.

The employer is required to provide the physician with the following information: A copy of this standard and appendices; a description of the mployee's duties as they relate to asbestos exposure; the employee's representative level of exposure to asbestos; a description of any personal protective and respiratory equipment used; and information from previous medical examinations of the affected employee that is not otherwise available to the physician. Making this information available to the physician will aid in the evaluation of the employee's health in relation to assigned duties and fitness to wear personal protective equipment, if required.

The employer is required to obtain a written opinion from the examining physician containing the results of the medical examination; the physician's opinion as to whether the employee has any detected medical conditions that would place the employee at an increased risk of exposure-related disease; any recommended limitations on the employee or on the use of personal protective equipment; and a statement that the employee has been informed by the physician of the results of the medical examination and of any medical conditions related to asbestos exposure that require further explanation or treatment. This written opinion must not reveal specific findings or diagnoses unrelated to exposure to asbestos, and a copy of the opinion must be provided to the affected employee.

APPENDIX I TO §1910.1001—SMOKING CESSATION PROGRAM INFORMATION FOR ASBESTOS—NON-MANDATORY

The following organizations provide smoking cessation information and program material.

1. The National Cancer Institute operates a toll-free Cancer Information Service (CIS) with trained personnel to help you. Call 1-800-4-CANCER* to reach the CIS office serving your area, or write: Office of Cancer Communications, National Cancer Institute, National Institutes of Health, Building 31, Room 10A24, Bethesda, Maryland 20892.

2. American Cancer Society, 3340 Peachtree Road, NE., Atlanta, Georgia 30062, (404) 320-

The American Cancer Society (ACS) is a voluntary organization composed of 58 divisions and 3,100 local units. Through "The Great American Smokeout" in November, the annual Cancer Crusade in April, and numerous educational materials, ACS helps people learn about the health hazards of smoking and become successful ex-smokers.

3. American Heart Association, 7320 Greenville Avenue, Dallas, Texas 75231, (214) 750–5300.

The American Heart Association (AHA) is a voluntary organization with 130,000 members (physicians, scientists, and laypersons) in 55 state and regional groups. AHA produces a variety of publications and audiovisual materials about the effects of smoking on the heart. AHA also has developed a guidebook for incorporating a weight-control component into smoking cessation programs.

4. American Lung Association, 1740 Broadway, New York, New York 10019, (212) 245–8000

A voluntary organization of 7,500 members (physicians, nurses, and laypersons), the American Lung Association (ALA) conducts numerous public information programs about the health effect of smoking. ALA has 59 state and 85 local units. The organization actively supports legislation and information campaigns for non-smokers' rights and provides help for smokers who want to quit, for example, through "Freedom From Smoking," a self-help smoking cessation program.

5. Office on Smoking and Health, U.S. Department of Health and, Human Services, 5600 Fishers Lane, Park Building, Room 110, Rockville, Maryland 20857.

The Office on Smoking and Health (OSH) is the Department of Health and Human Services' lead agency in smoking control. OSH has sponsored distribution of publications on smoking-realted topics, such as free flyers on relapse after initial quitting, helping a friend or family member quit smoking, the health hazards of smoking, and the effects of parental smoking on teenagers.

*In Hawaii, on Oahu call 524-1234 (call collect from neighboring islands),

Spanish-speaking staff members are available during daytime hours to callers from the following areas: California, Florida, Georgia, Illinois, New Jersey (area code 210), New York, and Texas. Consult your local

telephone directory for listings of local chap-

APPENDIX J TO §1910.1001—POLARIZED LIGHT MICROSCOPY OF ASBESTOS-NON-MANDATORY

Method number: ID-191

Matrix: Bulk

Collection Procedure

Collect approximately 1 to 2 grams of each type of material and place into separate 20 mL scintillation vials.

Analytical Procedure

A portion of each separate phase is analyzed by gross examination, phase-polar examination, and central stop dispersion microscopy.

Commercial manufacturers and products mentioned in this method are for descriptive use only and do not constitute endorsements by USDOL-OSHA. Similar products from other sources may be substituted.

1. Introduction

This method describes the collection and analysis of asbestos bulk materials by light microscopy techniques including phasepolar illumination and central-stop dispersion microscopy. Some terms unique to asbestos analysis are defined below:

Amphibole: A family of minerals whose crystals are formed by long, thin units which have two thin ribbons of double chain silicate with a brucite ribbon in between. The shape of each unit is similar to an "I beam". Minerals important in asbestos analysis include cummingtonite-grunerite, crocidolite, tremolite-actinolite and anthophyllite.

Asbestos: A term for naturally occurring fibrous minerals. Asbestos includes chrysotile, cummingtonite-grunerite asbestos (amosite), anthophyllite asbestos, tremolite asbestos, crocidolite, actinolite asbestos and any of these minerals which have been chemically treated or altered. The precise chemical formulation of each species varies with the location from which it was mined. Nominal compositions are listed:

Chrysotile......Mg₃ Si₂ O₅(OH)₄ Crocidolite (Riebeckite asbestos) Na₂ Fe₃² Fe₂³⁺ Si₈ O₂₂(OH)₂

Cummingtonite-Grunerite asbestos

(Amosite)(Mg,Fe)₇ Si₈ O₂₂(OH)₂ Tremolite-Actinolite asbestos Ca₂(Mg,Fe)₅ Si₈ O₂₂(OH)₂ Anthophyllite asbestos.....(Mg,Fe) $_7$ Si $_8$

O22(OH)2 Asbestos Fiber: A fiber of asbestos meeting

the criteria for a fiber. (See section 3.5.) Aspect Ratio: The ratio of the length of a fiber to its diameter usually defined as "length: width", e.g. 3:1.

Brucite: A sheet mineral with the composition Mg(OH)2.

Central Stop Dispersion Staining (microscope): This is a dark field microscope technique that images particles using only light refracted by the particle, excluding light that travels through the particle unrefracted. This is usually accomplished with a McCrone objective or other arrangement which places a circular stop with apparent aperture equal to the objective aperture in the back focal plane of the microscope.

particles Cleavage Fragments: Mineral formed by the comminution of minerals, especially those characterized by relatively parallel sides and moderate aspect ratio.

Differential Counting: The term applied to the practice of excluding certain kinds of fibers from a phase contrast asbestos count because they are not asbestos.

Fiber: A particle longer than or equal to 5 μ m with a length to width ratio greater than or equal to 3:1. This may include cleavage fragments. (see section 3.5 of this appendix).

Phase Contrast: Contrast obtained in the microscope by causing light scattered by small particles to destructively interfere with unscattered light, thereby enhancing the visibility of very small particles and particles with very low intrinsic contrast.

Phase Contrast Microscope: A microscope configured with a phase mask pair to create phase contrast. The technique which uses this is called Phase Contrast Microscopy (PCM).

Phase-Polar Analysis: This is the use of polarized light in a phase contrast microscope. It is used to see the same size fibers that are visible in air filter analysis. Although fibers finer than 1 μ m are visible, analysis of these is inferred from analysis of larger bundles that are usually present.

Phase-Polar Microscope: The phase-polar microscope is a phase contrast microscope which has an analyzer, a polarizer, a first order red plate and a rotating phase condenser all in place so that the polarized light image is enhanced by phase contrast.

Sealing Encapsulant: This is a product which can be applied, preferably by spraying, onto an asbestos surface which will seal the surface so that fibers cannot be released.

Serpentine: A mineral family consisting of minerals with the general composition $Mg_3(Si2O_5(OH)_4$ having the magnesium in brucite layer over a silicate layer. Minerals important in asbestos analysis included in are chrysotile, lizardite, this family antigorite.

1.1. History

Light microscopy has been used for well over 100 years for the determination of min-eral species. This analysis is carried out using specialized polarizing microscopes as

well as bright field microscopes. The identification of minerals is an on-going process with many new minerals described each year. The first recorded use of asbestos was in Finland about 2500 B.C. where the material was used in the mud wattle for the wooden huts the people lived in as well as strengthening for pottery. Adverse health aspects of the mineral were noted nearly 2000 years ago when Pliny the Younger wrote about the poor health of slaves in the asbestos mines Although known to be injurious for centuries, the first modern references to its toxicity were by the British Labor Inspectorate when it banned asbestos dust from the workplace in 1898. Asbestosis cases were described in the literature after the turn of the century. Cancer was first suspected in the mid 1930's and a causal link to mesothelioma was made in 1965. Because of the public concern for worker and public safety with the use of this material, several different types of analysis were applied to the determination of asbestos content. Light microscopy requires a great deal of experience and craft. Attempts were made to apply less subjective methods to the analysis. Xray diffraction was partially successful in determining the mineral types but was unable to separate out the fibrous portions from the non-fibrous portions. Also, the minimum detection limit for asbestos analysis by X-ray diffraction (XRD) is about 1%. Differential Thermal Analysis (DTA) was no more successful. These provide useful corroborating information when the presence of asbestos has been shown by microscopy; however, neither can determine the difference between fibrous and non-fibrous minerals when both habits are present. The same is true of Infrared Absorption (IR).

When electron microscopy was applied to asbestos analysis, hundreds of fibers were discovered present too small to be visible in any light microscope. There are two different types of electron microscope used for asbestos analysis: Scanning Electron Microscope (SEM) and Transmission Electron Microscope (TEM). Scanning Electron Microscopy is useful in identifying minerals. The SEM can provide two of the three pieces of information required to identify fibers by electron microscopy: morphology and chemistry. The third is structure as determined by Selected Area Electron Diffraction-SAED which is performed in the TEM. Although the resolution of the SEM is sufficient for very fine fibers to be seen, accuracy of chemical analysis that can be performed on the fibers varies with fiber diameter in fibers of less than $0.2\;\mu$ m diameter. The TEM is a powerful tool to identify fibers too small to be resolved by light microscopy and should be used in conjunction with this method when necessary. The TEM can provide all three pieces of information required for fiber identification. Most fibers thicker

than 1 μ m can adequately be defined in the light microscope. The light microscope remains as the best instrument for the determination of mineral type. This is because the minerals under investigation were first described analytically with the light microscope. It is inexpensive and gives positive identification for most samples analyzed. Further, when optical techniques are inadequate, there is ample indication that alternative techniques should be used for complete identification of the sample.

1.2. Principle

Minerals consist of atoms that may be arranged in random order or in a regular arrangement. Amorphous materials atoms in random order while crystalline materials have long range order. Many materials are transparent to light, at least for small particles or for thin sections. The properties of these materials can be investigated by the effect that the material has on light passing through it. The six asbestos minerals are all crystalline with particular properties that have been identified and cataloged. These six minerals are anisotropic. They have a regular array of atoms, but the arrangement is not the same in all directions. Each major direction of the crystal presents a different regularity. Light photons travelling in each of these main directions will encounter different electrical neighborhoods, affecting the path and time of travel. The techniques outlined in this method use the fact that light traveling through fibers or crystals in different directions will behave differently, but predictably. The behavior of the light as it travels through a crystal can be measured and compared with known or determined values to identify the mineral species. Usually, Polarized Light Microscopy (PLM) is performed with strain-free objectives on a bright-field microscope platform. This would limit the resolution of the microscope to about 0.4 µm. Because OSHA requires the counting and identification of fibers visible in phase contrast, the phase contrast platform is used to visualize the fibers with the polarizing elements added into the light path. Polarized light methods cannot identify fibers finer than about 1 µm in diameter even though they are visible. The finest fibers are usually identified by inference from the presence of larger, identifiable fiber bundles. When fibers are present, but not identifiable by light microscopy, use either SEM or TEM to determine the fiber identity.

1.3. Advantages and Disadvantages

The advantages of light microcopy are:
(a) Basic identification of the materials was first performed by light microscopy and gross analysis. This provides a large base of

published information against which to check analysis and analytical technique.

(b) The analysis is specific to fibers. The minerals present can exist in asbestiform, fibrous, prismatic, or massive varieties all at the same time. Therefore, bulk methods of analysis such as X-ray diffraction, IR analysis, DTA, etc. are inappropriate where the material is not known to be fibrous.

(c) The analysis is quick, requires little preparation time, and can be performed onsite if a suitably equipped microscope is available.

The disadvantages are:

(a) Even using phase-polar illumination, not all the fibers present may be seen. This is a problem for very low asbestos concentrations where agglomerations or large bundles of fibers may not be present to allow identification by inference.

(b) The method requires a great degree of sophistication on the part of the microscopist. An analyst is only as useful as his mental catalog of images. Therefore, a microscopist's accuracy is enhanced by experience. The mineralogical training of the analyst is very important. It is the basis on which subjective decisions are made.

(c) The method uses only a tiny amount of material for analysis. This may lead to sampling bias and false results (high or low). This is especially true if the sample is severely inhomogeneous.

(d) Fibers may be bound in a matrix and not distinguishable as fibers so identification cannot be made.

1.4. Method Performance

141 This method can be used for determination of asbestos content from 0 to 100%asbestos. The detection limit has not been adequately determined, although for selected samples, the limit is very low, depending on the number of particles examined. For mostly homogeneous, finely divided samples, with no difficult fibrous interferences, the detection limit is below 1%. For inhomogeneous samples (most samples), the detection limit remains undefined. NIST has conducted proficiency testing of laboratories on a national scale. Although each round is reported statistically with an average, control limits, etc., the results indicate a difficulty in establishing precision especially in the low concentration range. It is suspected that there is significant bias in the low range especially near 1%. EPA tried to remedy this by requiring a mandatory point counting scheme for samples less than 10%. The point counting procedure is tedious, and may introduce significant biases of its own. It has not been incorporated into this method.

1.4.2. The precision and accuracy of the quantitation tests performed in this method are unknown. Concentrations are easier to determine in commercial products where asbestos was deliberately added because the

amount is usually more than a few percent. An analyst's results can be "calibrated" against the known amounts added by the manufacturer. For geological samples, the degree of homogeneity affects the precision. 1.4.3. The performance of the method is an-

1.4.3. The performance of the method is analyst dependent. The analyst must choose carefully and not necessarily randomly the portions for analysis to assure that detection of asbestos occurs when it is present. For this reason, the analyst must have adequate training in sample preparation, and experience in the location and identification of asbestos in samples. This is usually accomplished through substantial on-the-job training as well as formal education in mineralogy and microscopy.

1.5. Interferences

Any material which is long, thin, and small enough to be viewed under the microscope can be considered an interference for asbestos. There are literally hundreds of interferences in workplaces. The techniques described in this method are normally sufficient to eliminate the interferences. An analyst's success in eliminating the interferences depends on proper training.

Asbestos minerals belong to two mineral families: the serpentines and the amphiboles. In the serpentine family, the only common fibrous mineral is chrysotile. Occasionally, the mineral antigorite occurs in a fibril habit with morphology similar to the amphiboles. The amphibole minerals consist of a score of different minerals of which only five are regulated by federal standard: amosite, crocidolite, anthophyllite asbestos, tremolite asbestos and actinolite asbestos. These are the only amphibole minerals that have been commercially exploited for their fibrous properties; however, the rest can and do occur occasionally in asbestiform habit.

In addition to the related mineral interferences, other minerals common in building material may present a problem for some microscopists: gypsum, anhydrite, brucite, quartz fibers, talc fibers or ribbons, wollastonite, perlite, attapulgite, etc. Other fibrous materials commonly present in workplaces are: fiberglass, mineral wool, ceramic wool, refractory ceramic fibers, kevlar, nomex, synthetic fibers, graphite or carbon fibers, cellulose (paper or wood) fibers, metal fibers, etc.

Matrix embedding material can sometimes be a negative interference. The analyst may not be able to easily extract the fibers from the matrix in order to use the method. Where possible, remove the matrix before the analysis, taking careful note of the loss of weight. Some common matrix materials are: vinyl, rubber, tar, paint, plant fiber, cement, and epoxy. A further negative interference is that the asbestos fibers themselves may be either too small to be seen in Phase contrast Microscopy (PCM) or of a very low

fibrous quality, having the appearance of plant fibers. The analyst's ability to deal with these materials increases with experience.

1.6. Uses and Occupational Exposure

Asbestos is ubiquitous in the environment. More than 40% of the land area of the United States is composed of minerals which may contain asbestos. Fortunately, the actual formation of great amounts of asbestos is relatively rare. Nonetheless, there are locations in which environmental exposure can be severe such as in the Serpentine Hills of California.

There are thousands of uses for asbestos in industry and the home. Asbestos abatement workers are the most current segment of the population to have occupational exposure to great amounts of asbestos. If the material is undisturbed, there is no exposure. Exposure occurs when the asbestos-containing material is abraded or otherwise disturbed during maintenance operations or some other activity. Approximately 95% of the asbestos in place in the United States is chrysotile.

Amosite and crocidolite make up nearly all the difference. Tremolite and anthophyllite make up a very small percentage. Tremolite is found in extremely small amounts in certain chrysotile deposits. Actinolite exposure is probably greatest from environmental sources, but has been identified in vermiculite containing, sprayed-on insulating materials which may have been certified as asbestos-free.

1.7. Physical and Chemical Properties

The nominal chemical compositions for the asbestos minerals were given in Section 1. Compared to cleavage fragments of the same minerals, asbestiform fibers possess a high tensile strength along the fiber axis. They are chemically inert, non-combustible, and heat resistant. Except for chrysotile, they are insoluble in Hydrochloric acid (HCl). Chrysotile is slightly soluble in HCl. Asbestos has high electrical resistance and good sound absorbing characteristics. It can be woven into cables, fabrics or other textiles, or matted into papers, felts, and mats.

Toxicology (This Section is for Information Only and Should Not Be Taken as OSHA Policy)

Possible physiologic results of respiratory exposure to asbestos are mesothelioma of the pleura or peritoneum, interstitial fibrosis, asbestosis, pneumoconiosis, or respiratory cancer. The possible consequences of asbestos exposure are detailed in the NIOSH Criteria Document or in the OSHA Asbestos Standards 29 CFR 1910.1001 and 29 CFR 1926.1101 and 29 CFR 1915.1001.

29 CFR Ch. XVII (7-1-99 Edition)

2. Sampling Procedure

2.1. Equipment for Sampling

- (a) Tube or cork borer sampling device
- (b) Knife
- (c) 20 mL scintillation vial or similar vial
- (d) Sealing encapsulant

2.2. Safety Precautions

Asbestos is a known carcinogen. Take care when sampling. While in an asbestos-containing atmosphere, a properly selected and fit-tested respirator should be worn. Take samples in a manner to cause the least amount of dust. Follow these general guidelines:

- (a) Do not make unnecessary dust.
- (b) Take only a small amount (1 to 2 g).
- (c) Tightly close the sample container.
- (d) Use encapsulant to seal the spot where the sample was taken, if necessary.

2.3. Sampling Procedure

Samples of any suspect material should be taken from an inconspicuous place. Where the material is to remain, seal the sampling wound with an encapsulant to eliminate the potential for exposure from the sample site. Microscopy requires only a few milligrams of material. The amount that will fill a 20 mL. scintillation vial is more than adequate. Be sure to collect samples from all layers and phases of material. If possible, make separate samples of each different phase of the material. This will aid in determining the actual hazard. DO NOT USE ENVELOPES, PLASTIC OR PAPER BAGS OF ANY KIND TO COLLECT SAMPLES. The use of plastic bags presents a contamination hazard to laboratory personnel and to other samples. When these containers are opened, a bellows effect blows fibers out of the container onto everything, including the person opening the con-

If a cork-borer type sampler is available, push the tube through the material all the way, so that all layers of material are sampled. Some samplers are intended to be disposable. These should be capped and sent to the laboratory. If a non-disposable cork borer is used, empty the contents into a scintillation vial and send to the laboratory. Vigorously and completely clean the cork borer between samples.

2.4 Shipment

Samples packed in glass vials must not touch or they might break in shipment.

- (a) Seal the samples with a sample seal over the end to guard against tampering and to identify the sample.
- (b) Package the bulk samples in separate packages from the air samples. They may cross-contaminate each other and will invalidate the results of the air samples.

- (c) Include identifying paperwork $\it with$ the samples, but not in contact with the suspected asbestos.
- (d) To maintain sample accountability, ship the samples by certified mail, overnight express, or hand carry them to the laboratory.

3. Analysis

The analysis of asbestos samples can be divided into two major parts: sample preparation and microscopy. Because of the different asbestos uses that may be encountered by the analyst, each sample may need different preparation steps. The choices are outlined below. There are several different tests that are performed to identify the asbestos species and determine the percentage. They will be explained below.

3.1. Safety

- (a) Do not create unnecessary dust. Handle the samples in HEPA-filter equipped hoods. If samples are received in bags, envelopes or other inappropriate container, open them only in a hood having a face velocity at or greater than 100 fpm. Transfer a small amount to a scintillation vial and only handle the smaller amount.
- (b) Open samples in a hood, never in the open lab area.
- (c) Index of refraction oils can be toxic. Take care not to get this material on the skin. Wash immediately with soap and water if this happens.
- (d) Samples that have been heated in the muffle furnace or the drying oven may be hot. Handle them with tongs until they are cool enough to handle.
- (e) Some of the solvents used, such as THF (tetrahydrofuran), are toxic and should only be handled in an appropriate fume hood and according to instructions given in the Material Safety Data Sheet (MSDS).

3.2. Equipment

- (a) Phase contrast microscope with 10x, 16x and 40x objectives, 10x wide-field eyepieces, G-22 Walton-Beckett graticule, Whipple disk, polarizer, analyzer and first order red or gypsum plate, 100 Watt illuminator, rotating position condenser with oversize phase rings, central stop dispersion objective, Kohler illumination and a rotating mechanical stage.
- (b) Stereo microscope with reflected light illumination, transmitted light illumination, polarizer, analyzer and first order red or gypsum plate, and rotating stage.
- (c) Negative pressure hood for the stereo microscope
 - (d) Muffle furnace capable of 600 °C
 - (e) Drying oven capable of 50—150 °C
 - (f) Aluminum specimen pans
- (g) Tongs for handling samples in the fur-

- (h) High dispersion index of refraction oils (Special for dispersion staining.)
- n = 1.550
- n = 1.585n = 1.590
- n = 1.605
- n = 1.620
- n = 1.670
- n = 1.680
- n = 1.690
- (i) A set of index of refraction oils from about n=1.350 to n=2.000 in n=0.005 increments. (Standard for Becke line analysis.)
- (j) Glass slides with painted or frosted ends 1×3 inches 1mm thick, precleaned.
- (k) Cover Slips 22×22 mm. #1½
- (l) Paper clips or dissection needles
- (m) Hand grinder (n) Scalpel with both #10 and #11 blades
- (o) 0.1 molar HCl
- (p) Decalcifying solution (Baxter Scientific Products) Ethylenediaminetetraacetic Acid,

Tetrasodium	0.7 g/l
Sodium Potassium Tartrate	8.0 mg/liter
Hydrochloric Acid	99.2 g/liter
Sodium Tartrate	0.14 g/liter

- (q) Tetrahydrofuran (THF)
- (r) Hotplate capable of 60 °C
- (s) Balance
- (t) Hacksaw blade
- (u) Ruby mortar and pestle

3.3. Sample Pre-Preparation

Sample preparation begins with pre-preparation which may include chemical reduction of the matrix, heating the sample to dryness or heating in the muffle furnace. The end result is a sample which has been reduced to a powder that is sufficiently fine to fit under the cover slip. Analyze different phases of samples separately, e.g., tile and the tile mastic should be analyzed separately as the mastic may contain asbestos while the tile may not.

(a) Wet samples

Samples with a high water content will not give the proper dispersion colors and must be dried prior to sample mounting. Remove the lid of the scintillation vial, place the bottle in the drying oven and heat at 100 °C to dryness (usually about 2 h). Samples which are not submitted to the lab in glass must be removed and placed in glass vials or aluminum weighing pans before placing them in the drying oven.

(b) Samples With Organic Interference—Muffle Furnace

These may include samples with tar as a matrix, vinyl asbestos tile, or any other organic that can be reduced by heating. Remove the sample from the vial and weigh in a balance to determine the weight of the submitted portion. Place the sample in a muffle

furnace at 500 °C for 1 to 2 h or until all obvious organic material has been removed. Retrieve, cool and weigh again to determine the weight loss on ignition. This is necessary to determine the asbestos content of the submitted sample, because the analyst will be looking at a reduced sample.

NOTE: Heating above 600 °C will cause the sample to undergo a structural change which, given sufficient time, will convert the chrysotile to forsterite. Heating even at lower temperatures for 1 to 2 h may have a measurable effect on the optical properties of the minerals. If the analyst is unsure of what to expect, a sample of standard asbestos should be heated to the same temperature for the same length of time so that it can be examined for the proper interpretation

(c) Samples With Organic Interference—THF

Vinyl asbestos tile is the most common material treated with this solvent, although, substances containing tar will sometimes yield to this treatment. Select a portion of the material and then grind it up if possible. Weigh the sample and place it in a test tube. Add sufficient THF to dissolve the organic matrix. This is usually about 4 to 5 mL. Remember, THF is highly flammable. Filter the remaining material through a tared silver membrane, dry and weigh to determine how much is left after the solvent extraction. Further process the sample to remove carbonate or mount directly.

(d) Samples With Carbonate Interference

Carbonate material is often found on fibers and sometimes must be removed in order to perform dispersion microscopy. Weigh out a portion of the material and place it in a test tube. Add a sufficient amount of 0.1 M HCl or decalcifying solution in the tube to react all the carbonate as evidenced by gas formation; i.e., when the gas bubbles stop, add a little more solution. If no more gas forms, the reaction is complete. Filter the material out through a tared silver membrane, dry and weigh to determine the weight lost.

3.4. Sample Preparation

Samples must be prepared so that accurate determination can be made of the asbestos type and amount present. The following steps are carried out in the low-flow hood (a low-flow hood has less than 50 fpm flow):

(1) If the sample has large lumps, is hard, or cannot be made to lie under a cover slip, the grain size must be reduced. Place a small amount between two slides and grind the material between them or grind a small amount in a clean mortar and pestle. The choice of whether to use an alumina, ruby, or diamond mortar depends on the hardness of the material. Impact damage can alter the asbestos mineral if too much mechanical

shock occurs. (Freezer mills can completely destroy the observable crystallinity of asbestos and should not be used). For some samples, a portion of material can be shaved off with a scalpel, ground off with a hand grinder or hack saw blade.

The preparation tools should either be disposable or cleaned thoroughly. Use vigorous scrubbing to loosen the fibers during the washing. Rinse the implements with copious amounts of water and air-dry in a dust-free environment.

(2) If the sample is powder or has been reduced as in (1) above, it is ready to mount. Place a glass slide on a piece of optical tissue and write the identification on the painted or frosted end. Place two drops of index of refraction medium n=1.550 on the slide. (The medium n=1.550 is chosen because it is the matching index for chrysotile. Dip the end of a clean paper-clip or dissecting needle into the droplet of refraction medium on the slide to moisten it. Then dip the probe into the powder sample. Transfer what sticks on the probe to the slide. The material on the end of the probe should have a diameter of about 3 mm for a good mount. If the material is very fine, less sample may be appropriate. For non-powder samples such as fiber mats, forceps should be used to transfer a small amount of material to the slide. Stir the material in the medium on the slide, spreading it out and making the preparation as uni-form as possible. Place a cover-slip on the preparation by gently lowering onto the slide and allowing it to fall "trapdoor" fashion on the preparation to push out any bubbles. Press gently on the cover slip to even out the distribution of particulate on the slide. If there is insufficient mounting oil on the slide, one or two drops may be placed near the edge of the coverslip on the slide. Capillary action will draw the necessary amount of liquid into the preparation. Remove excess oil with the point of a laboratory wiper.

Treat at least two different areas of each phase in this fashion. Choose representative areas of the sample. It may be useful to select particular areas or fibers for analysis. This is useful to identify asbestos in severely inhomogeneous samples.

When it is determined that amphiboles may be present, repeat the above process using the appropriate high-dispersion oils until an identification is made or all six asbestos minerals have been ruled out. Note that percent determination must be done in the index medium 1.550 because amphiboles tend to disappear in their matching mediums.

3.5. Analytical Procedure

NOTE: This method presumes some knowledge of mineralogy and optical petrography. The analysis consists of three parts: The determination of whether there is asbestos

present, what type is present and the determination of how much is present. The general flow of the analysis is:

- (1) Gross examination.
- $\hbox{\ensuremath{(2)} Examination under polarized light on}\\$
- (3) Examination by phase-polar illumination on the compound phase microscope.
 (4) Determination by Becke line analysis stain. Examination by Becke line analysis may also be used; however, this is usually

more cumbersome for asbestos determination.

(5) Difficult samples may need to be analyzed by SEM or TEM, or the results from those techniques combined with light microscopy for a definitive identification. Identification of a particle as asbestos requires that it be asbestiform. Description of particles should follow the suggestion of Campbell. (Figure 1)

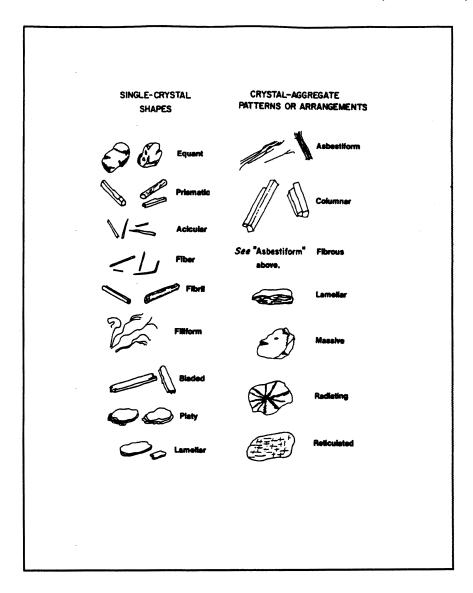


Figure 1. Particle definitions showing mineral growth habits. From the U.S. Bureau of Mines

For the purpose of regulation, the mineral must be one of the six minerals covered and must be in the asbestos growth habit. Large specimen samples of asbestos generally have the gross appearance of wood. Fibers are easily parted from it. Asbestos fibers are very long compared with their widths. The fibers

have a very high tensile strength as demonstrated by bending without breaking. Asbestos fibers exist in bundles that are easily parted, show longitudinal fine structure and may be tufted at the ends showing "bundle of sticks" morphology. In the microscope

some of these properties may not be observable. Amphiboles do not always show striations along their length even when they are asbestos. Neither will they always show tufting. They generally do not show a curved nature except for very long fibers. Asbestos and asbestiform minerals are usually characterized in groups by extremely high aspect ratios (greater than 100:1). While aspect ratio analysis is useful for characterizing populations of fibers, it cannot be used to identify individual fibers of intermediate to short aspect ratio. Observation of many fibers is often necessary to determine whether a sample consists of "cleavage fragments" or of asbestos fibers.

Most cleavage fragments of the asbestos minerals are easily distinguishable from true asbestos fibers. This is because true cleavage fragments usually have larger diameters than 1 μm . Internal structure of particles larger than this usually shows them to have no internal fibrillar structure. In addition, cleavage fragments of the monoclinic amphiboles show inclined extinction under crossed polars with no compensator. Asbestos fibers usually show extinction at zero degrees or ambiguous extinction if any at all. Morphologically, the larger cleavage fragments are obvious by their blunt or stepped ends showing prismatic habit. Also, they tend to be acicular rather than filiform.

Where the particles are less than 1 µm in diameter and have an aspect ratio greater than or equal to 3:1, it is recommended that the sample be analyzed by SEM or TEM if there is any question whether the fibers are cleavage fragments or asbestiform particles.

Care must be taken when analyzing by electron microscopy because the interferences are different from those in light microscopy and may structurally be very similar to asbestos. The classic interference is between anthophyllite and biopyribole or intermediate fiber. Use the same morphological clues for electron microscopy as are used for light microscopy, e.g. fibril splitting, internal longitudinal striation, fraying, curvature, etc.

(1) Gross examination:

Examine the sample, preferably in the glass vial. Determine the presence of any obvious fibrous component. Estimate a percentage based on previous experience and current observation. Determine whether any pre- preparation is necessary. Determine the number of phases present. This step may be carried out or augmented by observation at 6 to $40\times$ under a stereo microscope.

(2) After performing any necessary prepreparation, prepare slides of each phase as described above. Two preparations of the same phase in the same index medium can be made side-by-side on the same glass for convenience. Examine with the polarizing stereo microscope. Estimate the percentage of as-

bestos based on the amount of birefringent fiber present.

(3) Examine the slides on the phase-polar microscopes at magnifications of 160 and 400x. Note the morphology of the fibers. Long, thin, very straight fibers with little curvature are indicative of fibers from the amphibole family. Curved, wavy fibers are usually indicative of chrysotile. Estimate the percentage of asbestos on the phase-polar microscope under conditions of crossed polars and a gypsum plate. Fibers smaller than 1.0 μm in thickness must be identified by inference to the presence of larger, identifiable fibers and morphology. If no larger fibers are visible, electron microscopy should be performed. At this point, only a tentative identification can be made. Full identification must be made with dispersion microscopy. Details of the tests are included in the appendices.

(4) Once fibers have been determined to be present, they must be identified. Adjust the microscope for dispersion mode and observe the fibers. The microscope has a rotating stage, one polarizing element, and a system for generating dark-field dispersion microscopy (see Section 4.6. of this appendix). Align a fiber with its length parallel to the polarizer and note the color of the Becke lines. Rotate the stage to bring the fiber length perpendicular to the polarizer and note the color. Repeat this process for every fiber or fiber bundle examined. The colors must be consistent with the colors generated by standard asbestos reference materials for a positive identification. In n=1.550. amphiboles will generally show a yellow to straw-yellow color indicating that the fiber indices of refraction are higher than the liquid. If long, thin fibers are noted and the colors are yellow, prepare further slides as above in the suggested matching liquids listed below:

Type of asbestos	Index of refraction
Chrysotile	n=1.670 r 1.680. n=1.690. n=1.605 nd 1.620. n=1.605 and 1.620.
Actinolite	n=1.620.

Where more than one liquid is suggested, the first is preferred; however, in some cases this liquid will not give good dispersion color. Take care to avoid interferences in the other liquid; e.g., wollastonite in n=1.620 will give the same colors as tremolite. In n=1.605 wollastonite will appear yellow in all directions. Wollastonite may be determined under crossed polars as it will change from blue to yellow as it is rotated along its fiber axis by tapping on the cover slip. Asbestos minerals will not change in this way.

Determination of the angle of extinction may, when present, aid in the determination

of anthophyllite from tremolite. True asbestos fibers usually have 0° extinction or ambiguous extinction, while cleavage fragments have more definite extinction.

Continue analysis until both preparations have been examined and all present species of asbestos are identified. If there are no fibers present, or there is less than 0.1% present, end the analysis with the minimum number of slides (2).

- (5) Some fibers have a coating on them which makes dispersion microscopy very difficult or impossible. Becke line analysis or electron microscopy may be performed in those cases. Determine the percentage by light microscopy. TEM analysis tends to overestimate the actual percentage present.
- (6) Percentage determination is an estimate of occluded area, tempered by gross observation. Gross observation information is used to make sure that the high magnification microscopy does not greatly over- or under- estimate the amount of fiber present. This part of the analysis requires a great deal of experience. Satisfactory models for asbestos content analysis have not yet been developed, although some models based on metallurgical grain-size determination have found some utility. Estimation is more easily handled in situations where the grain sizes visible at about 160× are about the same and the sample is relatively homogeneous.

View all of the area under the cover slip to make the percentage determination. View the fields while moving the stage, paying attention to the clumps of material. These are not usually the best areas to perform dispersion microscopy because of the interference from other materials. But, they are the areas most likely to represent the accurate percentage in the sample. Small amounts of asbestos require slower scanning and more frequent analysis of individual fields.

Report the area occluded by asbestos as the concentration. This estimate does not generally take into consideration the difference in density of the different species present in the sample. For most samples this is adequate. Simulation studies with similar materials must be carried out to apply microvisual estimation for that purpose and is beyond the scope of this procedure.

(7) Where successive concentrations have been made by chemical or physical means, the amount reported is the percentage of the material in the "as submitted" or original state. The percentage determined by microscopy is multiplied by the fractions remaining after pre-preparation steps to give the percentage in the original sample. For example:

Step 1. 60% remains after heating at 550 °C for 1 h. Step 2. 30% of the residue of step 1 remains after dissolution of carbonate in 0.1 m HCl.

Step 3. Microvisual estimation determines that 5% of the sample is chrysotile asbestos

The reported result is:

(8) Report the percent and type of asbestos present. For samples where asbestos was identified, but is less than 1.0%, report "Asbestos present, less than 1.0%." There must have been at least two observed fibers or fiber bundles in the two preparations to be reported as present. For samples where asbestos was not seen, report as "None Detected."

4. Auxiliary Information

Because of the subjective nature of asbestos analysis, certain concepts and procedures need to be discussed in more depth. This information will help the analyst understand why some of the procedures are carried out the way they are.

4.1. Light

Light is electromagnetic energy. It travels from its source in packets called quanta. It is instructive to consider light as a plane wave. The light has a direction of travel. Perpendicular to this and mutually perpendicular to each other, are two vector components. One is the magnetic vector and the other is the electric vector. We shall only be concerned with the electric vector. In this description, the interaction of the vector and the mineral will describe all the observable phenomena. From a light source such a microscope illuminator, light travels in all different direction from the filament.

In any given direction away from the filament, the electric vector is perpendicular to the direction of travel of a light ray. While perpendicular, its orientation is random about the travel axis. If the electric vectors from all the light rays were lined up by passing the light through a filter that would only let light rays with electric vectors oriented in one direction pass, the light would then be *POLARIZED*.

Polarized light interacts with matter in the direction of the electric vector. This is the polarization direction. Using this property it is possible to use polarized light to probe different materials and identify them by how they interact with light.

The speed of light in a vacuum is a constant at about 2.99×10 m/s. When light travels in different materials such as air, water, minerals or oil, it does not travel at this speed. It travels slower. This slowing is a function of both the material through which the light is traveling and the wavelength or

frequency of the light. In general, the more dense the material, the slower the light travels. Also, generally, the higher the frequency, the slower the light will travel. The ratio of the speed of light in a vacuum to that in a material is called the index of refraction (n). It is usually measured at 589 nm (the sodium D line). If white light (light containing all the visible wavelengths) travels through a material, rays of longer wavelengths will travel faster than those of shorter wavelengths, this separation is called dispersion. Dispersion is used as an identifier of materials as described in Section 4.6.

4.2. Material Properties

Materials are either amorphous or crystalline. The difference between these two descriptions depends on the positions of the atoms in them. The atoms in amorphous materials are randomly arranged with no long range order. An example of an amorphous material is glass. The atoms in crystalline materials, on the other hand, are in regular arrays and have long range order. Most of the atoms can be found in highly predictable locations. Examples of crystalline material are salt, gold, and the asbestos minerals.

It is beyond the scope of this method to describe the different types of crystalline materials that can be found, or the full description of the classes into which they can fall. However, some general crystallography is provided below to give a foundation to the procedures described.

With the exception of anthophyllite, all the asbestos minerals belong to the monoclinic crystal type. The unit cell is the basic repeating unit of the crystal and for monoclinic crystals can be described as having three unequal sides, two 90° angles and one angle not equal to 90°. The orthorhombic group, of which anthophyllite is a member has three unequal sides and three 90° angles. The unequal sides are a consequence of the complexity of fitting the different atoms into the unit cell. Although the atoms are in a regular array, that array is not symmetrical in all directions. There is long range order in the three major directions of the crystal. However, the order is different in each of the three directions. This has the effect that the index of refraction is different in each of the three directions. Using polarized light, we can investigate the index of refraction in each of the directions and identify the mineral or material under investigation. The indices α , β , and γ are used to identify the lowest, middle, and highest index of refraction respectively. The x direction, associated with α is called the fast axis. Conversely, the z direction is associated with y and is the slow direction. Crocidolite has α along the fiber length making it "length-fast". The remainder of the asbestos minerals have the γ axis along the fiber length.

They are called "length-slow". This orientation to fiber length is used to aid in the identification of asbestos.

4.3. Polarized Light Technique

Polarized light microscopy as described in this section uses the phase-polar microscope described in Section 3.2. A phase contrast microscope is fitted with two polarizing elements, one below and one above the sample. The polarizers have their polarization directions at right angles to each other. Depending on the tests performed, there may be a compensator between these two polarizing elements. Light emerging from a polarizing element has its electric vector pointing in the polarization direction of the element. The light will not be subsequently transmitted through a second element set at a right angle to the first element. Unless the light is altered as it passes from one element to the other, there is no transmission of light.

4.4. Angle of Extinction

Crystals which have different crystal regularity in two or three main directions are said to be anisotropic. They have a different index of refraction in each of the main directions. When such a crystal is inserted between the crossed polars, the field of view is no longer dark but shows the crystal in color. The color depends on the properties of the crystal. The light acts as if it travels through the crystal along the optical axes. If a crystal optical axis were lined up along one of the polarizing directions (either the polarizer or the analyzer) the light would appear to travel only in that direction, and it would blink out or go dark. The difference in degrees between the fiber direction and the angle at which it blinks out is called the angle of extinction. When this angle can be measured, it is useful in identifying the mineral. The procedure for measuring the angle of extinction is to first identify the polarization direction in the microscope. A commercial alignment slide can be used to establish polarization directions anthophyllite or another suitable mineral. This mineral has a zero degree angle of extinction and will go dark to extinction as it aligns with the polarization directions. When a fiber of anthophyllite has gone to extinction, align the eyepiece reticle or graticule with the fiber so that there is a visual cue as to the direction of polarization in the field of view. Tape or otherwise secure the eyepiece in this position so it will not shift.

After the polarization direction has been identified in the field of view, move the particle of interest to the center of the field of view and align it with the polarization direction. For fibers, align the fiber along this direction. Note the angular reading of the rotating stage. Looking at the particle, rotate

the stage until the fiber goes dark or "blinks out". Again note the reading of the stage. The difference in the first reading and the second is an angle of extinction.

The angle measured may vary as the orientation of the fiber changes about its long axis. Tables of mineralogical data usually report the maximum angle of extinction. Asbestos forming minerals, when they exhibit an angle of extinction, usually do show an angle of extinction close to the reported maximum, or as appropriate depending on the substitution chemistry.

4.5. Crossed Polars with Compensator

When the optical axes of a crystal are not lined up along one of the polarizing directions (either the polarizer or the analyzer) part of the light travels along one axis and part travels along the other visible axis. This is characteristic of birefringent materials.

The color depends on the difference of the two visible indices of refraction and the thickness of the crystal. The maximum difference available is the difference between the α and the γ axes. This maximum difference is usually tabulated as the birefringence of the crystal.

For this test, align the fiber at 45° to the polarization directions in order to maximize the contribution to each of the optical axes. The colors seen are called retardation colors. They arise from the recombination of light which has traveled through the two separate directions of the crystal. One of the rays is retarded behind the other since the light in that direction travels slower. On recombination, some of the colors which make up white light are enhanced by constructive interference and some are suppressed by destructive interference. The result is a color dependent on the difference between the indices and the thickness of the crystal. The proper colors, thicknesses, and retardations are shown on a Michel-Levy chart. The three items. retardation. thickness birefringence are related by the following relationship:

 $R=t(n_{\gamma}-n_{\alpha})$

R=retardation, t=crystal thickness in μm , and

 $n_{\alpha,\gamma}$ =indices of refraction.

Examination of the equation for asbestos minerals reveals that the visible colors for almost all common asbestos minerals and fiber sizes are shades of gray and black. The eye is relatively poor at discriminating different shades of gray. It is very good at discriminating different colors. In order to compensate for the low retardation, a compensator is added to the light train between the polarization elements. The compensator used for this test is a gypsum plate of known thickness and birefringence. Such a compensator when oriented at 45° to the polarizer direction, provides a retardation of 530 nm of

the 530 nm wavelength color. This enhances the red color and gives the background a characteristic red to red-magenta color. If this "full-wave" compensator is in place when the asbestos preparation is inserted into the light train, the colors seen on the fibers are quite different. Gypsum, like asbestos has a fast axis and a slow axis. When a fiber is aligned with its fast axis in the same direction as the fast axis of the gypsum plate, the ray vibrating in the slow direction is retarded by both the asbestos and the gypsum. This results in a higher retardation than would be present for either of the two minerals. The color seen is a second order blue. When the fiber is rotated 90° using the rotating stage, the slow direction of the fiber is now aligned with the fast direction of the gypsum and the fast direction of the fiber is aligned with the slow direction of the gypsum. Thus, one ray vibrates faster in the fast direction of the gypsum, and slower in the slow direction of the fiber; the other ray will vibrate slower in the slow direction of the gypsum and faster in the fast direction of the fiber. In this case, the effect is subtractive and the color seen is a first order yellow. As long as the fiber thickness does not add appreciably to the color, the same basic colors will be seen for all asbestos types except crocidolite. In crocidolite the colors will be weaker, may be in the opposite directions, and will be altered by the blue absorption color natural to crocidolite. Hundreds of other materials will give the same colors as asbestos, and therefore, this test is not definitive for asbestos. The test is useful in discriminating against fiberglass or other amorphous fibers such as some synthetic fibers. Certain synthetic fibers will show retardation colors different than asbestos; however, there are some forms of polyethylene and aramid which will show morphology and retardation colors similar to asbestos minerals. This test must be supplemented with a positive identification test when birefringent fibers are present which can not be excluded by morphology. This test is relatively ineffective for use on fibers less than 1 µm in diameter. For positive confirmation TEM or SEM should be used if no larger bundles or fibers are visible.

4.6. Dispersion Staining

Dispersion microscopy or dispersion staining is the method of choice for the identification of asbestos in bulk materials. Becke line analysis is used by some laboratories and yields the same results as does dispersion staining for asbestos and can be used in lieu of dispersion staining. Dispersion staining is performed on the same platform as the phase-polar analysis with the analyzer and compensator removed. One polarizing element remains to define the direction of the

light so that the different indices of refraction of the fibers may be separately determined. Dispersion microscopy is a dark-field technique when used for asbestos. Particles are imaged with scattered light. Light which is unscattered is blocked from reaching the eve either by the back field image mask in a McCrone objective or a back field image mask in the phase condenser. The most convenient method is to use the rotating phase condenser to move an oversized phase ring into place. The ideal size for this ring is for the central disk to be just larger than the objective entry aperture as viewed in the back focal plane. The larger the disk, the less scattered light reaches the eye. This will have the effect of diminishing the intensity of dispersion color and will shift the actual color seen. The colors seen vary even on microscopes from the same manufacturer. This is due to the different bands of wavelength exclusion by different mask sizes. The mask may either reside in the condenser or in the objective back focal plane. It is imperative that the analyst determine by experimentation with asbestos standards what the appropriate colors should be for each asbestos type. The colors depend also on the temperature of the preparation and the exact chemistry of the asbestos. Therefore, some slight differences from the standards should be allowed. This is not a serious problem for commercial asbestos uses. This technique is used for identification of the indices of refraction for fibers by recognition of color. There is no direct numerical readout of the index of refraction. Correlation of color to actual index of refraction is possible by referral to published conversion tables. This is not necessary for the analysis of asbestos. Recognition of appropriate colors along with the proper morphology are deemed sufficient to identify the commercial asbestos minerals. Other techniques including SEM, TEM, and XRD may be required to provide additional information in order to identify other types of asbestos.

Make a preparation in the suspected matching high dispersion oil, e.g., n=1.550 for chrysotile. Perform the preliminary tests to determine whether the fibers birefringent or not. Take note of the morphological character. Wavy fibers are indicative of chrysotile while long, straight, thin, frayed fibers are indicative of amphibole asbestos. This can aid in the selection of the appropriate matching oil. The microscope is set up and the polarization direction is noted as in Section 4.4. Align a fiber with the polarization direction. Note the color. This is the color parallel to the polarizer. Then rotate the fiber rotating the stage 90° so that the polarization direction is across the fiber. This is the perpendicular position. Again note the color. Both colors must be consistent with standard asbestos minerals in the correct direction for a positive identi-

fication of asbestos. If only one of the colors is correct while the other is not, the identification is not positive. If the colors in both directions are bluish-white, the analyst has chosen a matching index oil which is higher than the correct matching oil, e.g. the analyst has used n=1.620 where chrysotile is present. The next lower oil (Section 3.5.) should be used to prepare another specimen. If the color in both directions is vellowwhite to straw-yellow-white, this indicates that the index of the oil is lower than the index of the fiber, e.g. the preparation is in n=1.550 while anthophyllite is present. Select the next higher oil (Section 3.5.) and prepare another slide. Continue in this fashion until a positive identification of all asbestos species present has been made or all possible asbestos species have been ruled out by negative results in this test. Certain plant fibers can have similar dispersion colors as asbestos. Take care to note and evaluate the morphology of the fibers or remove the plant fibers in pre- preparation. Coating material on the fibers such as carbonate or vinvl may destroy the dispersion color. Usually, there will be some outcropping of fiber which will show the colors sufficient for identification. When this is not the case, treat the sample as described in Section 3.3. and then perform dispersion staining. Some samples will yield to Becke line analysis if they are coated or electron microscopy can be used for identification.

5. References

- 5.1. Crane, D.T., Asbestos in Air, OSHA method ID160, Revised November 1992.
- 5.2. Ford, W.E., *Dana's Textbook of Mineralogy;* Fourth Ed.; John Wiley and Son, New York, 1950, p. vii
- New York, 1950, p. vii. 5.3. Selikoff, I.J., Lee, D.H.K., *Asbestos and Disease*, Academic Press, New York, 1978, pp. 3.20.
- 5.4. Women Inspectors of Factories. Annual Report for 1898, H.M. Statistical Office, London, p. 170 (1898).
- 5.5. Selikoff, I.J., Lee, D.H.K., *Asbestos and Disease*, Academic Press, New York, 1978, pp. 26.30.
- 5.6. Campbell, W.J., et al, Selected Silicate Minerals and Their Asbestiform Varieties, United States Department of the Interior, Bureau of Mines, Information Circular 8751, 1977
- 5.7. Asbestos, Code of Federal Regulations, 29 CFR 1910.1001 and 29 CFR 1926.58.
- 5.8. National Emission Standards for Hazardous Air Pollutants; Asbestos NESHAP Revision, FEDERAL REGISTER, Vol. 55, No. 224, 20 November 1990, p. 48410.
- 5.9. Ross, M. The Asbestos Minerals: Definitions, Description, Modes of Formation, Physical and Chemical Properties and Health Risk to the Mining Community, Nation Bureau of Standards Special Publication, Washington, DC. 1977.

5.10. Lilis, R., Fibrous Zeolites and Endemic Mesothelioma in Cappadocia, Turkey, *J. Occ Medicine*, 1981, 23.(8),548–550.

J. Occ Medicine, 1981, 23,(8),548–550.
5.11. Occupational Exposure to Asbestos—1972, U.S. Department of Health, Education and Welfare, Public Health Service, Center for Disease Control, National Institute for Occupational Safety and Health, HSM-72–10267.

5.12. Campbell, W.J., et al, Relationship of Mineral Habit to Size *Characteristics for Tremolite Fragments and Fibers*, United States Department of the Interior, Bureau of Mines, Information Circular 8367, 1979.

5.13. Mefford, D., DCM Laboratory, Denver, private communication, July 1987.

5.14. Deer, W.A., Howie, R.A., Zussman, J., Rock Forming Minerals, Longman, Thetford, UK, 1974.

5.15. Kerr, P.F., *Optical Mineralogy;* Third Ed. McGraw-Hill, New York, 1959.

5.16. Veblen, D.R. (Ed.), Amphiboles and Other Hydrous Pyriboles—Mineralogy, Reviews in Mineralogy, Vol 9A, Michigan, 1982, pp 1-102.

5.17. Dixon, W.C., Applications of Optical Microscopy in the Analysis of Asbestos and Quartz, ACS Symposium Series, No. 120, Analytical Techniques in Occupational Health Chemistry, 1979.

5.18. Polarized Light Microscopy, McCrone Research Institute, Chicago, 1976.

5.19. Asbestos Identification, McCrone Research Institute, G & G printers, Chicago, 1987.

5.20. McCrone, W.C., Calculation of Refractive Indices from Dispersion Staining Data, The Microscope, No 37, Chicago, 1989.

5.21. Levadie, B. (Ed.), Asbestos and Other Health Related Silicates, ASTM Technical Publication 834, ASTM, Philadelphia 1982.

5.22. Steel, E. and Wylie, A., Riordan, P.H. (Ed.), Mineralogical Characteristics of Asbestos, *Geology of Asbestos Deposits*, pp. 93–101, SME-AIME. 1981.

5.23. Zussman, J., The Mineralogy of Asbestos, *Asbestos: Properties, Applications and Hazards*, pp. 45–67 Wiley, 1979.

[51 FR 22733, June 20, 1986, as amended at 51 FR 37004, Oct. 17, 1986; 52 FR 17754, 17755, May 12, 1987; 53 FR 35625, September 14, 1988; 54 FR 24334, June 7, 1989; 54 FR 29546, July 13, 1989; 54 FR 52027, Dec. 20, 1989, 55 FR 3731, Feb. 5, 1990; 55 FR 34710, Aug. 24, 1990; 57 FR 24330, June 8, 1992; 59 FR 41057, Aug. 10, 1994; 60 FR 9625, Feb. 21, 1995; 60 FR 33344, June 28, 1995; 60 FR 33984–33987, June 29, 1995; 61 FR 5508, Feb. 13, 1996; 61 FR 43457, Aug. 23, 1996; 63 FR 1285, Jan. 8, 1998]

§1910.1002 Coal tar pitch volatiles; interpretation of term.

As used in §1910.1000 (Table Z-1), coal tar pitch volatiles include the fused polycyclic hydrocarbons which volatilize from the distillation residues of

coal, petroleum (excluding asphalt), wood, and other organic matter. Asphalt (CAS 8052-42-4, and CAS 64742-93-4) is not covered under the "coal tar pitch volatiles" standard.

[48 FR 2768, Jan. 21, 1983]

§ 1910.1003 13 Carcinogens (4-Nitrobiphenyl, etc.).

(a) Scope and application. (1) This section applies to any area in which the 13 carcinogens addressed by this section are manufactured, processed, repackaged, released, handled, or stored, but shall not apply to transshipment in sealed containers, except for the labeling requirements under paragraphs (e)(2), (3) and (4) of this section. The 13 carcinogens are the following:

4-Nitrobiphenyl, Chemical Abstracts Service Register Number (CAS No.) 92933; alpha-Naphthylamine, CAS No. 134327; methyl chloromethyl ether, CAS No. 107302; 3,'-Dichlorobenzidine (and its salts) CAS No. 91941;

bis-Chloromethyl ether, CAS No. 542881; beta-Naphthylamine, CAS No. 91598; Benzidine, CAS No. 92875; 4-Aminodiphenyl, CAS No. 92671; Ethyleneimine, CAS No. 151564; beta-Propiolactone, CAS No. 57578; 2-Acetylaminofluorene, CAS No. 53963; 4-Dimethylaminoazo-benezene, CAS No. 60117; and N-Nitrosodimethylamine, CAS No. 62759.

(2) This section shall not apply to the following:

(i) Solid or liquid mixtures containing less than 0.1 percent by weight or volume of 4-Nitrobiphenyl; methyl chloromethyl ether; bis-chloromethyl ether; beta-Naphthylamine; benzidine or 4-Aminodiphenyl; and

(ii) Solid or liquid mixtures containing less than 1.0 percent by weight or volume of alpha-Naphthylamine; 3,'-Dichlorobenzidine (and its salts); Ethyleneimine; beta-Propiolactone; 2-Acetylaminofluorene; 4-Dimethylaminoazobenzene, or N-Nitrosodimethylamine.

(b) *Definitions*. For the purposes of this section:

Absolute filter is one capable of retaining 99.97 percent of a mono disperse aerosol of $0.3\,\mu$ m particles.

Authorized employee means an employee whose duties require him to be in the regulated area and who has been specifically assigned by the employer.

Clean change room means a room where employees put on clean clothing and/or protective equipment in an environment free of the 13 carcinogens addressed by this section. The clean change room shall be contiguous to and have an entry from a shower room, when the shower room facilities are otherwise required in this section.

Closed system means an operation involving a carcinogen addressed by this section where containment prevents the release of the material into regulated areas, non-regulated areas, or the external environment.

Decontamination means the inactivation of a carcinogen addressed by this section or its safe disposal.

Director means the Director, National Institute for Occupational Safety and Health, or any person directed by him or the Secretary of Health and Human Services to act for the Director.

Disposal means the safe removal of the carcinogens addressed by this section from the work environment.

Emergency means an unforeseen circumstance or set of circumstances resulting in the release of a carcinogen addressed by this section that may result in exposure to or contact with the material.

External environment means any environment external to regulated and non-regulated areas.

Isolated system means a fully enclosed structure other than the vessel of containment of a carcinogen addressed by this section that is impervious to the passage of the material and would prevent the entry of the carcinogen addressed by this section into regulated areas, nonregulated areas, or the external environment, should leakage or spillage from the vessel of containment occur.

Laboratory-type hood is a device enclosed on the three sides and the top and bottom, designed and maintained so as to draw air inward at an average linear face velocity of 150 feet per minute with a minimum of 125 feet per minute; designed, constructed, and maintained in such a way that an operation involving a carcinogen addressed by this section within the hood does not require the insertion of any portion of any employee's body other than his hands and arms.

Nonregulated area means any area under the control of the employer where entry and exit is neither restricted nor controlled.

Open-vessel system means an operation involving a carcinogen addressed by this section in an open vessel that is not in an isolated system, a laboratory-type hood, nor in any other system affording equivalent protection against the entry of the material into regulated areas, non-regulated areas, or the external environment.

Protective clothing means clothing designed to protect an employee against contact with or exposure to a carcinogen addressed by this section.

Regulated area means an area where entry and exit is restricted and controlled.

- (c) Requirements for areas containing a carcinogen addressed by this section. A regulated area shall be established by an employer where a carcinogen addressed by this section is manufactured, processed, used, repackaged, released, handled or stored. All such areas shall be controlled in accordance with the requirements for the following category or categories describing the operation involved:
- (1) Isolated systems. Employees working with a carcinogen addressed by this section within an isolated system such as a "glove box" shall wash their hands and arms upon completion of the assigned task and before engaging in other activities not associated with the isolated system.
- (2) Closed system operation. (i) Within regulated areas where the carcinogens addressed by this section are stored in sealed containers, or contained in a closed system, including piping systems, with any sample ports or openings closed while the carcinogens addressed by this section are contained within, access shall be restricted to authorized employees only.
- (ii) Employees exposed to 4-Nitrobiphenyl; alpha-Naphthylamine; 3,'-Dichlorobenzidine (and its salts); beta-Naphthylamine; benzidine; 4-Aminodiphenyl; 2-Acetylaminofluorene; 4-Dimethylaminoazo-benzene; and Nitrosodimethylamine shall be required to wash hands, forearms, face,

and neck upon each exit from the regulated areas, close to the point of exit, and before engaging in other activities.

- (3) Open-vessel system operations. Open-vessel system operations as defined in paragraph (b)(13) of this section are prohibited.
- (4) Transfer from a closed system, charging or discharging point operations, or otherwise opening a closed system. In operations involving "laboratory-type hoods," or in locations where the carcinogens addressed by this section are contained in an otherwise "closed system," but is transferred, charged, or discharged into other normally closed containers, the provisions of this paragraph shall apply.

(i) Access shall be restricted to authorized employees only.

(ii) Each operation shall be provided with continuous local exhaust ventilation so that air movement is always from ordinary work areas to the operation. Exhaust air shall not be discharged to regulated areas, nonregulated areas or the external environment unless decontaminated. Clean makeup air shall be introduced in sufficient volume to maintain the correct operation of the local exhaust system.

(iii) Employees shall be provided with, and required to wear, clean, full body protective clothing (smocks, coveralls, or long-sleeved shirt and pants), shoe covers and gloves prior to entering the regulated area.

- (iv) Employees engaged in handling operations involving the carcinogens addressed by this section must be provided with, and required to wear and use a half-face filter-type respirator with filters for dusts, mists, and fumes, or air-purifying canisters or cartridges. A respirator affording higher levels of protection than this respirator may be substituted.
- (v) Prior to each exit from a regulated area, employees shall be required to remove and leave protective clothing and equipment at the point of exit and at the last exit of the day, to place used clothing and equipment in impervious containers at the point of exit for purposes of decontamination or disposal. The contents of such impervious containers shall be identified, as required under paragraphs (e) (2), (3), and (4) of this section.

- (vi) Drinking fountains are prohibited in the regulated area.
- (vii) Employees shall be required to wash hands, forearms, face, and neck on each exit from the regulated area, close to the point of exit, and before engaging in other activities and employees exposed to 4-Nitrobiphenyl; alpha-Naphthylamine; 3,'-Dichlorobenzidine (and its salts); beta-Naphthylamine: Benzidine: Aminodiphenyl; Acetylaminofluorene; Dimethylaminoazo-benzene; and N-Nitrosodimethylamine shall be required to shower after the last exit of the day.
- (5) Maintenance and decontamination activities. In cleanup of leaks of spills, maintenance, or repair operations on contaminated systems or equipment, or any operations involving work in an area where direct contact with a carcinogen addressed by this section could result, each authorized employee entering that area shall:
- (i) Be provided with and required to wear clean, impervious garments, including gloves, boots, and continuous-air supplied hood in accordance with §1910.134;
- (ii) Be decontaminated before removing the protective garments and hood;
- (iii) Be required to shower upon removing the protective garments and hood.
- (d) General regulated area requirements—(1) Respirator program. The employer must implement a respiratory protection program in accordance with 29 CFR 1910.134 (b), (c), (d) (except (d)(1)(iii) and (iv), and (d)(3)), and (e) through (m).
- (2) Emergencies. In an emergency, immediate measures including, but not limited to, the requirements of paragraphs (d)(2) (i) through (v) of this section shall be implemented.
- (i) The potentially affected area shall be evacuated as soon as the emergency has been determined.
- (ii) Hazardous conditions created by the emergency shall be eliminated and the potentially affected area shall be decontaminated prior to the resumption of normal operations.
- (iii) Special medical surveillance by a physician shall be instituted within 24

hours for employees present in the potentially affected area at the time of the emergency. A report of the medical surveillance and any treatment shall be included in the incident report, in accordance with paragraph (f)(2) of this section.

- (iv) Where an employee has a known contact with a carcinogen addressed by this section, such employee shall be required to shower as soon as possible, unless contraindicated by physical injuries.
- (v) An incident report on the emergency shall be reported as provided in paragraph (f)(2) of this section.
- (vi) Emergency deluge showers and eyewash fountains supplied with running potable water shall be located near, within sight of, and on the same level with locations where a direct exposure to Ethyleneimine or beta-Propiolactone only would be most likely as a result of equipment failure or improper work practice.
- (3) Hygiene facilities and practices. (i) Storage or consumption of food, storage or use of containers of beverages, storage or application of cosmetics, smoking, storage of smoking materials, tobacco products or other products for chewing, or the chewing of such products are prohibited in regulated areas.
- (ii) Where employees are required by this section to wash, washing facilities shall be provided in accordance with §1910.141(d) (1) and (2) (ii) through (vii).
- (iii) Where employees are required by this section to shower, shower facilities shall be provided in accordance with §1910.141(d)(3).
- (iv) Where employees wear protective clothing and equipment, clean change rooms shall be provided for the number of such employees required to change clothes, in accordance with §1910.141(e).
- (v) Where toilets are in regulated areas, such toilets shall be in a separate room.
- (4) Contamination control. (i) Except for outdoor systems, regulated areas shall be maintained under pressure negative with respect to nonregulated areas. Local exhaust ventilation may be used to satisfy this requirement. Clean makeup air in equal volume shall replace air removed.

- (ii) Any equipment, material, or other item taken into or removed from a regulated area shall be done so in a manner that does not cause contamination in nonregulated areas or the external environment.
- (iii) Decontamination procedures shall be established and implemented to remove carcinogens addressed by this section from the surfaces of materials, equipment, and the decontamination facility.
- (iv) Dry sweeping and dry mopping are prohibited for 4-Nitrobiphenyl; alpha-Naphthylamine; 3,'-Dichlorobenzidine (and its salts); beta-Naphthylamine; Benzidine; 4-Aminodiphenyl; 2-Acetylaminofluorene; 4-Dimethylaminoazo-benzene and N-Nitrosodimethylamine.
- (e) Signs, information and training—(1) Signs—(i) Entrances to regulated areas shall be posted with signs bearing the legend:

CANCER-SUSPECT AGENT

AUTHORIZED PERSONNEL ONLY

(ii) Entrances to regulated areas containing operations covered in paragraph (c)(5) of this section shall be posted with signs bearing the legend:

CANCER-SUSPECT AGENT EXPOSED IN THIS AREA

IMPERVIOUS SUIT INCLUDING GLOVES, BOOTS, AND AIR-SUP-PLIED HOOD REQUIRED AT ALL TIMES

AUTHORIZED PERSONNEL ONLY

- (iii) Appropriate signs and instructions shall be posted at the entrance to, and exit from, regulated areas, informing employees of the procedures that must be followed in entering and leaving a regulated area.
- (2) Container contents identification. (i) Containers of a carcinogen addressed by this section and containers required under paragraphs (c)(4)(v) and (c)(6) (vii)(B) and (viii)(B) of this section that are accessible only to and handled only by authorized employees, or by other employees trained in accordance with paragraph (e)(5) of this section, may have contents identification limited to

a generic or proprietary name or other proprietary identification of the carcinogen and percent.

- (ii) Containers of a carcinogen addressed by this section and containers required under paragraphs (c)(4)(v) and (c)(6) (vii)(B) and (viii)(B) of this section that are accessible to or handled by employees other than authorized employees or employees trained in accordance with paragraph (e)(5) of this section shall have contents identification that includes the full chemical name and Chemical Abstracts Service Registry number as listed in paragraph (a)(1) of this section.
- (iii) Containers shall have the warning words "CANCER-SUSPECT AGENT" displayed immediately under or adjacent to the contents identification
- (iv) Containers whose contents are carcinogens addressed by this section with corrosive or irritating properties shall have label statements warning of such hazards noting, if appropriate, particularly sensitive or affected portions of the body.
- (3) Lettering. Lettering on signs and instructions required by paragraph (e)(1) shall be a minimum letter height of 2 inches (5 cm). Labels on containers required under this section shall not be less than one-half the size of the largest lettering on the package, and not less than 8-point type in any instance. Provided, That no such required lettering need be more than 1 inch (2.5 cm) in height.
- (4) Prohibited statements. No statement shall appear on or near any required sign, label, or instruction that contradicts or detracts from the effect of any required warning, information, or instruction.
- (5) Training and indoctrination. (i) Each employee prior to being authorized to enter a regulated area, shall receive a training and indoctrination program including, but not necessarily limited to:
- (A) The nature of the carcinogenic hazards of a carcinogen addressed by this section, including local and systemic toxicity;
- (B) The specific nature of the operation involving a carcinogen addressed by this section that could result in exposure;

- (C) The purpose for and application of the medical surveillance program, including, as appropriate, methods of self-examination;
- (D) The purpose for and application of decontamination practices and purposes;
- (E) The purpose for and significance of emergency practices and procedures;
- (F) The employee's specific role in emergency procedures;
- (G) Specific information to aid the employee in recognition and evaluation of conditions and situations which may result in the release of a carcinogen addressed by this section;
- (H) The purpose for and application of specific first aid procedures and practices;
- (I) A review of this section at the employee's first training and indoctrination program and annually thereafter.
- (ii) Specific emergency procedures shall be prescribed, and posted, and employees shall be familiarized with their terms, and rehearsed in their application.
- (iii) All materials relating to the program shall be provided upon request to authorized representatives of the Assistant Secretary and the Director.
- (f) Reports—(1) Operations. The information required in paragraphs (f)(1) (i) through (iv) of this section shall be reported in writing to the nearest OSHA Area Director. Any changes in such information shall be similarly reported in writing within 15 calendar days of such change:
- (i) A brief description and in-plant location of the area(s) regulated and the address of each regulated area;
- (ii) The name(s) and other identifying information as to the presence of a carcinogen addressed by this section in each regulated area;
- (iii) The number of employees in each regulated area, during normal operations including maintenance activities; and
- (iv) The manner in which carcinogens addressed by this section are present in each regulated area; for example, whether it is manufactured, processed, used, repackaged, released, stored, or otherwise handled.
- (2) Incidents. Incidents that result in the release of a carcinogen addressed

by this section into any area where employees may be potentially exposed shall be reported in accordance with this paragraph.

- (i) A report of the occurrence of the incident and the facts obtainable at that time including a report on any medical treatment of affected employees shall be made within 24 hours to the nearest OSHA Area Director.
- (ii) A written report shall be filed with the nearest OSHA Area Director within 15 calendar days thereafter and shall include:
- (A) A specification of the amount of material released, the amount of time involved, and an explanation of the procedure used in determining this figure:
- (B) A description of the area involved, and the extent of known and possible employee exposure and area contamination:
- (C) A report of any medical treatment of affected employees, and any medical surveillance program implemented: and
- (D) An analysis of the circumstances of the incident and measures taken or to be taken, with specific completion dates, to avoid further similar releases.
- (g) Medical surveillance. At no cost to the employee, a program of medical surveillance shall be established and implemented for employees considered for assignment to enter regulated areas, and for authorized employees.
- (1) Examinations. (i) Before an employee is assigned to enter a regulated area, a preassignment physical examination by a physician shall be provided. The examination shall include the personal history of the employee, family and occupational background, including genetic and environmental factors.
- (ii) Authorized employees shall be provided periodic physical examinations, not less often than annually, following the preassignment examination.
- (iii) In all physical examinations, the examining physician shall consider whether there exist conditions of increased risk, including reduced immunological competence, those undergoing treatment with steroids or cytotoxic agents, pregnancy, and cigarette smoking.

- (2) Records. (i) Employers of employees examined pursuant to this paragraph shall cause to be maintained complete and accurate records of all such medical examinations. Records shall be maintained for the duration of the employee's employment. Upon termination of the employee's employment, including retirement or death, or in the event that the employer ceases business without a successor, records, or notarized true copies thereof, shall be forwarded by registered mail to the Director.
- (ii) Records required by this paragraph shall be provided upon request to employees, designated representatives, and the Assistant Secretary in accordance with 29 CFR 1910.20 (a) through (e) and (g) through (i). These records shall also be provided upon request to the Director.
- (iii) Any physician who conducts a medical examination required by this paragraph shall furnish to the employer a statement of the employee's suitability for employment in the specific exposure.

[61 FR 9242, Mar. 7, 1996, as amended at 63 FR 1286, Jan. 8, 1998; 63 FR 20099, Apr. 23, 1998]

$\S 1910.1004$ alpha-Naphthylamine.

See §1910.1003, 13 carcinogens.

[61 FR 9245, Mar. 7, 1996]

§1910.1005 [Reserved]

§1910.1006 Methyl chloromethyl ether.

See §1910.1003, 13 carcinogens.

[61 FR 9245, Mar. 7, 1996]

§ 1910.1007 3,'-Dichlorobenzidine (and its salts).

See §1910.1003, 13 carcinogens.

[61 FR 9245, Mar. 7, 1996]

§ 1910.1008 bis-Chloromethyl ether.

See §1910.1003, 13 carcinogens.

[61 FR 9245, Mar. 7, 1996]

§1910.1009 beta-Naphthylamine.

See §1910.1003, 13 carcinogens.

[61 FR 9245, Mar. 7, 1996]

§1910.1010 Benzidine.

See §1910.1003, 13 carcinogens.

[61 FR 9245, Mar. 7, 1996]

§1910.1011 4-Aminodiphenyl.

See § 1910.1003, 13 carcinogens.

[61 FR 9245, Mar. 7, 1996]

§1910.1012 Ethyleneimine.

See §1910.1003, 13 carcinogens.

[61 FR 9245, Mar. 7, 1996]

§1910.1013 beta-Propiolactone.

See § 1910.1003, 13 carcinogens.

[61 FR 9245, Mar. 7, 1996]

§1910.1014 2-Acetylaminofluorene.

See §1910.1003, 13 carcinogens.

[61 FR 9245, Mar. 7, 1996]

§ 1910.1015 4-Dimethylaminoazobenzene.

See §1910.1003, 13 carcinogens.

[61 FR 9245, Mar. 7, 1996]

§1910.1016 N-Nitrosodimethylamine.

See §1910.1003, 13 carcinogens.

[61 FR 9245, Mar. 7, 1996]

§1910.1017 Vinyl chloride.

- (a) Scope and application. (1) This section includes requirements for the control of employee exposure to vinyl chloride (chloroethene), Chemical Abstracts Service Registry No. 75014.
- (2) This section applies to the manufacture, reaction, packaging, repackaging, storage, handling or use of vinyl chloride or polyvinyl chloride, but does not apply to the handling or use of fabricated products made of polyvinyl chloride.
- (3) This section applies to the transportation of vinyl chloride or polyvinyl chloride except to the extent that the Department of Transportation may regulate the hazards covered by this section.
- (b) *Definitions*. (1) *Action level* means a concentration of vinyl chloride of 0.5 ppm averaged over an 8-hour work day.
- (2) Assistant Secretary means the Assistant Secretary of Labor for Occupational Safety and Health, U.S. Department of Labor, or his designee.

- (3) Authorized person means any person specifically authorized by the employer whose duties require him to enter a regulated area or any person entering such an area as a designated representative of employees for the purpose of exercising an opportunity to observe monitoring and measuring procedures.
- (4) *Director* means the Director, National Institute for Occupational Safety and Health, U.S. Department of Health and Human Services, or his designee.
- (5) *Emergency* means any occurrence such as, but not limited to, equipment failure, or operation of a relief device which is likely to, or does, result in massive release of vinyl chloride.
- (6) Fabricated product means a product made wholly or partly from polyvinyl chloride, and which does not require further processing at temperatures, and for times, sufficient to cause mass melting of the polyvinyl chloride resulting in the release of vinyl chloride
- (7) Hazardous operation means any operation, procedure, or activity where a release of either vinyl chloride liquid or gas might be expected as a consequence of the operation or because of an accident in the operation, which would result in an employee exposure in excess of the permissible exposure limit.
- (8) OSHA Area Director means the Director for the Occupational Safety and Health Administration Area Office having jurisdiction over the geographic area in which the employer's establishment is located.
- (9) *Polyvinyl chloride* means polyvinyl chloride homopolymer or copolymer before such is converted to a fabricated product.
- (10) Vinyl chloride means vinyl chloride monomer.
- (c) Permissible exposure limit. (1) No employee may be exposed to vinyl chloride at concentrations greater than 1 ppm averaged over any 8-hour period, and
- (2) No employee may be exposed to vinyl chloride at concentrations greater than 5 ppm averaged over any period not exceeding 15 minutes.

- (3) No employee may be exposed to vinyl chloride by direct contact with liquid vinyl chloride.
- (d) *Monitoring.* (1) A program of initial monitoring and measurement shall be undertaken in each establishment to determine if there is any employee exposed, without regard to the use of respirators, in excess of the action level.
- (2) Where a determination conducted under paragraph (d)(1) of this section shows any employee exposures, without regard to the use of respirators, in excess of the action level, a program for determining exposures for each such employee shall be established. Such a program:
- (i) Shall be repeated at least monthly where any employee is exposed, without regard to the use of respirators, in excess of the permissible exposure limit
- (ii) Shall be repeated not less than quarterly where any employee is exposed, without regard to the use of respirators, in excess of the action level.
- (iii) May be discontinued for any employee only when at least two consecutive monitoring determinations, made not less than 5 working days apart, show exposures for that employee at or below the action level.
- (3) Whenever there has been a production, process or control change which may result in an increase in the release of vinyl chloride, or the employer has any other reason to suspect that any employee may be exposed in excess of the action level, a determination of employee exposure under paragraph (d)(1) of this section shall be performed.
- (4) The method of monitoring and measurement shall have an accuracy (with a confidence level of 95 percent) of not less than plus or minus 50 percent from 0.25 through 0.5 ppm, plus or minus 35 percent from over 0.5 ppm through 1.0 ppm, and plus or minus 25 percent over 1.0 ppm. (Methods meeting these accuracy requirements are available in the "NIOSH Manual of Analytical Methods").
- (5) Employees or their designated representatives shall be afforded reasonable opportunity to observe the monitoring and measuring required by this paragraph.

- (e) Regulated area. (1) A regulated area shall be established where:
- (i) Vinyl chloride or polyvinyl chloride is manufactured, reacted, repackaged, stored, handled or used; and
- (ii) Vinyl chloride concentrations are in excess of the permissible exposure limit.
- (2) Access to regulated areas shall be limited to authorized persons.
- (f) Methods of compliance. Employee exposures to vinyl chloride shall be controlled to at or below the permissible exposure limit provided in paragraph (c) of this section by engineering, work practice, and personal protective controls as follows:
- (1) Feasible engineering and work practice controls shall immediately be used to reduce exposures to at or below the permissible exposure limit.
- (2) Wherever feasible engineering and work practice controls which can be instituted immediately are not sufficient to reduce exposures to at or below the permissible exposure limit, they shall nonetheless be used to reduce exposures to the lowest practicable level, and shall be supplemented by respiratory protection in accordance with paragraph (g) of this section. A program shall be established and implemented to reduce exposures to at or below the permissible exposure limit, or to the greatest extent feasible, solely by means of engineering and work practice controls, as soon as feasible.
- (3) Written plans for such a program shall be developed and furnished upon request for examination and copying to authorized representatives of the Assistant Secretary and the Director. Such plans shall be updated at least every six months.
- (g) Respiratory protection—(1) General. For employees who use respirators required by this section, the employer must provide respirators that comply with the requirements of this paragraph.
- (2) Respirator program. The employer must implement a respiratory protection program in accordance with 29 CFR 1910.134 (b) through (d) (except (d)(1)(iii), and (d)(3)(iii)(B)(1) and (2), and (f) through (m).
- (3) Respirator selection. (i) Respirators must be selected from the following table:

Atmospheric concentration of vinyl chloride	Required apparatus
(i) Unknown, or above 3,600 p/m	Open-circuit, self-contained breathing apparatus, pressure demand type, with full facepiece.
(ii) Not over 3,600 p/m	(A) Combination type C supplied air respirator, pressure demand type, with full or half facepiece, and auxiliary self-contained air supply; or
(iii) Not over 1,000 p/m	(B) Combination type, supplied air respirator continuous flow type, with full or half facepiece, and auxiliary self-contained air supply. Type C, supplied air respirator, continuous flow type, with full or half facepiece, helmet or hood.
(iv) Not over 100 p/m	(A) Combination type C supplied air respirator demand type, with full facepiece, and auxiliary self-contained air supply; or (B) Open-circuit self-contained breathing apparatus with full facepiece, in demand mode; or
(v) Not over 25 p/m	Type (C) supplied air respirator, demand type, with full facepiece. (A) A powered air-purifying respirator with hood, helmet, full or half facepiece, and a canister which provides a service life of at least 4 hours for concentrations of vinyl chloride up to 25 p/m, or (B) Gas mask, front- or back-mounted canister which provides a service life of at
(vi) Not over 10 p/m	least 4 hours for concentrations of vinyl chloride up to 25 p/m. (A) Combination type C supplied-air respirator, demand type, with half facepiece, and auxiliary self-contained air supply; or (B) Type C supplied-air respirator, demand type, with half facepiece; or (C) Any chemical cartridge respirator with an organic vapor cartridge which provides a service life of at least 1 hour for concentrations of vinyl chloride up to 10 p/m.

- (ii) When air-purifying respirators are used:
- (A) Air-purifying canisters or cartridges must be replaced prior to the expiration of their service life or the end of the shift in which they are first used, whichever occurs first.
- (B) A continuous-monitoring and alarm system must be provided when concentrations of vinyl chloride could reasonably exceed the allowable concentrations for the devices in use. Such a system must be used to alert employees when vinyl chloride concentrations exceed the allowable concentrations for the devices in use.
- (iii) Respirators specified for higher concentrations may be used for lower concentrations.
- (h) Hazardous operations. (1) Employees engaged in hazardous operations, including entry of vessels to clean polyvinyl chloride residue from vessel walls, shall be provided and required to wear and use;
- (i) Respiratory protection in accordance with paragraphs (c) and (g) of this section; and
- (ii) Protective garments to prevent skin contact with liquid vinyl chloride or with polyvinyl chloride residue from vessel walls. The protective garments shall be selected for the operation and its possible exposure conditions.
- (2) Protective garments shall be provided clean and dry for each use.

- (i) Emergency situations. A written operational plan for emergency situations shall be developed for each facility storing, handling, or otherwise using vinyl chloride as a liquid or compressed gas. Appropriate portions of the plan shall be implemented in the event of an emergency. The plan shall specifically provide that:
- (1) Employees engaged in hazardous operations or correcting situations of existing hazardous releases shall be equipped as required in paragraph (h) of this section;
- (2) Other employees not so equipped shall evacuate the area and not return until conditions are controlled by the methods required in paragraph (f) of this section and the emergency is abated.
- (j) *Training.* Each employee engaged in vinyl chloride or polyvinyl chloride operations shall be provided training in a program relating to the hazards of vinyl chloride and precautions for its safe use.
 - (1) The program shall include:
- (i) The nature of the health hazard from chronic exposure to vinyl chloride including specifically the carcinogenic hazard;
- (ii) The specific nature of operations which could result in exposure to vinyl chloride in excess of the permissible limit and necessary protective steps;

- (iii) The purpose for, proper use, and limitations of respiratory protective devices:
- (iv) The fire hazard and acute toxicity of vinyl chloride, and the necessary protective steps;
- (v) The purpose for and a description of the monitoring program;
- (vi) The purpose for, and a description of, the medical surveillance program;

(vii) Emergency procedures;

- (viii) Specific information to aid the employee in recognition of conditions which may result in the release of vinyl chloride; and
- (ix) A review of this standard at the employee's first training and indoctrination program, and annually thereafter.
- (2) All materials relating to the program shall be provided upon request to the Assistant Secretary and the Director.
- (k) Medical surveillance. A program of medical surveillance shall be instituted for each employee exposed, without regard to the use of respirators, to vinyl chloride in excess of the action level. The program shall provide each such employee with an opportunity for examinations and tests in accordance with this paragraph. All medical examinations and procedures shall be performed by or under the supervision of a licensed physician, and shall be provided without cost to the employee.
- (1) At the time of initial assignment, or upon institution of medical surveillance:
- (i) A general physical examination shall be performed, with specific attention to detecting enlargement of liver, spleen or kidneys, or dysfunction in these organs, and for abnormalities in skin, connective tissues and the pulmonary system (See Appendix A).
- (ii) A medical history shall be taken, including the following topics:
 - (A) Alcohol intake;
 - (B) Past history of hepatitis;
- (C) Work history and past exposure to potential hepatotoxic agents, including drugs and chemicals;
- (D) Past history of blood transfusions: and
- (E) Past history of hospitalizations.
- (iii) A serum specimen shall be obtained and determinations made of:

- (A) Total bilirubin;
- (B) Alkaline phosphatase;
- (C) Serum glutamic oxalacetic transaminase (SGOT):
- (D) Serum glutamic pyruvic transaminase (SGPT); and
- (E) Gamma glustamyl transpeptidase.
- (2) Examinations provided in accordance with this paragraph shall be performed at least:
- (i) Every 6 months for each employee who has been employed in vinyl chloride or polyvinyl chloride manufacturing for 10 years or longer; and
 - (ii) Annually for all other employees.
- (3) Each employee exposed to an emergency shall be afforded appropriate medical surveillance.
- (4) A statement of each employee's suitability for continued exposure to vinyl chloride including use of protective equipment and respirators, shall be obtained from the examining physician promptly after any examination. A copy of the physician's statement shall be provided each employee.
- (5) If any employee's health would be materially impaired by continued exposure, such employee shall be withdrawn from possible contact with vinyl chloride.
- (6) Laboratory analyses for all biological specimens included in medical examinations shall be performed in laboratories licensed under 42 CFR Part 74.
- (7) If the examining physician determines that alternative medical examinations to those required by paragraph (k)(1) of this section will provide at least equal assurance of detecting medical conditions pertinent to the exposure to vinyl chloride, the employer may accept such alternative examinations as meeting the requirements of paragraph (k)(1) of this section, if the employer obtains a statement from the examining physician setting forth the alternative examinations and the rationale for substitution. This statement shall be available upon request for examination and copying to authorized representatives of the Assistant Secretary and the Director.
- (l) Signs and labels. (1) Entrances to regulated areas shall be posted with legible signs bearing the legend:

CANCER-SUSPECT AGENT AREA AUTHORIZED PERSONNEL ONLY

- (2) Areas containing hazardous operations or where an emergency currently exists shall be posted with legible signs bearing the legend:
- CANCER-SUSPECT AGENT IN THIS AREA PROTECTIVE EQUIPMENT REQUIRED AUTHORIZED PERSONNEL ONLY
- (3) Containers of polyvinyl chloride resin waste from reactors or other waste contaminated with vinyl chloride shall be legibly labeled:

CONTAMINATED WITH VINYL CHLORIDE

CANCER-SUSPECT AGENT

(4) Containers of polyvinyl chloride shall be legibly labeled:

POLYVINYL CHLORIDE (OR TRADE NAME)

Contains

VINYL CHLORIDE

VINYL CHLORIDE IS A CANCER-SUSPECT AGENT

(5) Containers of vinyl chloride shall be legibly labeled either:

VINYL CHLORIDE

EXTREMELY FLAMMABLE GAS UNDER PRESSURE

CANCER SUSPECT AGENT

or (ii) In accordance with 49 CFR Parts 170 through 189, with the additional legend:

CANCER-SUSPECT AGENT

applied near the label or placard.

- (6) No statement shall appear on or near any required sign, label or instruction which contradicts or detracts from the effect of, any required warning, information or instruction.
- (m) *Records.* (1) All records maintained in accordance with this section shall include the name and social security number of each employee where relevant.
- (2) Records of required monitoring and measuring and medical records shall be provided upon request to em-

ployees, designated representatives, and the Assistant Secretary in accordance with 29 CFR 1910.20 (a) through (e) and (g) through (i). These records shall be provided upon request to the Director. Authorized personnel rosters shall also be provided upon request to the Assistant Secretary and the Director.

- (i) Monitoring and measuring records shall:
- (A) State the date of such monitoring and measuring and the concentrations determined and identify the instruments and methods used;
- (B) Include any additional information necessary to determine individual employee exposures where such exposures are determined by means other than individual monitoring of employees: and
- (C) Be maintained for not less than 30 years.
 - (ii) [Reserved]
- (iii) Medical records shall be maintained for the duration of the employment of each employee plus 20 years, or 30 years, whichever is longer.
- (3) In the event that the employer ceases to do business and there is no successor to receive and retain his records for the prescribed period, these records shall be transmitted by registered mail to the Director, and each employee individually notified in writing of this transfer. The employer shall also comply with any additional requirements set forth in 29 CFR 1910.20(h).
- (n) Reports. (1) Not later than 1 month after the establishment of a regulated area, the following information shall be reported to the OSHA Area Director. Any changes to such information shall be reported within 15 days.
- (i) The address and location of each establishment which has one or more regulated areas; and
- (ii) The number of employees in each regulated area during normal operations, including maintenance.
- (2) Emergencies, and the facts obtainable at that time, shall be reported within 24 hours to the OSHA Area Director. Upon request of the Area Director, the employer shall submit additional information in writing relevant to the nature and extent of employee

exposures and measures taken to prevent future emergencies of similar nature.

- (3) Within 10 working days following any monitoring and measuring which discloses that any employee has been exposed, without regard to the use of respirators, in excess of the permissible exposure limit, each such employee shall be notified in writing of the results of the exposure measurement and the steps being taken to reduce the exposure to within the permissible exposure limit.
- (o) Effective dates. (1) Until April 1, 1975, the provisions currently set forth in $\S 1910.93q$ of this part shall apply.
- (2) Effective April 1, 1975, the provisions set forth in §1910.93q of this part shall apply.

APPENDIX A TO §1910.1017— SUPPLEMENTARY MEDICAL INFORMATION

When required tests under paragraph (k)(1) of this section show abnormalities, the tests should be repeated as soon as practicable, preferably within 3 to 4 weeks. If tests remain abnormal, consideration should be given to withdrawal of the employee from contact with vinyl chloride, while a more comprehensive examination is made.

Additional tests which may be useful:

- A. For kidney dysfunction: urine examination for albumin, red blood cells, and exfoliative abnormal cells.
- B. Pulmonary system: Forced vital capacity, Forced expiratory volume at 1 second, and chest roentgenogram (posterior-anterior, 14×17 inches).
- C. Additional serum tests: Lactic acid dehydrogenase, lactic acid dehydrogenase isoenzyme, protein determination, and protein electrophoresis.
- D. For a more comprehensive examination on repeated abnormal serum tests: Hepatitis B antigen, and liver scanning.

[39 FR 35896, Oct. 4, 1974; 39 FR 41848, Dec. 3, 1974, as amended at 40 FR 13211, Mar. 25, 1975. Redesignated at 40 FR 23072, May 28, 1975 and amended at 43 FR 49751, Oct. 24, 1978; 45 FR 35282, May 23, 1980; 54 FR 24334, June 7, 1989; 58 FR 35310, June 30, 1993; 61 FR 5508, Feb. 13, 1996; 63 FR 1286, Jan. 8, 1998]

§1910.1018 Inorganic arsenic.

(a) Scope and application. This section applies to all occupational exposures to inorganic arsenic except that this section does not apply to employee exposures in agriculture or resulting from pesticide application, the treatment of

wood with preservatives or the utilization of arsenically preserved wood.

(b) Definitions. Action level means a concentration of inorganic arsenic of 5 micrograms per cubic meter of air (5 μ g/m³) averaged over any eight (8) hour period.

Assistant Secretary means the Assistant Secretary of Labor for Occupational Safety and Health, U.S. Department of Labor, or designee.

Authorized person means any person specifically authorized by the employer whose duties require the person to enter a regulated area, or any person entering such an area as a designated representative of employees for the purpose of exercising the right to observe monitoring and measuring procedures under paragraph (e) of this section.

Director means the Director, National Institute for Occupational Safety and Health, U.S. Department of Health and Human Services, or designee.

Inorganic arsenic means copper acetoarsenite and all inorganic compounds containing arsenic except arsine, measured as arsenic (As).

- (c) Permissible exposure limit. The employer shall assure that no employee is exposed to inorganic arsenic at concentrations greater than 10 micrograms per cubic meter of air (10 $\mu g/m^3$), averaged over any 8-hour period.
- (d) Notification of use. (1) By October 1, 1978 or within 60 days after the introduction of inorganic arsenic into the workplace, every employer who is required to establish a regulated area in his workplaces shall report in writing to the OSHA area office for each such workplace:
- (i) The address of each such workplace;
- (ii) The approximate number of employees who will be working in regulated areas; and
- (iii) A brief summary of the operations creating the exposure and the actions which the employer intends to take to reduce exposures.
- (2) Whenever there has been a significant change in the information required by paragraph (d)(1) of this section the employer shall report the changes in writing within 60 days to the OSHA area office.

- (e) Exposure monitoring—(1) General. (i) Determinations of airborne exposure levels shall be made from air samples that are representative of each employee's exposure to inorganic arsenic over an eight (8) hour period.
- (ii) For the purposes of this section, employee exposure is that exposure which would occur if the employee were not using a respirator.
- (iii) The employer shall collect full shift (for at least 7 continuous hours) personal samples including at least one sample for each shift for each job classification in each work area.
- (2) Initial monitoring. Each employer who has a workplace or work operation covered by this standard shall monitor each such workplace and work operation to accurately determine the airborne concentration of inorganic arsenic to which employees may be exposed.
- (3) Frequency. (i) If the initial monitoring reveals employee exposure to be below the action level the measurements need not be repeated except as otherwise provided in paragraph (e)(4) of this section.
- (ii) If the initial monitoring, required by this section, or subsequent monitoring reveals employee exposure to be above the permissible exposure limit, the employer shall repeat monitoring at least quarterly.
- (iii) If the initial monitoring, required by this section, or subsequent monitoring reveals employee exposure to be above the action level and below the permissible exposure limit the employer shall repeat monitoring at least every six months.
- (iv) The employer shall continue monitoring at the required frequency until at least two consecutive measurements, taken at least seven (7) days apart, are below the action level at which time the employer may discontinue monitoring for that employee until such time as any of the events in paragraph (e)(4) of this section occur.
- (4) Additional monitoring. Whenever there has been a production, process, control or personal change which may result in new or additional exposure to inorganic arsenic, or whenever the employer has any other reason to suspect a change which may result in new or additional exposures to inorganic ar-

- senic, additional monitoring which complies with paragraph (e) of this section shall be conducted.
- (5) Employee notification. (i) Within five (5) working days after the receipt of monitoring results, the employer shall notify each employee in writing of the results which represent that employee's exposures.
- (ii) Whenever the results indicate that the representative employee exposure exceeds the permissible exposure limit, the employer shall include in the written notice a statement that the permissible exposure limit was exceeded and a description of the corrective action taken to reduce exposure to or below the permissible exposure limit.
- (6) Accuracy of measurement. (i) The employer shall use a method of monitoring and measurement which has an accuracy (with a confidence level of 95 percent) of not less than plus or minus 25 percent for concentrations of inorganic arsenic greater than or equal to 10 μg/m³.
- (ii) The employer shall use a method of monitoring and measurement which has an accuracy (with confidence level of 95 percent) of not less than plus or minus 35 percent for concentrations of inorganic arsenic greater than 5 μ g/m³but less than 10 μ g/m³.
- (f) Regulated area—(1) Establishment. The employer shall establish regulated areas where worker exposures to inorganic arsenic, without regard to the use of respirators, are in excess of the permissible limit.
- (2) Demarcation. Regulated areas shall be demarcated and segregated from the rest of the workplace in any manner that minimizes the number of persons who will be exposed to inorganic arsenic.
- (3) Access. Access to regulated areas shall be limited to authorized persons or to persons otherwise authorized by the Act or regulations issued pursuant thereto to enter such areas.
- (4) Provision of respirators. All persons entering a regulated area shall be supplied with a respirator, selected in accordance with paragraph (h)(2) of this section.
- (5) Prohibited activities. The employer shall assure that in regulated areas, food or beverages are not consumed, smoking products, chewing tobacco

and gum are not used and cosmetics are not applied, except that these activities may be conducted in the lunchrooms, change rooms and showers required under paragraph (m) of this section. Drinking water may be consumed in the regulated area.

- (g) Methods of compliance—(1) Controls. (i) The employer shall institute at the earliest possible time but not later than December 31, 1979, engineering and work practice controls to reduce exposures to or below the permissible exposure limit, except to the extent that the employer can establish that such controls are not feasible.
- (ii) Where engineering and work practice controls are not sufficient to reduce exposures to or below the permissible exposure limit, they shall nonetheless be used to reduce exposures to the lowest levels achievable by these controls and shall be supplemented by the use of respirators in accordance with paragraph (h) of this section and other necessary personal protective equipment. Employee rotation is not required as a control strategy before respiratory protection is instituted.
- (2) Compliance Program. (i) The employer shall establish and implement a written program to reduce exposures to or below the permissible exposure limit by means of engineering and work practice controls.
- (ii) Written plans for these compliance programs shall include at least the following:
- (A) A description of each operation in which inorganic arsenic is emitted; e.g. machinery used, material processed, controls in place, crew size, operating procedures and maintenance practices;
- (B) Engineering plans and studies used to determine methods selected for controlling exposure to inorganic arsenic;
- (C) A report of the technology considered in meeting the permissible exposure limit:
 - (D) Monitoring data;
- (E) A detailed schedule for implementation of the engineering controls and work practices that cannot be implemented immediately and for the adaption and implementation of any additional engineering and work prac-

tices necessary to meet the permissible exposure limit;

- (F) Whenever the employer will not achieve the permissible exposure limit with engineering controls and work practices by December 31, 1979, the employer shall include in the compliance plan an analysis of the effectiveness of the various controls, shall install engineering controls and institute work practices on the quickest schedule feasible, and shall include in the compliance plan and implement a program to minimize the discomfort and maximize the effectiveness of respirator use; and
 - (G) Other relevant information.
- (iii) Written plans for such a program shall be submitted upon request to the Assistant Secretary and the Director, and shall be available at the worksite for examination and copying by the Assistant Secretary, Director, any affected employee or authorized employee representatives.
- (iv) The plans required by this paragraph shall be revised and updated at least every 6 months to reflect the current status of the program.
- (h) Respiratory protection—(1) General. For employees who use respirators required by this section, the employer must provide respirators that comply with the requirements of this paragraph. Respirators must be used during:
- (i) Periods necessary to install or implement feasible engineering or work-practice controls.
- (ii) Work operations, such as maintenance and repair activities, for which the employer establishes that engineering and work-practice controls are not feasible.
- (iii) Work operations for which engineering and work-practice controls are not yet sufficient to reduce employee exposures to or below the permissible exposure limit.
 - (iv) Emergencies.
- (2) Respirator program. (i) The employer must implement a respiratory protection program in accordance with 29 CFR 1910.134 (b) through (d) (except (d)(1)(iii)), and (f) through (m).
- (ii) If an employee exhibits breathing difficulty during fit testing or respirator use, they must be examined by a physician trained in pulmonary medicine to determine whether they can use

a respirator while performing the required duty.

- (3) Respirator selection. (i) The employer must use Table I of this section to select the appropriate respirator or combination of respirators for inorganic arsenic compounds without significant vapor pressure, and Table II of this section to select the appropriate respirator or combination of respirators for inorganic arsenic compounds that have significant vapor pressure.
- (ii) When employee exposures exceed the permissible exposure limit for inorganic arsenic and also exceed the rel-

evant limit for other gases (for example, sulfur dioxide), an air-purifying respirator provided to the employee as specified by this section must have a combination high-efficiency filter with an appropriate gas sorbent. (See footnote in Table 1 of this section.)

(iii) Employees required to use respirators may choose, and the employer must provide, a powered air-purifying respirator if it will provide proper protection. In addition, the employer must provide a combination dust and acidgas respirator to employees who are exposed to gases over the relevant exposure limits.

TABLE I—RESPIRATORY PROTECTION FOR INORGANIC ARSENIC PARTICULATE EXCEPT FOR THOSE WITH SIGNIFICANT VAPOR PRESSURE

Concentration of inorganic arsenic (as As) or condition of use	Required respirator
(i) Unknown or greater or lesser than 20,000 μg/m(3) (20 mg/m(3)) or fire-fighting.	(A) Any full facepiece self-contained breathing apparatus operated in positive pressure mode.
 (ii) Not greater than 20,000 μg/m(3) (20 mg/m(3)). (iii) Not greater than 10,000 μg/m(3) (10 mg/m(3)). 	 (A) Supplied air respirator with full facepiece, hood, or helmet or suit and operated in positive pressure mode. (A) Powered air-purifying respirators in all inlet face coverings with high efficiency filters¹.
(iv) Not greater than 500 μg/m(3)	(B)Half-mask supplied air respirators operated in positive pressure mode. (A) Full facepiece air-purifying respirator equipped with high-efficiency filter¹. (B) Any full facepiece supplied air respirator.
(v) Not greater than 100 μ g/m(3)	 (C) Any full facepiece self-contained breathing apparatus. (A) Half-mask air-purifying respirator equipped with high-efficiency filter 1. (B) Any half-mask supplied air respirator.

¹ High-efficiency filter-99.97 pct efficiency against 0.3 micrometer monodisperse diethyl-hexyl phthalate (DOP) particles.

Table II—Respiratory Protection for Inorganic Arsenicals (Such as Arsenic TrichLoride 2 and Arsenic Phosphide) With Significant Vapor Pressure

Concentration of inorganic arsenic (as As) or condition of use	Required respirator
(i) Unknown or greater or lesser than 20,000 μg/m(3) (20 mg/m(3)) or fire- fichting.	(A) Any full facepiece self-contained breathing apparatus operated in positive pressure mode.
(ii) Not greater than 20,000 μg/m(3) (20 mg/m(3)).	(A) Supplied air respirator with full facepiece, hood, or helmet or suit and operated in positive pressure mode.
(iii) Not greater than 10,000 μ g/m(3) (10 mg/m(3)).	(A) Half-mask ² supplied air respirator operated in positive pressure mode.
(iv) Not greater than 500 μg/m(3)	 (A) Front or back mounted gas mask equipped with high-efficiency filter¹ and acid gas canister. (B) Any full facepiece supplied air respirator.
(v) Not greater than 100 $\mu g/m(3)$	(C) Any full facepiece self-contained breathing apparatus. (A) Half-mask air-purifying respirator equipped with high efficiency filter ¹ and acid gas cartridge. (B) Any half-mask supplied air respirator.

¹ High-efficiency filter-99.97 pct efficiency against 0.3 micrometer monodisperse diethyl-hexyl phthalate (DOP) particles.
² Half-mask respirators shall not be used for protection against arsenic trichloride, as it is rapidly absorbed through the skin.

(i) [Reserved]

(j) Protective work clothing and equipment—(1) Provision and use. Where the possibility of skin or eye irritation from inorganic arsenic exists, and for

all workers working in regulated areas, the employer shall provide at no cost to the employee and assure that employees use appropriate and clean protective work clothing and equipment such as, but not limited to:

- (i) Coveralls or similar full-body work clothing;
 - (ii) Gloves, and shoes or coverlets;
- (iii) Face shields or vented goggles when necessary to prevent eye irritation, which comply with the requirements of §1910.133(a) (2)–(6); and
- (iv) Impervious clothing for employees subject to exposure to arsenic trichloride.
- (2) Cleaning and replacement. (i) The employer shall provide the protective clothing required in paragraph (j) (1) of this section in a freshly laundered and dry condition at least weekly, and daily if the employee works in areas where exposures are over 100 µg/m³of inorganic arsenic or in areas where more frequent washing is needed to prevent skin irritation.
- (ii) The employer shall clean, launder, or dispose of protective clothing required by paragraph (j) (1) of this section.
- (iii) The employer shall repair or replace the protective clothing and equipment as needed to maintain their effectiveness.
- (iv) The employer shall assure that all protective clothing is removed at the completion of a work shift only in change rooms prescribed in paragraph (m) (1) of this section.
- (v) The employer shall assure that contaminated protective clothing which is to be cleaned, laundered, or disposed of, is placed in a closed container in the change-room which prevents dispersion of inorganic arsenic outside the container.
- (vi) The employer shall inform in writing any person who cleans or launders clothing required by this section, of the potentially harmful effects including the carcinogenic effects of exposure to inorganic arsenic.
- (vii) The employer shall assure that the containers of contaminated protective clothing and equipment in the workplace or which are to be removed from the workplace are labelled as follows:

CAUTION: Clothing contaminated with inorganic arsenic; do not remove dust by blowing or shaking. Dispose of inor-

ganic arsenic contaminated wash water in accordance with applicable local, State or Federal regulations.

- (viii) The employer shall prohibit the removal of inorganic arsenic from protective clothing or equipment by blowing or shaking.
- (k) *Housekeeping*—(1) *Surfaces.* All surfaces shall be maintained as free as practicable of accumulations of inorganic arsenic.
- (2) Cleaning floors. Floors and other accessible surfaces contaminated with inorganic arsenic may not be cleaned by the use of compressed air, and shoveling and brushing may be used only where vacuuming or other relevant methods have been tried and found not to be effective.
- (3) Vacuuming. Where vacuuming methods are selected, the vacuums shall be used and emptied in a manner to minimize the reentry of inorganic arsenic into the workplace.
- (4) Housekeeping plan. A written housekeeping and maintenance plan shall be kept which shall list appropriate frequencies for carrying out housekeeping operations, and for cleaning and maintaining dust collection equipment. The plan shall be available for inspection by the Assistant Secretary.
- (5) Maintenance of equipment. Periodic cleaning of dust collection and ventilation equipment and checks of their effectiveness shall be carried out to maintain the effectiveness of the system and a notation kept of the last check of effectiveness and cleaning or maintenance.
 - (l) [Reserved]
- (m) Hygiene facilities and practices—(1) Change rooms. The employer shall provide for employees working in regulated areas or subject to the possibility of skin or eye irritation from inorganic arsenic, clean change rooms equipped with storage facilities for street clothes and separate storage facilities for protective clothing and equipment in accordance with 29 CFR 1910.141(e).
- (2) Showers. (i) The employer shall assure that employees working in regulated areas or subject to the possibility of skin or eye irritation from inorganic arsenic shower at the end of the work shift.

- (ii) The employer shall provide shower facilities in accordance with $\S 1910.141(d)(3)$.
- (3) Lunchrooms. (i) The employer shall provide for employees working in regulated areas, lunchroom facilities which have a temperature controlled, positive pressure, filtered air supply, and which are readily accessible to employees working in regulated areas.
- (ii) The employer shall assure that employees working in the regulated area or subject to the possibility of skin or eye irritation from exposure to inorganic arsenic wash their hands and face prior to eating.

(4) Lavatories. The employer shall provide lavatory facilities which com-

ply with §1910.141(d) (1) and (2).

- (5) Vacuuming clothes. The employer shall provide facilities for employees working in areas where exposure, without regard to the use of respirators, exceeds $100 \, \mu \text{g/m}^3 \text{to}$ vacuum their protective clothing and clean or change shoes worn in such areas before entering change rooms, lunchrooms or shower rooms required by paragraph (j) of this section and shall assure that such employees use such facilities.
- (6) Avoidance of skin irritation. The employer shall assure that no employee is exposed to skin or eye contact with arsenic trichloride, or to skin or eye contact with liquid or particulate inorganic arsenic which is likely to cause skin or eye irritation.
- (n) Medical surveillance—(1) General— (i) Employees covered. The employer shall institute a medical surveillance program for the following employees:
- (A) All employees who are or will be exposed above the action level, without regard to the use of respirators, at least 30 days per year; and
- (B) All employees who have been exposed above the action level, without regard to respirator use, for 30 days or more per year for a total of 10 years or more of combined employment with the employer or predecessor employers prior to or after the effective date of this standard. The determination of exposures prior to the effective date of this standard shall be based upon prior exposure records, comparison with the first measurements taken after the effective date of this standard, or comparison with records of exposures in

areas with similar processes, extent of engineering controls utilized and materials used by that employer.

- (ii) Examination by physician. The employer shall assure that all medical examinations and procedures are performed by or under the supervision of a licensed physician, and shall be provided without cost to the employee, without loss of pay and at a reasonable time and place.
- (2) Initial examinations. By December 1, 1978, for employees initially covered by the medical provisions of this section, or thereafter at the time of initial assignment to an area where the employee is likely to be exposed over the action level at least 30 days per year, the employer shall provide each affected employee an opportunity for a medical examination, including at least the following elements:
- (i) A work history and a medical history which shall include a smoking history and the presence and degree of respiratory symptoms such as breathlessness, cough, sputum production and wheezing.
- (ii) A medical examination which shall include at least the following:
- (A) A 14" by 17" posterior-anterior chest X-ray and International Labor Office UICC/Cincinnati (ILO U/C) rating;
- $\hspace{1.5cm} \text{(B)} \hspace{0.2cm} A \hspace{0.2cm} \text{nasal} \hspace{0.2cm} \text{and} \hspace{0.2cm} \text{skin} \hspace{0.2cm} \text{examination;} \\ \text{and} \hspace{0.2cm}$
- (C) Other examinations which the physician believes appropriate because of the employees exposure to inorganic arsenic or because of required respirator use.
- (3) Periodic examinations. (i) The employer shall provide the examinations specified in paragraphs (n)(2)(i) and (n)(2)(ii) at least annually for covered employees who are under 45 years of age with fewer than 10 years of exposure over the action level without regard to respirator use.
- (ii) The employer shall provide the examinations specified in paragraphs (n)(2)(i) and (n)(2)(ii)(B) and (C) of this section at least semiannually, and the x-ray requirement specified in paragraph (n)(2)(ii)(A) of this section at least annually, for other covered employees.

- (iii) Whenever a covered employee has not taken the examinations specified in paragraphs (n)(2)(i) and (n)(2)(ii) of this section within six (6) months preceding the termination of employment, the employer shall provide such examinations to the employee upon termination of employment.
- (4) Additional examinations. If the employee for any reason develops signs or symptoms commonly associated with exposure to inorganic arsenic the employer shall provide an appropriate examination and emergency medical treatment.
- (5) *Information provided to the physician.* The employer shall provide the following information to the examining physician:
- (i) A copy of this standard and its appendices;
- (ii) A description of the affected employee's duties as they relate to the employee's exposure;
- (iii) The employee's representative exposure level or anticipated exposure level:
- (iv) A description of any personal protective equipment used or to be used; and
- (v) Information from previous medical examinations of the affected employee which is not readily available to the examining physician.
- (6) Physician's written opinion. (i) The employer shall obtain a written opinion from the examining physician which shall include:
- (A) The results of the medical examination and tests performed;
- (B) The physician's opinion as to whether the employee has any detected medical conditions which would place the employee at increased risk of material impairment of the employee's health from exposure to inorganic arsenic:
- (C) Any recommended limitations upon the employee's exposure to inorganic arsenic or upon the use of protective clothing or equipment such as respirators; and
- (D) A statement that the employee has been informed by the physician of the results of the medical examination and any medical conditions which require further explanation or treatment.
- (ii) The employer shall instruct the physician not to reveal in the written

- opinion specific findings or diagnoses unrelated to occupational exposure.
- (iii) The employer shall provide a copy of the written opinion to the affected employee.
- (o) Employee information and training—(1) Training program. (i) The employer shall institute a training program for all employees who are subject to exposure to inorganic arsenic above the action level without regard to respirator use, or for whom there is the possibility of skin or eye irritation from inorganic arsenic. The employer shall assure that those employees participate in the training program.
- (ii) The training program shall be provided by October 1, 1978, for employees covered by this provision, at the time of initial assignment for those subsequently covered by this provision, and at least annually for other covered employees thereafter; and the employer shall assure that each employee is informed of the following:
- (A) The information contained in Appendix A;
- (B) The quantity, location, manner of use, storage, sources of exposure, and the specific nature of operations which could result in exposure to inorganic arsenic as well as any necessary protective steps:
- (C) The purpose, proper use, and limitation of respirators;
- (D) The purpose and a description of the medical surveillance program as required by paragraph (n) of this section:
- (E) The engineering controls and work practices associated with the employee's job assignment; and
 - (F) A review of this standard.
- (2) Access to training materials. (i) The employer shall make readily available to all affected employees a copy of this standard and its appendices.
- (ii) The employer shall provide; upon request, all materials relating to the employee information and training program to the Assistant Secretary and the Director.
- (p) Signs and labels—(1) General. (i) The employer may use labels or signs required by other statutes, regulations, or ordinances in addition to, or in combination with, signs and labels required by this paragraph.

- (ii) The employer shall assure that no statement appears on or near any sign or label required by this paragraph which contradicts or detracts from the meaning of the required sign or label.
- (2) Signs. (i) The employer shall post signs demarcating regulated areas bearing the legend;

DANGER

INORGANIC ARSENIC

CANCER HAZARD

AUTHORIZED PERSONNEL ONLY

NO SMOKING OR EATING

RESPIRATOR REQUIRED

- (ii) The employer shall assure that signs required by this paragraph are illuminated and cleaned as necessary so that the legend is readily visible.
- (3) Labels. The employer shall apply precautionary labels to all shipping and storage containers of inorganic arsenic, and to all products containing inorganic arsenic except when the inorganic arsenic in the product is bound in such a manner so as to make unlikely the possibility of airborne exposure to inorganic arsenic. (Possible examples of products not requiring labels are semiconductors, light emitting diodes and glass). The label shall bear the following legend:

DANGER

CONTAINS INORGANIC ARSENIC

CANCER HAZARD

HARMFUL IF INHALED OR SWALLOWED

USE ONLY WITH ADEQUATE VENITLATION

OR RESPIRATORY PROTECTION

- (q) Recordkeeping—(1) Exposure monitoring. (i) The employer shall establish and maintain an accurate record of all monitoring required by paragraph (e) of this section.
 - (ii) This record shall include:
- (A) The date(s), number, duration location, and results of each of the samples taken, including a description of the sampling procedure used to deter-

mine representative employee exposure where applicable;

- (B) A description of the sampling and analytical methods used and evidence of their accuracy;
- (C) The type of respiratory protective devices worn, if any;
- (D) Name, social security number, and job classification of the employees monitored and of all other employees whose exposure the measurement is intended to represent; and
- (E) The environmental variables that could affect the measurement of the employee's exposure.
- (iii) The employer shall maintain these monitoring records for at least 40 years or for the duration of employment plus 20 years, whichever, is longer.
- (2) Medical surveillance. (i) The employer shall establish and maintain an accurate record for each employee subject to medical surveillance as required by paragraph (n) of this section.
 - (ii) This record shall include:
- (A) The name, social security number, and description of duties of the employee;
- (B) Å copy of the physician's written opinions;
- (C) Results of any exposure monitoring done for that employee and the representative exposure levels supplied to the physician; and
- (D) Any employee medical complaints related to exposure to inorganic arsenic
- (iii) The employer shall in addition keep, or assure that the examining physician keeps, the following medical records:
- (A) A copy of the medical examination results including medical and work history required under paragraph (n) of this section;
- (B) A description of the laboratory procedures and a copy of any standards or guidelines used to interpret the test results or references to that information:
- (C) The initial X-ray;
- (D) The X-rays for the most recent 5 years; and
- (E) Any X-rays with a demonstrated abnormality and all subsequent X-rays;
- (iv) The employer shall maintain or assure that the physician maintains those medical records for at least 40

years, or for the duration of employment plus 20 years whichever is longer.

- (3) Availability. (i) The employer shall make available upon request all records required to be maintained by paragraph (q) of this section to the Assistant Secretary and the Director for examination and copying.
- (ii) Records required by this paragraph shall be provided upon request to employees, designated representatives, and the Assistant Secretary in accordance with 29 CFR 1910.20 (a) through (e) and (g) through (i).
- (4) Transfer of records. (i) Whenever the employer ceases to do business, the successor employer shall receive and retain all records required to be maintained by this section.
- (ii) Whenever the employer ceases to do business and there is no successor employer to receive and retain the records required to be maintained by this section for the prescribed period, these records shall be transmitted to the Director.
- (iii) At the expiration of the retention period for the records required to be maintained by this section, the employer shall notify the Director at least 3 months prior to the disposal of such records and shall transmit those records to the Director if he requests them within that period.
- (iv) The employer shall also comply with any additional requirements involving the transfer of records set in 29 CFR 1910.20(h).
- (r) Observation of monitoring—(1) Employee observation. The employer shall provide affected employees or their designated representatives an opportunity to observe any monitoring of employee exposure to inorganic arsenic conducted pursuant to paragraph (e) of this section.
- (2) Observation procedures. (i) Whenever observation of the monitoring of employee exposure to inorganic arsenic requires entry into an area where the use of respirators, protective clothing, or equipment is required, the employer shall provide the observer with and assure the use of such respirators, clothing, and such equipment, and shall require the observer to comply with all other applicable safety and health procedures.

- (ii) Without interfering with the monitoring, observers shall be entitled to;
- (A) Receive an explanation of the measurement procedures;
- (B) Observe all steps related to the monitoring of inorganic arsenic performed at the place of exposure; and
- (C) Record the results obtained or receive copies of the results when returned by the laboratory.
- (s) Effective date. This standard shall become effective August 1, 1978.
- (t) Appendices. The information contained in the appendices to this section is not intended by itself, to create any additional obligations not otherwise imposed by this standard nor detract from any existing obligation.
- (u) Startup dates—(1) General. The startup dates of requirements of this standard shall be the effective date of this standard unless another startup date is provided for either in other paragraphs of this section or in this paragraph.
- (2) *Monitoring.* Initial monitoring shall be commenced on August 1, 1978, and shall be completed by September 15, 1978.
- (3) Regulated areas. Regulated areas required to be established as a result of initial monitoring shall be set up as soon as possible after the results of that monitoring is known and no later than October 1, 1978.
- (4) Compliance program. The written program required by paragraph (g)(2) as a result of initial monitoring shall be made available for inspection and copying as soon as possible and no later than December 1, 1978.
- (5) Hygiene and lunchroom facilities. Construction plans for change- rooms, showers, lavatories, and lunchroom facilities shall be completed no later than December 1, 1978, and these facilities shall be constructed and in use no later than July 1, 1979. However, if as part of the compliance plan it is predicted by an independent engineering firm that engineering controls and work practices will reduce exposures below the permissible exposure limit by December 31, 1979, for affected employees, then such facilities need not be completed until 1 year after the engineering controls are completed or December 31, 1980, whichever is earlier,

if such controls have not in fact succeeded in reducing exposure to below the permissible exposure limit.

(6) Summary of startup dates set forth elsewhere in this standard.

STARTUP DATES

August 1, 1978—Respirator use over 500 μg/m³.

AS SOON AS POSSIBLE BUT NO LATER THAN

September 15, 1978—Completion of initial monitoring.

October 1, 1978—Complete establishment of regulated areas. Respirator use for employees exposed above 50 μ g/m³. Completion of initial training. Notification of use.

December 1, 1978—Respirator use over 10 µg/m³. Completion of initial medical. Completion of compliance plan. Optional use of powered air-purifying respirators.

July 1, 1979—Completion of lunch rooms and hygiene facilities.

December 31, 1979—Completion of engineering controls.

All other requirements of the standard have as their startup date August 1, 1978.

APPENDIX A TO \$1910.1018—INORGANIC ARSENIC SUBSTANCE INFORMATION SHEET

I. SUBSTANCE IDENTIFICATION

A. Substance. Inorganic Arsenic.

B. *Definition*. Copper acetoarsenite, arsenic and all inorganic compounds containing arsenic except arsine, measured as arsenic (As).

C. Permissible Exposure Limit. 10 micrograms per cubic meter of air as determined as an average over an 8-hour period. No employee may be exposed to any skin or eye contact with arsenic trichloride or to skin or eye contact likely to cause skin or eye irritation.

D. Regulated Areas. Only employees authorized by your employer should enter a regulated area.

II. HEALTH HAZARD DATA

A. $\it Comments$. The health hazard of inorganic arsenic is high.

B. Ways in which the chemical affects your body. Exposure to airborne concentrations of inorganic arsenic may cause lung cancer, and can be a skin irritant. Inorganic arsenic may also affect your body if swallowed. One compound in particular, arsenic trichloride, is especially dangerous because it can be absorbed readily through the skin. Because inorganic arsenic is a poison, you should wash your hands thoroughly prior to eating or smoking.

III. PROTECTIVE CLOTHING AND EQUIPMENT

A. Respirators. Respirators will be provided by your employer at no cost to you for routine use if your employer is in the process of implementing engineering and work practice controls or where engineering and work practice controls are not feasible or insufficient. You must wear respirators for nonroutine activities or in emergency situations where you are likely to be exposed to levels of inorganic arsenic in excess of the permissible exposure limit. Since how well your respirator fits your face is very important, your employer is required to conduct fit tests to make sure the respirator seals properly when you wear it. These tests are simple and rapid and will be explained to you during training sessions.

B. Protective clothing. If you work in a regulated area, your employer is required to provide at no cost to you, and you must wear, appropriate, clean, protective clothing and equipment. The purpose of this equipment is to prevent you from bringing to your home arsenic-contaminated dust and to protect your body from repeated skin contact with inorganic arsenic likely to cause skin irritation. This clothing should include such items as coveralls or similar full-body clothing, gloves, shoes or coverlets, and aprons. Protective equipment should include face shields or vented goggles, where eye irritation may occur. y

IV. HYGIENE FACILITIES AND PRACTICES

You must not eat, drink, smoke, chew gum or tobacco, or apply cosmetics in the regulated area, except that drinking water is permitted. If you work in a regulated area your employer is required to provide lunchrooms and other areas for these purposes.

If you work in a regulated area, your employer is required to provide showers, washing facilities, and change rooms. You must wash your face, and hands before eating and must shower at the end of the work shift. Do not take used protective clothing out of change rooms without your employer's permission. Your employer is required to provide for laundering or cleaning of your protective clothing.

V. SIGNS AND LABELS

Your employer is required to post warning signs and labels for your protection. Signs must be posted in regulated areas. The signs must warn that a cancer hazard is present, that only authorized employees may enter the area, and that no smoking or eating is allowed, and that respirators must be worn.

VI. MEDICAL EXAMINATIONS

If your exposure to arsenic is over the Action Level (5 mg/m3)—(including all persons working in regulated areas) at least 30 days per year, or you have been exposed to arsenic

for more than 10 years over the Action Level, your employer is required to provide you with a medical examination. The examination shall be every 6 months for employees over 45 years old or with more than 10 years exposure over the Action Level and annually for other covered employees. The medical examination must include a medical history; a chest x-ray; a skin examination and a nasal examination. The examining physician will provide a written opinion to your employer containing the results of your medical exams. You should also receive a copy of this opinion. The physician must not tell your employer any conditions he detects unrelated to occupational exposure to arsenic but must tell you those conditions.

VII. OBSERVATION OF MONITORING

Your employer is required to monitor your exposure to arsenic and you or your representatives are entitled to observe the monitoring procedure. You are entitled to receive an explanation of the measurement procedure, and to record the results obtained. When the monitoring procedure is taking place in an area where respirators or personal protective clothing and equipment are required to be worn, you must also be provided with and must wear the protective clothing and equipment.

VIII. ACCESS TO RECORDS

You or your representative are entitled to records of your exposure to inorganic arsenic and your medical examination records if you request your employer to provide them.

IX. TRAINING AND NOTIFICATION

Additional information on all of these items plus training as to hazards of exposure to inorganic arsenic and the engineering and work practice controls associated with your job will also be provided by your employer. If you are exposed over the permissible exposure limit, your employer must inform you of that fact and the actions he is taking to reduce your exposures.

APPENDIX B TO § 1910.1018—SUBSTANCE TECHNICAL GUIDELINES

ARSENIC, ARSENIC TRIOXIDE, ARSENIC TRICHLORIDE (THREE EXAMPLES)

- I. Physical and chemical properties
- A. Arsenic (metal).
- 1. Formula: As.
- 2. Appearance: Gray metal.
- 3. Melting point: Sublimes without melting at 613C
 - 4. Specific Gravity: (H20=1):5.73.
 - 5. Solubility in water: Insoluble.
 - B. Arsenic Trioxide.
- 1. Formula: As203, (As406).
- 2. Appearance: White powder.

- 3. Melting point: 315C.4. Specific Gravity (H20=1):3.74.
- 5. Solubility in water: 3.7 grams in 100cc of water at 20c.
- C. Arsenic Trichloride (liquid).
- 1. Formula: AsC13.
- 2. Appearance: Colorless or pale yellow liquid.
- 3. Melting point: -8.5C.
- 4. Boiling point: 130.2C.
- 5. Specific Gravity (H20=1):2.16 at 20C.
- 6. Vapor Pressure: 10mm Hg at 23.5C.
- 7. Solubility in Water: Decomposes in

II. Fire, explosion and reactivity data.

- A. Fire: Arsenic, arsenic Trioxide and Arsenic Trichloride are nonflammable.
- B. Reactivity:
- 1. Conditions Contributing to instability: Heat.
- 2. Incompatibility: Hydrogen gas can react with inorganic arsenic to form the highly toxic gas arsine.

III. Monitoring and Measurement Procedures

Samples collected should be full shift (at least 7-hour) samples. Sampling should be done using a personal sampling pump at a flow rate of 2 liters per minute. Samples should be collected on 0.8 micrometer pore size membrane filter (37mm diameter). Volatile arsenicals such as arsenic trichloride can be most easily collected in a midget bubbler filled with 15 ml. of 0.1 N NaOH.

The method of sampling and analysis should have an accuracy of not less than ±25 percent (with a confidence limit of 95 percent) for 10 micrograms per cubic meter of air (10 µg/m³) and ±35 percent (with a confidence limit of 95 percent) for concentrations of inorganic arsenic between 5 and 10

APPENDIX C TO § 1910.1018—MEDICAL SURVEILLANCE GUIDELINES

I GENERAL

Medical examinations are to be provided for all employees exposed to levels of inorganic arsenic above the action level (5 µg/m³) for at least 30 days per year (which would include among others, all employees, who work in regulated areas). Examinations are also to be provided to all employees who have had 10 years or more exposure above the action level for more than 30 days per year while working for the present or predecessor employer though they may no longer be exposed above the level.

An initial medical examination is to be provided to all such employees by December 1. 1978. In addition, an initial medical examination is to be provided to all employees who are first assigned to areas in which worker exposure will probably exceed 5 µg/

m³(after the effective date of this standard) at the time of initial assignment. In addition to its immediate diagnostic usefulness, the initial examination will provide a baseline for comparing future test results. The initial examination must include as a minimum the following elements:

- (1) A work and medical history, including a smoking history, and presence and degree of respiratory symptoms such as breathlessness, cough, sputum production, and wheezing:
- (2) A 14" by 17" posterior-anterior chest X-ray and an International Labor Office UICC/Cincinnati (ILO U/C) rating;
 - (3) A nasal and skin examination; and
- (4) Other examinations which the physician believes appropriate because of the employee's exposure to inorganic arsenic or because of required respirator use.

Periodic examinations are also to be provided to the employees listed above. The periodic examinations shall be given annually for those covered employees 45 years of age or less with fewer than 10 years employment in areas where employee exposure exceeds the action level (5 µg/m³). Periodic examinations need not include sputum cytology and only an updated medical history is required.

Periodic examinations for other covered employees, shall be provided every six (6) months. These examinations shall include all tests required in the initial examination, except that the medical history need only be updated.

The examination contents are minimum requirements. Additional tests such as lateral and oblique X-rays or pulmonary function tests may be useful. For workers exposed to three arsenicals which are associated with lymphatic cancer, copper acetoarsenite, potassium arsenite, or sodium arsenite the examination should also include palpation of superficial lymph nodes and complete blood count.

II. NONCARCINOGENIC EFFECTS

The OSHA standard is based on minimizing risk of exposed workers dying of lung cancer from exposure to inorganic arsenic. It will also minimize skin cancer from such exposures.

The following three sections quoted from "Occupational Diseases: A Guide to Their Recognition", Revised Edition, June 1977, National Institute for Occupational Safety and Health is included to provide information on the nonneoplastic effects of exposure to inorganic arsenic. Such effects should not occur if the OSHA standards are followed.

A. Local—Trivalent arsenic compounds are corrosive to the skin. Brief contact has no effect but prolonged contact results in a local hyperemia and later vesicular or pustular eruption. The moist mucous membranes are most sensitive to the irritant ac-

tion. Conjunctiva, moist and macerated areas of skin, the eyelids, the angles of the ears, nose, mouth, and respiratory mucosa are also vulnerable to the irritant effects. The wrists are common sites of dermatitis, as are the genitalia if personal hygiene is poor. Perforations of the nasal septum may occur. Arsenic trioxide and pentoxide are capable of producing skin sensitization and contact dermatitis. Arsenic is also capable of producing keratoses, especially of the palms and soles.

B. Systemic— The acute toxic effects of arsenic are generally seen following ingestion of inorganic arsenical compounds. This rarely occurs in an industrial setting. Symptoms develop within ½ to 4 hours following ingestion and are usually characterized by constriction of the throat followed by dysphagia, epigastric pain, vomiting, and watery diarrhea. Blood may appear in vomitus and stools. If the amount ingested is sufficiently high, shock may develop due to severe fluid loss, and death may ensue in 24 hours. If the acute effects are survived, exfoliative dermatitis and peripheral neuritis may develop.

Cases of acute arsenical poisoning due to inhalation are exceedingly rare in industry. When it does occur, respiratory tract symptoms—cough, chest pain, dyspnea—giddiness, headache, and extreme general weakness precede gastrointestinal symptoms. The acute toxic symptoms of trivalent arsenical poisoning are due to severe inflammation of the mucous membranes and greatly increased permeability of the blood capillaries.

Chronic arsenical poisoning due to ingestion is rare and generally confined to patients taking prescribed medications. However, it can be a concomitant of inhaled inorganic arsenic from swallowed sputum and improper eating habits. Symptoms are weight loss, nausea and diarrhea alternating with constipation, pigmentation and eruption of the skin, loss of hair, and peripheral neuritis. Chronic hepatitis and cirrhosis have been described. Polyneuritis may be the salient feature, but more frequently there are numbness and parasthenias of "glove and stocking" distribution. The skin lesions are usually melanotic and keratotic and may occasionally take the form of an intradermal cancer of the squamous cell type, but without infiltrative properties. Horizontal white lines (striations) on the fingernails and toenails are commonly seen in chronic arsenical poisoning and are considered to be a diagof nostic accompaniment polyneuritis.

Inhalation of inorganic arsenic compounds is the most common cause of chronic poisoning in the industrial situation. This condition is divided into three phases based on signs and symptoms.

First Phase: The worker complains of weakness, loss of appetite, some nausea, occasional vomiting, a sense of heaviness in the stomach, and some diarrhea.

Second Phase: The worker complains of conjunctivitis, a catarrhal state of the mucous membranes of the nose, larynx, and respiratory passage. Coryza, hoarseness, and mild tracheobronchitis may occur. Perforation of the nasal septum is common, and is probably the most typical lesion of the upper respiratory tract in occupational exposure to arsenical dust. Skin lesions, eczematoid and allergic in type, are common.

Third Phase: The worker complains of symptoms of peripheral neuritis, initially of hands and feet, which is essentially sensory. In more severe cases, motor paralyses occur; the first muscles affected are usually the toe extensors and the peronei. In only the most severe cases will paralysis of flexor muscles of the feet or of the extensor muscles of hands occur.

Liver damage from chronic arsenical poisoning is still debated, and as yet the question is unanswered. In cases of chronic and acute arsenical poisoning, toxic effects to the myocardium have been reported based on EKG changes. These findings, however, are now largely discounted and the EKG changes are ascribed to electrolyte disturbances concomitant with arsenicalism. Inhalation of arsenic trioxide and other inorganic arsenical dusts does not give rise to radiological evidence or pneumoconiosis. Arsenic does have a depressant effect upon the bone marwith disturbances of both erythropoiesis and myelopoiesis.

BIBLIOGRAPHY

Dinman, B. D. 1960. Arsenic; chronic human intoxication. J. Occup. Med. 2:137.

Elkins, H. B. 1959. The Chemistry of Industrial Toxicology, 2nd ed. John Wiley and Sons. New York.

Holmquist, L. 1951. Occupational arsenical dermatitis; a study among employees at a copper-ore smelting works including investigations of skin reactions to contact with arsenic compounds. Acta. Derm. Venereol. (Supp. 26) 31:1.

Pinto, S. S., and C. M. McGill. 1953. Arsenic trioxide exposure in industry. Ind. Med. Surg. 22:281.

Pinto, S. S., and K. W. Nelson. 1976. Arsenic toxicology and industrial exposure. Annu. Rev. Pharmacol. Toxicol. 16:95.

Vallee, B. L., D. D. Ulmer, and W. E. C. Wacker. 1960. Arsenic toxicology and biochemistry. AMA Arch. Indust. Health 21:132. [39 FR 23502, June 27, 1974, as amended at 43 FR 19624, May 5, 1978; 43 FR 28472, June 30, 1978; 45 FR 35282, May 23, 1980; 54 FR 24334, June 7, 1989; 58 FR 35310, June 30, 1993; 61 FR 5508, Feb. 13, 1996; 61 FR 9245, Mar. 7, 1996; 63 FR 1286, Jan. 8, 1998; 63 FR 33468, June 18, 1998]

§1910.1020 Access to employee exposure and medical records.

(a) Purpose. The purpose of this section is to provide employees and their designated representatives a right of access to relevant exposure and medical records; and to provide representatives of the Assistant Secretary a right of access to these records in order to fulfill responsibilities under the Occupational Safety and Health Act. Access by employees, their representatives, and the Assistant Secretary is necessary to yield both direct and indirect improvements in the detection, treatment, and prevention of occupational disease. Each employer is responsible for assuring compliance with this section, but the activities involved in complying with the access to medical records provisions can be carried out, on behalf of the employer, by the physician or other health care personnel in charge of employee medical records. Except as expressly provided, nothing in this section is intended to affect existing legal and ethical obligations concerning the maintenance and confidentiality of employee medical information, the duty to disclose information to a patient/employee or any other aspect of the medical-care relationship, or affect existing legal obligations concerning the protection of trade secret information.

(b) Scope and application. (1) This section applies to each general industry, maritime, and construction employer who makes, maintains, contracts for, or has access to employee exposure or medical records, or analyses thereof, pertaining to employees exposed to toxic substances or harmful physical agents.

(2) This section applies to all employee exposure and medical records, and analyses thereof, of such employees, whether or not the records are mandated by specific occupational safety and health standards.

(3) This section applies to all employee exposure and medical records, and analyses thereof, made or maintained in any manner, including on an in-house of contractual (e.g., fee-forservice) basis. Each employer shall assure that the preservation and access requirements of this section are complied with regardless of the manner in which the records are made or maintained.

(c) *Definitions.* (1) *Access* means the right and opportunity to examine and conv

- (2) Analysis using exposure or medical records means any compilation of data or any statistical study based at least in part on information collected from individual employee exposure or medical records or information collected from health insurance claims records, provided that either the analysis has been reported to the employer or no further work is currently being done by the person responsible for preparing the analysis.
- (3) Designated representative means any individual or organization to whom an employee gives written authorization to exercise a right of access. For the purposes of access to employee exposure records and analyses using exposure or medical records, a recognized or certified collective bargaining agent shall be treated automatically as a designated representative without regard to written employee authorization.
- (4) Employee means a current employee, a former employee, or an employee being assigned or transferred to work where there will be exposure to toxic substances or harmful physical agents. In the case of a deceased or legally incapacitated employee, the employee's legal representative may directly exercise all the employee's rights under this section.
- (5) Employee exposure record means a record containing any of the following kinds of information:
- (i) Environmental (workplace) monitoring or measuring of a toxic sub-

stance or harmful physical agent, including personal, area, grab, wipe, or other form of sampling, as well as related collection and analytical methodologies, calculations, and other background data relevant to interpretation of the results obtained;

- (ii) Biological monitoring results which directly assess the absorption of a toxic substance or harmful physical agent by body systems (e.g., the level of a chemical in the blood, urine, breath, hair, fingernails, etc) but not including results which assess the biological effect of a substance or agent or which assess an employee's use of alcohol or drugs;
- (iii) Material safety data sheets indicating that the material may pose a hazard to human health; or
- (iv) In the absence of the above, a chemcial inventory or any other record which reveals where and when used and the identity (e.g., chemical, common, or trade name) of a toxic substance or harmful physical agent.
- (6)(i) Employee medical record means a record concerning the health status of an employee which is made or maintained by a physician, nurse, or other health care personnel or technician, including:
- (A) Medical and employment questionnaires or histories (including job description and occupational exposures),
- (B) The results of medical examinations (pre-employment, pre-assignment, periodic, or episodic) and laboratory tests (including chest and other X-ray examinations taken for the purposes of establishing a base-line or detecting occupational illness, and all biological monitoring not defined as an "employee exposure record"),
- (C) Medical opinions, diagnoses, progress notes, and recommendations,
 - (D) First aid records,
- (E) Descriptions of treatments and prescriptions, and
- (F) Employee medical complaints.
- (ii) "Employee medical record" does not include medical information in the form of:
- (A) Physical specimens (e.g., blood or urine samples) which are routinely discarded as a part of normal medical practice; or

- (B) Records concerning health insurance claims if maintained separately from the employer's medical program and its records, and not accessible to the employer by employee name or other direct personal identifier (e.g., social security number, payroll number, etc.); or
- (C) Records created solely in preparation for litigation which are privileged from discovery under the applicable rules of procedure or evidence; or
- (D) Records concerning voluntary employee assistance programs (alcohol, drug abuse, or personal counseling programs) if maintained separately from the employer's medical program and its records.
- (7) *Employer* means a current employer, a former employer, or a successor employer.
- (8) Exposure or exposed means that an employee is subjected to a toxic substance or harmful physical agent in the course of employment through any route of entry (inhalation, ingestion, skin contact or absorption, etc.), and includes past exposure and potential (e.g., accidental or possible) exposure, but does not include situations where the employer can demonstrate that the toxic substance or harmful physical agent is not used, handled, stored, generated, or present in the workplace in any manner different from typical nonoccupational situations.
- (9) Health Professional means a physician, occupational health nurse, industrial hygienist, toxicologist, or epidemiologist, providing medical or other occupational health services to exposed employees.
- (10) Record means any item, collection, or grouping of information regardless of the form or process by which it is maintained (e.g., paper document, microfiche, microfilm, X-ray film, or automated data processing).
- (11) Specific chemical identity means the chemical name, Chemical Abstracts Service (CAS) Registry Number, or any other information that reveals the precise chemical designation of the substance.
- (12)(i) *Specific written consent* means a written authorization containing the following:

- (A) The name and signature of the employee authorizing the release of medical information,
- (B) The date of the written authorization,
- (C) The name of the individual or organization that is authorized to release the medical information,
- (D) The name of the designated representative (individual or organization) that is authorized to receive the released information.
- (E) A general description of the medical information that is authorized to be released,
- (F) A general description of the purpose for the release of the medical information, and
- (G) A date or condition upon which the written authorization will expire (if less than one year).
- (ii) A written authorization does not operate to authorize the release of medical information not in existence on the date of written authorization, unless the release of future information is expressly authorized, and does not operate for more than one year from the date of written authorization.
- (iii) A written authorization may be revoked in writing prospectively at any time.
- (13) Toxic substance or harmful physical agent means any chemical substance, biological agent (bacteria, virus, fungus, etc.), or physical stress (noise, heat, cold, vibration, repetitive motion, ionizing and non-ionizing radiation, hypo-or hyperbaric pressure, etc.) which:
- (i) Is listed in the latest printed edition of the National Institute for Occupational Safety and Health (NIOSH) Registry of Toxic Effects of Chemical Substances (RTECS), which is incorporated by reference as specified in §1910.6; or
- (ii) Has yielded positive evidence of an acute or chronic health hazard in testing conducted by, or known to, the employer; or
- (iii) Is the subject of a material safety data sheet kept by or known to the employer indicating that the material may pose a hazard to human health.
- (14) *Trade secret* means any confidential formula, pattern, process, device, or information or compilation of information that is used in an employer's

business and that gives the employer an opportunity to obtain an advantage over competitors who do not know or use it.

- (d) Preservation of records. (1) Unless a specific occupational safety and health standard provides a different period of time, each employer shall assure the preservation and retention of records as follows:
- (i) Employee medical records. The medical record for each employee shall be preserved and maintained for at least the duration of employment plus thirty (30) years, except that the following types of records need not be retained for any specified period:
- (A) Health insurance claims records maintained separately from the employer's medical program and its records.
- (B) First aid records (not including medical histories) of one-time treatment and subsequent observation of minor scratches, cuts, burns, splinters, and the like which do not involve medical treatment, loss of consciousness, restriction of work or motion, or transfer to another job, if made on-site by a non-physician and if maintained separately from the employer's medical program and its records, and
- (C) The medical records of employees who have worked for less than (1) year for the employer need not be retained beyond the term of employment if they are provided to the employee upon the termination of employment.
- (ii) *Employee exposure records*. Each employee exposure record shall be preserved and maintained for at least thirty (30) years, except that:
- (A) Background data to environmental (workplace) monitoring or measuring, such as laboratory reports and worksheets, need only be retained for one (1) year as long as the sampling results, the collection methodology (sampling plan), a description of the analytical and mathematical methods used, and a summary of other background data relevant to interpretation of the results obtained, are retained for at least thirty (30) years; and
- (B) Material safety data sheets and paragraph (c)(5)(iv) records concerning the identity of a substance or agent need not be retained for any specified period as long as some record of the

identity (chemical name if known) of the substance or agent, where it was used, and when it was used is retained for at least thirty (30) years; and

- (C) Biological monitoring results designated as exposure records by specific occupational safety and health standards shall be preserved and maintained as required by the specific standard.
- (iii) Analyses using exposure or medical records. Each analysis using exposure or medial records shall be preserved and maintained for at least thirty (30) years.
- (2) Nothing in this section is intended to mandate the form, manner, or process by which an employer preserves a record as long as the information contained in the record is preserved and retrievable, except that chest X-ray films shall be preserved in their original state.
- (e) Access to records—(1) General. (i) Whenever an employee or designated representative requests access to a record, the employer shall assure that access is provided in a reasonable time, place, and manner. If the employer cannot reasonably provide access to the record within fifteen (15) working days, the employer shall within the fifteen (15) working days apprise the employee or designated representative requesting the record of the reason for the delay and the earliest date when the record can be made available.
- (ii) The employer may require of the requester only such information as should be readily known to the requester and which may be necessary to locate or identify the records being requested (e.g. dates and locations where the employee worked during the time period in question).
- (iii) Whenever an employee or designated representative requests a copy of a record, the employer shall assure that either:
- (A) A copy of the record is provided without cost to the employee or representative.
- (B) The necessary mechanical copying facilities (e.g., photocopying) are

¹Material safety data sheets must be kept for those chemicals currently in use that are effected by the Hazard Communication Standard in accordance with 29 CFR 1910.1200(g).

made available without cost to the employee or representative for copying the record, or

- (C) The record is loaned to the employee or representative for a reasonable time to enable a copy to be made.
- (iv) In the case of an original X-ray, the employer may restrict access to on-site examination or make other suitable arrangements for the temporary loan of the X-ray.
- (v) Whenever a record has been previously provided without cost to an employee or designated representative, the employer may charge reasonable, non-discriminatory administrative costs (i.e., search and copying expenses but not including overhead expenses) for a request by the employee or designated representative for additional copies of the record, except that
- (A) An employer shall not charge for an initial request for a copy of new information that has been added to a record which was previously provided; and
- (B) An employer shall not charge for an initial request by a recognized or certified collective bargaining agent for a copy of an employee exposure record or an analysis using exposure or medical records.
- (vi) Nothing in this section is intended to preclude employees and collective bargaining agents from collectively bargaining to obtain access to information in addition to that available under this section.
- (2) Employee and designated representative access—(i) Employee exposure records. (A) Except as limited by paragraph (f) of this section, each employer shall, upon request, assure the access to each employee and designated representative to employee exposure records relevant to the employee. For the purpose of this section, an exposure record relevant to the employee consists of:
- (1) A record which measures or monitors the amount of a toxic substance or harmful physical agent to which the employee is or has been exposed;
- (2) In the absence of such directly relevant records, such records of other employees with past or present job duties or working conditions related to or similar to those of the employee to the extent necessary to reasonably indi-

- cate the amount and nature of the toxic substances or harmful physical agents to which the employee is or has been subjected, and
- (3) Exposure records to the extent necessary to reasonably indicate the amount and nature of the toxic substances or harmful physical agents at workplaces or under working conditions to which the employee is being assigned or transferred.
- (B) Requests by designated representatives for unconsented access to employee exposure records shall be in writing and shall specify with reasonable particularity:
- (1) The records requested to be disclosed; and
- (2) The occupational health need for gaining access to these records.
- (ii) Employee medical records. (A) Each employer shall, upon request, assure the access of each employee to employee medical records of which the employee is the subject, except as provided in paragraph (e)(2)(ii)(D) of this section.
- (B) Each employer shall, upon request, assure the access of each designated representative to the employee medical records of any employee who has given the designated representative specific written consent. Appendix A to this section contains a sample form which may be used to establish specific written consent for access to employee medical records.
- (C) Whenever access to employee medical records is requested, a physician representing the employer may recommend that the employee or designated representative:
- (1) Consult with the physician for the purposes of reviewing and discussing the records requested,
- (2) Accept a summary of material facts and opinions in lieu of the records requested, or
- (3) Accept release of the requested records only to a physician or other designated representative.
- (D) Whenever an employee requests access to his or her employee medical records, and a physician representing the employer believes that direct employee access to information contained in the records regarding a specific diagnosis of a terminal illness or a psychiatric condition could be detrimental

to the employee's health, the employer may inform the employee that access will only be provided to a designated representative of the employee having specific written consent, and deny the employee's request for direct access to this information only. Where a designated representative with specific written consent requests access to information so withheld, the employer shall assure the access of the designated representative to this information, even when it is known that the designated representative will give the information to the employee.

(E) A physician, nurse, or other responsible health care personnel maintaining medical records may delete from requested medical records the identity of a family member, personal friend, or fellow employee who has provided confidential information concerning an employee's health status.

(iii) Analyses using exposure or medical records. (A) Each employee shall, upon request, assure the access of each employee and designated representative to each analysis using exposure or medical records concerning the employee's working conditions or workplace.

(B) Whenever access is requested to an analysis which reports the contents of employee medical records by either direct identifier (name, address, social security number, payroll number, etc.) or by information which could reasonably be used under the circumstances indirectly to identify specific employees (exact age, height, weight, race, sex, date of initial employment, job title, etc.), the employer shall assure that personal identifiers are removed before access is provided. If the employer can demonstrate that removal of personal identifiers from an analysis is not feasible, access to the personally identifiable portions of the analysis need not be provided.

(3) OSHA access. (i) Each employer shall, upon request, and without derogation of any rights under the Constitution or the Occupational Safety and Health Act of 1970, 29 U.S.C. 651 et seq., that the employer chooses to exercise, assure the prompt access of representatives of the Assistant Secretary of Labor for Occupational Safety and Health to employee exposure and med-

ical records and to analyses using exposure or medical records. Rules of agency practice and procedure governing OSHA access to employee medical records are contained in 29 CFR 1913.10.

(ii) Whenever OSHA seeks access to personally identifiable employee medical information by presenting to the employer a written access order pursuant to 29 CFR 1913.10(d), the employer shall prominently post a copy of the written access order and its accompanying cover letter for at least fifteen (15) working days.

(f) Trade secrets. (1) Except as provided in paragraph (f)(2) of this section, nothing in this section precludes an employer from deleting from records requested by a health professional, employee, or designated representative any trade secret data which discloses manufacturing processes, or discloses the percentage of a chemical substance in mixture, as long as the health professional, employee, or designated representative is notified that information has been deleted. Whenever deletion of trade secret information substantially impairs evaluation of the place where or the time when exposure to a toxic substance or harmful physical agent occurred, the employer shall provide alternative information which is sufficient to permit the requesting party to identify where and when exposure occurred.

(2) The employer may withhold the specific chemical identity, including the chemical name and other specific identification of a toxic substance from a disclosable record provided that:

(i) The claim that the information withheld is a trade secret can be supported;

(ii) All other available information on the properties and effects of the toxic substance is disclosed;

(iii) The employer informs the requesting party that the specific chemical identity is being withheld as a trade secret; and

(iv) The specific chemical identity is made available to health professionals, employees and designated representatives in accordance with the specific applicable provisions of this paragraph.

(3) Where a treating physician or nurse determines that a medical emergency exists and the specific chemical identity of a toxic substance is necessary for emergency or first-aid treatment, the employer shall immediately disclose the specific chemical identity of a trade secret chemical to the treating physician or nurse, regardless of the existence of a written statement of need or a confidentiality agreement. The employer may require a written statement of need and confidentiality agreement, in accordance with the provisions of paragraphs (f)(4) and (f)(5), as soon as circumstances permit.

- (4) In non-emergency situations, an employer shall, upon request, disclose a specific chemical identity, otherwise permitted to be withheld under paragraph (f)(2) of this section, to a health professional, employee, or designated representative if:
 - (i) The request is in writing;
- (ii) The request describes with reasonable detail one or more of the following occupational health needs for the information:
- (A) To assess the hazards of the chemicals to which employees will be exposed:
- (B) To conduct or assess sampling of the workplace atmosphere to determine employee exposure levels;
- (C) To conduct pre-assignment or periodic medical surveillance of exposed employees;
- (D) To provide medical treatment to exposed employees;
- (E) To select or assess appropriate personal protective equipment for exposed employees;
- (F) To design or assess engineering controls or other protective measures for exposed employees; and
- (G) To conduct studies to determine the health effects of exposure.
- (iii) The request explains in detail why the disclosure of the specific chemical identity is essential and that, in lieu thereof, the disclosure of the following information would not enable the health professional, employee or designated representative to provide the occupational health services described in paragraph (f)(4)(ii) of this section:
- (A) The properties and effects of the chemical;
- (B) Measures for controlling workers' exposure to the chemical;

- (C) Methods of monitoring and analyzing worker exposure to the chemical; and,
- (D) Methods of diagnosing and treating harmful exposures to the chemical;
- (iv) The request includes a description of the procedures to be used to maintain the confidentiality of the disclosed information; and,
- (v) The health professional, employee, or designated representative and the employer or contractor of the services of the health professional or designated representative agree in a written confidentiality agreement that the health professional, employee or designated representative will not use the trade secret information for any purpose other than the health need(s) asserted and agree not to release the information under any circumstances other than to OSHA, as provided in paragraph (f)(9) of this section, except as authorized by the terms of the agreement or by the employer.
- (5) The confidentiality agreement authorized by paragraph (f)(4)(iv) of this section:
- (i) May restrict the use of the information to the health purposes indicated in the written statement of need;
- (ii) May provide for appropriate legal remedies in the event of a breach of the agreement, including stipulation of a reasonable pre-estimate of likely damages; and,
- (iii) May not include requirements for the posting of a penalty bond.
- (6) Nothing in this section is meant to preclude the parties from pursuing non-contractual remedies to the extent permitted by law.
- (7) If the health professional, employee or designated representative receiving the trade secret information decides that there is a need to disclose it to OSHA, the employer who provided the information shall be informed by the health professional prior to, or at the same time as, such disclosure.
- (8) If the employer denies a written request for disclosure of a specific chemical identity, the denial must:
- (i) Be provided to the health professional, employee or designated representative within thirty days of the request;
- (ii) Be in writing;

- (iii) Include evidence to support the claim that the specific chemical identity is a trade secret;
- (iv) State the specific reasons why the request is being denied; and,
- (v) Explain in detail how alternative information may satisfy the specific medical or occupational health need without revealing the specific chemical identity.
- (9) The health professional, employee, or designated representative whose request for information is denied under paragraph (f)(4) of this section may refer the request and the written denial of the request to OSHA for consideration.
- (10) When a heath professional employee, or designated representative refers a denial to OSHA under paragraph (f)(9) of this section, OSHA shall consider the evidence to determine if:
- (i) The employer has supported the claim that the specific chemical identity is a trade secret;
- (ii) The health professional employee, or designated representative has supported the claim that there is a medical or occupational health need for the information; and
- (iii) The health professional, employee or designated representative has demonstrated adequate means to protect the confidentiality.
- (11)(i) If OSHA determines that the specific chemical identity requested under paragraph (f)(4) of this section is not a bona fide trade secret, or that it is a trade secret but the requesting health professional, employee or designated representatives has a legitimate medical or occupational health need for the information, has executed a written confidentiality agreement, and has shown adequate means for complying with the terms of such agreement, the employer will be subject to citation by OSHA.
- (ii) If an employer demonstrates to OSHA that the execution of a confidentiality agreement would not provide sufficient protection against the potential harm from the unauthorized disclosure of a trade secret specific chemical identity, the Assistant Secretary may issue such orders or impose such additional limitations or conditions upon the disclosure of the requested chemical information as may be appro-

priate to assure that the occupational health needs are met without an undue risk of harm to the employer.

- (12) Notwithstanding the existence of a trade secret claim, an employer shall, upon request, disclose to the Assistant Secretary any information which this section requires the employer to make available. Where there is a trade secret claim, such claim shall be made no later than at the time the information is provided to the Assistant Secretary so that suitable determinations of trade secret status can be made and the necessary protections can be implemented.
- (13) Nothing in this paragraph shall be construed as requiring the disclosure under any circumstances of process or percentage of mixture information which is trade secret.
- (g) Employee information. (1) Upon an employee's first entering into employment, and at least annually thereafter, each employer shall inform current employees covered by this section of the following:
- (i) The existence, location, and availability of any records covered by this section;
- (ii) The person responsible for maintaining and providing access to records; and
- (iii) Each employee's rights of access to these records.
- (2) Each employer shall keep a copy of this section and its appendices, and make copies readily available, upon request, to employees. The employer shall also distribute to current employees any informational materials concerning this section which are made available to the employer by the Assistant Secretary of Labor for Occupational Safety and Health.
- (h) *Transter of records.* (1) Whenever an employer is ceasing to do business, the employer shall transfer all records subject to this section to the successor employer. The successor employer shall receive and maintain these records.
- (2) Whenever an employer is ceasing to do business and there is no successor employer to receive and maintain the records subject to this standard, the employer shall notify affected current employees of their rights of access to records at least three (3) months prior

to the cessation of the employer's business.

- (3) Whenever an employer either is ceasing to do business and there is no successor employer to receive and maintain the records, or intends to dispose of any records required to be preserved for at least thirty (30) years, the employer shall:
- (i) Transfer the records to the Director of the National Institute for Occupational Safety and Health (NIOSH) if so required by a specific occupational safety and health standard; or
- (ii) Notify the Director of NIOSH in writing of the impending disposal of records at least three (3) months prior to the disposal of the records.
- (4) Where an employer regularly disposes of records required to be preserved for at least thirty (30) years, the employer may, with at least (3) months notice, notify the Director of NIOSH on an annual basis of the records intended to be disposed of in the coming year.
- (i) Appendices. The information contained in appendices A and B to this section is not intended, by itself, to create any additional obligations not otherwise imposed by this section nor detract from any existing obligation.

APPENDIX A TO \$1910.20—SAMPLE AUTHORIZATION LETTER FOR THE RELEASE OF EMPLOYEE MEDICAL RECORD INFORMATION TO A DESIGNATED REPRESENTATIVE (NON-MANDATORY)

(Describe generally the information desired to be released)

I give my permission for this medical information to be used for the following purpose:

but I do not give permission for any other use or re-disclosure of this information.

NOTE: Several extra lines are provided below so that you can place additional restrictions on this authorization letter if you want to. You may, however, leave these lines blank. On the other hand, you may want to (1) specify a particular expiration date for this letter (if less than one year); (2) describe medical information to be created in the future that you intend to be covered by this authorization letter; or (3) describe portions of the medical information in your records which you do not intend to be released as a result of this letter.)

Full name of Employee or Legal Representative

Signature of Employee or Legal Representative

Date of Signature

APPENDIX B TO \$1910.20—AVAILABILITY OF NIOSH REGISTRY OF TOXIC EF-FECTS OF CHEMICAL SUBSTANCES (RTECS) (NON-MANDATORY)

The final regulation, 29 CFR 1910.20, applies to all employee exposure and medical records, and analyses thereof, of employees exposed to toxic substances or harmful physical agents (paragraph (b)(2)). The term toxic substance or harmful physical agent is defined by paragraph (c)(13) to encompass chemical substances, biological agents, and physical stresses for which there is evidence of harmful health effects. The regulation uses the latest printed edition of the National Institute for Occupational Safety and Health (NIOSH) Registry of Toxic Effects of Chemical Substances (RTECS) as one of the chief sources of information as to whether evidence of harmful health effects exists. If a substance is listed in the latest printed RTECS, the regulation applies to exposure and medical records (and analyses of these records) relevant to employees exposed to the substance.

It is appropriate to note that the final regulation does not require that employers purchase a copy of RTECS, and many employers need not consult RTECS to ascertain whether their employee exposure or medical records are subject to the rule. Employers who do not currently have the latest printed edition of the NIOSH RTECS, however, may desire to obtain a copy. The RTECS is issued in an annual printed edition as mandated by section 20(a)(6) of the Occupational Safety and Health Act (29 U.S.C. 669(a)(6)).

The Introduction to the 1980 printed edition describes the RTECS as follows:

"The 1980 edition of the Registry of Toxic Effects of Chemical Substances, formerly known as the Toxic Substances list, is the ninth revision prepared in compliance with the requirements of Section 20(a)(6) of the

Occupational Safety and Health Act of 1970 (Public Law 91–596). The original list was completed on June 28, 1971, and has been updated annually in book format. Beginning in October 1977, quarterly revisions have been provided in microfiche. This edition of the Registry contains 168,096 listings of chemical substances: 45,156 are names of different chemicals with their associated toxicity data and 122,940 are synonyms. This edition includes approximately 5,900 new chemical compounds that did not appear in the 1979 Registry. (p. xi)

The Registry's purposes are many, and it serves a variety of users. It is a single source document for basic toxicity information and for other data, such as chemical identifiers ad information necessary for the preparation of safety directives and hazard evaluations for chemical substances. The various types of toxic effects linked to literature citations provide researchers and occupational health scientists with an introduction to the toxicological literature, making their own review of the toxic hazards of a given substance easier. By presenting data on the lowest reported doses that produce effects by several routes of entry in various species, the Registry furnishes valuable information to those responsible for preparing safety data sheets for chemical substances in the workplace. Chemical and production engineers can use the Registry to identify the hazards which may be associated with chemical intermediates in the development of final products, and thus can more readily select substitutes or alternative processes which may be less hazardous. Some organizations, including health agencies and chemical companies, have included the NIOSH Registry accession numbers with the listing of chemicals in their files to reference toxicity information associated with those chemicals. By including foreign language chemical names, a start has been made toward providing rapid identification of substances produced in other countries. (p. xi)

"In this edition of the Registry, the editors intend to identify "all known toxic substances" which may exist in the environment and to provide pertinent data on the toxic effects from known doses entering an organism by any route described. (p xi)

"It must be reemphasized that the entry of a substance in the Registry does not automatically mean that it must be avoided. A listing does mean, however, that the substance has the documented potential of being harmful if misused, and care must be exercised to prevent tragic consequences. Thus, the Registry lists many substances that are common in everyday life and are in nearly every household in the United States. One can name a variety of such dangerous substances: prescription and non-prescription drugs; food additives; pesticide concentrates, sprays, and dusts; fungicides; herbicides;

paints; glazes, dyes; bleaches and other household cleaning agents; alkalies; and various solvents and diluents. The list is extensive because chemicals have become an integral part of our existence."

The RTECS printed edition may be purchased from the Superintendent of Documents, U.S. Government Printing Office (GPO), Washington, DC 20402 (202-783-3238).

Some employers may desire to subscribe to the quarterly update to the RTECS which is published in a microfiche edition. An annual subscription to the quarterly microfiche may be purchased from the GPO (Order the "Microfiche Edition, Registry of Toxic Effects of Chemical Substances"). Both the printed edition and the microfiche edition of RTECS are available for review at many university and public libraries throughout the country. The latest RTECS editions may also be examined at the OSHA Technical Data Center, Room N2439-Rear, United States Department of Labor, 200 Constitution Avenue, NW., Washington, DC 20210 (202-523-9700), or at any OSHA Regional or Area Office (See, major city telephone directories under United States Government-Labor Department).

[53 FR 38163, Sept. 29, 1988; 53 FR 49981, Dec. 13, 1988, as amended at 54 FR 24333, June 7, 1989; 55 FR 26431, June 28, 1990; 61 FR 9235, Mar. 7, 1996. Redesignated at 61 FR 31430, June 20, 1996]

§1910.1025 Lead.

- (a) *Scope and application*. (1) This section applies to all occupational exposure to lead, except as provided in paragraph (a)(2).
- (2) This section does not apply to the construction industry or to agricultural operations covered by 29 CFR Part 1928.
- (b) Definitions. Action level means employee exposure, without regard to the use of respirators, to an airborne concentration of lead of 30 micrograms per cubic meter of air (30 $\mu g/m^3$) averaged over an 8-hour period.

Assistant Secretary means the Assistant Secretary of Labor for Occupational Safety and Health, U.S. Department of Labor, or designee.

Director means the Director, National Institute for Occupational Safety and Health (NIOSH), U.S. Department of Health, Education, and Welfare, or designee

Lead means metallic lead, all inorganic lead compounds, and organic lead soaps. Excluded from this definition are all other organic lead compounds.

- (c) Permissible exposure limit (PEL). (1) The employer shall assure that no employee is exposed to lead at concentrations greater than fifty micrograms per cubic meter of air (50 $\mu g/m^3$) averaged over an 8-hour period.
- (2) If an employee is exposed to lead for more than 8 hours in any work day, the permissible exposure limit, as a time weighted average (TWA) for that day, shall be reduced according to the following formula:

Maximum permissible limit (in μg/m³)=400÷hours worked in the day.

- (3) When respirators are used to supplement engineering and work practice controls to comply with the PEL and all the requirements of paragraph (f) have been met, employee exposure, for the purpose of determining whether the employer has complied with the PEL, may be considered to be at the level provided by the protection factor of the respirator for those periods the respirator is worn. Those periods may be averaged with exposure levels during periods when respirators are not worn to determine the employee's daily TWA exposure.
- (d) Exposure monitoring—(1) General. (i) For the purposes of paragraph (d), employee exposure is that exposure which would occur if the employee were not using a respirator.
- (ii) With the exception of monitoring under paragraph (d)(3), the employer shall collect full shift (for at least 7 continuous hours) personal samples including at least one sample for each shift for each job classification in each work area.
- (iii) Full shift personal samples shall be representative of the monitored employee's regular, daily exposure to lead
- (2) Initial determination. Each employer who has a workplace or work operation covered by this standard shall determine if any exployee may be exposed to lead at or above the action level
- (3) Basis of initial determination. (i) The employer shall monitor employee exposures and shall base initial determinations on the employee exposure monitoring results and any of the following, relevant considerations:

- (A) Any information, observations, or calculations which would indicate employee exposure to lead;
- (B) Any previous measurements of airborne lead; and
- (C) Any employee complaints of symptoms which may be attributable to exposure to lead.
- (ii) Monitoring for the initial determination may be limited to a representative sample of the exposed employees who the employer reasonably believes are exposed to the greatest airborne concentrations of lead in the workplace.
- (iii) Measurements of airborne lead made in the preceding 12 months may be used to satisfy the requirement to monitor under paragraph (d)(3)(i) if the sampling and analytical methods used meet the accuracy and confidence levels of paragraph (d)(9) of this section.
- (4) Positive initial determination and initial monitoring. (i) Where a determination conducted under paragraphs (d) (2) and (3) of this section shows the possibility of any employee exposure at or above the action level, the employer shall conduct monitoring which is representative of the exposure for each employee in the workplace who is exposed to lead.
- (ii) Measurements of airborne lead made in the preceding 12 months may be used to satisfy this requirement if the sampling and analytical methods used meet the accuracy and confidence levels of paragraph (d)(9) of this section.
- (5) Negative initial determination. Where a determination, conducted under paragraphs (d) (2) and (3) of this section is made that no employee is exposed to airborne concentrations of lead at or above the action level, the employer shall make a written record of such determination. The record shall include at least the information specified in paragraph (d)(3) of this section and shall also include the date of determination, location within the worksite, and the name and social security number of each employee monitored.
- (6) Frequency. (i) If the initial monitoring reveals employee exposure to be below the action level the measurements need not be repeated except as otherwise provided in paragraph (d)(7) of this section.

- (ii) If the initial determination or subsequent monitoring reveals employee exposure to be at or above the action level but below the permissible exposure limit the employer shall repeat monitoring in accordance with this paragraph at least every 6 months. The employer shall continue monitoring at the required frequency until at least two consecutive measurements, taken at least 7 days apart, are below the action level at which time the employer may discontinue monitoring for that employee except as otherwise provided in paragraph (d)(7) of this section.
- (iii) If the initial monitoring reveals that employee exposure is above the permissible exposure limit the employer shall repeat monitoring quarterly. The employer shall continue monitoring at the required frequency until at least two consecutive measurements, taken at least 7 days apart, are below the PEL but at or above the action level at which time the employer shall repeat monitoring for that employee at the frequency specified in paragraph (d)(6)(ii), except as otherwise provided in paragraph (d)(7) of this section.
- (7) Additional monitoring. Whenever there has been a production, process, control or personnel change which may result in new or additional exposure to lead, or whenever the employer has any other reason to suspect a change which may result in new or additional exposures to lead, additional monitoring in accordance with this paragraph shall be conducted.
- (8) Employee notification. (i) Within 5 working days after the receipt of monitoring results, the employer shall notify each employee in writing of the results which represent that employee's exposure.
- (ii) Whenever the results indicate that the representative employee exposure, without regard to respirators, exceeds the permissible exposure limit, the employer shall incude in the written notice a statement that the permissible exposure limit was exceeded and a description of the corrective action taken or to be taken to reduce exposure to or below the permissible exposure limit.

- (9) Accuracy of measurement. The employer shall use a method of monitoring and analysis which has an accuracy (to a confidence level of 95%) of not less than plus or minus 20 percent for airborne concentrations of lead equal to or greater than $30~\mu g/m^3$.
- (e) Methods of compliance—(1) Engineering and work practice controls. (i) Where any employee is exposed to lead above the permissible exposure limit for more than 30 days per year, the employer shall implement engineering and work practice controls (including administrative controls) to reduce and maintain employee exposure to lead in accordance with the implementation schedule in Table I below, except to the extent that the employer can demonstrate that such controls are not feasible. Wherever the engineering and work practice controls which can be instituted are not sufficient to reduce employee exposure to or below the permissible exposure limit, the employer shall nonetheless use them to reduce exposures to the lowest feasible level and shall supplement them by the use of respiratory protection which complies with the requirements of paragraph (f) of this section.
- (ii) Where any employee is exposed to lead above the permissible exposure limit, but for 30 days or less per year, the employer shall implement engineering controls to reduce exposures to 200 μg/m³, but thereafter may implement any combination of engineering, work practice (including administrative controls), and respiratory controls to reduce and maintain employee exposure to lead to or below 50 μg/m³.

TABLE I

Industry	Compliance dates: ¹ (50 μg/m ³)		
Lead chemicals, secondary copper smelting.	July 19, 1996.		
Nonferrous foundries Brass and bronze ingot manufacture	July 19, 1996. ² 6 years. ³		

 $^{^1\}text{Calculated}$ by counting from the date the stay on implementation of paragraph (e)(1) was lifted by the U.S. Court of Appeals for the District of Columbia, the number of years specified in the 1978 lead standard and subsequent amendments for compliance with the PEL of 50 μ g/m³ for exposure to airborne concentrations of lead levels for the particular industry.

oustry. 2 Large nonferrous foundries (20 or more employees) are required to achieve the PEL of 50 μ g/m³ by means of engineering and work practice controls. Small nonferrous foundries (fewer than 20 employees) are required to achieve an 8-hour TWA of 75 μ g/m³ by such controls.

- 3 Expressed as the number of years from the date on which the Court lifts the stay on the implementation of paragraph (e)(1) for this industry for employers to achieve a lead in air concentration of 75 μ g/m³. Compliance with paragraph (e) in this industry is determined by a compliance directive that incorporates elements from the settlement agreement between OSHA and representatives of the industry.
- (2) Respiratory protection. Where engineering and work practice controls do not reduce employee exposure to or below the $50~\mu g/m^3 permissible$ exposure limit, the employer shall supplement these controls with respirators in accordance with paragraph (f).
- (3) Compliance program. (i) Each employer shall establish and implement a written compliance program to reduce exposures to or below the permissible exposure limit, and interim levels if applicable, solely by means of engineering and work practice controls in accordance with the implementation schedule in paragraph (e)(1).
- (ii) Written plans for these compliance programs shall include at least the following:
- (A) A description of each operation in which lead is emitted; e.g. machinery used, material processed, controls in place, crew size, employee job responsibilities, operating procedures and maintenance practices;
- (B) A description of the specific means that will be employed to achieve compliance, including engineering plans and studies used to determine methods selected for controlling exposure to lead;
- (C) A report of the technology considered in meeting the permissible exposure limit:
- (D) Air monitoring data which documents the source of lead emissions;
- (E) A detailed schedule for implementation of the program, including documentation such as copies of purchase orders for equipment, construction contracts, etc.;
- (F) A work practice program which includes items required under paragraphs (g), (h) and (i) of this regulation;
- (G) An administrative control schedule required by paragraph (e)(6), if applicable;
 - (H) Other relevant information.
- (iii) Written programs shall be submitted upon request to the Assistant Secretary and the Director, and shall be available at the worksite for examination and copying by the Assistant

- Secretary, Director, any affected employee or authorized employee representatives.
- (iv) Written programs shall be revised and updated at least every 6 months to reflect the current status of the program.
- (4) Mechanical ventilation. (i) When ventilation is used to control exposure, measurements which demonstrate the effectiveness of the system in controlling exposure, such as capture velocity, duct velocity, or static pressure shall be made at least every 3 months. Measurements of the system's effectiveness in controlling exposure shall be made within 5 days of any change in production, process, or control which might result in a change in employee exposure to lead.
- (ii) Recirculation of air. If air from exhaust ventilation is recirculated into the workplace, the employer shall assure that (A) the system has a high efficiency filter with reliable back-up filter; and (B) controls to monitor the concentration of lead in the return air and to bypass the recirculation system automatically if it fails are installed, operating, and maintained.
- (5) Administrative controls. If administrative controls are used as a means of reducing employees TWA exposure to lead, the employer shall establish and implement a job rotation schedule which includes:
- (i) Name or identification number of each affected employee;
- (ii) Duration and exposure levels at each job or work station where each affected employee is located; and
- (iii) Any other information which may be useful in assessing the reliability of administrative controls to reduce exposure to lead.
- (f) Respiratory protection—(1) General. For employees who use respirators required by this section, the employer must provide respirators that comply with the requirements of this paragraph. Respirators must be used during:
- (i) Periods necessary to install or implement engineering or work-practice controls.
- (ii) Work operations for which engineering and work-practice controls are

not sufficient to reduce employee exposures to or below the permissible exposure limit.

- (iii) Periods when an employee requests a respirator.
- (2) Respirator program. (i) The employer must implement a respiratory protection program in accordance with 29 CFR 1910.134 (b) through (d) (except (d)(1)(iii)), and (f) through (m).

(ii) If an employee has breathing difficulty during fit testing or respirator use, the employer must provide the employee with a medical examination in accordance with paragraph (j)(3)(i)(C) of this section to determine whether or not the employee can use a respirator while performing the required duty.

TABLE II—RESPIRATORY PROTECTION FOR LEAD AEROSOLS

Airborne concentration of lead or condition of use	Required respirator
Not in excess of 0.5 mg/m³ (10X PEL) Not in excess of 2.5 mg/m³ (50X PEL) Not in excess of 50 mg/m³ (1000X PEL)	Half-mask, air-purifying respirator equipped with high efficiency filters. ²³ Full facepiece, air-purifying respirator with high efficiency filters. ³ (1) Any powered, air-purifying respirator with high efficiency filters ³ ; or (2) Half-mask supplied-air respirator operated in positive-pressure mode. ²
Not in excess of 100 mg/m 3 (2000XPEL)	Supplied-air respirators with full facepiece, hood, helmet, or suit, operated in positive pressure mode.
Greater than 100 mg/m³, unknown concentration or fire fighting.	Full facepiece, self-contained breathing apparatus operated in positive-pressure mode.

- ¹ Respirators specified for high concentrations can be used at lower concentrations of lead.
- Full facepiece is required if the lead aerosols cause eye or skin irritation at the use concentrations.
 A high efficiency particulate filter means 99.97 percent efficient against 0.3 micron size particles.
- (3) Respirator selection. (i) The employer must select the appropriate respirator or combination of respirators from Table II of this section.
- (ii) The employer must provide a powered air-purifying respirator instead of the respirator specified in Table II of this section when an employee chooses to use this type of respirator and such a respirator provides adequate protection to the employee.
- (g) Protective work clothing and equipment—(1) Provision and use. If an employee is exposed to lead above the PEL, without regard to the use of respirators or where the possibility of skin or eye irritation exists, the employer shall provide at no cost to the employee and assure that the employee uses appropriate protective work clothing and equipment such as, but not limited to:
- (i) Coveralls or similar full-body work clothing;
- (ii) Gloves, hats, and shoes or disposable shoe coverlets; and
- (iii) Face shields, vented goggles, or other appropriate protective equipment which complies with §1910.133 of this Part.
- (2) Cleaning and replacement. (i) The employer shall provide the protective clothing required in paragraph (g)(1) of this section in a clean and dry condi-

- tion at least weekly, and daily to employees whose exposure levels without regard to a respirator are over 200 $\mu g/m^3$ of lead as an 8-hour TWA.
- (ii) The employer shall provide for the cleaning, laundering, or disposal of protective clothing and equipment required by paragraph (g)(l) of this section.
- (iii) The employer shall repair or replace required protective clothing and equipment as needed to maintain their effectiveness.
- (iv) The employer shall assure that all protective clothing is removed at the completion of a work shift only in change rooms provided for that purpose as prescribed in paragraph (i)(2) of this section.
- (v) The employer shall assure that contaminated protective clothing which is to be cleaned, laundered, or disposed of, is placed in a closed container in the change-room which prevents dispersion of lead outside the container
- (vi) The employer shall inform in writing any person who cleans or launders protective clothing or equipment of the potentially harmful effects of exposure to lead.
- (vii) The employer shall assure that the containers of contaminated protective clothing and equipment required

by paragraph (g)(2)(v) are labelled as follows:

CAUTION: CLOTHING CONTAMINATED WITH LEAD. DO NOT REMOVE DUST BY BLOWING OR SHAKING. DISPOSE OF LEAD CONTAMINATED WASH WATER IN ACCORDANCE WITH APPLICABLE LOCAL, STATE, OR FEDERAL REGULATIONS.

- (viii) The employer shall prohibit the removal of lead from protective clothing or equipment by blowing, shaking, or any other means which disperses lead into the air.
- (h) *Housekeeping*—(1) *Surfaces.* All surfaces shall be maintained as free as practicable of accumulations of lead.
- (2) Cleaning floors. (i) Floors and other surfaces where lead accumulates may not be cleaned by the use of compressed air
- (ii) Shoveling, dry or wet sweeping, and brushing may be used only where vacuuming or other equally effective methods have been tried and found not to be effective.
- (3) Vacuuming. Where vacuuming methods are selected, the vacuums shall be used and emptied in a manner which minimizes the reentry of lead into the workplace.
- (i) Hygiene facilities and practices. (1) The employer shall assure that in areas where employees are exposed to lead above the PEL, without regard to the use of respirators, food or beverage is not present or consumed, tobacco products are not present or used, and cosmetics are not applied, except in change rooms, lunchrooms, and showers required under paragraphs (i)(2) through (i)(4) of this section.
- (2) Change rooms. (i) The employer shall provide clean change rooms for employees who work in areas where their airborne exposure to lead is above the PEL, without regard to the use of respirators.
- (ii) The employer shall assure that change rooms are equipped with separate storage facilities for protective work clothing and equipment and for street clothes which prevent cross-contamination.
- (3) Showers. (i) The employer shall assure that employees who work in areas where their airborne exposure to lead is above the PEL, without regard to the use of respirators, shower at the end of the work shift.

- (ii) The employer shall provide shower facilities in accordance with §1910.141 (d)(3) of this part.
- (iii) The employer shall assure that employees who are required to shower pursuant to paragraph (i)(3)(i) do not leave the workplace wearing any clothing or equipment worn during the work shift.
- (4) Lunchrooms. (i) The employer shall provide lunchroom facilities for employees who work in areas where their airborne exposure to lead is above the PEL, without regard to the use of respirators.
- (ii) The employer shall assure that lunchroom facilities have a temperature controlled, positive pressure, filtered air supply, and are readily accessible to employees.
- (iii) The employer shall assure that employees who work in areas where their airborne exposure to lead is above the PEL without regard to the use of a respirator wash their hands and face prior to eating, drinking, smoking or applying cosmetics.
- (iv) The employer shall assure that employees do not enter lunchroom facilities with protective work clothing or equipment unless surface lead dust has been removed by vacuuming, downdraft booth, or other cleaning method.
- (5) Lavatories. The employer shall provide an adequate number of lavatory facilities which comply with §1910.141(d) (1) and (2) of this part.
- (j) Medical surveillance—(1) General. (i) The employer shall institute a medical surveillance program for all employees who are or may be exposed above the action level for more than 30 days per year.
- (ii) The employer shall assure that all medical examinations and procedures are performed by or under the supervision of a licensed physician.
- (iii) The employer shall provide the required medical surveillance including multiple physician review under paragraph (j)(3)(iii) without cost to employees and at a reasonable time and place.
- (2) Biological monitoring—(i) Blood lead and ZPP level sampling and analysis. The employer shall make available biological monitoring in the form of blood sampling and analysis for lead and zinc protoporphyrin levels to each employee

covered under paragraph (j)(1)(i) of this section on the following schedule:

- (A) At least every 6 months to each employee covered under paragraph (j)(1)(i) of this section;
- (B) At least every two months for each employee whose last blood sampling and analysis indicated a blood lead level at or above 40 μ g/100 g of whole blood. This frequency shall continue until two consecutive blood samples and analyses indicate a blood lead level below 40 μ g/100 g of whole blood; and
- (C) At least monthly during the removal period of each employee removed from exposure to lead due to an elevated blood lead level.
- (ii) Follow-up blood sampling tests. Whenever the results of a blood lead level test indicate that an employee's blood lead level exceeds the numerical criterion for medical removal under paragraph (k)(1)(i)(A) of this section, the employer shall provide a second (follow-up) blood sampling test within two weeks after the employer receives the results of the first blood sampling test.
- (iii) Accuracy of blood lead level sampling and analysis. Blood lead level sampling and analysis provided pursuant to this section shall have an accuracy (to a confidence level of 95 percent) within plus or minus 15 percent or 6 μ g/100ml, whichever is greater, and shall be conducted by a laboratory licensed by the Center for Disease Control, United States Department of Health, Education and Welfare (CDC) or which has received a satisfactory grade in blood lead proficiency testing from CDC in the prior twelve months.
- (iv) Employee notification. Within five working days after the receipt of biological monitoring results, the employer shall notify in writing each employee whose blood lead level exceeds 40 μ g/100 g: (A) of that employee's blood lead level and (B) that the standard requires temporary medical removal with Medical Removal Protection benefits when an employee's blood lead level exceeds the numerical criterion for medical removal under paragraph (k)(1)(i) of this section.
- (3) Medical examinations and consultations—(i) Frequency. The employer shall make available medical examinations

and consultations to each employee covered under paragraph (j)(1)(i) of this section on the following schedule:

- (A) At least annually for each employee for whom a blood sampling test conducted at any time during the preceding 12 months indicated a blood lead level at or above $40 \mu g/100 g$;
- (B) Prior to assignment for each employee being assigned for the first time to an area in which airborne concentrations of lead are at or above the action level:
- (C) As soon as possible, upon notification by an employee either that the employee has developed signs or symptoms commonly associated with lead intoxication, that the employee desires medical advice concerning the effects of current or past exposure to lead on the employee's ability to procreate a healthy child, or that the employee has demonstrated difficulty in breathing during a respirator fitting test or during use; and
- (D) As medically appropriate for each employee either removed from exposure to lead due to a risk of sustaining material impairment to health, or otherwise limited pursuant to a final medical determination.
- (ii) *Content.* Medical examinations made available pursuant to paragraph (j)(3)(i) (A) through (B) of this section shall include the following elements:
- (A) A detailed work history and a medical history, with particular attention to past lead exposure (occupational and non-occupational), personal habits (smoking, hygiene), and past gastrointestinal, hematologic, renal, cardiovascular, reproductive and neurological problems;
- (B) A thorough physical examination, with particular attention to teeth, gums, hematologic, gastrointestinal, renal, cardiovascular, and neurological systems. Pulmonary status should be evaluated if respiratory protection will be used:
 - (C) A blood pressure measurement;
- (D) A blood sample and analysis which determines:
 - (1) Blood lead level;
- (2) Hemoglobin and hematocrit determinations, red cell indices, and examination of peripheral smear morphology;
- (3) Zinc protoporphyrin;

- (4) Blood urea nitrogen; and,
- (5) Serum creatinine;
- (E) A routine urinalysis with microscopic examination; and
- (\dot{F}) Any laboratory or other test which the examining physician deems necessary by sound medical practice.

The content of medical examinations made available pursuant to paragraph (j)(3)(i) (C) through (D) of this section shall be determined by an examining physician and, if requested by an employee, shall include pregnancy testing or laboratory evaluation of male fertility.

- (iii) Multiple physician review mechanism. (A) If the employer selects the initial physician who conducts any medical examination or consultation provided to an employee under this section, the employee may designate a second physician:
- (1) To review any findings, determinations or recommendations of the initial physician; and
- (2) To conduct such examinations, consultations, and laboratory tests as the second physician deems necessary to facilitate this review.
- (B) The employer shall promptly notify an employee of the right to seek a second medical opinion after each occasion that an initial physician conducts a medical examination or consultation pursuant to this section. The employer may condition its participation in, and payment for, the multiple physician review mechanism upon the employee doing the following within fifteen (15) days after receipt of the foregoing notification, or receipt of the initial physician's written opinion, whichever is later:
- (1) The employee informing the employer that he or she intends to seek a second medical opinion, and
- (2) The employee initiating steps to make an appointment with a second physician.
- (C) If the findings, determinations or recommendations of the second physician differ from those of the initial physician, then the employer and the employee shall assure that efforts are made for the two physicians to resolve any disagreement.
- (D) If the two physicians have been unable to quickly resolve their disagreement, then the employer and the

- employee through their respective physicians shall designate a third physician:
- (1) To review any findings, determinations or recommendations of the prior physicians; and
- (2) To conduct such examinations, consultations, laboratory tests and discussions with the prior physicians as the third physician deems necessary to resolve the disagreement of the prior physicians.
- (E) The employer shall act consistent with the findings, determinations and recommendations of the third physician, unless the employer and the employee reach an agreement which is otherwise consistent with the recommendations of at least one of the three physicians.
- (iv) Information provided to examining and consulting physicians. (A) The employer shall provide an initial physician conducting a medical examination or consultation under this section with the following information:
- (1) A copy of this regulation for lead including all Appendices;
- (2) A description of the affected employee's duties as they relate to the employee's exposure;
- (3) The employee's exposure level or anticipated exposure level to lead and to any other toxic substance (if applicable):
- (4) A description of any personal protective equipment used or to be used;
- (5) Prior blood lead determinations; and
- (6) All prior written medical opinions concerning the employee in the employer's possession or control.
- (B) The employer shall provide the foregoing information to a second or third physician conducting a medical examination or consultation under this section upon request either by the second or third physician, or by the employee.
- (v) Written medical opinions. (A) The employer shall obtain and furnish the employee with a copy of a written medical opinion from each examining or consulting physician which contains the following information:
- (1) The physician's opinion as to whether the employee has any detected medical condition which would place

the employee at increased risk of material impairment of the employee's health from exposure to lead;

- (2) Any recommended special protective measures to be provided to the employee, or limitations to be placed upon the employee's exposure to lead;
- (3) Any recommended limitation upon the employee's use of respirators, including a determination of whether the employee can wear a powered air purifying respirator if a physician determines that the employee cannot wear a negative pressure respirator; and
- (4) The results of the blood lead determinations.
- (B) The employer shall instruct each examining and consulting physician to:
- (1) Not reveal either in the written opinion, or in any other means of communication with the employer, findings, including laboratory results, or diagnoses unrelated to an employee's occupational exposure to lead; and
- (2) Advise the employee of any medical condition, occupational or non-occupational, which dictates further medical examination or treatment.
- (vi) Alternate Physician Determination Mechanisms. The employer and an employee or authorized employee representative may agree upon the use of any expeditious alternate physician determination mechanism in lieu of the multiple physician review mechanism provided by this paragraph so long as the alternate mechanism otherwise satisfies the requirements contained in this paragraph.
- (4) Chelation. (i) The employer shall assure that any person whom he retains, employs, supervises or controls does not engage in prophylactic chelation of any employee at any time.
- (ii) If therapeutic or diagnostic chelation is to be performed by any person in paragraph (j)(4)(i), the employer shall assure that it be done under the supervision of a licensed physician in a clinical setting with thorough and appropriate medical monitoring and that the employee is notified in writing prior to its occurrence.
- (k) Medical Removal Protection—(1) Temporary medical removal and return of an employee—(i) Temporary removal due to elevated blood lead levels. (A) The employer shall remove an employee from

work having an exposure to lead at or above the action level on each occasion that a periodic and a follow-up blood sampling test conducted pursuant to this section indicate that the employee's blood lead level is at or above $60~\mu$ g/100 g of whole blood; and

- (B) The employer shall remove an employee from work having an exposure to lead at or above the action level on each occasion that the average of the last three blood sampling tests conducted pursuant to this section (or the average of all blood sampling tests conducted over the previous six (6) months, whichever is longer) indicates that the employee's blood lead level is at or above 50 µ g/100 g of whole blood; provided, however, that an employee need not be removed if the last blood sampling test indicates a blood lead level at or below 40 µ g/100 g of whole blood.
- (ii) Temporary removal due to a final medical determination. (A) The employer shall remove an employee from work having an exposure to lead at or above the action level on each occasion that a final medical determination results in a medical finding, determination, or opinion that the employee has a detected medical condition which places the employee at increased risk of material impairment to health from exposure to lead.
- (B) For the purposes of this section, the phrase "final medical determination" shall mean the outcome of the multiple physician review mechanism or alternate medical determination mechanism used pursuant to the medical surveillance provisions of this section.
- (C) Where a final medical determination results in any recommended special protective measures for an employee, or limitations on an employee's exposure to lead, the employer shall implement and act consistent with the recommendation.
- (iii) Return of the employee to former job status. (A) The employer shall return an employee to his or her former job status:
- (1) For an employee removed due to a blood lead level at or above $60~\mu g/100~g$, or due to an average blood lead level at or above $50~\mu g/100~g$, when two consecutive blood sampling tests indicate that

the employee's blood lead level is at or below 40 μg/100 g of whole blood;

(2) For an employee removed due to a final medical determination, when a subsequent final medical determination results in a medical finding, determination, or opinion that the employee no longer has a detected medical condition which places the employee at increased risk of material impairment to health from exposure to lead.

(B) For the purposes of this section, the requirement that an employer return an employee to his or her former job status is not intended to expand upon or restrict any rights an employee has or would have had, absent temporary medical removal, to a specific job classification or position under the terms of a collective bargaining agreement.

(iv) Removal of other employee special protective measure or limitations. The employer shall remove any limitations placed on an employee or end any special protective measures provided to an employee pursuant to a final medical determination when a subsequent final medical determination indicates that the limitations or special protective measures are no longer necessary.

- (v) Employer options pending a final medical determination. Where the multiple physician review mechanism, or alternate medical determination mechanism used pursuant to the medical surveillance provisions of this section, has not yet resulted in a final medical determination with respect to an employee, the employer shall act as follows:
- (A) Removal. The employer may remove the employee from exposure to lead, provide special protective measures to the employee, or place limitations upon the employee, consistent with the medical findings, determinations, or recommendations of any of the physicians who have reviewed the employee's health status.
- (B) Return. The employer may return the employee to his or her former job status, end any special protective measures provided to the employee, and remove any limitations placed upon the employee, consistent with the medical findings, determinations, or recommendations of any of the physicians who have reviewed the employ-

ee's health status, with two exceptions. If

- (1) the initial removal, special protection, or limitation of the employee resulted from a final medical determination which differed from the findings, determinations, or recommendations of the initial physician or
- (2) The employee has been on removal status for the preceding eighteen months due to an elevated blood lead level, then the employer shall await a final medical determination.
- (2) Medical removal protection benefits—(i) Provision of medical removal protection benefits. The employer shall provide to an employee up to eighteen (18) months of medical removal protection benefits on each occasion that an employee is removed from exposure to lead or otherwise limited pursuant to this section.
- (ii) Definition of medical removal protection benefits. For the purposes of this section, the requirement that an employer provide medical removal protection benefits means that the employer shall maintain the earnings, seniority and other employment rights and benefits of an employee as though the employee had not been removed from normal exposure to lead or otherwise limited.
- (iii) Follow-up medical surveillance during the period of employee removal or limitation. During the period of time that an employee is removed from normal exposure to lead or otherwise limited, the employer may condition the provision of medical removal protection benefits upon the employee's participation in follow-up medical surveillance made available pursuant to this section
- (iv) Workers' compensation claims. If a removed employee files a claim for workers' compensation payments for a lead-related disability, then the employer shall continue to provide medical removal protection benefits pending disposition of the claim. To the extent that an award is made to the employee for earnings lost during the period of removal, the employer's medical removal protection obligation shall be reduced by such amount. The employer shall receive no credit for

workers' compensation payments received by the employee for treatment related expenses.

- (v) Other credits. The employer's obligation to provide medical removal protection benefits to a removed employee shall be reduced to the extent that the employee receives compensation for earnings lost during the period of removal either from a publicly or employer-funded compensation program, or receives income from employment with another employer made possible by virtue of the employee's removal.
- (vi) Employees whose blood lead levels do not adequately decline within 18 months of removal. The employer shall take the following measures with respect to any employee removed from exposure to lead due to an elevated blood lead level whose blood lead level has not declined within the past eighteen (18) months of removal so that the employee has been returned to his or her former job status:
- (A) The employer shall make available to the employee a medical examination pursuant to this section to obtain a final medical determination with respect to the employee;
- (B) The employer shall assure that the final medical determination obtained indicates whether or not the employee may be returned to his or her former job status, and if not, what steps should be taken to protect the employee's health;
- (C) Where the final medical determination has not yet been obtained, or once obtained indicates that the employee may not yet be returned to his or her former job status, the employer shall continue to provide medical removal protection benefits to the employee until either the employee is returned to former job status, or a final medical determination is made that the employee is incapable of ever safely returning to his or her former job status.
- (D) Where the employer acts pursuant to a final medical determination which permits the return of the employee to his or her former job status despite what would otherwise be an unacceptable blood lead level, later questions concerning removing the employee again shall be decided by a final medical determination. The employer

need not automatically remove such an employee pursuant to the blood lead level removal criteria provided by this section.

- (vii) Voluntary Removal or Restriction of An Employee. Where an employer, although not required by this section to do so, removes an employee from exposure to lead or otherwise places limitations on an employee due to the effects of lead exposure on the employee's medical condition, the employer shall provide medical removal protection benefits to the employee equal to that required by paragraph (k)(2)(i) of this section.
- (l) Employee information and training— (1) Training program. (i) Each employer who has a workplace in which there is a potential exposure to airborne lead at any level shall inform employees of the content of Appendices A and B of this regulation.
- (ii) The employer shall institute a training program for and assure the participation of all employees who are subject to exposure to lead at or above the action level or for whom the possibility of skin or eye irritation exists.
- (iii) The employer shall provide initial training by 180 days from the effective date for those employees covered by paragraph (l)(1) (ii) on the standard's effective date and prior to the time of initial job assignment for those employees subsequently covered by this paragraph.
- (iv) The training program shall be repeated at least annually for each employee.
- (v) The employer shall assure that each employee is informed of the following:
- (A) The content of this standard and its appendices;
- (B) The specific nature of the operations which could result in exposure to lead above the action level;
- (C) The purpose, proper selection, fitting, use, and limitations of respirators;
- (D) The purpose and a description of the medical surveillance program, and the medical removal protection program including information concerning the adverse health effects associated with excessive exposure to lead (with

particular attention to the adverse reproductive effects on both males and females);

- (E) The engineering controls and work practices associated with the employee's job assignment;
- (F) The contents of any compliance plan in effect; and
- (G) Instructions to employees that chelating agents should not routinely be used to remove lead from their bodies and should not be used at all except under the direction of a licensed physician;
- (2) Access to information and training materials. (i) The employer shall make readily available to all affected employees a copy of this standard and its appendices.
- (ii) The employer shall provide, upon request, all materials relating to the employee information and training program to the Assistant Secretary and the Director.
- (iii) In addition to the information required by paragraph (l)(l)(v), the employer shall include as part of the training program, and shall distribute to employees, any materials pertaining to the Occupational Safety and Health Act, the regulations issued pursuant to that Act, and this lead standard, which are made available to the employer by the Assistant Secretary.
- (m) Signs—(1) General. (i) The employer may use signs required by other statutes, regulations or ordinances in addition to, or in combination with, signs required by this paragraph.
- (ii) The employer shall assure that no statement appears on or near any sign required by this paragraph which contradicts or detracts from the meaning of the required sign.
- (2) Signs. (i) The employer shall post the following warning signs in each work area where the PEL is exceeded:

WARNING

LEAD WORK AREA

POISON

NO SMOKING OR EATING

(ii) The employer shall assure that signs required by this paragraph are illuminated and cleaned as necessary so that the legend is readily visible.

- (n) Recordkeeping—(1) Exposure monitoring. (i) The employer shall establish and maintain an accurate record of all monitoring required in paragraph (d) of this section.
 - (ii) This record shall include:
- (A) The date(s), number, duration, location and results of each of the samples taken, including a description of the sampling procedure used to determine representative employee exposure where applicable;
- (B) A description of the sampling and analytical methods used and evidence of their accuracy;
- (C) The type of respiratory protective devices worn, if any;
- (D) Name, social security number, and job classification of the employee monitored and of all other employees whose exposure the measurement is intended to represent; and
- (E) The environmental variables that could affect the measurement of employee exposure.
- (iii) The employer shall maintain these monitoring records for at least 40 years or for the duration of employment plus 20 years, whichever is longer.
- (2) Medical surveillance. (i) The employer shall establish and maintain an accurate record for each employee subject to medical surveillance as required by paragraph (j) of this section.
 - (ii) This record shall include:
- (A) The name, social security number, and description of the duties of the employee;
- (B) A copy of the physician's written opinions;
- (C) Results of any airborne exposure monitoring done for that employee and the representative exposure levels supplied to the physician; and
- (D) Any employee medical complaints related to exposure to lead.
- (iii) The employer shall keep, or assure that the examining physician keeps, the following medical records:
- (A) A copy of the medical examination results including medical and work history required under paragraph (j) of this section;
- (B) A description of the laboratory procedures and a copy of any standards or guidelines used to interpret the test results or references to that information:

- (C) A copy of the results of biological monitoring.
- (iv) The employer shall maintain or assure that the physician maintains those medical records for at least 40 years, or for the duration of employment plus 20 years, whichever is longer.
- (3) Medical removals. (i) The employer shall establish and maintain an accurate record for each employee removed from current exposure to lead pursuant to paragraph (k) of this section.
 - (ii) Each record shall include:
- (A) The name and social security number of the employee;
- (B) The date on each occasion that the employee was removed from current exposure to lead as well as the corresponding date on which the employee was returned to his or her former job status;
- (C) A brief explanation of how each removal was or is being accomplished; and
- (D) A statement with respect to each removal indicating whether or not the reason for the removal was an elevated blood lead level.
- (iii) The employer shall maintain each medical removal record for at least the duration of an employee's employment.
- (4) Availability. (i) The employer shall make available upon request all records required to be maintained by paragraph (n) of this section to the Assistant Secretary and the Director for examination and copying.
- (ii) Environmental monitoring, medical removal, and medical records required by this paragraph shall be provided upon request to employees, designated representatives, and the Assistant Secretary in accordance with 29 CFR 1910.20 (a)–(e) and (2)–(i). Medical removal records shall be provided in the same manner as environmental monitoring records.
- (5) Transfer of records. (i) Whenever the employer ceases to do business, the successor employer shall receive and retain all records required to be maintained by paragraph (n) of this section.
- (ii) Whenever the employer ceases to do business and there is no successor employer to receive and retain the records required to be maintained by this section for the prescribed period,

these records shall be transmitted to the Director.

- (iii) At the expiration of the retention period for the records required to be maintained by this section, the employer shall notify the Director at least 3 months prior to the disposal of such records and shall transmit those records to the Director if requested within the period.
- (iv) The employer shall also comply with any additional requirements involving transfer of records set forth in 29 CFR 1910.20(h).
- (o) Observation of monitoring. (1) Employee observation. The employer shall provide affected employees or their designated representatives an opportunity to observe any monitoring of employee exposure to lead conducted pursuant to paragraph (d) of this section.
- (2) Observation procedures. (i) Whenever observation of the monitoring of employee exposure to lead requires entry into an area where the use of respirators, protective clothing or equipment is required, the employer shall provide the observer with and assure the use of such respirators, clothing and such equipment, and shall require the observer to comply with all other applicable safety and health procedures.
- (ii) Without interfering with the monitoring, observers shall be entitled to:
- (A) Receive an explanation of the measurement procedures;
- (B) Observe all steps related to the monitoring of lead performed at the place of exposure; and
- (C) Record the results obtained or receive copies of the results when returned by the laboratory.
- (p) Effective date. This standard shall become effective March 1, 1979.
- (q) Appendices. The information contained in the appendices to this section is not intended by itself, to create any additional obligations not otherwise imposed by this standard nor detract from any existing obligation.
- (r) *Startup dates.* All obligations of this standard commence on the effective date except as follows:
- (1) The initial determination under paragraph (d)(2) shall be made as soon

as possible but no later than 30 days from the effective date.

- (2) Initial monitoring under paragraph (d)(4) shall be completed as soon as possible but no later than 90 days from the effective date.
- (3) Initial biological monitoring and medical examinations under paragraph (j) shall be completed as soon as possible but no later than 180 days from the effective date. Priority for biological monitoring and medical examinations shall be given to employees whom the employer believes to be at greatest risk from continued exposure.
- (4) Initial training and education shall be completed as soon as possible but no later than 180 days from the effective date.
- (5) Hygiene and lunchroom facilities under paragraph (i) shall be in operation as soon as possible but no later than 1 year from the effective year.
- (6)(i) Respiratory protection required by paragraph (f) shall be provided as soon as possible but no later than the following schedule:
- (A) Employees whose 8-hour TWA exposure exceeds 200 $\mu g/m^3-$ on the effective date.
- (B) Employees whose 8-hour TWA exposure exceeds the PEL but is less than 200 $\mu g/m^3-150$ days from the effective date
- (C) Powered, air-purifying respirators provided under (f)(2)(ii)—210 days from the effective date.
- (D) Quantitative fit testing required under (f)(3)(ii)—one year from effective date. Qualitative fit testing is required in the interim.
- (7)(i) Written compliance plans required by paragraph (e)(3) shall be completed and available for inspection and copying as soon as possible but no later than the following schedule:
- (A) Employers for whom compliance with the PEL or interim level is required within 1 year from the effective date—6 months from the effective date.
- (B) Employers in secondary lead smelting and refining and in lead storage battery manufacturing—1 year from the effective date.
- (C) Employers in primary smelting and refining industry—1 year from the effective date for the interim level; 5 years from the effective date for PEL.

- (D) Plans for construction of hygiene facilities, if required—6 months from the effective date.
- (E) All other industries—1 year from the date on which the court lifts the stay on the implementation of paragraph (e)(1) for the particular industry.
- (8) The permissible exposure limit in paragraph (c) shall become effective 150 days from the effective date.

APPENDIX A TO §1910.1025—SUBSTANCE DATA SHEET FOR OCCUPATIONAL EX-POSURE TO LEAD

I. SUBSTANCE IDENTIFICATION

A. Substance: Pure lead (Pb) is a heavy metal at room temperature and pressure and is a basic chemical element. It can combine with various other substances to form numerous lead compounds.

B. Compounds Covered by the Standard: The word "lead" when used in this standard means elemental lead, all inorganic lead compounds and a class of organic lead compounds called lead soaps. This standard does not apply to other organic lead compounds.

C. *Uses*: Exposure to lead occurs in at least 120 different occupations, including primary and secondary lead smelting, lead storage battery manufacturing, lead pigment manufacturing and use, solder manufacturing and use, shipbuilding and ship repairing, automanufacturing and printing

manufacturing, and printing.

D. *Permissible Exposure:* The Permissible Exposure Limit (PEL) set by the standard is 50 micrograms of lead per cubic meter of air (50 ug/m³), averaged over an 8-hour workday.

E. Action Level: The standard establishes an action level of 30 micrograms per cubic meter of air (30 μg/m³), time weighted average, based on an 8-hour work-day. The action level initiates several requirements of the standard, such as exposure monitoring, medical surveillance, and training and education.

II. HEALTH HAZARD DATA

A. Ways in which lead enters your body. When absorbed into your body in certain doses lead is a toxic substance. The object of the lead standard is to prevent absorption of harmful quantities of lead. The standard is intended to protect you not only from the immediate toxic effects of lead, but also from the serious toxic effects that may not become apparent until years of exposure have passed.

Lead can be absorbed into your body by inhalation (breathing) and ingestion (eating). Lead (except for certain organic lead compounds not covered by the standard, such as tetraethyl lead) is not absorbed through your skin. When lead is scattered in the air as a dust, fume or mist it can be inhaled and

absorbed through you lungs and upper respiratory tract. Inhalation of airborne lead is generally the most important source of occupational lead absorption. You can also absorb lead through your digestive system if lead gets into your mouth and is swallowed. If you handle food, cigarettes, chewing tobacco, or make-up which have lead on them or handle them with hands contaminated with lead, this will contribute to ingestion.

A significant portion of the lead that you inhale or ingest gets into your blood stream. Once in your blood stream, lead is circulated throughout your body and stored in various organs and body tissues. Some of this lead is quickly filtered out of your body and excreted, but some remains in the blood and other tissues. As exposure to lead continues, the amount stored in your body will increase if you are absorbing more lead than your body is excreting. Even though you may not be aware of any immediate symptoms of disease, this lead stored in your tissues can be slowly causing irreversible damage, first to individual cells, then to your organs and whole body systems.

B. Effects of overexposure to lead—(1) Short term (acute) overexposure. Lead is a potent, systemic poison that serves no known useful function once absorbed by your body. Taken in large enough doses, lead can kill you in a matter of days. A condition affecting the brain called acute encephalopathy may arise which develops quickly to seizures, coma, and death from cardiorespiratory arrest. A short term dose of lead can lead to acute encephalopathy. Short term occupational exposures of this magnitude are highly unusual, but not impossible. Similar forms of encephalopathy may, however, arise from extended, chronic exposure to lower doses of lead. There is no sharp dividing line between rapidly developing acute effects of lead, and chronic effects which take longer to acquire. Lead adversely affects numerous body systems, and causes forms of health impairment and disease which arise after periods of exposure as short as days or as long as several years.

(2) Long-term (chronic) overexposure. Chronic overexposure to lead may result in severe damage to your blood-forming, nervous, urinary and reproductive systems. Some common symptoms of chronic overexposure include loss of appetite, metallic taste in the mouth, anxiety, constipation, nausea, pallor, excessive tiredness, weakness, insomnia, headache, nervous irritability, muscle and joint pain or soreness, fine tremors, numbness, dizziness, hyperactivity and colic. In lead colic there may be severe abdominal pain.

Damage to the central nervous system in general and the brain (encephalopathy) in particular is one of the most severe forms of lead poisoning. The most severe, often fatal, form of encephalopathy may be preceded by vomiting, a feeling of dullness progressing to drowsiness and stupor, poor memory, rest-lessness, irritability, tremor, and convulsions. It may arise suddenly with the onset of seizures, followed by coma, and death. There is a tendency for muscular weakness to develop at the same time. This weakness may progress to paralysis often observed as a characteristic "wrist drop" or "foot drop" and is a manifestation of a disease to the nervous system called peripheral neuropathy

Chronic overexposure to lead also results in kidney disease with few, if any, symptoms appearing until extensive and most likely permanent kidney damage has occurred. Routine laboratory tests reveal the presence of this kidney disease only after about two-thirds of kidney function is lost. When overt symptoms of urinary dysfunction arise, it is often too late to correct or prevent worsening conditions, and progression to kidney dialysis or death is possible.

Chronic overexposure to lead impairs the reproductive systems of both men and women. Overexposure to lead may result in decreased sex drive, impotence and sterility in men. Lead can alter the structure of sperm cells raising the risk of birth defects. There is evidence of miscarriage and stillbirth in women whose husbands were exposed to lead or who were exposed to lead themselves. Lead exposure also may result in decreased fertility, and abnormal menstrual cycles in women. The course of pregnancy may be adversely affected by exposure to lead since lead crosses the placental barrier and poses risks to developing fetuses. Children born of parents either one of whom were exposed to excess lead levels are more likely to have birth defects, mental retardation, behavioral disorders or die during the first vear of childhood.

Overexposure to lead also disrupts the blood-forming system resulting in decreased hemoglobin (the substance in the blood that carries oxygen to the cells) and ultimately anemia. Anemia is characterized by weakness, pallor and fatigability as a result of decreased oxygen carrying capacity in the blood.

(3) Health protection goals of the standard. Prevention of adverse health effects for most workers from exposure to lead throughout a working lifetime requires that worker blood lead (PbB) levels be maintained at or below forty micrograms per one hundred grams of whole blood (40 μ g/100g). The blood lead levels of workers (both male and female workers) who intend to have children should be maintained below 30 μ g/100g to minimize adverse reproductive health effects to the parents and to the developing fetus.

The measurement of your blood lead level is the most useful indicator of the amount of lead being absorbed by your body. Blood lead levels (PbB) are most often reported in units

of milligrams (mg) or micrograms (μg) of lead (1 mg=1000 μg) per 100 grams (100g), 100 milliters (100 ml) or deciliter (dl) of blood. These three units are essentially the same. Sometime PbB's are expressed in the form of mg% or μg %. This is a shorthand notation for 100g, 100 ml, or dl.

PbB measurements show the amount of lead circulating in your blood stream, but do not give any information about the amount of lead stored in your various tissues. PbB measurements merely show current absorption of lead, not the effect that lead is having on your body or the effects that past lead exposure may have already caused. Past research into lead-related diseases, however, has focused heavily on associations between PbBs and various diseases. As a result, your PbB is an important indicator of the likelihood that you will gradually acquire a lead-related health impairment or disease.

Once your blood lead level climbs above 40 ug/100g, your risk of disease increases. There is a wide variability of individual response to lead, thus it is difficult to say that a particular PbB in a given person will cause a particular effect. Studies have associated fatal encephalopathy with PbBs as low as 150 μg/100g. Other studies have shown other forms of diseases in some workers with PbBs well below 80 μg/100g. Your PbB is a crucial indicator of the risks to your health, but one other factor is also extremely important. This factor is the length of time you have had elevated PbBs. The longer you have an elevated PbB, the greater the risk that large quantities of lead are being gradually stored in your organs and tissues (body burden). The greater your overall body burden, the greater the chances of substantial permanent damage.

The best way to prevent all forms of leadrelated impairments and diseases—both short term and long term- is to maintain your PbB below 40 µg/100g. The provisions of the standard are designed with this end in mind. Your employer has prime responsibility to assure that the provisions of the standard are complied with both by the company and by individual workers. You as a worker, however, also have a responsibility to assist your employer in complying with the standard. You can play a key role in protecting your own health by learning about the lead hazards and their control, learning what the standard requires, following the standard where it governs your own actions, and seeing that your employer complies with provisions governing his actions.

(4) Reporting signs and symptoms of health problems. You should immediately notify your employer if you develop signs or symptoms associated with lead poisoning or if you desire medical advice concerning the effects of current or past exposure to lead on your ability to have a healthy child. You should also notify your employer if you have dif-

ficulty breathing during a respirator fit test or while wearing a respirator. In each of these cases your employer must make available to you appropriate medical examinations or consultations. These must be provided at no cost to you and at a reasonable time and place.

The standard contains a procedure whereby you can obtain a second opinion by a physician of your choice if the employer selected the initial physician.

APPENDIX B TO § 1910.1025—EMPLOYEE STANDARD SUMMARY

This appendix summarizes key provisions of the standard that you as a worker should become familiar with.

I. PERMISSIBLE EXPOSURE LIMIT (PEL)— PARAGRAPH (c)

The standards sets a permissible exposure limit (PEL) of fifty micrograms of lead per cubic meter of air (50 $\mu g/m^3$), averaged over an 8-hour work-day. This is the highest level of lead in air to which you may be permissibly exposed over an 8-hour workday. Since it is an 8-hour average it permits short exposures above the PEL so long as for each 8-hour work day your average exposure does not exceed the PEL.

This standard recognizes that your daily exposure to lead can extend beyond a typical 8-hour workday as the result of overtime or other alterations in your work schedule. To deal with this, the standard contains a formula which reduces your permissible exposure when you are exposed more than 8 hours. For example, if you are exposed to lead for 10 hours a day, the maximum permitted average exposure would be 40 µg/m³.

II. EXPOSURE MONITORING—PARAGRAPH (d)

If lead is present in the workplace where you work in any quantity, your employer is required to make an initial determination of whether the action level is exceeded for any employee. This initial determination must include instrument monitoring of the air for the presence of lead and must cover the exposure of a representative number of employees who are reasonably believed to have the highest exposure levels. If your employer has conducted appropriate air sampling for lead in the past year he may use these results. If there have been any employee complaints of symptoms which may be attributable to exposure to lead or if there is any other information or observations which would indicate employee exposure to lead, this must also be considered as part of the initial determination. This initial determination must have been completed by March 31, 1979. If this initial determination shows that a reasonable possibility exists that any employee may be exposed, without

regard to respirators, over the action level $(30 \ \mu g/m^3)$ your employer must set up an air monitoring program to determine the exposure level of every employee exposed to lead at your workplace.

In carrying out this air monitoring program, your employer is not required to monitor the exposure of every employee, but he must monitor a representative number of employees and job types. Enough sampling must be done to enable each employee's exposure level to be reasonably least one full shift (at least 7 hours) air sample. In addition, these air samples must be taken under conditions which represent each employee's regular, daily exposure to lead. All initial exposure monitoring must have been completed by May 30, 1979.

If you are exposed to lead and air sampling is performed, your employer is required to quickly notify you in writing of air monitoring results which represent your exposure. If the results indicate your exposure exceeds the PEL (without regard to your use of respirators), then your employer must also notify you of this in writing, and provide you with a description of the corrective action that will be taken to reduce your exposure.

Your exposure must be rechecked by monitoring every six months if your exposure is over the action level but below the PEL. Air monitoring must be repeated every 3 months if you are exposed over the PEL. Your employer may discontinue monitoring for you if 2 consecutive measurements, taken at least two weeks apart, are below the action level. However, whenever there is a production, process, control, or personnel change at your workplace which may result in new or additional exposure to lead, or whenever there is any other reason to suspect a change which may result in new or additional exposure to lead, your employer must perform additional monitoring.

III. METHODS OF COMPLIANCE—PARAGRAPH (e)

Your employer is required to assure that no employee is exposed to lead in excess of the PEL. The standard establishes a priority of methods to be used to meet the PEL.

IV. RESPIRATORY PROTECTION—PARAGRAPH (f)

Your employer is required to provide and assure your use of respirators when your exposure to lead is not controlled below the PEL by other means. The employer must pay the cost of the respirator. Whenever you request one, your employer is also required to provide you a respirator even if your air exposure level does not exceed the PEL. You might desire a respirator when, for example, you have received medical advice that your lead absorption should be decreased. Or, you may intend to have children in the near future, and want to reduce the level of lead in

your body to minimize adverse reproductive effects. While respirators are the least satisfactory means of controlling your exposure, they are capable of providing significant protection if properly chosen, fitted, worn, cleaned, maintained, and replaced when they stop providing adequate protection.

Your employer is required to select respirators from the seven types listed in Table II of the Respiratory Protection section of the standard (§1910.1025(f)). Any respirator chosen must be approved by the National Institute for Occupational Safety and Health (NIOSH) under the provisions of 42 CFR part 84. This respirator selection table will enable your employer to choose a type of respirator that will give you a proper amount of protection based on your airborne lead exposure. Your employer may select a type of respirator that provides greater protection than that required by the standard; that is, one recommended for a higher concentration of lead than is present in your workplace. For example, a powered air-purifying respirator (PAPR) is much more protective than a typical negative pressure respirator, and may also be more comfortable to wear. A PAPR has a filter, cartridge, or canister to clean the air, and a power source that continuously blows filtered air into your breathing zone. Your employer might make a PAPR available to you to ease the burden of having to wear a respirator for long periods of time. The standard provides that you can obtain a PAPR upon request.

Your employer must also start a Respiratory Protection Program. This program must include written procedures for the proper selection, use, cleaning, storage, and maintenance of respirators.

Your employer must ensure that your respirator facepiece fits properly. Proper fit of a respirator facepiece is critical to your protection from airborne lead. Obtaining a proper fit on each employee may require your employer to make available several different types of respirator masks. To ensure that your respirator fits properly and that facepiece leakage is minimal, your employer must give you either a qualitative or quantitative fit test as specified in Appendix A of the Respiratory Protection standard located at 29 CFR 1910.134.

You must also receive from your employer proper training in the use of respirators. Your employer is required to teach you how to wear a respirator, to know why it is needed, and to understand its limitations.

The standard provides that if your respirator uses filter elements, you must be given an opportunity to change the filter elements whenever an increase in breathing resistance is detected. You also must be permitted to periodically leave your work area to wash your face and respirator facepiece whenever necessary to prevent skin irritation. If you ever have difficulty in breathing

during a fit test or while using a respirator, your employer must make a medical examination available to you to determine whether you can safely wear a respirator. The result of this examination may be to give you a positive pressure respirator (which reduces breathing resistance) or to provide alternative means of protection.

V. PROTECTIVE WORK CLOTHING AND EQUIPMENT—PARAGRAPH (g)

If you are exposed to lead above the PEL, or if you are exposed to lead compounds such as lead arsenate or lead azide which can cause skin and eye irritation, your employer must provide you with protective work clothing and equipment appropriate for the hazard. If work clothing is provided, it must be provided in a clean and dry condition at least weekly, and daily if your airborne exposure to lead is greater than 200 µg/m3. Appropriate protective work clothing and equipment can include coveralls or similar full-body work clothing, gloves, hats, shoes or disposable shoe coverlets, and face shields or vented goggles. Your employer is required to provide all such equipment at no cost to you. He is responsible for providing repairs and replacement as necessary, and also is responsible for the cleaning, laundering or disposal of protective clothing and equipment. Contaminated work clothing or equipment must be removed in change rooms and not worn home or you will extend your exposure and expose your family since lead from your clothing can accumulate in your house, car, etc. Contaminated clothing which is to be cleaned, laundered or disposed of must be placed in closed containers in the change room. At no time may lead be removed from protective clothing or equipment by any means which disperses lead into the workroom air.

VI. HOUSEKEEPING—PARAGRAPH (h)

Your employer must establish a house-keeping program sufficient to maintain all surfaces as free as practicable of accumulations of lead dust. Vacuuming is the preferred method of meeting this requirement, and the use of compressed air to clean floors and other surfaces is absolutely prohibited. Dry or wet sweeping, shoveling, or brushing may not be used except where vaccuming or other equally effective methods have been tried and do not work. Vacuums must be used and emptied in a manner which minimizes the reentry of lead into the workplace.

VII. HYGIENE FACILITIES AND PRACTICES— PARAGRAPH (i)

The standard requires that change rooms, showers, and filtered air lunchrooms be constructed and made available to workers exposed to lead above the PEL. When the PEL is exceeded the employer must assure that

food and beverage is not present or consumed, tobacco products are not present or used, and cosmetics are not applied, except in these facilities. Change rooms, showers, and lunchrooms, must be used by workers exposed in excess of the PEL. After showering, no clothing or equipment worn during the shift may be worn home, and this includes shoes and underwear. Your own clothing worn during the shift should be carried home and cleaned carefully so that it does not contaminate your home. Lunchrooms may not be entered with protective clothing or equipment unless surface dust has been removed by vacuuming, downdraft booth, or other cleaning method. Finally, workers exposed above the PEL must wash both their hands and faces prior to eating, drinking, smoking or applying cosmetics.

All of the facilities and hygiene practices just discussed are essential to minimize additional sources of lead absorption from inhalation or ingestion of lead that may accumulate on you, your clothes, or your possessions. Strict compliance with these provisions can virtually eliminate several sources of lead exposure which significantly contribute to excessive lead absorption.

VIII. MEDICAL SURVEILLANCE—PARAGRAPH (j)

The medical surveillance program is part of the standard's comprehensive approach to the prevention of lead-related disease. Its purpose is to supplement the main thrust of the standard which is aimed at minimizing airborne concentrations of lead and sources of ingestion. Only medical surveillance can determine if the other provisions of the standard have affectively protected you as an individual. Compliance with the standard's provision will protect most workers from the adverse effects of lead exposure, but may not be satisfactory to protect individual workers (1) who have high body burdens of lead acquired over past years, (2) who have additional uncontrolled sources of non-occupational lead exposure, (3) who exhibit unusual variations in lead absorption rates, or (4) who have specific non-work related medical conditions which could be aggravated by lead exposure (e.g., renal disease, anemia). In addition, control systems may fail, or hygiene and respirator programs may be inadequate. Periodic medical surveillance of individual workers will help detect those failures. Medical surveillance will also be important to protect your reproductive abilityregardless of whether you are a man or woman.

All medical surveillance required by the standard must be performed by or under the supervision of a licensed physician. The employer must provide required medical surveillance without cost to employees and at a reasonable time and place. The standard's medical surveillance program has two parts-

periodic biological monitoring and medical examinations.

Your employer's obligation to offer you medical surveillance is triggered by the results of the air monitoring program. Medical surveillance must be made available to all employees who are exposed in excess of the action level for more than 30 days a year. The initial phase of the medical surveillance program, which includes blood lead level tests and medical examinations, must be completed for all covered employees no later than August 28, 1979. Priority within this first round of medical surveillance must be given to employees whom the employer believes to be at greatest risk from continued exposure (for example, those with the longest prior exposure to lead, or those with the highest current exposure). Thereafter, the employer must periodically make medical surveillance—both biological monitoring and medical examinations-available to all covered employees.

Biological monitoring under the standard consists of blood lead level (PbB) and zinc protoporphyrin tests at least every 6 months after the initial PbB test. A zinc protoporphyrin (ZPP) test is a very useful blood test which measures an effect of lead on your body. Thus biological monitoring under the standard is currently limited to PbB testing. If a worker's PbB exceeds 40 µg/ 100g the monitoring frequency must be increased from every 6 months to at least every 2 months and not reduced until two consecutive PbBs indicate a blood lead level below 40 µg/100g. Each time your PbB is determined to be over 40 µg/100g, your employer must notify you of this in writing within five working days of his receipt of the test results. The employer must also inform you that the standard requires temporary medical removal with economic protection when your PbB exceeds certain criteria. (See Discussion of Medical Removal Protection— Paragraph (k).) During the first year of the standard, this removal criterion is 80 µg/100g. Anytime your PbB exceeds 80 µg/100g your employer must make available to you a prompt follow-up PbB test to ascertain your PbB. If the two tests both exceed 80 µg/100g and you are temporarily removed, then your employer must make successive PbB tests available to you on a monthly basis during the period of your removal.

Medical examinations beyond the initial one must be made available on an annual basis if your blood lead level exceeds 40 μ g/100g at any time during the preceding year. The initial examination will provide information to establish a baseline to which subsequent data can be compared. An initial medical examination must also be made available (prior to assignment) for each employee being assigned for the first time to an area where the airborne concentration of lead equals or exceeds the action level. In ad-

dition, a medical examination or consultation must be made available as soon as possible if you notify your employer that you are experiencing signs or symptoms commonly associated with lead poisoning or that you have difficulty breathing while wearing a respirator or during a respirator fit test. You must also be provided a medical examination or consultation if you notify your employer that you desire medical advice concerning the effects of current or past exposure to lead on your ability to procreate a healthy child.

Finally, appropriate follow-up medical examinations or consultations may also be provided for employees who have been temporarily removed from exposure under the medical removal protection provisions of the standard. (See Part IX, below.)

The standard specifies the minimum content of pre-assignment and annual medical examinations. The content of other types of medical examinations and consultations is left up to the sound discretion of the examining physician. Pre-assignment and annual medical examinations must include (1) a detailed work history and medical history, (2) a thorough physical examination, and (3) a series of laboratory tests designed to check your blood chemistry and your kidney function. In addition, at any time upon your request, a laboratory evaluation of male fertility will be made (microscopic examination of a sperm sample), or a pregnancy test will be given.

The standard does not require that you participate in any of the medical procedures, tests, etc. which your employer is required to make available to you. Medical surveillance can, however, play a very important role in protecting your health. You are strongly encouraged, therefore, to participate in a meaningful fashion. The standard contains a multiple physician review mechanism which would give you a chance to have a physician of your choice directly participate in the medical surveillance program. If you were dissatisfied with an examination by a physician chosen by your employer, you could select a second physician to conduct an independent analysis. The two doctors would attempt to resolve any differences of opinion, and select a third physician to resolve any firm dispute. Generally your employer will choose the physician who conducts medical surveillance under the lead standard-unless you and your employer can agree on the choice of a physician or physicians. Some companies and unions have agreed in advance, for example, to use certain independent medical laboratories or panels of physicians. Any of these arrangements are acceptable so long as required medical surveillance is made available to workers.

The standard requires your employer to provide certain information to a physician to

aid in his or her examination of you. This information includes (1) the standard and its appendices. (2) a description of your duties as they relate to lead exposure, (3) your exposure level, (4) a description of personal protective equipment you wear, (5) prior blood lead level results, and (6) prior written medical opinions concerning you that the employer has. After a medical examination or consultation the physician must prepare a written report which must contain (1) the physician's opinion as to whether you have any medical condition which places you at increased risk of material impairment to health from exposure to lead, (2) any recommended special protective measures to be provided to you, (3) any blood lead level determinations, and (4) any recommended limitation on your use of respirators. This last element must include a determination of whether you can wear a powered air purifying respirator (PAPR) if you are found unable to wear a negative pressure respirator.

The medical surveillance program of the lead standard may at some point in time serve to notify certain workers that they have acquired a disease or other adverse medical condition as a result of occupational lead exposure. If this is true, these workers might have legal rights to compensation from public agencies, their employers, firms that supply hazardous products to their employers, or other persons. Some states have laws, including worker compensation laws, that disallow a worker who learns of a jobrelated health impairment to sue, unless the worker sues within a short period of time after learning of the impairment. (This period of time may be a matter of months or years.) An attorney can be consulted about these possibilities. It should be stressed that OSHA is in no way trying to either encourage or discourage claims or lawsuits. However, since results of the standard's medical surveillance program can significantly affect the legal remedies of a worker who has acquired a job-related disease or impairment, it is proper for OSHA to make you aware of this.

The medical surveillance section of the standard also contains provisions dealing with chelation. Chelation is the use of certain drugs (administered in pill form or injected into the body) to reduce the amount of lead absorbed in body tissues. Experience accumulated by the medical and scientific communities has largely confirmed the effectiveness of this type of therapy for the treatment of very severe lead poisoning. On the other hand, it has also been established that there can be a long list of extremely harmful side effects associated with the use of chelating agents. The medical community has balanced the advantages and disadvantages resulting from the use of chelating agents in various circumstances and has established when the use of these agents is acceptable. The standard includes these accepted limitations due to a history of abuse of chelation therapy by some lead companies. The most widely used chelating agents are calcium disodium EDTA, (Ca Na₂ EDTA), Calcium Disodium Versenate (Versenate), and d-penicillamine (pencillamine or Cupramine).

The standard prohibits "prophylactic chelation" of any employee by any person the employer retains, supervises or controls. 'Prophylactic chelation' is the routine use of chelating or similarly acting drugs to prevent elevated blood levels in workers who are occupationally exposed to lead, or the use of these drugs to routinely lower blood lead levels to predesignated concentrations believed to be 'safe'. It should be emphasized that where an employer takes a worker who has no symptoms of lead poisoning and has chelation carried out by a physician (either inside or outside of a hospital) solely to reduce the worker's blood lead level, that will generally be considered prophylactic chelation. The use of a hospital and a physician does not mean that prophylactic chelation is not being performed. Routine chelation to prevent increased or reduce current blood lead levels is unacceptable whatever the setting.

The standard allows the use of "therapeutic" or "diagnostic" chelation if administered under the supervision of a licensed physician in a clinical setting with thorough and appropriate medical monitoring. Therapeutic chelation responds to severe lead poisoning where there are marked symptoms. Diagnostic chelation involved giving a patient a dose of the drug then collecting all urine excreted for some period of time as an aid to the diagnosis of lead poisoning.

In cases where the examining physician determines that chelation is appropriate, you must be notified in writing of this fact before such treatment. This will inform you of a potentially harmful treatment, and allow you to obtain a second opinion.

IX. MEDICAL REMOVAL PROTECTION— PARAGRAPH (k)

Excessive lead absorption subjects you to increased risk of disease. Medical removal protection (MRP) is a means of protecting you when, for whatever reasons, other methods, such as engineering controls, work practices, and respirators, have failed to provide the protection you need. MRP involves the temproary removal of a worker from his or her regular job to a place of significantly lower exposure without any loss of earnings, seniority, or other employment rights or benefits. The purpose of this program is to cease further lead absorption and allow your body to naturally excrete lead which has previously been absorbed. Temporary medical removal can result from an elevated blood lead level, or a medical opinion. Up to 18 months of protection is provided as a result

of either form of removal. The vast majority of removed workers, however, will return to their former jobs long before this eighteen month period expires. The standard contains special provisions to deal with the extraordinary but possible case where a longterm worker's blood lead level does not adequately decline during eighteen months of removal.

During the first year of the standard, if your blood lead level is $80~\mu g/100g$ or above you must be removed from any exposure where your air lead level without a respirator would be $100~\mu g/m^3 \text{or}$ above. If you are removed from your normal job you may not be returned until your blood lead level declines to at least $60~\mu g/100g$. These criteria for removal and return will change according to the following schedule:

	Removal blood lead (μg/100 g)	Air lead (μg/m³)	Return blood lead (μg/100 g)
After Mar. 1, 1980	60 and above		At or below 40.

You may also be removed from exposure even if your blood lead levels are below these criteria if a final medical determination indicates that you temporarily need reduced lead exposure for medical reasons. If the physician who is implementing your employers medical program makes a final written opinion recommending your removal or other special protective measures, your employer must implement the physician's recommendation. If you are removed in this manner, you may only be returned when the doctor indicates that it is safe for you to do so.

The standard does not give specific instructions dealing with what an employer must do with a removed worker. Your job assignment upon removal is a matter for you, your employer and your union (if any) to work out consistent with existing procedures for job assignments. Each removal must be accomplished in a manner consistent with existing collective bargaining relationships. Your employer is given broad discretion to implement temporary removals so long as no attempt is made to override existing agreements. Similarly, a removed worker is provided no right to veto an employer's choice which satisfies the standard.

In most cases, employers will likely transfer removed employees to other jobs with sufficiently low lead exposure. Alternatively, a worker's hours may be reduced so that the time weighted average exposure is reduced, or he or she may be temporarily laid off if no other alternative is feasible.

In all of these situation, MRP benefits must be provided during the period of removal—i.e., you continue to receive the same earnings, seniority, and other rights and benefits you would have had if you had not been removed. Earnings includes more than just your base wage; it includes overtime, shift differentials, incentives, and other compensation you would have earned if you had not been removed. During the period of removal you must also be provided with

appropriate follow-up medical surveillance. If you were removed because your blood lead level was too high, you must be provided with a monthly blood test. If a medical opinion caused your removal, you must be provided medical tests or examinations that the doctor believes to be appropriate. If you do not participate in this follow up medical surveillance, you may lose your eligibility for MRP benefits.

When you are medically eligible to return to your former job, your employer must return you to your "former job status." This means that you are entitled to the position, wages, benefits, etc., you would have had if you had not been removed. If you would still be in your old job if no removal had occurred that is where you go back. If not, you are returned consistent with whatever job assignment discretion your employer would have had if no removal had occurred. MRP only seeks to maintain your rights, not expand them or diminish them.

If you are removed under MRP and you are also eligible for worker compensation or other compensation for lost wages, your employer's MRP benefits obligation is reduced by the amount that you *actually* receive from these other sources. This is also true if you obtain other employment during the time you are laid off with MRP benefits.

The standard also covers situations where an employer *voluntarily* removes a worker from exposure to lead due to the effects of lead on the employee's medical condition, even though the standard does not require removal. In these situations MRP benefits must still be provided as though the standard required removal. Finally, it is important to note that in all cases where removal is required, respirators cannot be used as a substitute. Respirators may be used before removal becomes necessary, but not as an alternative to a transfer to a low exposure job, or to a lay-off with MRP benefits.

X. EMPLOYEE INFORMATION AND TRAINING— PARAGRAPH (1)

Your employer is required to provide an information and training program for all employees exposed to lead above the action level or who may suffer skin or eye irritation from lead. This program must inform these employees of the specific hazards associated with their work environment, protective measures which can be taken, the danger of lead to their bodies (including their reproductive systems), and their rights under the standard. In addition your employer must make readily available to all employees, including those exposed below the action level, a copy of the standard and its appendices and must distribute to all employees any materials provided to the employer by the Occupational Safety and Health Administration (OSHA).

Your employer is required to complete this training program for all employees by August 28, 1979. After this date, all new employees must be trained prior to initial assignment to areas where there is a possibility of exposure over the action level.

This training program must also be provided at least annually thereafter.

XI. SIGNS—PARAGRAPH (m)

The standard requires that the following warning sign be posted in work areas where the exposure to lead exceeds the PEL:

WARNING

LEAD WORK AREA

NO SMOKING OR EATING

XII. RECORDKEEPING—PARAGRAPH (n)

Your employer is required to keep all records of exposure monitoring for airborne lead. These records must include the name and job classification of employees measured, details of the sampling and analytic techniques, the results of this sampling, and the type of respiratory protection being worn by the person sampled. Your employer is also required to keep all records of biological monitoring and medical examination results. These must include the names of the employees, the physician's written opinion, and a copy of the results of the examination. All of the above kinds of records must be kept for 40 years, or for at least 20 years after your termination of employment, whichever is longer.

Recordkeeping is also required if you are temporarily removed from your job under the medical removal protection program. This record must include your name and social security number, the date of your removal and return, how the removal was or is being accomplished, and whether or not the reason for the removal was an elevated blood lead level. Your employer is required to keep

each medical removal record only for as long as the duration of an employee's employment

The standard requires that if you request to see or copy environmental monitoring, blood lead level monitoring, or medical removal records, they must be made available to you or to a representative that you authorize. Your union also has access to these records. Medical records other than PbB's must also be provided upon request to you, to your physician or to any other person whom you may specifically designate. Your union does not have access to your personal medical records unless you authorize their access.

XIII. OBSERVATIONS OF MONITORING— PARAGRAPH (o)

When air monitoring for lead is performed at your workplace as required by this standard, your employer must allow you or someone you designate to act as an observer of the monitoring. Observers are entitled to an explanation of the measurement procedure, and to record the results obtained. Since results will not normally be available at the time of the monitoring, observers are entitled to record or receive the results of the monitoring when returned by the laboratory. Your employer is required to provide the observer with any personal protective devices required to be worn by employees working in the area that is being monitored. The employer must require the observer to wear all such equipment and to comply with all other applicable safety and health procedures.

XIV. EFFECTIVE DATE—PARAGRAPH (p)

The standard's effective data is March 1, 1979, and employer obligations under the standard begin to come into effect as of that date.

XV. FOR ADDITIONAL INFORMATION

A. Copies of the Standard and explanatory material may be obtained by writing or calling the OSHA Docket Office, U.S. Department of Labor, room N2634, 200 Constitution Avenue, N.W., Washington, DC 20210. Telephone: (202) 219–7894.

- 1. The standard and summary of the statement of reasons (preamble), FEDERAL REGISTER, Volume 43, pp. 52952-53014, November 14, 1978.
- 2. The full statement of reasons (preamble) FEDERAL REGISTER, vol. 43, pp. 54354-54509, November 21, 1978.
- 3. Partial Administrative Stay and Corrections to the standard, (44 FR 5446-5448) January 26, 1979.
- 4. Notice of the Partial Judicial Stay (44 FR 14554-14555) March 13, 1979.
- 5. Corrections to the preamble, FEDERAL REGISTER, vol. 44, pp. 20680-20681, April 6, 1979.

- 6. Additional correction to the preamble concerning the construction industry, FED-ERAL REGISTER, vol. 44, p. 50338, August 28, 1979
- 7. Appendices to the standard (Appendices A, B, C), Federal Register, Vol. 44, pp. 60980–60995, October 23, 1979.
- 8. Corrections to appendices, Federal Register, Vol. 44, 68828, November 30, 1979.
- 9. Revision to the standard and an additional appendix (Appendix D), FEDERAL REGISTER, Vol. 47, pp. 51117-51119, November 12, 1982
- 10. Notice of reopening of lead rulemaking for nine remand industry sectors, FEDERAL REGISTER, vol. 53, pp. 11511-11513, April 7, 1988.
- 11. Statement of reasons, FEDERAL REGISTER, vol. 54, pp. 29142–29275, July 11, 1989.
- 12. Statement of reasons, FEDERAL REGISTER, vol. 55, pp. 3146-3167, January 30, 1990.
- 13. Correction to appendix B, FEDERAL REGISTER, vol. 55, pp. 4998–4999, February 13, 1991.
- 14. Correction to appendices, FEDERAL REGISTER, vol. 56, p. 24686, May 31, 1991.
- B. Additional information about the standard, its enforcement, and your employer's compliance can be obtained from the nearest OSHA Area Office listed in your telephone directory under United States Government/Department of Labor.

APPENDIX C TO § 1910.1025—MEDICAL SURVEILLANCE GUIDELINES

INTRODUCTION

The primary purpose of the Occupational Safety and Health Act of 1970 is to assure, so far as possible, safe and healthful working conditions for every working man and woman. The occupational health standard for inorganic lead¹ was promulgated to protect workers exposed to inorganic lead including metallic lead, all inorganic lead compounds and organic lead soaps.

Under this final standard in effect as of March 1, 1979, occupational exposure to inorganic lead is to be limited to 50 µg/m³ (micrograms per cubic meter) based on an 8 hour time-weighted average (TWA). This level of exposure eventually must be

achieved through a combination of engineering, work practice and other administrative controls. Periods of time ranging from 1 to 10 years are provided for different industries to implement these controls. The schedule which is based on individual industry considerations is given in Table 1. Until these controls are in place, respirators must be used to meet the $50~\mu g/m^3$ exposure limit.

The standard also provides for a program of biological monitoring and medical surveil-lance for all employees exposed to levels of inorganic lead above the action level of 30 μ g/m³ (TWA) for more than 30 days per year.

The purpose of this document is to outline the medical surveillance provisions of the standard for inorganic lead, and to provide further information to the physician regarding the examination and evaluation of workers exposed to inorganic lead.

Section 1 provides a detailed description of the monitoring procedure including the required frequency of blood testing for exposed workers, provisions for medical removal protection (MRP), the recommended right of the employee to a second medical opinion, and notification and recordkeeping requirements of the employer. A discussion of the requirements for respirator use and respirator monitoring and OSHA's position on prophylactic chelation therapy are also included in this section.

Section 2 discusses the toxic effects and clinical manifestations of lead poisoning and effects of lead intoxication on enzymatic pathways in heme synthesis. The adverse effects on both male and female reproductive capacity and on the fetus are also discussed.

Section 3 outlines the recommended medical evaluation of the worker exposed to inorganic lead including details of the medical history, physical examination, and recommended laboratory tests, which are based on the toxic effects of lead as discussed in Section 2.

Section 4 provides detailed information concerning the laboratory tests available for the monitoring of exposed workers. Included also is a discussion of the relative value of each test and the limitations and precautions which are necessary in the interpretation of the laboratory results.

TABLE 1

Permissible airborne lead levels by industry (μg/m³) ¹		Effective date					
		Mar. 1, 1980	Mar. 1, 1981	Mar. 1, 1982	Mar. 1, 1984	Mar. 1, 1989 (final)	
Primary lead production	200	200	200	100	100	50	
2. Secondary lead production	200	200	200	100	50	50	
Lead-acid battery manufacturing	200	200	100	100	50	50	
4. Nonferrous foundries	200	100	100	100	50	50	

¹The term inorganic lead used throughout the medical surveillance appendices is meant

to be synonymous with the definition of lead set forth in the standard.

TABLE 1—Continued

Permissible airborne lead levels by industry (μg/m³) ¹		Effective date					
		Mar. 1, 1980	Mar. 1, 1981	Mar. 1, 1982	Mar. 1, 1984	Mar. 1, 1989 (final)	
Lead pigment manufacturing All other industries	200 200	200 50	200 50	100 50	50 50	50 50	

 $^{^1}$ Airborne levels to be achieved without reliance or respirator protection through a combination of engineering, work practice and other administrative controls. While these controls are being implemented respirators must be used to meet the 50 $\mu g/m^3$ exposure limit.

I. MEDICAL SURVEILLANCE AND MONITORING RE-QUIREMENTS FOR WORKERS EXPOSED TO INOR-GANIC LEAD

Under the occupational health standard for inorganic lead, a program of biological monitoring and medical surveillance is to be made available to all employees exposed to lead above the action level of 30 $\mu g/m^3$ TWA for more than 30 days each year. This program consists of periodic blood sampling and medical evaluation to be performed on a schedule which is defined by previous laboratory results, worker complaints or concerns, and the clinical assessment of the examining physician.

Under this program, the blood lead level of all employees who are exposed to lead above the action level of 30 μg/m³ is to be determined at least every six months. The frequency is increased to every two months for employees whose last blood lead level was between 40 μg/100 g whole blood and the level requiring employee medical removal to be discussed below. For employees who are removed from exposure to lead due to an elevated blood lead, a new blood lead level must be measured monthly. A zinc protoporphyrin (ZPP) is required on each occasion that a blood lead level measurement is made.

An annual medical examination and consultation performed under the guidelines discussed in Section 3 is to be made available to each employee for whom a blood test conducted at any time during the preceding 12 months indicated a blood lead level at or above 40 μ g/100 g. Also, an examination is to

be given to all employees prior to their assignment to an area in which airborne lead concentrations reach or exceed the action level. In addition, a medical examination must be provided as soon as possible after notification by an employee that the employee has developed signs or symptoms commonly associated with lead intoxication, that the employee desires medical advice regarding lead exposure and the ability to procreate a healthy child, or that the employee has demonstrated difficulty in breathing during a respirator fitting test or during respirator use. An examination is also to be made available to each employee removed from exposure to lead due to a risk of sustaining material impairment to health, or otherwise limited or specially protected pursuant to medical recommendations.

Results of biological monitoring or the recommendations of an examining physician may necessitate removal of an employee from further lead exposure pursuant to the standard's medical removal protection (MRP) program. The object of the MRP program is to provide temporary medical removal to workers either with substantially elevated blood lead levels or otherwise at risk of sustaining material health impairment from continued substantial exposure to lead. The following guidelines which are summarized in Table 2 were created under the standard for the temporary removal of an exposed employee and his or her subsequent return to work in an exposure area.

TABLE 2

	Effective date				
	Mar. 1, 1979	Mar. 1, 1980	Mar. 1, 1981	Mar. 1, 1982	Mar. 1, 1983 (final)
Blood lead level requiring employee medical removal. (Level must be confirmed with second follow-up blood lead level within two weeks of first report.).	≥80 µg/100 g	≥70µg/100 g	≥60 µg/100 g	≥60 µg/100 g	≥60μg/100 g or average of last three blood samples or all blood samples over previous 6 months (whichever is over a longer time period) is 50 μg/100 g or greater unless last blood sample is 40 μg/100 g or less.

TABLE 2—Continued

TABLE 2 GOTTINGG						
	Effective date					
	Mar. 1, 1979	Mar. 1, 1980	Mar. 1, 1981	Mar. 1, 1982	Mar. 1, 1983 (final)	
3. Frequency which employees exposed to action level of lead (30 µg/m³ TWA) must have blood lead level checked (ZPP is also required in each occasion that a blood lead is obtained.):	France C	France C	France C	Fuery C	Fuery C months	
 Last blood lead level less than 40 μg/100 g. 	Every 6 months	Every 6 months	Every 6 months	Every 6 months	Every 6 months.	
2. Last blood lead level be- tween 40 µg/100 g and level requiring medical removal (see A above).	Every 2 months	Every 2 months	Every 2 months	Every 2 months	Every 2 months.	
Employees removed from exposure to lead because of an elevated blood lead level.	Every 1 month	Every 1 month	Every 1 month	Every 1 month	Every 1 month.	
Permissible airborne exposure limit for workers removed from work due to an elevated blood lead level (without regard to res- pirator protection).	100 μg/m³ 8 hr TWA	50 μg/m³ 8 hr TWA	30 μg/m³ 8 hr TWA	30 μg/m³ 8 hr TWA	30 μg/m ³ 8 hr TWA.	
D. Blood lead level confirmed with a second blood analysis, at which employee may return to work. Permissible exposure without regard to respirator protection is listed by industry in Table I.	-60 μg/100 g	-50 μg/100 g	-40 μg/100 g	-40 μg/100 g	-40 μg/100 g.	

Note: When medical opinion indicates that an employee is at risk of material impairment from exposure to lead, the physician can remove an employee from exposures exceeding the action level (or less) or recommend special protective measures as deemed appropriate and necessary. Medical monitoring during the medical removal period can be more stringent than noted in the table above if the physician so specifies. Return to work or removal of limitations and special protections is permitted when the physician indicates that the worker is no longer at risk of material impairment.

Under the standard's ultimate worker removal criteria, a worker is to be removed from any work having any eight hour TWA exposure to lead of 30 $\mu\text{g/m}^3$ or more whenever either of the following circumstances apply: (1) a blood lead level of $60 \mu g/100 g$ or greater is obtained and confirmed by a second follow-up blood lead level performed within two weeks after the employer receives the results of the first blood sampling test, or (2) the average of the previous three blood lead determinations or the average of all blood lead determinations conducted during the previous six months, whichever encompasses the longest time period, equals or exceeds 50 μ g/100 g, unless the last blood sample indicates a blood lead level at or below $40 \mu g/100 g$ in which case the employee need not be removed. Medical removal is to continue until two consecutive blood lead levels are 40 μ g/100 g or less.

During the first two years that the ultimate removal criteria are being phased in, the return criteria have been set to assure that a worker's blood lead level has substantially declined during the period of removal. From March 1, 1979 to March 1, 1980, the blood lead level requiring employee medical removal is $80~\mu$ g/100 g. Workers found to have a confirmed blood lead at this level or greater need only be removed from work

having a daily 8 hour TWA exposure to lead at or above 100 $\mu g/m^3$. Workers so removed are to be returned to work when their blood lead levels are at or below 60 μ g/100 g of whole blood. From March 1, 1980 to March 1, 1981, the blood lead level requiring medical removal is 70 μ g/100 g. During this period workers need only be removed from jobs having a daily 8 hour TWA exposure to lead at or above 50 $\mu g/m^3$ and are to be returned to work when a level of 50 μ g/100 g is achieved. Beginning March 1, 1981, return depends on a worker's blood lead level declining to 40 μ g/100 g of whole blood.

As part of the standard, the employer is required to notify in writing each employee whose blood lead level exceeds 40 μ g/100 g. In addition each such employee is to be informed that the standard requires medical removal with MRP benefits, discussed below, when an employee's blood lead level exceeds the above defined limits.

In addition to the above blood lead level criteria, temporary worker removal may also take place as a result of medical determinations and recommendations. Written medical opinions must be prepared after each examination pursuant to the standard. If the examining physician includes a medical finding, determination or opinion that the employee has a medical condition which

places the employee at increased risk of material health impairment from exposure to lead, then the employee must be removed from exposure to lead at or above the action level. Alternatively, if the examining physician recommends special protective measures for an employee (e.g., use of a powered air purifying respirator) or recommends limitations on an employee's exposure to lead, then the employer must implement these recommendations. Recommendations may be more stringent than the specific provisions of the standard. The examining physician, therefore, is given broad flexibility to tailor special protective procedures to the needs of individual employees. This flexibility extends to the evaluation and management of pregnant workers and male and female workers who are planning to raise children. Based on the history, physical examination, and laboratory studies, the physician might recommend special protective measures or medical removal for an employee who is pregnant or who is planning to conceive a child when, in the physician's judgment, continued exposure to lead at the current job would pose a significant risk. The return of the employee to his or her former job status, or the removal of special protections or limita-tions, depends upon the examining physician determining that the employee is no longer at increased risk of material impairment or that special measures are no longer needed.

During the period of any form of special protection or removal, the employer must maintain the worker's earnings, seniority, and other employment rights and benefits (as though the worker had not been removed) for a period of up to 18 months. This economic protection will maximize meaningful worker participation in the medical surveillance program, and is appropriate as part of the employer's overall obligation to provide a safe and healthful workplace. The provisions of MRP benefits during the employee's removal period may, however, be conditioned upon participation in medical surveillance.

On rare occasions, an employee's blood lead level may not acceptably decline within 18 months of removal. This situation will arise only in unusual circumstances, thus the standard relies on an individual medical examination to determine how to protect such an employee. This medical determination is to be based on both laboratory values, including lead levels, zinc protoporphyrin levels, blood counts, and other tests felt to be warranted, as well as the physician's judgment that any symptoms or findings on physical examination are a result of lead toxicity. The medical determination may be that the employee is incapable of ever safely returning to his or her former job status. The medical determination may provide additional removal time past 18 months for some employees or specify special protective measures to be implemented.

The lead standard provides for a multiple physician review in cases where the employee wishes a second opinion concerning potential lead poisoning or toxicity. If an employee wishes a second opinion, he or she can make an appointment with a physician of his or her choice. This second physician will review the findings, recommendations or determinations of the first physician and conduct any examinations, consultations or tests deemed necessary in an attempt to make a final medical determination. If the first and second physicians do not agree in their assessment they must try to resolve their differences. If they cannot reach an agreement then they must designate a third physician to resolve the dispute.

The employer must provide examining and consulting physicians with the following specific information: a copy of the lead regulations and all appendices, a description of the employee's duties as related to exposure, the exposure level to lead and any other toxic substances (if applicable), a description of personal protective equipment used, blood lead levels, and all prior written medical opinions regarding the employee in the employer's possession or control. The employer must also obtain from the physician and provide the employee with a written medical opinion containing blood lead levels, the physicians's opinion as to whether the employee is at risk of material impairment to health, any recommended protective measures for the employee if further exposure is permitted, as well as any recommended limitations upon an employee's use pirators.

Employers must instruct each physician not to reveal to the employer in writing or in any other way his or her findings, laboratory results, or diagnoses which are felt to be unrelated to occupational lead exposure. They must also instruct each physician to advise the employee of any occupationally or non-occupationally related medical condition requiring further treatment or evaluation.

The standard provides for the use of respirators where engineering and other primary controls have not been fully implemented. However, the use of respirator protection shall not be used in lieu of temporary medical removal due to elevated blood lead levels or findings that an employee is at risk of material health impairment. This is based on the numerous inadequacies of respirators including skin rash where the facepiece makes contact with the skin, unacceptable stress to breathing in some workers with underlying cardiopulmonary impairment, difficulty in providing adequate fit, the tendency for respirators to create additional hazards by interfering with vision, hearing, and mobility, and the difficulties of assuring the maximum effectiveness of a complicated work practice program involving respirators.

Respirators do, however, serve a useful function where engineering and work practice controls are inadequate by providing supplementary, interim, or short-term protection, provided they are properly selected for the environment in which the employee will be working, properly fitted to the employee, maintained and cleaned periodically, and worn by the employee when required.

In its final standard on occupational exposure to inorganic lead, OSHA has prohibited prophylactic chelation. Diagnostic therapeutic chelation are permitted only under the supervision of a licensed physician with appropriate medical monitoring in an acceptable clinical setting. The decision to initiate chelation therapy must be made on an individual basis and take into account the severity of symptoms felt to be a result of lead toxicity along with blood lead levels, ZPP levels, and other laboratory tests as appropriate. EDTA and penicillamine which are the primary chelating agents used in the therapy of occupational lead poisoning have significant potential side effects and their use must be justified on the basis of expected benefits to the worker. Unless frank and severe symptoms are present, therapeutic chelation is not recommended given the opportunity to remove a worker from exposure and allow the body to naturally excrete accumulated lead. As a diagnostic aid, the chelation mobilization test using CA-EDTA has limited applicability. According to some investigators, the test can differentiate between lead-induced and other nephropathies. The test may also provide an estimation of the mobile fraction of the total body lead

Employers are required to assure that accurate records are maintained on exposure monitoring, medical surveillance, and medical removal for each employee. Exposure monitoring and medical surveillance records must be kept for 40 years or the duration of employment plus 20 years, whichever is longer, while medical removal records must be maintained for the duration of employment. All records required under the standard must be made available upon request to the Assistant Secretary of Labor for Occupational Safety and Health and the Director of the National Institute for Occupational Safety and Health. Employers must also make environmental and biological monitoring and medical removal records available to affected employees and to former employees or their authorized employee representatives. Employees or their specifically designated representatives have access to their entire medical surveillance records.

In addition, the standard requires that the employer inform all workers exposed to lead at or above the action level of the provisions of the standard and all its appendices, the purpose and description of medical surveillance and provisions for medical removal

protection if temporary removal is required. An understanding of the potential health effects of lead exposure by all exposed employees along with full understanding of their rights under the lead standard is essential for an effective monitoring program.

II. ADVERSE HEALTH EFFECTS OF INORGANIC LEAD

Although the toxicity of lead has been known for 2,000 years, the knowledge of the complex relationship between lead exposure and human response is still being refined. Significant research into the toxic properties of lead continues throughout the world, and it should be anticipated that our understanding of thresholds of effects and margins of safety will be improved in future years. The provisions of the lead standard are founded on two prime medical judgments: first, the prevention of adverse health effects from exposure to lead throughout a working lifetime requires that worker blood lead levels be maintained at or below 40 μ g/ 100 g and second, the blood lead levels of workers, male or female, who intend to parent in the near future should be maintained below 30 μ g/100 g to minimize adverse reproductive health effects to the parents and developing fetus. The adverse effects of lead on reproduction are being actively researched and OSHA encourages the physician to remain abreast of recent developments in the area to best advise pregnant workers or workers planning to conceive children.

The spectrum of health effects caused by lead exposure can be subdivided into five developmental stages: normal, physiological of uncertain significance. pathophysiological changes, overt symptoms (morbidity), and mortality. Within this process there are no sharp distinctions, but rather a continuum of effects. Boundaries between categories overlap due to the wide variation of individual responses and exposures in the working population. OSHA's development of the lead standard focused on pathophysiological changes as well as later stages of disease.

1. Heme Synthesis Inhibition. The earliest demonstrated effect of lead involves its ability to inhibit at least two enzymes of the heme synthesis pathway at very low blood levels. Inhibition of delta aminolevulinic acid dehydrase (ALA-D) which catalyzes the conversion of delta-aminolevulinic acid (ALA) to protoporphyrin is observed at a blood lead level below 20 μ g/100 g whole blood. At a blood lead level of 40 ug/100 g, more than 20% of the population would have 70% inhibition of ALA-D. There is an exponential increase in ALA excretion at blood lead levels greater than 40 μ g/100 g.

Another enzyme, ferrochelatase, is also inhibited at low blood lead levels. Inhibition of ferrochelatase leads to increased free erythrocyte protoporphyrin (FEP) in the blood

which can then bind to zinc to yield zinc protoporphyrin. At a blood lead level of 50 μ g/100 g or greater, nearly 100% of the population will have an increase in FEP. There is also an exponential relationship between blood lead levels greater than 40 μ g/100 g and the associated ZPP level, which has led to the development of the ZPP screening test for lead exposure.

While the significance of these effects is subject to debate, it is OSHA's position that these enzyme disturbances are early stages of a disease process which may eventually result in the clinical symptoms of lead poisoning. Whether or not the effects do progress to the later stages of clinical disease, disruption of these enzyme processes over a working lifetime is considered to be a material impairment of health.

One of the eventual results of lead-induced inhibition of enzymes in the heme synthesis pathway is anemia which can be asymptomatic if mild but associated with a wide array of symptoms including dizziness, fatigue, and tachycardia when more severe. Studies have indicated that lead levels as low as 50 μ g/100 g can be associated with a definite decreased hemoglobin, although most cases of lead-induced anemia, as well as shortened red-cell survival times, occur at lead levels exceeding 80 μ g/100 g. Inhibited hemoglobin synthesis is more common in chronic cases whereas shortened erythrocyte life span is more common in acute cases.

In lead-induced anemias, there is usually a reticulocytosis along with the presence of basophilic stippling, and ringed sideroblasts, although none of the above are pathognomonic for lead-induced anemia.

2. Neurological Effects. Inorganic lead has been found to have toxic effects on both the central and peripheral nervous systems. The earliest stages of lead-induced central nervous system effects first manifest themselves in the form of behavioral disturbances and central nervous system symptoms including irritability, restlessness, insomnia and other sleep disturbances, fatigue, vertigo, headache, poor memory, tremor, depression, and apathy. With more severe exposure, symptoms can progress to drowsiness, stupor, hallucinations, delerium, convulsions and coma.

The most severe and acute form of lead poisoning which usually follows ingestion or inhalation of large amounts of lead is acute encephalopathy which may arise precipitously with the onset of intractable seizures, coma, cardiorespiratory arrest, and death within 48 hours.

While there is disagreement about what exposure levels are needed to produce the earliest symptoms, most experts agree that symptoms definitely can occur at blood lead levels of 60 μ g/100 g whole blood and therefore recommend a 40 μ g/100 g maximum. The central nervous system effects frequently are not reversible following discontinued expo-

sure or chelation therapy and when improvement does occur, it is almost always only partial.

The peripheral neuropathy resulting from lead exposure characteristically involves only motor function with minimal sensory damage and has a marked predilection for the extensor muscles of the most active extremity. The peripheral neuropathy can occur with varying degrees of severity. The earliest and mildest form which can be detected in workers with blood lead levels as low as 50 μ g/100 g is manifested by slowing of motor nerve conduction velocity often without clinical symptoms. With progression of the neuropathy there is development of painless extensor muscle weakness usually involving the extensor muscles of the fingers and hand in the most active upper extremity, followed in severe cases by wrist drop or, much less commonly, foot drop.

In addition to slowing of nerve conduction, electromyographical studies in patients with blood lead levels greater than 50 μ g/100 g have demonstrated a decrease in the number of acting motor unit potentials, an increase in the duration of motor unit potentials, and spontaneous pathological activity including fibrillations and fasciculations. Whether these effects occur at levels of 40 μ g/100 g is undetermined.

While the peripheral neuropathies can occasionally be reversed with therapy, again such recovery is not assured particularly in the more severe neuropathies and often improvement is only partial. The lack of reversibility is felt to be due in part to segmental demyelination.

- 3. Gastrointestinal. Lead may also affect the gastrointestinal system producing abdominal colic or diffuse abdominal pain, constipation, obstipation, diarrhea, anorexia, nausea and vomiting. Lead colic rarely develops at blood lead levels below 80 µ g/100 g.
- 4. Renal. Renal toxicity represents one of the most serious health effects of lead poisoning. In the early stages of disease nuclear inclusion bodies can frequently be identified in proximal renal tubular cells. Renal function remains normal and the changes in this stage are probably reversible. With more advanced disease there is progressive interstitial fibrosis and impaired renal function. Eventually extensive interstitial fibrosis ensues with sclerotic glomeruli and dilated and atrophied proximal tubules; all represent end stage kidney disease. Azotemia can be progressive, eventually resulting in frank uremia necessitating dialysis. There is occasionally associated hypertension hyperuricemia with or without gout.

Early kidney disease is difficult to detect. The urinalysis is normal in early lead nephropathy and the blood urea nitrogen and serum creatinine increase only when two-

thirds of kidney function is lost. Measurement of creatinine clearance can often detect earlier disease as can other methods of measurement of glomerular filtration rate. An abnormal Ca-EDTA mobilization test has been used to differentiate between lead-induced and other nephropathies, but this procedure is not widely accepted. A form of Fanconi syndrome with aminoaciduria, glycosuria, and hyperphosphaturia indicating severe injury to the proximal renal tubules is occasionally seen in children.

5. Reproductive effects. Exposure to lead can have serious effects on reproductive function in both males and females. In male workers exposed to lead there can be a decrease in sexual drive, impotence, decreased ability to produce healthy sperm, and sterility. Malformed sperm (teratospermia), decreased number of sperm (hypospermia), and sperm with decreased motility (asthenospermia) can all occur. Teratospermia has been noted at mean blood lead levels of 53 μ g/100 g and hypospermia and asthenospermia at 41 μ g/ 100 g. Furthermore, there appears to be a dose-response relationship for teratospermia in lead exposed workers.

Women exposed to lead may experience menstrual disturbances including dysmenorrhea, menorrhagia and amenorrhea. Following exposure to lead, women have a higher frequency of sterility, premature births, spontaneous miscarriages, and stillbirths.

Germ cells can be affected by lead and cause genetic damage in the egg or sperm cells before conception and result in failure to implant, miscarriage, stillbirth, or birth defects.

Infants of mothers with lead poisoning have a higher mortality during the first year and suffer from lowered birth weights, slower growth, and nervous system disorders.

Lead can pass through the placental barrier and lead levels in the mother's blood are comparable to concentrations of lead in the umbilical cord at birth. Transplacental passage becomes detectable at 12-14 weeks of gestation and increases until birth.

There is little direct data on damage to the fetus from exposure to lead but it is generally assumed that the fetus and newborn would be at least as susceptible to neurological damage as young children. Blood lead levels of 50-60 μ g/100 g in children can cause significant neurobehavioral impairments and there is evidence of hyperactivity at blood levels as low as 25 μ g/100 g. Given the overall body of literature concerning the adverse health effects of lead in children, OSHA feels that the blood lead level in children should be maintained below 30 μ g/100 g with a population mean of 15 μ g/100 g. Blood lead levels in the fetus and newborn likewise should not exceed 30 μ g/100 g.

exceed 30 µ g/100 g.

Because of lead's ability to pass through the placental barrier and also because of the

demonstrated adverse effects of lead on reproductive function in both the male and female as well as the risk of genetic damage of lead on both the ovum and sperm, OSHA recommends a 30 μ g/100 g maximum permissible blood lead level in both males and females who wish to bear children.

6. Other toxic effects. Debate and research continue on the effects of lead on the human body. Hypertension has frequently been noted in occupationally exposed individuals although it is difficult to assess whether this is due to lead's adverse effects on the kidney or if some other mechanism is involved. Vascular and electrocardiogarphic changes have been detected but have not been well characterized. Lead is thought to impair thyroid function and interfere with the pituitary-adrenal axis, but again these effects have not been well defined.

III. MEDICAL EVALUATION

The most important principle in evaluating a worker for any occupational disease including lead poisoning is a high index of suspicion on the part of the examining physician. As discussed in Section 2, lead can affect numerous organ systems and produce a wide array of signs and symptoms, most of which are non-specific and subtle in nature at least in the early stages of disease. Unless serious concern for lead toxicity is present, many of the early clues to diagnosis may easily be overlooked.

The crucial initial step in the medical evaluation is recognizing that a worker's employment can result in exposure to lead. The worker will frequently be able to define exposures to lead and lead containing materials but often will not volunteer this information unless specifically asked. In other situations the worker may not know of any exposures to lead but the suspicion might be raised on the part of the physician because of the industry or occupation of the worker. Potential occupational exposure to lead and its compounds occur in at least 120 occupations, including lead smelting, the manufacture of lead storage batteries, the manufacture of lead pigments and products containing pigments, solder manufacture, shipbuilding and ship repair, auto manufacturing, construction, and painting.

Once the possibility for lead exposure is raised, the focus can then be directed toward eliciting information from the medical history, physical exam, and finally from laboratory data to evaluate the worker for potential lead toxicity.

A complete and detailed work history is important in the initial evaluation. A listing of all previous employment with information on work processes, exposure to fumes or dust, known exposures to lead or other toxic substances, respiratory protection used, and previous medical surveillance should all be

included in the worker's record. Where exposure to lead is suspected, information concerning on-the-job personal hygiene, smoking or eating habits in work areas, laundry procedures, and use of any protective clothing or respiratory protection equipment should be noted. A complete work history is essential in the medical evaluation of a worker with suspected lead toxicity, especially when long term effects such as neurotoxicity and nephrotoxicity are considered.

The medical history is also of fundamental importance and should include a listing of all past and current medical conditions, current medications including proprietary drug intake, previous surgeries and hospitaliza-tions, allergies, smoking history, alcohol consumption, and also non-occupational lead exposures such as hobbies (hunting, riflery). Also known childhood exposures should be elicited. Any previous history gastrohematological, neurological, intestinal, renal, psychological, gynecological, genetic, or reproductive problems should be specifically noted.

A careful and complete review must be performed to assess both recognized complaints and subtle or slowly acquired symptoms which the worker might not appreciate as being significant. The review of symptoms should include the following:

General—weight loss, fatigue, decreased appetite.

Head, Eyes, Ears, Nose, Throat (HEENT) headaches, visual disturbances or decreased visual acuity, hearing deficits or tinnitus, pigmentation of the oral mucosa, or metallic taste in mouth

Cardio-pulmonary-shortness of breath, cough, chest pains, palpitations, or orthopnea.

Gastrointestinal-nausea, vomiting, heartburn, abdominal pain, constipation or diar-

Neurologic-irritability, insomnia, weakness (fatigue), dizziness, loss of memory, confusion, hallucinations, incoordination, ataxia, decreased strength in hands or feet, disturbances in gait, difficulty in climbing stairs, or seizures.

Hematologic-pallor, easy fatigability, abnormal blood loss, melena.

Reproductive (male and female and spouse where relevant)—history of infertility, impotence, loss of libido, abnormal menstrual periods, history of miscarriages, stillbirths, or children with birth defects.

Musculo-skeletal-muscle and joint pains.

The physical examination should emphasize the neurological, gastrointestinal, and cardiovascular systems. The worker's weight and blood pressure should be recorded and the oral mucosa checked for pigmentation characteristic of a possible Burtonian or lead line on the gingiva. It should be noted, however, that the lead line may not be present even in severe lead poisoning if good oral hygiene is practiced.

The presence of pallor on skin examination may indicate an anemia, which if severe might also be associated with a tachycardia. If an anemia is suspected, an active search for blood loss should be undertaken including potential blood loss through the gastrointestinal tract.

A complete neurological examination should include an adequate mental status evaluation including a search for behavioral and psychological disturbances, memory testing, evaluation for irritability, insomnia, hallucinations, and mental clouding. Gait and coordination should be examined along with close observation for tremor. A detailed evaluation of peripheral nerve function including careful sensory and motor function testing is warranted. Strength testing particularly of extensor muscle groups of all extremities is of fundamental importance.

Cranial nerve evaluation should also be included in the routine examination.

The abdominal examination should include auscultation for bowel sounds and abdominal bruits and palpation for organomegaly, masses, and diffuse abdominal tenderness.

Cardiovascular examination should evaluate possible early signs of congestive heart failure. Pulmonary status should be addressed particularly if respirator protection is contemplated.

As part of the medical evaluation, the lead standard requires the following laboratory studies:

- 1. Blood lead level
- 2. Hemoglobin and hematocrit determinations, red cell indices, and examination of the peripheral blood smear to evaluate red blood cell morphology
- 3. Blood urea nitrogen
- 4. Serum creatinine
- 5. Routine urinalysis with microscopic ex-
- 6. A zinc protoporphyrin level

In addition to the above, the physician is authorized to order any further laboratory or other tests which he or she deems necessary in accordance with sound medical practice. The evaluation must also include pregnancy testing or laboratory evaluation of male fertility if requested by the employee.

Additional tests which are probably not warranted on a routine basis but may be appropriate when blood lead and ZPP levels are equivocal include delta aminolevulinic acid and coproporphyrin concentrations in the urine, and dark-field illumination for detection of basophilic stippling in red blood cells.

If an anemia is detected further studies including a careful examination of the peripheral smear, reticulocyte count, stool for occult blood, serum iron, total iron binding capacity, bilirubin, and, if appropriate, vitamin B12 and folate may be of value in attempting to identify the cause of the anemia.

If a peripheral neuropathy is suspected, nerve conduction studies are warranted both for diagnosis and as a basis to monitor any therapy.

If renal disease is questioned, a 24 hour urine collection for creatinine clearance, protein, and electrolytes may be indicated. Elevated uric acid levels may result from lead-induced renal disease and a serum uric acid level might be performed.

An electrocardiogram and chest x-ray may be obtained as deemed appropriate.

Sophisticated and highly specialized testing should not be done routinely and where indicated should be under the direction of a specialist.

IV. LABORATORY EVALUATION

The blood lead level at present remains the single most important test to monitor lead exposure and is the test used in the medical surveillance program under the lead standard to guide employee medical removal. The ZPP has several advantages over the blood lead level. Because of its relatively recent development and the lack of extensive data concerning its interpretation, the ZPP currently remains an ancillary test.

This section will discuss the blood lead level and ZPP in detail and will outline their relative advantages and disadvantages. Other blood tests currently available to evaluate lead exposure will also be reviewed.

The blood lead level is a good index of current or recent lead absorption when there is no anemia present and when the worker has not taken any chelating agents. However, blood lead levels along with urinary lead levels do not necessarily indicate the total body burden of lead and are not adequate measures of past exposure. One reason for this is that lead has a high affinity for bone and up to 90% of the body's total lead is deposited there. A very important component of the total lead body burden is lead in soft tissue (liver, kidney, and brain). This fraction of the lead body burden, the biologically active lead, is not entirely reflected by blood lead levels since it is a function of the dynamics of lead absorption, distribution, deposition in bone and excretion. Following discontinuation of exposure to lead, the excess body burden is only slowly mobilized from bone and other relatively stable body stores and excreted. Consequently, a high blood lead level may only represent recent heavy exposure to lead without a significant total body excess and likewise a low blood lead level

does not exclude an elevated total body burden of lead.

Also due to its correlation with recent exposures, the blood lead level may vary considerably over short time intervals.

To minimize laboratory error and erroneous results due to contamination, blood specimens must be carefully collected after thorough cleaning of the skin with appropriate methods using lead-free blood containers and analyzed by a reliable laboratory. Under the standard, samples must be analyzed in laboratories which are approved by the Center for Disease Control (CDC) or which have received satisfactory grades in proficiency testing by the CDC in the previous year. Analysis is to be made using atomic absorption spectrophotometry, anodic stripping voltammetry or any method which meets the accuracy requirements set forth by the standard.

The determination of lead in urine is generally considered a less reliable monitoring technique than analysis of whole blood primarily due to individual variability in urinary excretion capacity as well as the technical difficulty of obtaining accurate 24 hour urine collections. In addition, workers with renal insufficiency, whether due to lead or some other cause, may have decreased lead clearance and consequently urine lead levels may underestimate the true lead burden. Therefore, urine lead levels should not be used as a routine test.

The zinc protoporphyrin test, unlike the blood lead determination, measures an adverse metabolic effect of lead and as such is a better indicator of lead toxicity than the level of blood lead itself. The level of ZPP reflects lead absorption over the preceding 3 to 4 months, and therefore is a better indicator of lead body burden. The ZPP requires more time than the blood lead to read significantly elevated levels; the return to normal after discontinuing lead exposure is also slower. Furthermore, the ZPP test is simpler, faster, and less expensive to perform and no contamination is possible. Many investigators believe it is the most reliable means of monitoring chronic lead absorp-

Zinc protoporphyrin results from the inhibition of the enzyme ferrochelatase which catalyzes the insertion of an iron molecule into the protoporphyrin molecule, which then becomes heme. If iron is not inserted into the molecule then zinc, having a greater affinity for protoporphyrin, takes the place of the iron, forming ZPP.

An elevation in the level of circulating ZPP may occur at blood lead levels as low as 20–30 μ g/100 g in some workers. Once the blood lead level has reached 40 μ g/100 g there is more marked rise in the ZPP value from its normal range of less than 100 μ g/100 ml. Increases in blood lead levels beyond 40 μ g/

 $100\ g$ are associated with exponential increases in ZPP.

Whereas blood lead levels fluctuate over short time spans, ZPP levels remain relatively stable. ZPP is measured directly in red blood cells and is present for the cell's entire 120 day life-span. Therefore, the ZPP level in blood reflects the average ZPP production over the previous 3-4 months and consequently the average lead exposure during that time interval.

It is recommended that a hematocrit be determined whenever a confirmed ZPP of 50 u g/100 ml whole blood is obtained to rule out a significant underlying anemia. If the ZPP is in excess of 100 $\mu\,\mbox{g}/100$ ml and not associated with abnormal elevations in blood lead levels, the laboratory should be checked to be sure that blood leads were determined using atomic absorption spectrophotometry anodic stripping voltammetry, or any method which meets the accuracy requirements set forth by the standard by a CDC approved laboratory which is experienced in lead level determinations. Repeat periodic blood lead studies should be obtained in all individuals with elevated ZPP levels to be certain that an associated elevated blood lead level has not been missed due to transient fluctuations in blood leads.

ZPP has a characteristic fluorescence spectrum with a peak at 594 nm which is detectable with a hematofluorimeter. The hematofluorimeter is accurate and portable and can provide on-site, instantaneous results for workers who can be frequently tested via a finger prick.

However, careful attention must be given to calibration and quality control procedures. Limited data on blood lead—ZPP corelations and the ZPP levels which are associated with the adverse health effects discussed in Section 2 are the major limitations of the test. Also it is difficult to correlate ZPP levels with environmental exposure and there is some variation of response with age and sex. Nevertheless, the ZPP promises to be an important diagnostic test for the early detection of lead toxicity and its value will increase as more data is collected regarding its relationship to other manifestations of lead poisoning.

Levels of delta-aminolevulinic acid (ALA) in the urine are also used as a measure of lead exposure. Increasing concentrations of ALA are believed to result from the inhibition of the enzyme delta-aminolevulinic acid dehydrase (ALA-D). Although the test is relatively easy to perform, inexpensive, and rapid, the disadvantages include variability in results, the necessity to collect a complete 24 hour urine sample which has a specific gravity greater than 1.010, and also the fact that ALA decomposes in the presence of light.

The pattern of porphyrin excretion in the urine can also be helpful in identifying lead

intoxication. With lead poisoning, the urine concentrations of coproporphyrins I and II, porphobilinogen and uroporphyrin I rise. The most important increase, however, is that of coproporphyrin III; levels may exceed 5,000 μ g/l in the urine in lead poisoned individuals, but its correlation with blood lead levels and ZPP are not as good as those of ALA. Increases in urinary porphyrins are not diagnostic of lead toxicity and may be seen in porphyria, some liver diseases, and in patients with high reticulocyte counts.

Summary. The Occupational Safety and Health Administration's standard for inorganic lead places significant emphasis on the medical surveillance of all workers exposed to levels of inorganic lead above the action level of 30 $\mu g/m^3$ TWA. The physician has a fundamental role in this surveillance program, and in the operation of the medical removal protection program.

Even with adequate worker education on the adverse health effects of lead and appropriate training in work practices, personal hygiene and other control measures, the physician has a primary responsibility for evaluating potential lead toxicity in the worker. It is only through a careful and detailed medical and work history, a complete physical examination and appropriate laboratory testing that an accurate assessment can be made. Many of the adverse health effects of lead toxicity are either irreversible or only partially reversible and therefore early detection of disease is very important.

This document outlines the medical monitoring program as defined by the occupational safety and health standard for inorganic lead. It reviews the adverse health effects of lead poisoning and describes the important elements of the history and physical examinations as they relate to these adverse effects. Finally, the appropriate laboratory testing for evaluating lead exposure and toxicity is presented.

It is hoped that this review and discussion will give the physician a better understanding of the OSHA standard with the ultimate goal of protecting the health and wellbeing of the worker exposed to lead under his or her care.

[43 FR 53007, Nov. 14, 1978]

EDITORIAL NOTE: For FEDERAL REGISTER citations affecting §1910.1025 see the List of CFR Sections Afffected in the Finding Aids section of this volume.

§1910.1027 Cadmium.

(a) *Scope.* This standard applies to all occupational exposures to cadmium and cadmium compounds, in all forms,

and in all industries covered by the Occupational Safety and Health Act, except the construction-related industries, which are covered under 29 CFR 1926 63

(b) Definitions.

Action level (AL) is defined as an airborne concentration of cadmium of 2.5 micrograms per cubic meter of air (2.5 μ g/m³), calculated as an 8-hour time-weighted average (TWA).

Assistant Secretary means the Assistant Secretary of Labor for Occupational Safety and Health, U.S. Department of Labor, or designee.

Authorized person means any person authorized by the employer and required by work duties to be present in regulated areas or any person authorized by the OSH Act or regulations issued under it to be in regulated areas.

Director means the Director of the National Institute for Occupational Safety and Health (NIOSH), U.S. Department of Health and Human Services, or designee.

Employee exposure and similar language referring to the air cadmium level to which an employee is exposed means the exposure to airborne cadmium that would occur if the employee were not using respiratory protective equipment.

Final medical determination is the written medical opinion of the employee's health status by the examining physician under paragraphs (l)(3)-(12) of this section or, if multiple physician review under paragraph (l)(13) of this section or the alternative physician determination under paragraph (l)(14) of this section is invoked, it is the final, written medical finding, recommendation or determination that emerges from that process.

High-efficiency particulate air (HEPA) filter means a filter capable of trapping and retaining at least 99.97 percent of mono-dispersed particles of 0.3 micrometers in diameter.

Regulated area means an area demarcated by the employer where an employee's exposure to airborne concentrations of cadmium exceeds, or can reasonably be expected to exceed the permissible exposure limit (PEL).

This section means this cadmium standard.

- (c) Permissible Exposure Limit (PEL). The employer shall assure that no employee is exposed to an airborne concentration of cadmium in excess of five micrograms per cubic meter of air (5 μ g/m³), calculated as an eight-hour time-weighted average exposure (TWA).
- (d) Exposure monitoring—(1) General. (i) Each employer who has a workplace or work operation covered by this section shall determine if any employee may be exposed to cadmium at or above the action level.
- (ii) Determinations of employee exposure shall be made from breathing zone air samples that reflect the monitored employee's regular, daily 8-hour TWA exposure to cadmium.
- (iii) Eight-hour TWA exposures shall be determined for each employee on the basis of one or more personal breathing zone air samples reflecting full shift exposure on each shift, for each job classification, in each work area. Where several employees perform the same job tasks, in the same job classification, on the same shift, in the same work area, and the length, duration, and level of cadmium exposures are similar, an employer may sample a representative fraction of the employees instead of all employees in order to meet this requirement. In representative sampling, the employer shall sample the employee(s) expected to have the highest cadmium exposures.
- (2) Specific. (i) Initial monitoring. Except as provided for in paragraphs (d)(2)(ii) and (d)(2)(iii) of this section, the employer shall monitor employee exposures and shall base initial determinations on the monitoring results.
- (ii) Where the employer has monitored after September 14, 1991, under conditions that in all important aspects closely resemble those currently prevailing and where that monitoring satisfies all other requirements of this section, including the accuracy and confidence levels of paragraph (d)(6) of this section, the employer may rely on such earlier monitoring results to satisfy the requirements of paragraph (d)(2)(i) of this section.
- (iii) Where the employer has objective data, as defined in paragraph (n)(2) of this section, demonstrating that employee exposure to cadmium will not

exceed the action level under the expected conditions of processing, use, or handling, the employer may rely upon such data instead of implementing initial monitoring.

- (3) Monitoring Frequency (periodic monitoring). (i) If the initial monitoring or periodic monitoring reveals employee exposures to be at or above the action level, the employer shall monitor at a frequency and pattern needed to represent the levels of exposure of employees and where exposures are above the PEL to assure the adequacy of respiratory selection and the effectiveness of engineering and work practice controls. However, such exposure monitoring shall be performed at least every six months. The employer, at a minimum, shall continue these semiannual measurements unless and until the conditions set out in paragraph (d)(3)(ii) of this section are met.
- (ii) If the initial monitoring or the periodic monitoring indicates that employee exposures are below the action level and that result is confirmed by the results of another monitoring taken at least seven days later, the employer may discontinue the monitoring for those employees whose exposures are represented by such monitoring.
- (4) Additional Monitoring. The employer also shall institute the exposure monitoring required under paragraphs (d)(2)(i) and (d)(3) of this section whenever there has been a change in the raw materials, equipment, personnel, work practices, or finished products that may result in additional employees being exposed to cadmium at or above the action level or in employees already exposed to cadmium at or above the action level being exposed above the PEL, or whenever the employer has any reason to suspect that any other change might result in such further exposure.
- (5) Employee Notification of Monitoring Results. (i) Within 15 working days after the receipt of the results of any monitoring performed under this section, the employer shall notify each affected employee individually in writing of the results. In addition, within the same time period the employer shall post the results of the exposure monitoring in an appropriate location that is accessible to all affected employees.

- (ii) Wherever monitoring results indicate that employee exposure exceeds the PEL, the employer shall include in the written notice a statement that the PEL has been exceeded and a description of the corrective action being taken by the employer to reduce employee exposure to or below the PEL.
- (6) Accuracy of measurement. The employer shall use a method of monitoring and analysis that has an accuracy of not less than plus or minus 25 percent (±25%), with a confidence level of 95 percent, for airborne concentrations of cadmium at or above the action level, the permissible exposure limit (PEL), and the separate engineering control air limit (SECAL).
- (e) Regulated areas—(1) Establishment. The employer shall establish a regulated area wherever an employee's exposure to airborne concentrations of cadmium is, or can reasonably be expected to be in excess of the permissible exposure limit (PEL).
- (2) Demarcation. Regulated areas shall be demarcated from the rest of the workplace in any manner that adequately establishes and alerts employees of the boundaries of the regulated area.
- (3) Access. Access to regulated areas shall be limited to authorized persons.
- (4) Provision of respirators. Each person entering a regulated area shall be supplied with and required to use a respirator, selected in accordance with paragraph (g)(2) of this section.
- (5) Prohibited activities. The employer shall assure that employees do not eat, drink, smoke, chew tobacco or gum, or apply cosmetics in regulated areas, carry the products associated with these activities into regulated areas, or store such products in those areas.
- (f) Methods of compliance—(1) Compliance hierarchy. (i) Except as specified in paragraphs (f)(1) (ii), (iii) and (iv) of this section the employer shall implement engineering and work practice controls to reduce and maintain employee exposure to cadmium at or below the PEL, except to the extent that the employer can demonstrate that such controls are not feasible.
- (ii) Except as specified in paragraphs (f)(1) (iii) and (iv) of this section, in industries where a separate engineering control air limit (SECAL) has been

specified for particular processes (See Table 1 in this paragraph (f)(1)(ii)), the employer shall implement engineering and work practice controls to reduce

and maintain employee exposure at or below the SECAL, except to the extent that the employer can demonstrate that such controls are not feasible.

TABLE I—SEPARATE ENGINEERING CONTROL AIRBORNE LIMITS (SECALS) FOR PROCESSES IN SELECTED INDUSTRIES

Industry	Process	SECAL (μg/m³)
Nickel cadmium battery	Plate making, plate preparation All other processes	50 15
Zinc/Cadmium refining*	Cadmium refining, casting, melting, oxide production, sinter plant	50 50
•	All other processes	15
Stabilizers* Lead smelting*		50 50
Plating*	Mechanical plating	15

*Processes in these industries that are not specified in this table must achieve the PEL using engineering controls and work practices as required in f(1)(i).

- (iii) The requirement to implement engineering and work practice controls to achieve the PEL or, where applicable, the SECAL does not apply where the employer demonstrates the following:
- (A) The employee is only intermittently exposed; and
- (B) The employee is not exposed above the PEL on 30 or more days per year (12 consecutive months).
- (iv) Wherever engineering and work practice controls are required and are not sufficient to reduce employee exposure to or below the PEL or, where applicable, the SECAL, the employer nonetheless shall implement such controls to reduce exposures to the lowest levels achievable. The employer shall supplement such controls with respiratory protection that complies with the requirements of paragraph (g) of this section and the PEL.
- (v) The employer shall not use employee rotation as a method of compliance
- (2) Compliance program. (i) Where the PEL is exceeded, the employer shall establish and implement a written compliance program to reduce employee exposure to or below the PEL by means of engineering and work practice controls, as required by paragraph (f)(1) of this section. To the extent that engineering and work practice controls cannot reduce exposures to or below the PEL, the employer shall include in the written compliance program the use of appropriate respiratory protec-

tion to achieve compliance with the PEL.

- (ii) Written compliance programs shall include at least the following:
- (A) A description of each operation in which cadmium is emitted; e.g., machinery used, material processed, controls in place, crew size, employee job responsibilities, operating procedures, and maintenance practices;
- (B) A description of the specific means that will be employed to achieve compliance, including engineering plans and studies used to determine methods selected for controlling exposure to cadmium, as well as, where necessary, the use of appropriate respiratory protection to achieve the PEL:
- (C) A report of the technology considered in meeting the PEL;
- (D) Air monitoring data that document the sources of cadmium emissions;
- (E) A detailed schedule for implementation of the program, including documentation such as copies of purchase orders for equipment, construction contracts, etc.;
- (F) A work practice program that includes items required under paragraphs (h), (i), and (j) of this section;
- (G) A written plan for emergency situations, as specified in paragraph (h) of this section; and
 - (H) Other relevant information.
- (iii) The written compliance programs shall be reviewed and updated at

least annually, or more often if necessary, to reflect significant changes in the employer's compliance status.

- (iv) Written compliance programs shall be provided upon request for examination and copying to affected employees, designated employee representatives as well as to the Assistant Secretary, and the Director.
- (3) Mechanical ventilation. (i) When ventilation is used to control exposure, measurements that demonstrate the effectiveness of the system in controlling exposure, such as capture velocity, duct velocity, or static pressure shall be made as necessary to maintain its effectiveness.
- (ii) Measurements of the system's effectiveness in controlling exposure shall be made as necessary within five working days of any change in production, process, or control that might result in a significant increase in employee exposure to cadmium.
- (iii) Recirculation of air. If air from exhaust ventilation is recirculated into the workplace, the system shall have a high efficiency filter and be monitored to assure effectiveness.
- (iv) Procedures shall be developed and implemented to minimize employee exposure to cadmium when maintenance of ventilation systems and changing of filters is being conducted.
- (g) Respiratory protection—(1) General. For employees who use respirators required by this section, the employer must provide respirators that comply with the requirements of this paragraph. Respirators must be used during:
- (i) Periods necessary to install or implement feasible engineering and work-practice controls when employee exposure levels exceed the PEL.
- (ii) Maintenance and repair activities, and brief or intermittent operations, for which employee exposures exceed the PEL and engineering and

work-practice controls are not feasible or are not required.

- (iii) Activities in regulated areas specified in paragraph (e) of this section.
- (iv) Work operations for which the employer has implemented all feasible engineering and work-practice controls and such controls are not sufficient to reduce employee exposures to or below the PEL.
- (v) Work operations for which an employee is exposed to cadmium at or above the action level, and the employee requests a respirator.
- (vi) Work operations for which an employee is exposed to cadmium above the PEL and engineering controls are not required by paragraph (f)(1)(ii) of this section.
 - (vii) Emergencies.
- (2) Respirator program. (i) The employer must implement a respiratory protection program in accordance with 29 CFR 1910.134 (b) through (d) (except (d)(1)(iii)), and (f) through (m).
- (ii) No employees must use a respirator if, based on their most recent medical examination, the examining physician determines that they will be unable to continue to function normally while using a respirator. If the physician determines that the employee must be limited in, or removed from, their current job because of their inability to use a respirator, the limitation or removal must be in accordance with paragraphs (l) (11) and (12) of this section.
- (iii) If an employee has breathing difficulty during fit testing or respirator use, the employer must provide the employee with a medical examination in accordance with paragraph (l)(6)(ii) of this section to determine if the employee can use a respirator while performing the required duties.
- (3) Respirator selection. (i) The employer must select the appropriate respirator from Table 2 of this section.

TABLE 2—RESPIRATORY PROTECTION FOR CADMIUM

Airborne concentration or condition of use a	Required respirator type b
10 X or less	A half mask, air-purifying equipped with a HEPA of litter. d A powered air-purifying respirator ("PAPR") with a loose-fitting hood or helmet equipped with a HEPA filter, or a supplied-air respirator with a loose-fitting hood or helmet facepiece operated in the continuous flow mode.

TABLE 2—RESPIRATORY PROTECTION FOR CADMIUM—Continued

Airborne concentration or condition of use $^{\rm a}$	Required respirator type b
50 X or less	A full facepiece air-purifying respirator equipped with a HEPA filter, or a powered air-purifying respirator with a tight-fitting half mask equipped with a HEPA filter, or a supplied-air respirator with a tight-fitting half mask operated in the continuous flow mode.
250 X or less	A powered air-purifying respirator with a tight fitting full facepiece equipped with a HEPA filter, or a supplied-air respirator with a tight-fitting full facepiece operated in the continuous flow mode.
1000 X or less	A supplied air respirator with half mask or full facepiece operated in the pressure demand or other positive pressure mode.
>1000 X or unknown concentrations	A self-contained breathing apparatus with a full facepiece operated in the pressure demand or other positive pressure mode, or a supplied-air respirator with a full facepiece operated in the pressure demand or other positive pressure mode and equipped with an auxiliary escape type self-contained breathing apparatus operated in the pressure demand mode.
Fire fighting	A self-contained breathing apparatus with full facepiece operated in the pressure demand or other positive pressure mode.

Concentrations expressed as multiple of the PEL.

- (ii) The employer must provide an employee with a powered air-purifying respirator instead of a negative-pressure respirator when an employee who is entitled to a respirator chooses to use this type of respirator and such a respirator provides adequate protection to the employee.
- (h) Emergency situations. The employer shall develop and implement a written plan for dealing with emergency situations involving substantial releases of airborne cadmium. The plan shall include provisions for the use of appropriate respirators and personal protective equipment. In addition, emplovees not essential to correcting the emergency situation shall be restricted from the area and normal operations halted in that area until the emergency is abated.
- (i) Protective work clothing and equipment-(1) Provision and use. If an employee is exposed to airborne cadmium above the PEL or where skin or eye irritation is associated with cadmium exposure at any level, the employer shall provide at no cost to the employee, and assure that the employee uses, appropriate protective work clothing and equipment that prevents contamination of the employee and the employee's garments. Protective work clothing and equipment includes, but is not limited to:

- (i) Coveralls or similar full-body work clothing;
- (ii) Gloves, head coverings, and boots or foot coverings; and
- (iii) Face shields, vented goggles, or other appropriate protective equipment that complies with 29 CFR 1910.133.
- (2) Removal and storage. (i) The employer shall assure that employees remove all protective clothing and equipment contaminated with cadmium at the completion of the work shift and do so only in change rooms provided in accordance with paragraph (j)(1) of this section.
- (ii) The employer shall assure that no employee takes cadmium-contaminated protective clothing or equipment from the workplace, except for employees authorized to do so for purposes of laundering, cleaning, maintaining, or disposing of cadmium contaminated protective clothing and equipment at an appropriate location or facility away from the workplace.
- (iii) The employer shall assure that contaminated protective clothing and equipment, when removed for laundering, cleaning, maintenance, or disposal, is placed and stored in sealed, impermeable bags or other closed, impermeable containers that are designed to prevent dispersion of cadmium dust.
- (iv) The employer shall assure that bags or containers of contaminated

Concentrations expressed as multiple of the PEL.
 Respirators assigned for higher environmental concentrations may be used at lower exposure levels. Quantitative fit testing is required for all tight-fitting air purifying respirators where airborne concentration of cadmium exceeds 10 times the TWA PEL (10 X 5 ug/m(3)) = 50 ug/m(3)). A full facepiece respirator is required when eye irritation is experienced.
 HEPA means High-efficiency Particulate Air.
 Fit testing, qualitative or quantitative, is required.
 SOURCE: Respiratory Decision Logic, NIOSH, 1987.

protective clothing and equipment that are to be taken out of the change rooms or the workplace for laundering, cleaning, maintenance or disposal shall bear labels in accordance with paragraph (m)(3) of this section.

- (3) Cleaning, replacement, and disposal.
 (i) The employer shall provide the protective clothing and equipment required by paragraph (i)(1) of this section in a clean and dry condition as often as necessary to maintain its effectiveness, but in any event at least weekly. The employer is responsible for cleaning and laundering the protective clothing and equipment required by this paragraph to maintain its effectiveness and is also responsible for disposing of such clothing and equipment.
- (ii) The employer also is responsible for repairing or replacing required protective clothing and equipment as needed to maintain its effectiveness. When rips or tears are detected while an employee is working they shall be immediately mended, or the worksuit shall be immediately replaced.
- (iii) The employer shall prohibit the removal of cadmium from protective clothing and equipment by blowing, shaking, or any other means that disperses cadmium into the air.
- (iv) The employer shall assure that any laundering of contaminated clothing or cleaning of contaminated equipment in the workplace is done in a manner that prevents the release of airborne cadmium in excess of the permissible exposure limit prescribed in paragraph (c) of this section.
- (v) The employer shall inform any person who launders or cleans protective clothing or equipment contaminated with cadmium of the potentially harmful effects of exposure to cadmium and that the clothing and equipment should be laundered or cleaned in a manner to effectively prevent the release of airborne cadmium in excess of the PEL.
- (j) Hygiene areas and practices—(1) General. For employees whose airborne exposure to cadmium is above the PEL, the employer shall provide clean change rooms, handwashing facilities, showers, and lunchroom facilities that comply with 29 CFR 1910.141.
- (2) Change rooms. The employer shall assure that change rooms are equipped

- with separate storage facilities for street clothes and for protective clothing and equipment, which are designed to prevent dispersion of cadmium and contamination of the employee's street clothes.
- (3) Showers and handwashing facilities.
 (i) The employer shall assure that employees who are exposed to cadmium above the PEL shower during the end of the work shift.
- (ii) The employer shall assure that employees whose airborne exposure to cadmium is above the PEL wash their hands and faces prior to eating, drinking, smoking, chewing tobacco or gum, or applying cosmetics.
- (4) Lunchroom facilities. (i) The employer shall assure that the lunchroom facilities are readily accessible to employees, that tables for eating are maintained free of cadmium, and that no employee in a lunchroom facility is exposed at any time to cadmium at or above a concentration of 2.5 μg/m³.
- (ii) The employer shall assure that employees do not enter lunchroom facilities with protective work clothing or equipment unless surface cadmium has been removed from the clothing and equipment by HEPA vacuuming or some other method that removes cadmium dust without dispersing it.
- (k) *Housekeeping.* (1) All surfaces shall be maintained as free as practicable of accumulations of cadmium.
- (2) All spills and sudden releases of material containing cadmium shall be cleaned up as soon as possible.
- (3) Surfaces contaminated with cadmium shall, wherever possible, be cleaned by vacuuming or other methods that minimize the likelihood of cadmium becoming airborne.
- (4) HEPA-filtered vacuuming equipment or equally effective filtration methods shall be used for vacuuming. The equipment shall be used and emptied in a manner that minimizes the reentry of cadmium into the workplace.
- (5) Shoveling, dry or wet sweeping, and brushing may be used only where vacuuming or other methods that minimize the likelihood of cadmium becoming airborne have been tried and found not to be effective.
- (6) Compressed air shall not be used to remove cadmium from any surface

unless the compressed air is used in conjunction with a ventilation system designed to capture the dust cloud created by the compressed air.

- (7) Waste, scrap, debris, bags, containers, personal protective equipment, and clothing contaminated with cadmium and consigned for disposal shall be collected and disposed of in sealed impermeable bags or other closed, impermeable containers. These bags and containers shall be labeled in accordance with paragraph (m)(2) of this section.
- (l) Medical surveillance—(1) General— (i) Scope. (A) Currently exposed—The employer shall institute a medical surveillance program for all employees who are or may be exposed to cadmium at or above the action level unless the employer demonstrates that the employee is not, and will not be, exposed at or above the action level on 30 or more days per year (twelve consecutive months); and,
- (B) Previously exposed—The employer shall also institute a medical surveillance program for all employees who prior to the effective date of this section might previously have been exposed to cadmium at or above the action level by the employer, unless the employer demonstrates that the employee did not prior to the effective date of this section work for the employer in jobs with exposure to cadmium for an aggregated total of more than 60 months.
- (ii) To determine an employee's fitness for using a respirator, the employer shall provide the limited medical examination specified in paragraph (l)(6) of this section.
- (iii) The employer shall assure that all medical examinations and procedures required by this standard are performed by or under the supervision of a licensed physician, who has read and is familiar with the health effects section of appendix A to this section, the regulatory text of this section, the protocol for sample handling and laboratory selection in appendix F to this section, and the questionnaire of appendix D to this section. These examinations and procedures shall be provided without cost to the employee and at a time and place that is reasonable and convenient to employees.

- (iv) The employer shall assure that the collecting and handling of biological samples of cadmium in urine (CdU), cadmium in blood (CdB), and beta-2 microglobulin in urine (β2-M) taken from employees under this section is done in a manner that assures their reliability and that analysis of biological samples of cadmium in urine (CdU), cadmium in blood (CdB), and beta-2 microglobulin in urine (β₂-M) taken from employees under this section is performed in laboratories with demonstrated proficiency for that particular analyte. (See appendix F to this section.)
- (2) Initial examination. (i) The employer shall provide an initial (preplacement) examination to all employees covered by the medical surveillance program required in paragraph (l)(1)(i) of this section. The examination shall be provided to those employees within 30 days after initial assignment to a job with exposure to cadmium or no later than 90 days after the effective date of this section, whichever date is later.
- (ii) The initial (preplacement) medical examination shall include:
- (A) A detailed medical and work history, with emphasis on: Past, present, and anticipated future exposure to cadmium; any history of renal, cardiovascular, respiratory, hematopoietic, reproductive, and/or musculo-skeletal system dysfunction; current usage of medication with potential nephrotoxic side-effects; and smoking history and current status; and
- (B) Biological monitoring that includes the following tests:
- (1) Cadmium in urine (CdU), standardized to grams of creatinine (g/Cr);
- (2) Beta- $\dot{2}$ microglobulin in urine (β_2 -M), standardized to grams of creatinine (g/Cr), with pH specified, as described in appendix F to this section; and
- (3) Cadmium in blood (CdB), standardized to liters of whole blood (lwb).
- (iii) Recent Examination: An initial examination is not required to be provided if adequate records show that the employee has been examined in accordance with the requirements of paragraph (l)(2)(ii) of this section within the past 12 months. In that case, such records shall be maintained as part of the employee's medical record and the

prior exam shall be treated as if it were an initial examination for the purposes of paragraphs (l)(3) and (4) of this section.

(3) Actions triggered by initial biological monitoring: (i) If the results of the initial biological monitoring tests show the employee's CdU level to be at or below 3 μ g/g Cr, β 2-M level to be at or below 300 μ g/g Cr and CdB level to be at or below 5 μ g/lwb, then:

(A) For currently exposed employees, who are subject to medical surveillance under paragraph (I)(I)(i)(A) of this section, the employer shall provide the minimum level of periodic medical surveillance in accordance with the requirements in paragraph (I)(4)(i) of this section; and

(B) For previously exposed employees, who are subject to medical surveillance under paragraph (l)(1)(i)(B) of this section, the employer shall provide biological monitoring for CdU, β_2 -M, and CdB one year after the initial biological monitoring and then the employer shall comply with the requirements of paragraph (l)(4)(v) of this section

(ii) For all employees who are subject to medical surveillance under paragraph (l)(1)(i) of this section, if the results of the initial biological monitoring tests show the level of CdU to exceed 3 μ g/g Cr, the level of β 2-M to exceed 300 μ g/g Cr, or the level of CdB to exceed 5 μ g/lwb, the employer shall:

(A) Within two weeks after receipt of biological monitoring results, reassess the employee's occupational exposure to cadmium as follows:

(1) Reassess the employee's work practices and personal hygiene;

(2) Reevaluate the employee's respirator use, if any, and the respirator program:

(3) Review the hygiene facilities;

(4) Reevaluate the maintenance and effectiveness of the relevant engineering controls;

(5) Assess the employee's smoking history and status;

(B) Within 30 days after the exposure reassessment, specified in paragraph (l)(3)(ii)(A) of this section, take reasonable steps to correct any deficiencies found in the reassessment that may be responsible for the employee's excess exposure to cadmium; and,

(C) Within 90 days after receipt of biological monitoring results, provide a full medical examination to the employee in accordance with the requirements of paragraph (l)(4)(ii) of this section. After completing the medical examination, the examining physician shall determine in a written medical opinion whether to medically remove the employee. If the physician determines that medical removal is not necessary, then until the employee's CdU level falls to or below 3 μ g/g Cr, β ₂-M level falls to or below 300 µg/g Cr and CdB level falls to or below 5 µg/lwb, the employer shall:

(I) Provide biological monitoring in accordance with paragraph (l)(2)(ii)(B) of this section on a semiannual basis;

(2) Provide annual medical examinations in accordance with paragraph (l)(4)(ii) of this section.

(iii) For all employees who are subject to medical surveillance under paragraph (l)(1)(i) of this section, if the results of the initial biological monitoring tests show the level of CdU to be in excess of 15 µg/g Cr, or the level of CdB to be in excess of 15 µg/lwb, or the level of β_2 -M to be in excess of 1,500 µg/ g Cr, the employer shall comply with of the requirements paragraphs (l)(3)(ii)(A)-(B) of this section. Within 90 days after receipt of biological monitoring results, the employer shall provide a full medical examination to the employee in accordance with the requirements of paragraph (l)(4)(ii) of this section. After completing the medical examination, the examining physician shall determine in a written medical opinion whether to medically remove the employee. However, if the initial biological monitoring results and the biological monitoring results obtained during the medical examination both show that: CdU exceeds 15 µg/ g Cr; or CdB exceeds 15 μ g/lwb; or β_2 -M exceeds 1500 μg/g Cr, and in addition CdU exceeds 3 $\mu g/g$ Cr or CdB exceeds 5 µg/liter of whole blood, then the physician shall medically remove the employee from exposure to cadmium at or above the action level. If the second set of biological monitoring results obtained during the medical examination does not show that a mandatory removal trigger level has been exceeded,

then the employee is not required to be removed by the mandatory provisions of this paragraph. If the employee is not required to be removed by the mandatory provisions of this paragraph or by the physician's determination, then until the employee's CdU level falls to or below 3 $\mu g/g$ Cr, β_2 -M level falls to or below 300 $\mu g/g$ Cr and CdB level falls to or below 5 $\mu g/l$ wb, the employer shall:

- (A) Periodically reassess the employee's occupational exposure to cadmium;
- (B) Provide biological monitoring in accordance with paragraph (l)(2)(ii)(B) of this section on a quarterly basis; and
- (C) Provide semiannual medical examinations in accordance with paragraph (l)(4)(ii) of this section.

(iv) For all employees to whom medical surveillance is provided, beginning on January 1, 1999, and in lieu of paragraphs (l)(3)(i)-(iii) of this section:

- (Å) If the results of the initial biological monitoring tests show the employee's CdU level to be at or below 3 $\mu g/g$ Cr, β_2 -M level to be at or below 300 $\mu g/g$ Cr and CdB level to be at or below 5 $\mu g/l$ wb, then for currently exposed employees, the employer shall comply with the requirements of paragraph (l)(3)(i)(A) of this section, and for previously exposed employees, the employer shall comply with the requirements of paragraph (l)(3)(i)(B) of this section;
- (B) If the results of the initial biological monitoring tests show the level of CdU to exceed 3 $\mu g/g$ Cr, the level of $\beta_2\text{-M}$ to exceed 300 $\mu g/g$ Cr, or the level of CdB to exceed 5 $\mu g/l\text{wb}$, the employer shall comply with the requirements of paragraphs (l)(3)(ii)(A)–(C) of this section; and,
- (C) If the results of the initial biological monitoring tests show the level of CdU to be in excess of 7 $\mu g/g$ Cr, or the level of CdB to be in excess of 10 $\mu g/g$ lwb, or the level of $\beta_2\text{-M}$ to be in excess of 750 $\mu g/g$ Cr, the employer shall: Comply with the requirements of paragraphs (l)(3)(ii)(A)–(B) of this section; and, within 90 days after receipt of biological monitoring results, provide a full medical examination to the employee in accordance with the requirements of paragraph (l)(4)(ii) of this section. After completing the medical examination, the examining physician

shall determine in a written medical opinion whether to medically remove the employee. However, if the initial biological monitoring results and the biological monitoring results obtained during the medical examination both show that: CdU exceeds 7 µg/g Cr; or CdB exceeds 10 μ g/lwb; or β_2 -M exceeds 750 µg/g Cr, and in addition CdU exceeds 3 μg/g Cr or CdB exceeds 5 μg/liter of whole blood, then the physician shall medically remove the employee from exposure to cadmium at or above the action level. If the second set of biological monitoring results obtained during the medical examination does not show that a mandatory removal trigger level has been exceeded, then the employee is not required to be removed by the mandatory provisions of this paragraph. If the employee is not required to be removed by the mandatory provisions of this paragraph or by the physician's determination, then until the employee's CdU level falls to or below 3 μ g/g Cr, β ₂-M level falls to or below 300 µg/g Cr and CdB level falls to or below 5 µg/lwb, the employer shall: periodically reassess the employee's occupational exposure to cadmium; provide biological monitoring in accordance with paragraph (l)(2)(ii)(B) of this section on a quarterly basis; and provide semiannual medical examinations in accordance with paragraph (1)(4)(ii) of this section.

- (4) Periodic medical surveillance. (i) For each employee who is covered under paragraph (l)(l)(i)(A) of this section, the employer shall provide at least the minimum level of periodic medical surveillance, which consists of periodic medical examinations and periodic biological monitoring. A periodic medical examination shall be provided within one year after the initial examination required by paragraph (l)(2) of this section and thereafter at least biennially. Biological sampling shall be provided at least annually, either as part of a periodic medical examination or separately as periodic biological monitoring.
- (ii) The periodic medical examination shall include:
- (A) A detailed medical and work history, or update thereof, with emphasis on: Past, present and anticipated future exposure to cadmium; smoking

history and current status; reproductive history; current use of medications with potential nephrotoxic side-effects; any history of renal, cardio-vascular, respiratory, hematopoietic, and/or musculo-skeletal system dysfunction; and as part of the medical and work history, for employees who wear respirators, questions 3-11 and 25-32 in Appendix D to this section;

- (B) A complete physical examination with emphasis on: Blood pressure, the respiratory system, and the urinary system;
- (C) A 14 inch by 17 inch, or a reasonably standard sized posterior-anterior chest X-ray (after the initial X-ray, the frequency of chest X-rays is to be determined by the examining physician);
- (D) Pulmonary function tests, including forced vital capacity (FVC) and forced expiratory volume at 1 second (FEV1);
- (E) Biological monitoring, as required in paragraph (l)(2)(ii)(B) of this section;
- (F) Blood analysis, in addition to the analysis required under paragraph (l)(2)(ii)(B) of this section, including blood urea nitrogen, complete blood count, and serum creatinine;
- (G) Urinalysis, in addition to the analysis required under paragraph (l)(2)(ii)(B) of this section, including the determination of albumin, glucose, and total and low molecular weight proteins;
- (H) For males over 40 years old, prostate palpation, or other at least as effective diagnostic test(s); and
- (I) Any additional tests deemed appropriate by the examining physician.
- (iii) Periodic biological monitoring shall be provided in accordance with paragraph (l)(2)(ii)(B) of this section.
- (iv) If the results of periodic biological monitoring or the results of biological monitoring performed as part of the periodic medical examination show the level of the employee's CdU, β_2 -M, or CdB to be in excess of the levels specified in paragraphs (l)(3)(ii) or (iii); or, beginning on January 1, 1999, in excess of the levels specified in paragraphs (l)(3)(ii) or (iv) of this section, the employer shall take the appropriate actions specified in paragraphs (l)(3)(ii)-(iv) of this section.

- (v) For previously exposed employees under paragraph (l)(1)(i)(B) of this section:
- (A) If the employee's levels of CdU did not exceed 3 µg/g Cr, CdB did not exceed 5 µg/lwb, and β_2 -M did not exceed 300 µg/g Cr in the initial biological monitoring tests, and if the results of the followup biological monitoring required by paragraph (l)(3)(i)(B) of this section one year after the initial examination confirm the previous results, the employer may discontinue all periodic medical surveillance for that employee.
- (B) If the initial biological monitoring results for CdU, CdB, or β_2 -M were in excess of the levels specified in paragraph (l)(3)(i) of this section, but subsequent biological monitoring results required by paragraph (l)(3)(ii)-(iv) of this section show that the employee's CdU levels no longer exceed 3 μg/g Cr, CdB levels no longer exceed 5 μ g/lwb, and β ₂-M levels no longer exceed 300 µg/g Cr, the employer shall provide biological monitoring for CdU, CdB, and β_2 -M one year after these most recent biological monitoring results. If the results of the followup biological monitoring, specified in this paragraph, confirm the previous results, the employer may discontinue all periodic medical surveillance for that employee.
- (C) However, if the results of the follow-up tests specified in paragraph (l)(4)(v)(A) or (B) of this section indicate that the level of the employee's CdU, β_2 -M, or CdB exceeds these same levels, the employer is required to provide annual medical examinations in accordance with the provisions of paragraph (l)(4)(ii) of this section until the results of biological monitoring are consistently below these levels or the examining physician determines in a written medical opinion that further medical surveillance is not required to protect the employee's health.
- (vi) A routine, biennial medical examination is not required to be provided in accordance with paragraphs (l)(3)(i) and (l)(4) of this section if adequate medical records show that the employee has been examined in accordance with the requirements of paragraph (l)(4)(ii) of this section within the past 12 months. In that case, such

records shall be maintained by the employer as part of the employee's medical record, and the next routine, periodic medical examination shall be made available to the employee within two years of the previous examination.

- (5) Actions triggered by medical examinations. (i) If the results of a medical examination carried out in accordance with this section indicate any laboratory or clinical finding consistent with cadmium toxicity that does not require employer action under paragraph (l)(2), (3) or (4) of this section, the employer, within 30 days, shall reassess the employee's occupational exposure to cadmium and take the following corrective action until the physician determines they are no longer necessary:
- (A) Periodically reassess: The employee's work practices and personal hygiene; the employee's respirator use, if any; the employee's smoking history and status; the respiratory protection program; the hygiene facilities; and the maintenance and effectiveness of the relevant engineering controls;
- (B) Within 30 days after the reassessment, take all reasonable steps to correct the deficiencies found in the reassessment that may be responsible for the employee's excess exposure to cadmium;
- (C) Provide semiannual medical reexaminations to evaluate the abnormal clinical sign(s) of cadmium toxicity until the results are normal or the employee is medically removed; and
- (D) Where the results of tests for total proteins in urine are abnormal, provide a more detailed medical evaluation of the toxic effects of cadmium on the employee's renal system.
- (6) Examination for respirator use. (i) To determine an employee's fitness for respirator use, the employer shall provide a medical examination that includes the elements specified in paragraph (1)(6)(i)(A)-(D) of this section. This examination shall be provided prior to the employee's being assigned to a job that requires the use of a respirator or no later than 90 days after this section goes into effect, whichever date is later, to any employee without a medical examination within the preceding 12 months that satisfies the requirements of this paragraph.

(A) A detailed medical and work history, or update thereof, with emphasis on: Past exposure to cadmium; smoking history and current status; any history of renal, cardiovascular, respiratory, hematopoietic, and/or musculoskeletal system dysfunction; a description of the job for which the respirator is required; and questions 3-11 and 25-32 in appendix D to this section;

(B) A blood pressure test;

- (C) Biological monitoring of the employee's levels of CdU, CdB and β_2 -M in accordance with the requirements of paragraph (l)(2)(ii)(B) of this section, unless such results already have been obtained within the previous 12 months; and
- (D) Any other test or procedure that the examining physician deems appropriate.
- (ii) After reviewing all the information obtained from the medical examination required in paragraph (l)(6)(i) of this section, the physician shall determine whether the employee is fit to wear a respirator.
- (iii) Whenever an employee has exhibited difficulty in breathing during a respirator fit test or during use of a respirator, the employer, as soon as possible, shall provide the employee with a periodic medical examination in accordance with paragraph (l)(4)(ii) of this section to determine the employee's fitness to wear a respirator.
- (iv) Where the results of the examination required under paragraph (l)(6)(i), (ii), or (iii) of this section are abnormal, medical limitation or prohibition of respirator use shall be considered. If the employee is allowed to wear a respirator, the employee's ability to continue to do so shall be periodically evaluated by a physician.
- (7) Emergency examinations. (i) In addition to the medical surveillance required in paragraphs (1)(2)–(6) of this section, the employer shall provide a medical examination as soon as possible to any employee who may have been acutely exposed to cadmium because of an emergency.

(ii) The examination shall include the requirements of paragraph (l)(4)(ii) of this section, with emphasis on the respiratory system, other organ systems considered appropriate by the examining physician, and symptoms of acute overexposure, as identified in paragraphs II (B)(1)–(2) and IV of appendix A to this section.

- (8) Termination of employment examination. (i) At termination of employment, the employer shall provide a medical examination in accordance with paragraph (l)(4)(ii) of this section, including a chest X-ray, to any employee to whom at any prior time the employer was required to provide medical surveillance under paragraphs (l)(1)(i) or (l)(7) of this section. However, if the last examination satisfied the requirements of paragraph (l)(4)(ii) of this section and was less than six months prior to the date of termination, no further examination is required unless otherwise specified in paragraphs (l)(3) or (l)(5) of this section:
- (ii) However, for employees covered by paragraph (l)(1)(i)(B) of this section, if the employer has discontinued all periodic medical surveillance under paragraph (l)(4)(v) of this section, no termination of employment medical examination is required.
- (9) Information provided to the physician. The employer shall provide the following information to the examining physician:
- (i) A copy of this standard and appendices;
- (ii) A description of the affected employee's former, current, and anticipated duties as they relate to the employee's occupational exposure to cadmium;
- (iii) The employee's former, current, and anticipated future levels of occupational exposure to cadmium;
- (iv) A description of any personal protective equipment, including respirators, used or to be used by the employee, including when and for how long the employee has used that equipment; and
- (v) relevant results of previous biological monitoring and medical examinations.
- (10) Physician's written medical opinion. (i) The employer shall promptly obtain a written, signed medical opinion from the examining physician for each medical examination performed on each employee. This written opinion shall contain:

- (A) The physician's diagnosis for the employee;
- (B) The physician's opinion as to whether the employee has any detected medical condition(s) that would place the employee at increased risk of material impairment to health from further exposure to cadmium, including any indications of potential cadmium toxicity;
- (C) The results of any biological or other testing or related evaluations that directly assess the employee's absorption of cadmium;
- (D) Any recommended removal from, or limitation on the activities or duties of the employee or on the employee's use of personal protective equipment, such as respirators;
- (E) A statement that the physician has clearly and carefully explained to the employee the results of the medical examination, including all biological monitoring results and any medical conditions related to cadmium exposure that require further evaluation or treatment, and any limitation on the employee's diet or use of medications.
- (ii) The employer promptly shall obtain a copy of the results of any biological monitoring provided by an employer to an employee independently of a medical examination under paragraphs (l)(2) and (l)(4) of this section, and, in lieu of a written medical opinion, an explanation sheet explaining those results.
- (iii) The employer shall instruct the physician not to reveal orally or in the written medical opinion given to the employer specific findings or diagnoses unrelated to occupational exposure to cadmium.
- (11)Medical Removal Protection (MRP)—(i) General. (A) The employer shall temporarily remove an employee from work where there is excess exposure to cadmium on each occasion that medical removal is required under paragraph (1)(3), (1)(4), or (1)(6) of this section and on each occasion that a physician determines in a written medical opinion that the employee should be removed from such exposure. The physician's determination may be based on biological monitoring results, inability to wear a respirator, evidence of illness, other signs or symptoms of

cadmium-related dysfunction or disease, or any other reason deemed medically sufficient by the physician.

- (B) The employer shall medically remove an employee in accordance with paragraph (l)(11) of this section regardless of whether at the time of removal a job is available into which the removed employee may be transferred.
- (C) Whenever an employee is medically removed under paragraph (l)(11) of this section, the employer shall transfer the removed employee to a job where the exposure to cadmium is within the permissible levels specified in that paragraph as soon as one becomes available.
- (D) For any employee who is medically removed under the provisions of paragraph (l)(11)(i) of this section, the employer shall provide follow-up biological monitoring in accordance with (l)(2)(ii)(B) of this section at least every three months and follow-up medical examinations semi-annually at least every six months until in a written medical opinion the examining physician determines that either the employee may be returned to his/her former job status as specified under paragraph (l)(11)(iv)-(v) of this section or the employee must be permanently removed from excess cadmium expo-
- (E) The employer may not return an employee who has been medically removed for any reason to his/her former job status until a physician determines in a written medical opinion that continued medical removal is no longer necessary to protect the employee's health.
- (ii) Where an employee is found unfit to wear a respirator under paragraph (l)(6)(ii) of this section, the employer shall remove the employee from work where exposure to cadmium is above the PEL.
- (iii) Where removal is based on any reason other than the employee's inability to wear a respirator, the employer shall remove the employee from work where exposure to cadmium is at or above the action level.
- (iv) Except as specified in paragraph (l)(11)(v) of this section, no employee who was removed because his/her level of CdU, CdB and/or β_2 -M exceeded the medical removal trigger levels in para-

graph (l)(3) or (l)(4) of this section may be returned to work with exposure to cadmium at or above the action level until the employee's levels of CdU falls to or below 3 $\mu g/g$ Cr, CdB falls to or below 5 $\mu g/l$ wb, and β_2 -M falls to or below 300 $\mu g/g$ Cr.

- (v) However, when in the examining physician's opinion continued exposure to cadmium will not pose an increased risk to the employee's health and there are special circumstances that make continued medical removal an inappropriate remedy, the physician shall fully discuss these matters with the employee, and then in a written determination may return a worker to his/ her former job status despite what would otherwise be unacceptably high biological monitoring results. after, the returned employee shall continue to be provided with medical surveillance as if he/she were still on medical removal until the employee's levels of CdU fall to or below 3 μg/g Cr, CdB falls to or below 5 μ g/lwb, and β_2 -M falls to or below 300 $\mu g/g$ Cr.
- (vi) Where an employer, although not required by paragraph (l)(11)(i)-(iii) of this section to do so, removes an employee from exposure to cadmium or otherwise places limitations on an employee due to the effects of cadmium exposure on the employee's medical condition, the employer shall provide the same medical removal protection benefits to that employee under paragraph (l)(12) of this section as would have been provided had the removal required under paragraph been (1)(11)(i)-(iii) of this section.
- (12) Medical Removal Protection Benefits (MRPB). (i) The employer shall provide MRPB for up to a maximum of 18 months to an employee each time and while the employee is temporarily medically removed under paragraph (l)(11) of this section.
- (ii) For purposes of this section, the requirement that the employer provide MRPB means that the employer shall maintain the total normal earnings, seniority, and all other employee rights and benefits of the removed employee, including the employee's right to his/her former job status, as if the employee had not been removed from the employee's job or otherwise medically limited.

- (iii) Where, after 18 months on medical removal because of elevated biological monitoring results, the employee's monitoring results have not declined to a low enough level to permit the employee to be returned to his/her former job status:
- (A) The employer shall make available to the employee a medical examination pursuant to this section in order to obtain a final medical determination as to whether the employee may be returned to his/her former job status or must be permanently removed from excess cadmium exposure; and
- (B) The employer shall assure that the final medical determination indicates whether the employee may be returned to his/her former job status and what steps, if any, should be taken to protect the employee's health.
- (iv) The employer may condition the provision of MRPB upon the employee's participation in medical surveil-lance provided in accordance with this section.
- (13) Multiple physician review. (i) If the employer selects the initial physician to conduct any medical examination or consultation provided to an employee under this section, the employee may designate a second physician to:
- (Å) Review any findings, determinations, or recommendations of the initial physician; and
- (B) Conduct such examinations, consultations, and laboratory tests as the second physician deems necessary to facilitate this review.
- (ii) The employer shall promptly notify an employee of the right to seek a second medical opinion after each occasion that an initial physician provided by the employer conducts a medical examination or consultation pursuant to this section. The employer may condition its participation in, and payment for, multiple physician review upon the employee doing the following within fifteen (15) days after receipt of this notice, or receipt of the initial physician's written opinion, whichever is later:
- (A) Informing the employer that he or she intends to seek a medical opinion; and
- (B) Initiating steps to make an appointment with a second physician.

- (iii) If the findings, determinations, or recommendations of the second physician differ from those of the initial physician, then the employer and the employee shall assure that efforts are made for the two physicians to resolve any disagreement.
- (iv) If the two physicians have been unable to quickly resolve their disagreement, then the employer and the employee, through their respective physicians, shall designate a third physician to:
- (A) Review any findings, determinations, or recommendations of the other two physicians; and
- (B) Conduct such examinations, consultations, laboratory tests, and discussions with the other two physicians as the third physician deems necessary to resolve the disagreement among them.
- (v) The employer shall act consistently with the findings, determinations, and recommendations of the third physician, unless the employer and the employee reach an agreement that is consistent with the recommendations of at least one of the other two physicians.
- (14) Alternate physician determination. The employer and an employee or designated employee representative may agree upon the use of any alternate form of physician determination in lieu of the multiple physician review provided by paragraph (l)(13) of this section, so long as the alternative is expeditious and at least as protective of the employee.
- (15) Information the employer must provide the employee. (i) The employer shall provide a copy of the physician's written medical opinion to the examined employee within two weeks after receipt thereof.
- (ii) The employer shall provide the employee with a copy of the employee's biological monitoring results and an explanation sheet explaining the results within two weeks after receipt thereof.
- (iii) Within 30 days after a request by an employee, the employer shall provide the employee with the information the employer is required to provide the examining physician under paragraph (1)(9) of this section.

- (16) Reporting. In addition to other medical events that are required to be reported on the OSHA Form No. 200, the employer shall report any abnormal condition or disorder caused by occupational exposure to cadmium associated with employment as specified in Chapter (V)(E) of the Reporting Guidelines for Occupational Injuries and Illnesses.
- (m) Communication of cadmium hazards to employees—(1) General. In communications concerning cadmium hazards, employers shall comply with the requirements of OSHA's Hazard Communication Standard, 29 CFR 1910.1200, including but not limited to the requirements concerning warning signs and labels, material safety data sheets (MSDS), and employee information and training. In addition, employers shall comply with the following requirements:
- (2) Warning signs. (i) Warning signs shall be provided and displayed in regulated areas. In addition, warning signs shall be posted at all approaches to regulated areas so that an employee may read the signs and take necessary protective steps before entering the area.
- (ii) Warning signs required by paragraph (m)(2)(i) of this section shall bear the following information:

DANGER
CADMIUM
CANCER HAZARD
CAN CAUSE LUNG AND KIDNEY DISEASE
AUTHORIZED PERSONNEL ONLY
RESPIRATORS REQUIRED IN THIS AREA

- (iii) The employer shall assure that signs required by this paragraph are illuminated, cleaned, and maintained as necessary so that the legend is readily visible.
- (3) Warning labels. (i) Shipping and storage containers containing cadmium, cadmium compounds, or cadmium contaminated clothing, equipment, waste, scrap, or debris shall bear appropriate warning labels, as specified in paragraph (m)(3)(ii) of this section.
- (ii) The warning labels shall include at least the following information:

DANGER
CONTAINS CADMIUM
CANCER HAZARD
AVOID CREATING DUST
CAN CAUSE LUNG AND KIDNEY DISEASE

- (iii) Where feasible, installed cadmium products shall have a visible label or other indication that cadmium is present.
- (4) Employee information and training.
 (i) The employer shall institute a training program for all employees who are potentially exposed to cadmium, assure employee participation in the program, and maintain a record of the contents of such program.
- (ii) Training shall be provided prior to or at the time of initial assignment to a job involving potential exposure to cadmium and at least annually thereafter.
- (iii) The employer shall make the training program understandable to the employee and shall assure that each employee is informed of the following:
- (A) The health hazards associated with cadmium exposure, with special attention to the information incorporated in appendix A to this section;
- (B) The quantity, location, manner of use, release, and storage of cadmium in the workplace and the specific nature of operations that could result in exposure to cadmium, especially exposures above the PEL;
- (C) The engineering controls and work practices associated with the employee's job assignment;
- (D) The measures employees can take to protect themselves from exposure to cadmium, including modification of such habits as smoking and personal hygiene, and specific procedures the employer has implemented to protect employees from exposure to cadmium such as appropriate work practices, emergency procedures, and the provision of personal protective equipment;
- (E) The purpose, proper selection, fitting, proper use, and limitations of respirators and protective clothing;
- (F) The purpose and a description of the medical surveillance program required by paragraph (l) of this section;
- (G) The contents of this section and its appendices; and
- (H) The employee's rights of access to records under §1910.20(e) and (g).
- (iv) Additional access to information and training program and materials.

- (A) The employer shall make a copy of this section and its appendices readily available without cost to all affected employees and shall provide a copy if requested.
- (B) The employer shall provide to the Assistant Secretary or the Director, upon request, all materials relating to the employee information and the training program.
- (n) Recordkeeping—(1) Exposure monitoring. (i) The employer shall establish and keep an accurate record of all air monitoring for cadmium in the workplace.
- (ii) This record shall include at least the following information:
- (A) The monitoring date, duration, and results in terms of an 8-hour TWA of each sample taken;
- (B) The name, social security number, and job classification of the employees monitored and of all other employees whose exposures the monitoring is intended to represent;
- (C) A description of the sampling and analytical methods used and evidence of their accuracy;
- (D) The type of respiratory protective device, if any, worn by the monitored employee;
- (E) A notation of any other conditions that might have affected the monitoring results.
- (iii) The employer shall maintain this record for at least thirty (30) years, in accordance with 29 CFR 1910.20.
- (2) Objective data for exemption from requirement for initial monitoring. (i) For purposes of this section, objective data are information demonstrating that a particular product or material containing cadmium or a specific process, operation, or activity involving cadmium cannot release dust or fumes in concentrations at or above the action level even under the worst-case release conditions. Objective data can be obtained from an industry-wide study or from laboratory product test results from manufacturers of cadmium-containing products or materials. The data the employer uses from an industrywide survey must be obtained under workplace conditions closely resembling the processes, types of material, control methods, work practices and

- environmental conditions in the employer's current operations.
- (ii) The employer shall establish and maintain a record of the objective data for at least 30 years.
- (3) Medical surveillance. (i) The employer shall establish and maintain an accurate record for each employee covered by medical surveillance under paragraph (1)(1)(i) of this section.
- (ii) The record shall include at least the following information about the employee:
- (A) Name, social security number, and description of the duties;
- (B) A copy of the physician's written opinions and an explanation sheet for biological monitoring results;
- (C) A copy of the medical history, and the results of any physical examination and all test results that are required to be provided by this section, including biological tests, X-rays, pulmonary function tests, etc., or that have been obtained to further evaluate any condition that might be related to cadmium exposure:
- (D) The employee's medical symptoms that might be related to exposure to cadmium; and
- (E) A copy of the information provided to the physician as required by paragraph (l)(9)(ii)-(v) of this section.
- (iii) The employer shall assure that this record is maintained for the duration of employment plus thirty (30) years, in accordance with 29 CFR 1910.20.
- (4) Training. The employer shall certify that employees have been trained by preparing a certification record which includes the identity of the person trained, the signature of the employer or the person who conducted the training, and the date the training was completed. The certification records shall be prepared at the completion of training and shall be maintained on file for one (1) year beyond the date of training of that employee.
- (5) Availability. (i) Except as otherwise provided for in this section, access to all records required to be maintained by paragraphs (n)(1)-(4) of this section shall be in accordance with the provisions of 29 CFR 1910.20.
- (ii) Within 15 days after a request, the employer shall make an employee's medical records required to be kept by

paragraph (n)(3) of this section available for examination and copying to the subject employee, to designated representatives, to anyone having the specific written consent of the subject employee, and after the employee's death or incapacitation, to the employee's family members.

- (6) Transfer of records. Whenever an employer ceases to do business and there is no successor employer to receive and retain records for the prescribed period or the employer intends to dispose of any records required to be preserved for at least 30 years, the employer shall comply with the requirements concerning transfer of records set forth in 29 CFR 1910.20 (h).
- (o) Observation of monitoring—(1) Employee observation. The employer shall provide affected employees or their designated representatives an opportunity to observe any monitoring of employee exposure to cadmium.
- (2) Observation procedures. When observation of monitoring requires entry into an area where the use of protective clothing or equipment is required, the employer shall provide the observer with that clothing and equipment and shall assure that the observer uses such clothing and equipment and complies with all other applicable safety and health procedures.
- (p) *Dates*—(1) *Effective date.* This section shall become effective December 14, 1992.
- (2) *Start-up dates.* All obligations of this section commence on the effective date except as follows:
- (i) Exposure monitoring. Except for small businesses (nineteen (19) or fewer employees), initial monitoring required by paragraph (d)(2) of this section shall be completed as soon as possible and in any event no later than 60 days after the effective date of this standard. For small businesses, initial monitoring required by paragraph (d)(2) of this section shall be completed as soon as possible and in any event no later than 120 days after the effective date of this standard.
- (ii) Regulated areas. Except for small business, defined under paragraph (p)(2)(i) of this section, regulated areas required to be established by paragraph (e) of this section shall be set up as soon as possible after the results of ex-

posure monitoring are known and in any event no later than 90 days after the effective date of this section. For small businesses, regulated areas required to be established by paragraph (e) of this section shall be set up as soon as possible after the results of exposure monitoring are known and in any event no later than 150 days after the effective date of this section.

- (iii) Respiratory protection. Except for small businesses, defined under paragraph (p)(2)(i) of this section, respiratory protection required by paragraph (g) of this section shall be provided as soon as possible and in any event no later than 90 days after the effective date of this section. For small businesses, respiratory protection required by paragraph (g) of this section shall be provided as soon as possible and in any event no later than 150 days after the effective date of this section.
- (iv) Compliance program. Written compliance programs required by paragraph (f)(2) of this section shall be completed and available for inspection and copying as soon as possible and in any event no later than 1 year after the effective date of this section.
- (v) Methods of compliance. The engineering controls required by paragraph (f)(1) of this section shall be implemented as soon as possible and in any event no later than two (2) years after the effective date of this section. Work practice controls shall be implemented as soon as possible. Work practice controls that are directly related to engineering controls to be implemented in accordance with the compliance plan shall be implemented as soon as possible after such engineering controls are implemented.
- (vi) Hygiene and lunchroom facilities. (A) Handwashing facilities, permanent or temporary, shall be provided in accordance with 29 CFR 1910.141 (d)(1) and (2) as soon as possible and in any event no later than 60 days after the effective date of this section.
- (B) Change rooms, showers, and lunchroom facilities shall be completed as soon as possible and in any event no later than 1 year after the effective date of this section.
- (vii) Employee information and training. Except for small businesses, defined under paragraph (p)(2)(i) of this

section, employee information and training required by paragraph (m)(4) of this section shall be provided as soon as possible and in any event no later than 90 days after the effective date of this standard. For small businesses, employee information and training required by paragraph (m)(4) of this standard shall be provided as soon as possible and in any event no later than 180 days after the effective date of this standard.

(viii) Medical surveillance. Except for small businesses, defined under paragraph (p)(2)(i) of this section, initial medical examinations required by paragraph (l) of this section shall be provided as soon as possible and in any event no later than 90 days after the effective date of this standard. For small businesses, initial medical examinations required by paragraph (l) of this section shall be provided as soon as possible and in any event no later than 180 days after the effective date of this standard.

- (q) Appendices. (1) Appendix C to this section is incorporated as part of this section, and compliance with its contents is mandatory.
- (2) Except where portions of appendices A, B, D, E, and F to this section are expressly incorporated in requirements of this section, these appendices are purely informational and are not intended to create any additional obligations not otherwise imposed or to detract from any existing obligations.

APPENDIX A TO §1910.1027—SUBSTANCE SAFETY DATA SHEET

CADMIUM

I. Substance Identification

- A. Substance: Cadmium.
- B. 8-Hour, Time-weighted-average, Permissible Exposure Limit (TWA PEL):
- 1. TWÅ PEL: Five micrograms of cadmium per cubic meter of air 5 μ g/m³, time-weighted average (TWA) for an 8-hour workday.
- C. Appearance: Cadmium metal—soft, bluewhite, malleable, lustrous metal or grayishwhite powder. Some cadmium compounds may also appear as a brown, yellow, or red powdery substance.

II. Health Hazard Data

A. Routes of Exposure. Cadmium can cause local skin or eye irritation. Cadmium can affect your health if you inhale it or if you swallow it.

- B. Effects of Overexposure.
- 1. Short-term (acute) exposure: Cadmium is much more dangerous by inhalation than by ingestion. High exposures to cadmium that may be immediately dangerous to life or health occur in jobs where workers handle large quantities of cadmium dust or fume; heat cadmium-containing compounds or cadmium-coated surfaces; weld with cadmium solders or cut cadmium-containing materials such as bolts.
- 2. Severe exposure may occur before symptoms appear. Early symptoms may include mild irritation of the upper respiratory tract, a sensation of constriction of the throat, a metallic taste and/or a cough. A period of 1-10 hours may precede the onset of rapidly progressing shortness of breath, chest pain, and flu-like symptoms with weakness, fever, headache, chills, sweating and muscular pain. Acute pulmonary edema usually develops within 24 hours and reaches a maximum by three days. If death from asphyxia does not occur, symptoms may resolve within a week.
- 3. Long-term (chronic) exposure. Repeated or long-term exposure to cadmium, even at relatively low concentrations, may result in kidney damage and an increased risk of cancer of the lung and of the prostate.
 - C. Emergency First Aid Procedures.
- 1. Eye exposure: Direct contact may cause redness or pain. Wash eyes immediately with large amounts of water, lifting the upper and lower eyelids. Get medical attention immediately.
- 2. Skin exposure: Direct contact may result in irritation. Remove contaminated clothing and shoes immediately. Wash affected area with soap or mild detergent and large amounts of water. Get medical attention immediately.
- 3. Ingestion: Ingestion may result in vomiting, abdominal pain, nausea, diarrhea, headache and sore throat. Treatment for symptoms must be administered by medical personnel. Under no circumstances should the employer allow any person whom he retains, employs, supervises or controls to engage in therapeutic chelation. Such treatment is likely to translocate cadmium from pulmonary or other tissue to renal tissue. Get medical attention immediately.
- 4. Inhalation: If large amounts of cadmium are inhaled, the exposed person must be moved to fresh air at once. If breathing has stopped, perform cardiopulmonary resuscitation. Administer oxygen if available. Keep the affected person warm and at rest. Get medical attention immediately.
- 5. Rescue: Move the affected person from the hazardous exposure. If the exposed person has been overcome, attempt rescue only after notifying at least one other person of the emergency and putting into effect established emergency procedures. Do not become

a casualty yourself. Understand your emergency rescue procedures and know the location of the emergency equipment before the need arises.

III. Employee Information

A. Protective Clothing and Equipment.

1. Respirators: You may be required to wear a respirator for non-routine activities; in emergencies; while your employer is in the process of reducing cadmium exposures through engineering controls; and where engineering controls are not feasible. If respirators are worn in the future, they must have a joint Mine Safety and Health Administration (MSHA) and National Institute for Occupational Safety and Health (NIOSH) label of approval. Cadmium does not have a detectable odor except at levels well above the permissible exposure limits. If you can smell cadmium while wearing a respirator, proceed immediately to fresh air. If you experience difficulty breathing while wearing a respirator, tell your employer.

2. Protective Clothing: You may be required to wear impermeable clothing, gloves, foot gear, a face shield, or other appropriate protective clothing to prevent skin contact with cadmium. Where protective clothing is required, your employer must provide clean garments to you as necessary to assure that the clothing protects you adequately. The employer must replace or repair protective clothing that has become torn or otherwise damaged.

3. Eye Protection: You may be required to wear splash-proof or dust resistant goggles to prevent eye contact with cadmium.

B. Employer Requirements.

- 1. Medical: If you are exposed to cadmium at or above the action level, your employer is required to provide a medical examination, laboratory tests and a medical history according to the medical surveillance provisions under paragraph (1) of this standard. (See summary chart and tables in this appendix A.) These tests shall be provided without cost to you. In addition, if you are accidentally exposed to cadmium under conditions known or suspected to constitute toxic exposure to cadmium, your employer is required to make special tests available to you.
- 2. Access to Records: All medical records are kept strictly confidential. You or your representative are entitled to see the records of measurements of your exposure to cadmium. Your medical examination records can be furnished to your personal physician or designated representative upon request by you to your employer.

 3. Observation of Monitoring: Your em-
- 3. Observation of Monitoring: Your employer is required to perform measurements that are representative of your exposure to cadmium and you or your designated representative are entitled to observe the monitoring procedure. You are entitled to observe

the steps taken in the measurement procedure, and to record the results obtained. When the monitoring procedure is taking place in an area where respirators or personal protective clothing and equipment are required to be worn, you or your representative must also be provided with, and must wear the protective clothing and equipment.

C. Employee Requirements—You will not be able to smoke, eat, drink, chew gum or to-bacco, or apply cosmetics while working with cadmium in regulated areas. You will also not be able to carry or store tobacco products, gum, food, drinks or cosmetics in regulated areas because these products easily become contaminated with cadmium from the workplace and can therefore create another source of unnecessary cadmium exposure.

Some workers will have to change out of work clothes and shower at the end of the day, as part of their workday, in order to wash cadmium from skin and hair. Handwashing and cadmium-free eating facilities shall be provided by the employer and proper hygiene should always be performed before eating. It is also recommended that you do not smoke or use tobacco products, because among other things, they naturally contain cadmium. For further information, read the labeling on such products.

IV. Physician Information

A. Introduction.—The medical surveillance provisions of paragraph (1) generally are aimed at accomplishing three main interrelated purposes: First, identifying employees at higher risk of adverse health effects from excess, chronic exposure to cadmium; second, preventing cadmium-induced disease; and third, detecting and minimizing existing cadmium-induced disease. The core of medical surveillance in this standard is the early and periodic monitoring of the employee's biological indicators of: (a) Recent exposure to cadmium; (b) cadmium body burden; and (c) potential and actual kidney damage associated with exposure to cadmium.

The main adverse health effects associated with cadmium overexposure are lung cancer and kidney dysfunction. It is not yet known how to adequately biologically monitor human beings to specifically prevent cadmium-induced lung cancer. By contrast, the kidney can be monitored to provide prevention and early detection of cadmium-induced kidney damage. Since, for non-carcinogenic effects, the kidney is considered the primary target organ of chronic exposure to cadmium, the medical surveillance provisions of this standard effectively focus on cadmiuminduced kidney disease. Within that focus, the aim, where possible, is to prevent the onset of such disease and, where necessary, to minimize such disease as may already exist. The by-products of successful prevention of kidney disease are anticipated to be

the reduction and prevention of other cad-

mium-induced diseases.
B. Health Effects.—The major health effects associated with cadmium overexposure are described below.

1. Kidney: The most prevalent non-malignant disease observed among workers chronically exposed to cadmium is kidney dysfunction. Initially, such dysfunction is manifested as proteinuria. The proteinuria associated with cadmium exposure is most commonly characterized by excretion of low-molecular weight proteins (15,000 to 40,000 MW) accompanied by loss of electrolytes, uric acid, calcium, amino acids, and phosphate. The compounds commonly excreted include: beta-2-microglobulin (β_2-M) , retinol binding protein (RBP), immunoglobulin light chains, and lysozyme. Excretion of low molecular weight proteins are characteristic of damage to the proximal tubules of the kidney (Iwao et al., 1980).

It has also been observed that exposure to cadmium may lead to urinary excretion of high-molecular weight proteins such as albumin, immunoglobulin G, and glycoproteins (Ex. 29). Excretion of high-molecular weight proteins is typically indicative of damage to the glomeruli of the kidney. Bernard *et al.*, (1979) suggest that damage to the glomeruli and damage to the proximal tubules of the kidney may both be linked to cadmium exposure but they may occur independently of each other.

Several studies indicate that the onset of low-molecular weight proteinuria is a sign of irreversible kidney damage (Friberg et al., 1974; Roels et al., 1982; Piscator 1984; Elinder et al., 1985; Smith et al., 1986). Above specific levels of β_2 -M associated with cadmium exposure it is unlikely that β_2 -M levels return to normal even when cadmium exposure is eliminated by removal of the individual from the cadmium work environment (Friberg, Ex. 29, 1990).

Some studies indicate that such proteinuria may be progressive; levels of $\hat{\beta}_2$ -M observed in the urine increase with time even after cadmium exposure has ceased. See, for example, Elinder et al., 1985. Such observations, however, are not universal, and it has been suggested that studies in which proteinuria has not been observed to progress may not have tracked patients for a sufficiently long time interval (Jarup, Ex. 8-661).

When cadmium exposure continues after proteinuria. onset of chronic nephrotoxicity may occur (Friberg, Ex. 29). Uremia results from the inability of the glomerulus to adequately filter blood. This leads to severe disturbance of electrolyte concentrations and may lead to various clinical complications including kidney stones (L-140-50)

After prolonged exposure to cadmium, glomerular proteinuria, glucosuria, aminoaciduria, phosphaturia, and hypercalciuria may develop (Exs. 8-86, 4-28, 14-18). Phosphate, calcium, glucose, and amino acids are essential to life, and under normal conditions, their excretion should be regulated by the kidney. Once low molecular weight proteinuria has developed, these elements dissipate from the human body. Loss of glomerular function may also occur, manifested by decreased glomerular filtration rate and increased serum creatinine. Severe cadmium-induced renal damage may eventually develop into chronic renal failure and uremia (Ex. 55).

Studies in which animals are chronically exposed to cadmium confirm the renal effects observed in humans (Friberg et al., 1986). Animal studies also confirm problems with calcium metabolism and related skeletal effects which have been observed among humans exposed to cadmium in addition to the renal effects. Other effects commonly reported in chronic animal studies include anechanges in liver morphology, immunosuppression and hypertension. Some of these effects may be associated with cofactors. Hypertension, for example, appears to be associated with diet as well as cadmium exposure. Animals injected with cadmium have also shown testicular necrosis (Ex. 8-86B).

2. Biological Markers

It is universally recognized that the best measures of cadmium exposures and its effects are measurements of cadmium in biological fluids, especially urine and blood. Of the two, CdU is conventionally used to determine body burden of cadmium in workers without kidney disease. CdB is conventionally used to monitor for recent exposure to cadmium. In addition, levels of CdU and CdB historically have been used to predict the percent of the population likely to develop kidney disease (Thun *et al*., Ěx. L-140-50; WHO, Ex. 8-674; ACGIH, Exs. 8-667, 140-50).

The third biological parameter upon which OSHA relies for medical surveillance is Beta-2-microglobulin in urine (β₂-M), a low molecular weight protein. Excess β_2 -M has been widely accepted by physicians and scientists as a reliable indicator of functional damage to the proximal tubule of the kidney (Exs. 8-447, 144-3-C, 4-47, L-140-45, 19-43-A).

Excess β_2 -M is found when the proximal tubules can no longer reabsorb this protein in a normal manner. This failure of the proximal tubules is an early stage of a kind of kidney disease that commonly occurs among workers with excessive cadmium exposure. Used in conjunction with biological test results indicating abnormal levels of CdU and CdB, the finding of excess β_2 -M can establish for an examining physician that any existing kidney disease is probably cadmium-related (Trs. 6/6/90, pp. 82–86, 122, 134). The upper limits of normal levels for cadmium in urine and

cadmium in blood are 3 μg Cd/gram creatinine in urine and 5 $\mu g Cd/liter$ whole blood, respectively. These levels were derived from broad-based population studies.

Three issues confront the physicians in the use of β_2 -M as a marker of kidney dysfunction and material impairment. First, there are a few other causes of elevated levels of β₂-M not related to cadmium exposures, some of which may be rather common diseases and some of which are serious diseases (e.g., myeloma or transient flu, Exs. 29 and 8-086). These can be medically evaluated as alternative causes (Friberg, Ex. 29). Also, there are other factors that can cause β_2 -M to degrade so that low levels would result in workers with tubular dysfunction. For example, regarding the degradation of β_2 -M, workers with acidic urine (pH<6) might have β_2 -M levels that are within the "normal" range when in fact kidney dysfunction has occurred (Ex. L-140-1) and the low molecular weight proteins are degraded in acid urine. Thus, it is very important that the pH of urine be measured, that urine samples be buffered as necessary (See appendix F.), and that urine samples be handled correctly, i.e., measure the pH of freshly voided urine samples, then if necessary, buffer to pH>6 (or above for shipping purposes), measure pH again and then, perhaps, freeze the sample for storage and shipping. (See also appendix F.) Second, there is debate over the pathological significance of proteinuria, however, most world experts believe that β_2 -M levels greater than 300 µg/g Cr are abnormal (Elinder, Ex. 55, Friberg, Ex. 29). Such levels signify kidney dysfunction that constitutes material impairment of health. Finally, detection of β_2 -M at low levels has often been considered difficult, however, many laboratories have the capability of detecting excess β₂-M using simple kits, such as the Phadebas Delphia test, that are accurate to levels of 100 $\mu g \beta_2$ -M/g Cr U (Ex. L-140-1).

Specific recommendations for ways to measure β₂-M and proper handling of urine samples to prevent degradation of β_2 -M have been addressed by OSHA in appendix F, in the section on laboratory standardization. All biological samples must be analyzed in a laboratory that is proficient in the analysis of that particular analyte, under paragraph (l)(l)(iv). (See appendix F). Specifically, under paragraph (l)(1)(iv), the employer is to assure that the collecting and handling of biological samples of cadmium in urine (CdU), cadmium in blood (CdB), and beta-2 microglobulin in urine (β2-M) taken from employees is collected in a manner that assures reliability. The employer must also assure that analysis of biological samples of cadmium in urine (CdU), cadmium in blood (CdB), and beta-2 microglobulin in urine (β₂-M) taken from employees is performed in laboratories with demonstrated proficiency for that particular analyte. (See appendix F.)

3. Lung and Prostate Cancer

The primary sites for cadmium-associated cancer appear to be the lung and the prostate (L-140-50). Evidence for an association between cancer and cadmium exposure derives from both epidemiological studies and animal experiments. Mortality from prostate cancer associated with cadmium is slightly elevated in several industrial cohorts, but the number of cases is small and there is not clear dose-response relationship. More substantive evidence exists for lung cancer.

The major epidemiological study of lung cancer was conducted by Thun *et al.*, (Ex. 4-68). Adequate data on cadmium exposures were available to allow evaluation of doseresponse relationships between cadmium exposure and lung cancer. A statistically significant excess of lung cancer attributed to cadmium exposure was observed in this study even when confounding variables such as co-exposure to arsenic and smoking habits were taken into consideration (Ex. L-140-50).

The primary evidence for quantifying a link between lung cancer and cadmium exposure from animal studies derives from two rat bioassay studies; one by Takenaka *et al.*, (1983), which is a study of cadmium chloride and a second study by Oldiges and Glaser (1990) of four cadmium compounds.

Based on the above cited studies, the U.S. Environmental Protection Agency (EPA) classified cadmium as "B1", a probable human carcinogen, in 1985 (Ex. 4-4). The International Agency for Research on Cancer (IARC) in 1987 also recommended that cadmium be listed as "2A", a probable human carcinogen (Ex. 4-15). The American Conference of Governmental Industrial Hygienists (ACGIH) has recently recommended that cadmium be labeled as a carcinogen. Since 1984, NIOSH has concluded that cadmium is possibly a human carcinogen and has recommended that exposures be controlled to the lowest level feasible.

4. Non-carcinogenic Effects

Acute pneumonitis occurs 10 to 24 hours after initial acute inhalation of high levels of cadmium fumes with symptoms such as fever and chest pain (Exs. 30, 8–86B). In extreme exposure cases pulmonary edema may develop and cause death several days after exposure. Little actual exposure measurement data is available on the level of airborne cadmium exposure that causes such immediate adverse lung effects, nonetheless, it is reasonable to believe a cadmium concentration of approximately 1 mg/m³ over an eight hour period is "immediately dangerous" (55 FR 4052, ANSI; Ex. 8–86B).

In addition to acute lung effects and chronic renal effects, long term exposure to cadmium may cause other severe effects on the respiratory system. Reduced pulmonary function and chronic lung disease indicative

of emphysema have been observed in workers who have had prolonged exposure to cadmium dust or fumes (Exs. 4-29, 4-22, 4-42, 4-50, 4-63). In a study of workers conducted by Kazantzis et al., a statistically significant excess of worker deaths due to chronic bronchitis was found, which in his opinion was directly related to high cadmium exposures of 1 mg/m³ or more (Tr. 6/8/90, pp. 156-157).

Cadmium need not be respirable to constitute a hazard. Inspirable cadmium particles that are too large to be respirable but small enough to enter the tracheobronchial region of the lung can lead bronchoconstriction, chronic pulmonary disease, and cancer of that portion of the lung. All of these diseases have been associated with occupational exposure to cadmium (Ex. 8-86B). Particles that are constrained by their size to the extra-thoracic regions of the respiratory system such as the nose and maxillary sinuses can be swallowed through mucocillary clearance and be absorbed into the body (ACGIH, Ex. 8-692). The impaction of these particles in the upper airways can lead to anosmia, or loss of sense of smell, which is an early indication of overexposure among workers exposed to heavy metals. This condition is commonly reported among cadmium-exposed workers (Ex. 8-86-B).

C. Medical Surveillance

In general, the main provisions of the medical surveillance section of the standard, under paragraphs (l)(1)-(17) of the regulatory text, are as follows:

- 1. Workers exposed above the action level are covered:
- 2. Workers with intermittent exposures are
- 3. Past workers who are covered receive biological monitoring for at least one year;
- 4. Initial examinations include a medical questionnaire and biological monitoring of cadmium in blood (CdB), cadmium in urine (CdU), and Beta-2-microglobulin in urine (β2-M);
- 5. Biological monitoring of these three analytes is performed at least annually; full medical examinations are performed biennially;
- 6. Until five years from the effective date of the standard, medical removal is required when CdU is greater than 15 $\mu g/gram$ creatinine (g Cr), or CdB is greater than 15 μ g/liter whole blood (lwb), or β_2 -M is greater than 1500 μ g/g Cr, and CdB is greater than 5 μ g/lwb or CdU is greater than 3 μg/g Cr;
- 7. Beginning five years after the standard is in effect, medical removal triggers will be
- 8. Medical removal protection benefits are to be provided for up to 18 months;
- 9. Limited initial medical examinations are required for respirator usage;

- 10. Major provisions are fully described under section (l) of the regulatory text; they are outlined here as follows:
 - A. Eligibility
- B. Biological monitoring
 C. Actions triggered by levels of CdU, CdB, and β₂-M (See Summary Charts and Tables in Attachment-1.)
- D. Periodic medical surveillance
- E. Actions triggered by periodic medical surveillance (See appendix A Summary Chart and Tables in Attachment-1.)
- F. Respirator usage
- G. Emergency medical examinations
- H. Termination examination
- I. Information to physician
- J. Physician's medical opinion K. Medical removal protection
- L. Medical removal protection benefits
- M. Multiple physician review
- N. Alternate physician review
- O. Information employer gives to employee
- P. Recordkeeping
- Q. Reporting on OSHA form 200
- 11. The above mentioned summary of the medical surveillance provisions, the summary chart, and tables for the actions triggered at different levels of CdU, CdB and β_2 -M (in appendix A Attachment-1) are included only for the purpose of facilitating understanding of the provisions of paragraphs (1)(3) of the final cadmium standard. The summary of the provisions, the summary chart, and the tables do not add to or reduce the requirements in paragraph (1)(3)

D. Recommendations to Physicians

- 1. It is strongly recommended that patients with tubular proteinuria are counseled on: The hazards of smoking; avoidance of nephrotoxins and certain prescriptions and over-the-counter medications that may exacerbate kidney symptoms; how to control diabetes and/or blood pressure; proper hydration, diet, and exercise (Ex. 19-2). A list of prominent or common nephrotoxins is attached. (See appendix A Attachment-2.)
 2. DO NOT CHELATE; KNOW WHICH
- DRUGS ARE NEPHROTOXINS OR ARE AS-SOCIATED WITH NEPHRITIS.
- 3. The gravity of cadmium-induced renal damage is compounded by the fact there is no medical treatment to prevent or reduce the accumulation of cadmium in the kidney (Ex. 8-619). Dr. Friberg, a leading world expert on cadmium toxicity, indicated in 1992, that there is no form of chelating agent that could be used without substantial risk. He stated that tubular proteinuria has to be treated in the same way as other kidney disorders (Ex. 29).
- 4 After the results of a workers' biological monitoring or medical examination are received the employer is required to provide an information sheet to the patient, briefly explaining the significance of the results. (See Attachment 3 of this appendix A.)

- 5. For additional information the physician is referred to the following additional resources:
- a. The physician can always obtain a copy of the preamble, with its full discussion of the health effects, from OSHA's Computerized Information System (OCIS).
- b. The Docket Officer maintains a record of the rulemaking. The Cadmium Docket (H– 057A), is located at 200 Constitution Ave. NW., room N–2625, Washington, DC 20210; telephone: 202–219–7894.
- c. The following articles and exhibits in particular from that docket (H-057A):

Exhibit num- ber	Author and paper title
8–447	Lauwerys et. al., Guide for physicians, "Health Maintenance of Workers Exposed to Cadmium," published by the Cadmium Council.
4–67	Takenaka, S., H. Oldiges, H. Konig, D. Hochrainer, G. Oberdorster. "Carcinogenicity of Cadmium Chloride Aerosols in Wistar Rats". <i>JNCI</i> 70:367–373, 1983. (32)
4–68	Thun, M.J., T.M. Schnoor, A.B. Smith, W.E. Halperin, R.A. Lemen. "Mortality Among a Cohort of U.S. Cadmium Production Workers—An Update." <i>JNCI</i> 74(2):325–33, 1985. (8)
4–25	Elinder, C.G., Kjellstrom, T., Hogstedt, C., et al., "Cancer Mortality of Cadmium Workers." Brit. J. Ind. Med. 42:651–655, 1985. (14)
4–26	Ellis, K.J. et al., "Critical Concentrations of Cadmium in Human Renal Cortex: Dose Effect Studies to Cadmium Smelter Workers." J. Toxicol. Environ. Health 7:691–703, 1981. (76)
4–27	
4–28	Falck, F.Y., Jr., Fine, L.J., Smith, R.G., McClatchey, K.D., Annesley, T., England, B., and Schork, A.M. "Occupational Cadmium Exposure and Renal Status." <i>Am. J. Ind. Med.</i> 4:541, 1983. (64)
8–86A	
8–86B	
L-140-45	
L-140-50	Thun, M., Elinder, C.G., Friberg, L, "Scientific Basis for an Occupational Standard for Cadmium, Am. J. Ind. Med., 20; 629–642, 1991.

V. Information Sheet

The information sheet (appendix A Attachment-3.) or an equally explanatory one should be provided to you after any biological monitoring results are reviewed by the physician, or where applicable, after any medical examination.

ATTACHMENT 1—APPENDIX A SUMMARY CHART AND TABLES A AND B OF ACTIONS TRIGGERED BY BIOLOGICAL MONITORING

APPENDIX A SUMMARY CHART: SECTION (1)(3)
MEDICAL SURVEILLANCE

Categorizing Biological Monitoring Results

- (A) Biological monitoring results categories are set forth in Appendix A Table A for the periods ending December 31, 1998 and for the period beginning January 1, 1999.
- (B) The results of the biological monitoring for the initial medical exam and the subsequent exams shall determine an employee's biological monitoring result category.

Actions Triggered by Biological Monitoring

- (A)
- (i) The actions triggered by biological monitoring for an employee are set forth in Appendix A Table B.
- (ii) The biological monitoring results for each employee under section (1)(3) shall de-

termine the actions required for that employee. That is, for any employee in biological monitoring category C, the employer will perform all of the actions for which there is an X in column C of Appendix A Table B.

- (iii) An employee is assigned the alphabetical category ("A" being the lowest) depending upon the test results of the three biological markers.
- (iv) An employee is assigned category A if monitoring results for all three biological markers fall at or below the levels indicated in the table listed for category A.
- (v) An employee is assigned category B if any monitoring result for any of the three biological markers fall within the range of levels indicated in the table listed for category B, providing no result exceeds the levels listed for category B.
- (vi) An employee is assigned category C if any monitoring result for any of the three biological markers are above the levels listed for category C.
- (B) The user of Appendix A Tables A and B should know that these tables are provided only to facilitate understanding of the relevant provisions of paragraph (I)(3) of this section. Appendix A Tables A and B are not meant to add to or subtract from the requirements of those provisions.

APPENDIX A TABLE A—CATEGORIZATION OF BIOLOGICAL MONITORING RESULTS

APPLICABLE THROUGH 1998 ONLY

Biological marker		Monitoring result categories		
		В	С	
Cadmium in urine (CdU) (μ g/g creatinine)	≤3 ≤300 ≤5	>3 and ≤15 >300 and ≤1500 >5 and ≤15	>15 >1500* >15	

^{*} If an employee's β_2 -M levels are above 1,500 μ g/g creatinine, in order for mandatory medical removal to be required (See Appendix A Table B.), either the employee's CdU level must also be >3 μ g/g creatinine or CdB level must also be >5 μ g/liter whole blood.

APPLICABLE BEGINNING JANUARY 1, 1999

Biological marker		Monitoring result categories		
		В	С	
Cadmium in urine (CdU) (μ g/g creatinine)	≤3 ≤300 ≤5	>3 and ≤7 >300 and ≤750 >5 and ≤10	>7 >750* >10	

^{*}If an employee's β₂-M levels are above 750 μg/g creatinine, in order for mandatory medical removal to be required (See Appendix A Table B.), either the employee's CdU level must also be >3 μg/g creatinine or CdB level must also be >5 μg/liter whole blood

APPENDIX A TABLE B—ACTIONS DETERMINED BY BIOLOGICAL MONITORING

This table presents the actions required based on the monitoring result in Appendix A Table A. Each item is a separate requirement in citing non-compliance. For example, a medical examination within 90 days for an employee in category B is separate from the requirement to administer a periodic medical examination for category B employees on an annual basis.

Required actions		Monitoring result category		
		B1	C 1	
(1) Biological monitoring: (a) Annual(b) Semiannual	x	×		
(c) Quarterly(2) Medical examination:			×	
(a) Biennial (b) Annual. (c) Semiannual.	X	x	×	
(d) Within 90 days		X	X	
(a) Excess cadmium exposure (b) Work practices (c) Personal hygiene		X X X	X X X	
(d) Respirator usage		X X X	X X	
(g) Engineering controls(h) Correct within 30 days		X	X	
(i) Periodically assess exposures		x	X X X ²	

¹ For all employees covered by medical surveillance exclusively because of exposures prior to the effective date of this standard, if they are in Category A, the employer shall follow the requirements of paragraphs (I)(3)(i)(B) and (I)(4)(v)(A). If they are in Category B or C, the employer shall follow the requirements of paragraphs (I)(4)(v)(B)–(C). ²See footnote Appendix A Table A.

APPENDIX A—ATTACHMENT 2—LIST OF MEDICATIONS

A list of the more common medications that a physician, and the employee, may wish to review is likely to include some of the following: (1) Anticonvulsants: Paramethadione, phenytoin, trimethadone;

drugs: Captopril, antihypertensive (2) methyldopa; antimicrobials: (3) Aminoglycosides, amphotericin В, cephalosporins, ethambutol; (4) Cisplatin, antineoplastic agents: methotrexate, mitomycin-C, nitrosoureas,

radiation: (4) sulfonamide diuretics: Acetazolamide, chlorthalidone, furosemide. thiazides; (5) halogenated alkanes, hydrocarbons, and solvents that may occur in some settings: Carbon tetrachloride, ethylene glycol, toluene; iodinated radiographic contrast media; nonsteroidal anti-inflammatory drugs; and, (7) other miscellaneous Acetominophen, compounds: allopurinol, amphetamines, azathioprine, cimetidine cyclosporine, lithium, methoxyflurane, methysergide, D-penicillamine, phenacetin, phenendione. A list of drugs associated with acute interstitial nephritis includes: (1) Antimicrobial drugs: Ĉephalosporins, chlorcolistin, amphenicol. ervthromycin. ethambutol, isoniazid, para-aminosalicylic acid, penicillins, polymyxin B, rifampin, sulfonamides. tetracyclines, and vancomycin; (2) other miscellaneous drugs: azathioprine. Allopurinol. antipyrene. cimetidine, captopril. clofibrate. methyldopa, phenindione, phenylpropanolamine, phenytoin, probenecid, sulfinpyrazone, sulfonamid diuretics, triamterene; and, (3) metals: Bismuth, gold.

This list have been derived from commonly available medical textbooks (e.g., Ex. 14-18). The list has been included merely to facilitate the physician's, employer's, and employee's understanding. The list does not represent an official OSHA opinion or policy regarding the use of these medications for particular employees. The use of such medications should be under physician discretion.

ATTACHMENT 3—BIOLOGICAL MONITORING AND MEDICAL EXAMINATION RESULTS

Employee
Testing Date
Cadmium in Urine μg/g Cr—Normal
Levels: ≤3 μg/g Cr.
Cadmium in Blood μg/lwb—Normal
Levels: ≤5 μg/lwb.
Beta-2-microglobulin in Urine μg/g
Cr—Normal Levels: ≤300 μg/g Cr.
Physical Examination Results: N/A
Satisfactory Unsatisfactory (see
physician again).
Physician's Review of Pulmonary Function
Test: N/A Normal Abnormal

Next biological monitoring or medical examination scheduled for

The biological monitoring program has been designed for three main purposes: 1) to identify employees at risk of adverse health effects from excess, chronic exposure to cadmium; 2) to prevent cadmium-induced disease(s); and 3) to detect and minimize existing cadmium-induced disease(s).

The levels of cadmium in the urine and blood provide an estimate of the total amount of cadmium in the body. The amount of a specific protein in the urine (beta-2-microglobulin) indicates changes in kidney function. All three tests must be evaluated

together. A single mildly elevated result may not be important if testing at a later time indicates that the results are normal and the workplace has been evaluated to decrease possible sources of cadmium exposure. The levels of cadmium or beta-2-microglobulin may change over a period of days to months and the time needed for those changes to occur is different for each worker.

If the results for biological monitoring are above specific ''high levels'' [cadmium urine greater than 10 micrograms per gram of creatinine ($\mu g/g$ Cr), cadmium blood greater than 10 micrograms per liter of whole blood ($\mu g/lwb$), or beta-2-microglobulin greater than 1000 micrograms per gram of creatinine ($\mu g/g$ Cr)], the worker has a much greater chance of developing other kidney diseases.

One way to measure for kidney function is by measuring beta-2-microglobulin in the urine. Beta-2-microglobulin is a protein which is normally found in the blood as it is being filtered in the kidney, and the kidney reabsorbs or returns almost all of the beta-2microglobulin to the blood. A very small amount (less than 300 µg/g Cr in the urine) of beta-2-microglobulin is not reabsorbed into the blood, but is released in the urine. If cadmium damages the kidney, the amount of beta-2-microglobulin in the urine increases because the kidney cells are unable to reabsorb the beta-2-microglobulin normally. An increase in the amount of beta-2-microglobulin in the urine is a very early sign of kidney dysfunction. A small increase in beta-2microglobulin in the urine will serve as an early warning sign that the worker may be absorbing cadmium from the air, cigarettes contaminated in the workplace, or eating in areas that are cadmium contaminated.

Even if cadmium causes permanent changes in the kidney's ability to reabsorb beta-2-microglobulin, and the beta-2-microglobulin is above the "high levels", the loss of kidney function may not lead to any serious health problems. Also, renal function naturally declines as people age. The risk for changes in kidney function for workers who have biological monitoring results between the "normal values" and the "high levels" is not well known. Some people are more cadmium-tolerant, while others are more cadmium-susceptible.

For anyone with even a slight increase of beta-2-microglobulin, cadmium in the urine, or cadmium in the blood, it is very important to protect the kidney from further damage. Kidney damage can come from other sources than excess cadmium-exposure so it is also recommended that if a worker's levels are "high" he/she should receive counseling about drinking more water; avoiding cadmium-tainted tobacco and certain medications (nephrotoxins, acetaminophen); controlling diet, vitamin intake, blood pressure and diabetes; etc.

APPENDIX B TO §1910.1027—SUBSTANCE TECHNICAL GUIDELINES FOR CADMIUM

I. Cadmium Metal

A. Physical and Chemical Data.

1. Substance Identification.

Chemical name: Cadmium.

Formula: Cd.

Molecular Weight: 112.4.

Chemical Abstracts Service (CAS) Registry

No.: 7740-43-9.

Other Identifiers: RETCS EU9800000; EPA D006; DOT 2570 53.

Synonyms: Colloidal Cadmium: Kadmium (German): CI 77180.

2. Physical data.

Boiling point: (760 mm Hg): 765 degrees C.

Melting point: 321 degrees C.

Specific Gravity: (H2 O=@ 20 °C): 8.64.

Solubility: Insoluble in water; soluble in dilute nitric acid and in sulfuric acid.

Appearance: Soft, blue-white, malleable, lustrous metal or grayish-white powder.

B. Fire, Explosion and Reactivity Data.

1. Fire.

Fire and Explosion Hazards: The finely divided metal is pyrophoric, that is the dust is a severe fire hazard and moderate explosion hazard when exposed to heat or flame. Burning material reacts violently with extinguishing agents such as water, foam, carbon dioxide, and halons.

Flash point: Flammable (dust).

Extinguishing media: Dry sand, dry dolomite, dry graphite, or sodimum chloride.

2. Reactivity.

Conditions contributing to instability: Stable when kept in sealed containers under normal temperatures and pressure, but dust may ignite upon contact with air. Metal tarnishes in moist air.

Incompatibilities: Ammonium nitrate, fused: Reacts violently or explosively with cadmium dust below 20 °C. Hydrozoic acid: Violent explosion occurs after 30 minutes. Acids: Reacts violently, forms hydrogen gas. Oxidizing agents or metals: Strong reaction with cadmium dust. Nitryl fluoride at slightly elevated temperature: Glowing or white incandescence occurs. Selenium: Reacts exothermically. Ammonia: Corrosive reaction. Sulfur dioxide: Corrosive reaction. Fire extinguishing agents (water, foam, carbon dioxide, and halons): Reacts violently. Tellurium: Incandescent reaction in hydrogen atmosphere.

Hazardous decomposition products: The heated metal rapidly forms highly toxic, brownish fumes of oxides of cadmium.

C. Spill, Leak and Disposal Procedures.

1. Steps to be taken if the materials is released or spilled. Do not touch spilled material. Stop leak if you can do it without risk. Do not get water inside container. For large spills, dike spill for later disposal. Keep unnecessary people away. Isolate hazard area and deny entry. The Superfund Amendments and Reauthorization Act of 1986 Section 304 requires that a release equal to or greater than the reportable quantity for this substance (1 pound) must be immediately reported to the local emergency planning committee, the state emergency response commission, and the National Response Center (800) 424-8802; in Washington, DC metropolitan area (202) 426-2675.

II. Cadmium Oxide

A. Physical and Chemical Date.

1. Substance identification.

Chemical name: Cadmium Oxide.

Formula: CdO.

Molecular Weight: 128.4. CAS No.: 1306-19-0.

Other Identifiers: RTECS EV1929500.

Synonyms: Kadmu tlenek (Polish).

2. Physical data.

Boiling point (760 mm Hg): 950 degrees C decomposes.

Melting point: 1500 °C. Specific Gravity: (H₂ O=1@20 °C): 7.0.

Solubility: Insoluble in water; soluble in acids and alkalines.

Appearance: Red or brown crystals.

B. Fire, Explosion and Reactivity Data.

Fire and Explosion Hazards: Negligible fire hazard when exposed to heat or flame.

Flash point: Nonflammable.

Extinguishing media: Dry chemical, carbon dioxide, water spray or foam.

2. Reactivity.

Conditions contributing to instability: Stable under normal temperatures and pressures.

Incompatibilities: Magnesium may reduce CdO₂ explosively on heating.

Hazardous decomposition products: Toxic fumes of cadmium

C. Spill Leak and Disposal Procedures.

1. Steps to be taken if the material is released or spilled. Do not touch spilled material. Stop leak if you can do it without risk. For small spills, take up with sand or other absorbent material and place into containers for later disposal. For small dry spills, use a clean shovel to place material into clean, dry container and then cover. Move containers from spill area. For larger spills, dike far ahead of spill for later disposal. Keep unnecessary people away. Isolate hazard area and deny entry. The Superfund Amendments and Reauthorization Act of 1986 Section 304 requires that a release equal to or greater than the reportable quantity for this substance (1 pound) must be immediately reported to the local emergency planning committee, the state emergency response commission, and the National Response Center (800) 424-8802; in Washington, DC metropolitan area (202) 426 - 2675.

III Cadmium Sulfide

A. Physical and Chemical Data.

1. Substance Identification.

Chemical name: Cadmium sulfide.

Formula: CdS.

Molecular weight: 144.5.

CAS No. 1306-23-6.

Other Identifiers: RTECS EV3150000.

Synonyms: Aurora vellow: Cadmium Golden 366; Cadmium Lemon Yellow 527; Cadmium Orange; Cadmium Primrose 819; Cadmium Sulphide; Cadmium Yellow; Cadmium Yellow 000; Cadmium Yellow Conc. Deep; Cadmium Yellow Conc. Golden; Cadmium Yellow Conc. Lemon; Cadmium Yellow Conc. Primrose; Cadmium Yellow Oz. Dark; Cadmium Yellow Primrose 47-1400; Cadmium Yellow 10G Conc.; Cadmium Yellow 892; Cadmopur Golden Yellow N; Cadmopur Yellow: Capsebon; C.I. 77199; C.I. Pigment Orange 20; CI Pigment Yellow 37; Ferro Lemon Yellow; Ferro Orange Yellow; Ferro Yellow; Greenockite; NCI-C02711.

2. Physical data.

Boiling point (760 mm. Hg): sublines in N2 at 980 °C

Melting point: 1750 degrees C (100 atm).

Specific Gravity: (H₂ O=1@ 20 °C): 4.82.

Solubility: Slightly soluble in water; soluble in acid.

Appearance: Light yellow or yellow-orange crystals.

B. Fire, Explosion and Reactivity Data. Fire.

Fire and Explosion Hazards: Neglible fire hazard when exposed to heat or flame. *Flash point:* Nonflammable.

Extinguishing media: Dry chemical, carbon dioxide, water spray or foam.

2. Reactivity.

Conditions contributing to instability: Generally non-reactive under normal conditions. Reacts with acids to form toxic hydrogen sulfide gas.

Incompatibilities: Reacts vigorously with iodinemonochloride.

Hazardous decomposition products: Toxic fumes of cadmium and sulfur oxides.

C. Spill Leak and Disposal Procedures.

1. Steps to be taken if the material is released or spilled. Do not touch spilled material. Stop leak if you can do it without risk. For small, dry spills, with a clean shovel place material into clean, dry container and cover. Move containers from spill area. For larger spills, dike far ahead of spill for later disposal. Keep unnecessary people away. Isolate hazard and deny entry.

IV. Cadmium Chloride.

A. Physical and Chemical Data.

1. Substance Identification.

Chemcail name: Cadmium chloride.

Formula: CdC12.

Molecular weight: 183.3.

CAS No. 10108-64-2.

Other Identifiers: RTECS EY0175000.

Synonyms: Caddy; Cadmium dichloride; NA 2570 (DOT); UI-CAD; dichlorocadmium.

2. Physical data.

Boiling point (760 mm Hg): 960 degrees C. Melting point: 568 degrees C.

Specific Gravity: (H2 O=1 @ 20 °C): 4.05.

Solubility: Soluble in water (140 g/100 cc); soluble in acetone

Appearance: Small, white crystals.

B. Fire, Explosion and Reactivity Data.

1. Fire.

Fire and Explosion Hazards: Negligible fire and negligible explosion hazard in dust form when exposed to heat or flame.

Flash point: Nonflamable.

Extinguishing media: Dry chemical, carbon dioxide, water spray or foam.

2. Reactivity.

Conditions contributing to instability: Generally stable under normal temperatures and pressures.

Incompatibilities: Bromine triflouride rapidly attacks cadmium chloride. A mixture of potassium and cadmium chloride may produce a strong explosion on impact.

Hazardous decomposition products: Thermal ecompostion may release toxic fumes of hydrogen chloride, chloride, chlorine or oxides of cadmium.

C. Spill Leak and Disposal Procedures.

1. Steps to be taken if the materials is released or spilled. Do not touch spilled material. Stop leak if you can do it without risk. For small, dry spills, with a clean shovel place material into clean, dry container and cover. Move containers from spill area. For larger spills, dike far ahead of spill for later disposal. Keep unnecessary people away. Isolate hazard and deny entry. The Superfund Amendments and Reauthorization Act of 1986 Section 304 requires that a release equal to or greater than the reportable quantity for this substance (100 pounds) must be immediately reported to the local emergency planning committee, the state emergency response commission, and the National Response Center (800) 424-8802; in Washington, DC Metropolitan area (202) 426-2675.

APPENDIX C TO §1910.1027 [RESERVED]

APPENDIX D TO \$1910.1027—OCCUPA-TIONAL HEALTH HISTORY INTERVIEW WITH REFERENCE TO CADMIUM EXPO-SURE

Directions

(To be read by employee and signed prior to the interview)

Please answer the questions you will be asked as completely and carefully as you can. These questions are asked of everyone who works with cadmium. You will also be asked to give blood and urine samples. The doctor will give your employer a written opinion on whether you are physically capable of working with cadmium. Legally, the doctor cannot share personal information you may tell him/her with your employer. The following information is considered strictly confidential. The results of the tests

Occupational salety and Health Admin.	., Labor § 1910.1027
will go to you, your doctor and your employer. You will also receive an information sheet explaining the results of any biological monitoring or physical examinations performed. If you are just being hired, the results of this interview and examination will be used to: (1) Establish your health status and see if	 Number of years Number of months Have you ever been told by a doctor that you had other lung problems? Yes No yes, please describe type of lung problems and when you had these problems
working with cadmium might be expected to cause unusual problems,	
(2) Determine your health status today and see if there are changes over time, (3) See if you can wear a respirator safely. If you are not a new hire: OSHA says that everyone who works with cadmium can have periodic medical examinations performed by a doctor. The reasons for this are: (a) If there are changes in your health, either because of cadmium or some other reason, to find them early, (b) to prevent kidney damage. Please sign below.	6. In the past year, have you had a cough? [] Yes [] No If yes, did you cough up sputum? [] Yes [] No If yes, how long did the cough with sputum production last? [] Less than 3 months [] 3 months or longer If yes, for how many years have you had episodes of cough with sputum production lasting this long? [] Less than one
I have read these directions and under-	
stand them:	
Employee signature	[] Longer than 2 7. Have you ever smoked cigarettes? [] Yes
Date	[] No
Thank you for answering these questions. (Suggested Format) Name	8. Do you now smoke cigarettes? [] Yes [] No 9. If you smoke or have smoked cigarettes, for how many years have you smoked, or did you smoke? [] Less than 1 year [] Number of years What is or was the greatest number of packs per day that you have smoked? [] Number of packs If you quit smoking cigarettes, how many years ago did you quit?
Pulse Rate	Less than 1 year
1. How long have you worked at the job listed above? [] Not yet hired [] Number of months [] Number of years 2. Job Duties etc.	 Number of years How many packs a day do you now smoke? Number of packs per day Have you ever been told by a doctor that you had a kidney or urinary tract disease or disorder? Yes No Have you ever had any of these disorders?
3. Have you <i>ever</i> been told by a doctor that you had bronchitis? [] Yes [] No If yes, how long ago? [] Number of months [] Number of years 4. Have you <i>ever</i> been told by a doctor that you had emphysema? [] Yes [] No If yes, how long ago?	Kidney stones

12. Have you ever been told by a doctor or other health care provider who took your blood pressure that your blood pressure was high?[] Yes[] No	21. Within the last year have you had any injuries with heavy bleeding?YesNoIf yes, how long ago?Less than I month
13. Have you ever been advised to take any blood pressure medication? [] Yes [] No	[] Nnumber of months Describe:
14. Are you presently taking any blood pressure medication? Yes	22. Have you recently had any surgery? [] Yes
[] No 15. Are you presently taking any other medication? [] Yes	[] No If yes, please describe:
[] No 16. Please list any blood pressure or other medications and describe how long you	23. Have you seen any blood lately in your stool or after a bowel movement?
have been taking each one: Medicine:	[] Yes [] No 24. Have you ever had a test for blood in your stool?
How Long Taken	[] Yes [] No If yes, did the test show any blood in the
17. Have you ever been told by a doctor that	stool? [] Yes [] No
you have diabetes? (sugar in your blood or urine) [] Yes [] No	What further evaluation and treatment were done?
If yes, do you presently see a doctor about your diabetes? [] Yes [] No	The following questions pertain to the ability to wear a respirator. Additional information for the physician can be found in The Respiratory Protective Devices Manual.
If yes, how do you control your blood sugar? [] Diet alone [] Diet plus oral medicine	25. Have you ever been told by a doctor that you have asthma?] Yes] No
Diet plus insulin (injection) 18. Have you ever been told by a doctor that you had:	If yes, are you presently taking any medication for asthma? Mark all that apply. [] Shots
Anemia [] Yes [] No A low blood count? [] Yes [] No	[] Pills [] Inhaler 26. Have you ever had a heart attack?
19. Do you presently feel that you tire or run out of energy sooner than normal or sooner than other people your age?[] Yes[] No	[] Yes [] No If yes, how long ago? [] Number of years [] Number of months
If yes, for how long have you felt that you tire easily? [] Less than 1 year	27. Have you ever had pains in your chest? [] Yes [] No
[] Number of years 20. Have you given blood within the last year?	If yes, when did it usually happen? [] While resting [] While working [] While exercising
[] Yes [] No If yes, how many times? [] Number of times	[] Activity didn't matter 28. Have you ever had a thyroid problem? [] Yes
How long ago was the last time you gave blood? [] Less than 1 month	[] No 29. Have you ever had a seizure or fits? [] Yes
[] Number of months	[] No

30. Have you ever had a stroke (cerebro-	For Women Only
vascular accident)?	39. Do you have menstrual periods?
[] Yes [] No	[] Yes
31. Have you ever had a ruptured eardrum or	[] No
a serious hearing problem?	Have you had menstrual irregularities?
[] Yes	[] No
[] No	If yes, specify type:
32. Do you now have a claustrophobia, mean-	
ing fear of crowded or closed in spaces or any psychological problems that would	
make it hard for you to wear a res-	If yes, what was the approximated date this
pirator?	problem began?
[Î] Yes	problem began.
[] No	Approximate date problem stopped?
The following questions pertain to repro-	
ductive history. 33. Have you or your partner had a problem	For Men Only
conceiving a child?	· ·
[] Yes	40. Have you ever been diagnosed by a physician as having prostate gland problem(s)?
[] No	[] Yes
If yes, specify:	[] No
[] Self	If yes, please describe type of problem(s) and
[] Present mate [] Previous mate	what was done to evaluate and treat the
34. Have you or your partner consulted a	problem(s):
physician for a fertility or other repro-	
ductive problem?	
[] Yes	
[] No	APPENDIX E TO § 1910.1027—CADMIUM IN
If yes, specify who consulted the physician: [] Self	WORKPLACE ATMOSPHERES
[] Spouse/partner	Method Number: ID-189
Self and partner	Matrix: Air
If yes, specify diagnosis made:	OSHA Permissible Exposure Limits: 5 µg/m ³
	(TWA), 2.5 μg/m³ (Action Level TWA)
	Collection Procedure: A known volume of air
35. Have you or your partner ever conceived	is drawn through a 37-mm diameter filter
a child resulting in a miscarriage, still birth or deformed offspring?	cassette containing a 0.8-µm mixed cel- lulose ester membrane filter (MCEF).
[] Yes	Recommended Air Volume: 960 L
[] No	Recommended Sampling Rate: 2.0 L/min
If yes, specify:	Analytical Procedure: Air filter samples are
[] Miscarriage	digested with nitric acid. After digestion,
[] Still birth	a small amount of hydrochloric acid is
[] Deformed offspring please	added. The samples are then diluted to
If outcome was a deformed offspring, please specify type:	volume with deionized water and ana- lyzed by either flame atomic absorption
specify type.	spectroscopy (AAS) or flameless atomic
	absorption spectroscopy using a heated
	graphite furnace atomizer (AAS-HGA).
36. Was this outcome a result of a pregnancy	Detection Limits:
of:	Qualitative: 0.2 μg/m³ for a 200 L sample by
[] Yours with present partner [] Yours with a previous partner	Flame AAS, 0.007 μg/m³ for a 60 L sample by AAS-HGA
37. Did the timing of any abnormal preg-	Quantitative: 0.70 μg/m³ for a 200 L sample by
nancy outcome coincide with present em-	Flame AAS, 0.025 µg/m ³ for a 60 L sample
ployment?	by AAS-HGA
[] Yes	Precision and Accuracy: (Flame AAS Anal-
[] No	ysis and AAS-HGA Analysis):
List dates of occurrences:	Validation Level: 2.5 to 10 μg/m³ for a 400 L
38. What is the occupation of your spouse or	air vol, 1.25 to 5.0 µg/m³ for a 60 L air vol CV ₁ (pooled): 0.010, 0.043
partner?	CV ₁ (pooled): 0.010, 0.043 Analytical Bias: +4.0%, -5.8%
par error.	Overall Analytical Error:±6.0%, ±14.2%
	Method Classification: Validated

Date: June. 1992

Inorganic Service Branch II, OSHA Salt Lake Technical Center, Salt Lake City, Utah Commercial manufacturers and products mentioned in this method are for descriptive use only and do not constitute endorsements by USDOL-OSHA. Similar products from other sources can be substituted.

1. Introduction

1.1. Scope

This method describes the collection of airborne elemental cadmium and cadmium compounds on 0.8- $\!\mu m$ mixed cellulose ester membrane filters and their subsequent analysis by either flame atomic absorption spectroscopy (AAS) or flameless atomic absorption spectroscopy using a heated graphite furnace atomizer (AAS-HGA). It is applicable for both TWA and Action Level TWA Permissible Exposure Level (PEL) measurements. The two atomic absorption analytical techniques included in the method do not differentiate between cadmium fume and cadmium dust samples. They also do not differentiate between elemental cadmium and its compounds.

1.2. Principle

Airborne elemental cadmium and cadmium compounds are collected on a 0.8-µm mixed cellulose ester membrane filter (MCEF). The air filter samples are digested with concentrated nitric acid to destroy the organic matrix and dissolve the cadmium analytes. After digestion, a small amount of concentrated hydrochloric acid is added to help dissolve other metals which may be present. The samples are diluted to volume with deionized water and then aspirated into the oxidizing air/acetylene flame of an atomic absorption spectrophotometer for analysis of elemental cadmium.

If the concentration of cadmium in a sample solution is too low for quantitation by this flame AAS analytical technique, and the sample is to be averaged with other samples for TWA calculations, aliquots of the sample and a matrix modifier are later injected onto a L'vov platform in a pyrolytically-coated graphite tube of a Zeeman atomic absorption spectrophotometer/graphite furnace assembly for analysis of elemental cadmium. The matrix modifier is added to stabilize the cadmium metal and minimize sodium chloride as an interference during the high temperature charring step of the analysis (5.1., 5.2.).

1.3. History

Previously, two OSHA sampling and analytical methods for cadmium were used concurrently $(5.3.,\,5.4.)$. Both of these methods also required 0.8- μ m mixed cellulose ester membrane filters for the collection of air samples. These cadmium air filter samples

were analyzed by either flame atomic absorption spectroscopy (5.3.) or inductively coupled plasma/atomic emission spectroscopy (ICP-AES) (5.4.). Neither of these two analytical methods have adequate sensitivity for measuring workplace exposure to airborne cadmium at the new lower TWA and Action Level TWA PEL levels when consecutive samples are taken on one employee and the sample results need to be averaged with other samples to determine a single TWA.

The inclusion of two atomic absorption analytical techniques in the new sampling and analysis method for airborne cadmium permits quantitation of sample results over a broad range of exposure levels and sampling periods. The flame AAS analytical technique included in this method is similar to the previous procedure given in the General Metals Method ID-121 (5.3.) with some modifications. The sensitivity of the AAS-HGA analytical technique included in this method is adequate to measure exposure levels at 1/10 the Action Level TWA, or lower, when less than full-shift samples need to be averaged together.

1.4. Properties (5.5.)

Elemental cadmium is a silver-white, bluetinged, lustrous metal which is easily cut with a knife. It is slowly oxidized by moist air to form cadmium oxide. It is insoluble in water, but reacts readily with dilute nitric acid. Some of the physical properties and other descriptive information of elemental cadmium are given below:

CAS No	7440-43-9
Atomic Number	48
Atomic Symbol	Cd
Atomic Weight	
Melting Point	321 °C
Boiling Point	765 °C
Density	8.65 g/mL (25 °C)

The properties of specific cadmium compounds are described in reference 5.5.

1.5. Method Performance

A synopsis of method performance is presented below. Further information can be found in Section 4.

1.5.1. The qualitative and quantitative detection limits for the flame AAS analytical technique are 0.04 μg (0.004 $\mu g/mL)$ and 0.14 μg (0.014 $\mu g/mL)$ cadmium, respectively, for a 10 mL solution volume. These correspond, respectively, to 0.2 $\mu g/m^3$ and 0.70 $\mu g/m^3$ for a 200 L air volume.

1.5.2. The qualitative and quantitative detection limits for the AAS-HGA analytical technique are 0.44 ng (0.044 ng/mL) and 1.5 ng (0.15 ng/mL) cadmium, respectively, for a 10 mL solution volume. These correspond, respectively, to 0.007 $\mu g/m^3$ and 0.025 $\mu g/m^3$ for a 60 L air volume.

1.5.3. The average recovery by the flame AAS analytical technique of 17 spiked MCEF

samples containing cadmium in the range of 0.5 to 2.0 times the TWA target concentration of 5 $\mu g/m^3$ (assuming a 400 L air volume) was 104.0% with a pooled coefficient of variation (CV₁) of 0.010. The flame analytical technique exhibited a positive bias of +4.0% for the validated concentration range. The overall analytical error (OAE) for the flame AAS analytical technique was $\pm 6.0\%$.

1.5.4. The average recovery by the AAS-HGA analytical technique of 18 spiked MCEF samples containing cadmium in the range of 0.5 to 2.0 times the Action Level TWA target concentration of 2.5 $\mu g/m^3$ (assuming a 60 L air volume) was 94.2% with a pooled coefficient of variation (CV₁) of 0.043. The AAS-HGA analytical technique exhibited a negative bias of -5.8% for the validated concentration range. The overall analytical error (OAE) for the AAS-HGA analytical technique was $\pm 14.2\%$.

1.5.5. Sensitivity in flame atomic absorption is defined as the characteristic concentration of an element required to produce a signal of 1% absorbance (0.0044 absorbance units). Sensitivity values are listed for each element by the atomic absorption spectrophotometer manufacturer and have proved to be a very valuable diagnostic tool to determine if instrumental parameters are optimized and if the instrument is performing up to specification. The sensitivity of the spectrophotometer used in the validation of the flame AAS analytical technique agreed with the manufacturer specifications (5.6.); the 2 µg/mL cadmium standard gave an absorbance reading of 0.350 abs. units.

1.5.6. Sensitivity in graphite furnace atomic absorption is defined in terms of the characteristic mass, the number of picograms required to give an integrated absorbance value of 0.0044 absorbance-second (5.7.). Data suggests that under Stabilized Temperature Platform Furnace (STPF) conditions (see Section 1.6.2.), characteristic mass values are transferable between properly functioning instruments to an accuracy of about 20% (5.2.). The characteristic mass for STPF analysis of cadmium with Zeeman background correction listed by the manufacturer of the instrument used in the validation of the AAS-HGA analytical technique was 0.35 pg. The experimental characteristic mass value observed during the determination of the working range and detection limits of the AAS-HGA analytical technique was 0.41 pg.

1.6. Interferences

1.6.1. High concentrations of silicate interfere in determining cadmium by flame AAS (5.6.). However, silicates are not significantly soluble in the acid matrix used to prepare the samples.

1.6.2. Interferences, such as background absorption, are reduced to a minimum in the AAS-HGA analytical technique by taking

full advantage of the Stabilized Temperature Platform Furnace (STPF) concept. STPF includes all of the following parameters (5.2.):

- a. Integrated Absorbance,b. Fast Instrument Electronics and Sampling Frequency,
- c. Background Correction,
- d. Maximum Power Heating,
- e. Atomization off the L'vov platform in a pyrolytically coated graphite tube,
- f. Ğas Štop during Atomization,
- g. Use of Matrix Modifiers.

1.7. Toxicology (5.14.)

Information listed within this section is synopsis of current knowledge of the physiological effects of cadmium and is not intended to be used as the basis for OSHA policy. IARC classifies cadmium and certain of its compounds as Group 2A carcinogens (probably carcinogenic to humans). Cadmium fume is intensely irritating to the respiratory tract. Workplace exposure to cadmium can cause both chronic and acute ef-Acute effects include tracheobronchitis, pneumonitis, and pulmonary edema. Chronic effects include anemia, rhinitis/anosmia, pulmonary emphy-sema, proteinuria and lung cancer. The primary target organs for chronic disease are the kidneys (non-carcinogenic) and the lungs (carcinogenic).

2. Sampling

2.1. Apparatus

2.1.1. Filter cassette unit for air sampling: A 37-mm diameter mixed cellulose ester membrane filter with a pore size of $0.8\text{-}\mu\text{m}$ contained in a 37-mm polystyrene two- or three-piece cassette filter holder (part no. MAWP 037 A0, Millipore Corp., Bedford, MA). The filter is supported with a cellulose backup pad. The cassette is sealed prior to use with a shrinkable gel band.

2.1.2. A calibrated personal sampling pump whose flow is determined to an accuracy of ±5% at the recommended flow rate with the filter cassette unit in line.

2.2. Procedure

2.2.1. Attach the prepared cassette to the calibrated sampling pump (the backup pad should face the pump) using flexible tubing. Place the sampling device on the employee such that air is sampled from the breathing zone.

2.2.2. Collect air samples at a flow rate of 2.0 L/min. If the filter does not become overloaded, a full-shift (at least seven hours) sample is strongly recommended for TWA and Action Level TWA measurements with a maximum air volume of 960 L. If overloading occurs, collect consecutive air samples for shorter sampling periods to cover the full workshift.

2.2.3. Replace the end plugs into the filter cassettes immediately after Record the sampling conditions.

2.2.4. Securely wrap each sample filter cassette end-to-end with an OSHA Form 21 sam-

ple seal.

- 2.2.5. Submit at least one blank sample with each set of air samples. The blank sample should be handled the same as the other samples except that no air is drawn through
- 2.2.6. Ship the samples to the laboratory for analysis as soon as possible in a suitable container designed to prevent damage in transit.

3. Analysis

3.1. Safety Precautions

3.1.1. Wear safety glasses, protective cloth-

ing and gloves at all times.

- 3.1.2. Handle acid solutions with care. Handle all cadmium samples and solutions with extra care (see Sect. 1.7.). Avoid their direct contact with work area surfaces, eyes, skin and clothes. Flush acid solutions which contact the skin or eyes with copious amounts
- 3.1.3. Perform all acid digestions and acid dilutions in an exhaust hood while wearing a face shield. To avoid exposure to acid vapors, do not remove beakers containing concentrated acid solutions from the exhaust hood until they have returned to room temperature and have been diluted or emptied.
- 3.1.4. Exercise care when using laboratory glassware. Do not use chipped pipets, volumetric flasks, beakers or any glassware with sharp edges exposed in order to avoid the possibility of cuts or abrasions.

3.1.5. Never pipet by mouth.

3.1.6. Refer to the instrument instruction manuals and SOPs (5.8., 5.9.) for proper and safe operation of the atomic absorption spectrophotometer, graphite furnace atomizer and associated equipment.

3.1.7. Because metallic elements and other toxic substances are vaporized during AAS flame or graphite furnace atomizer operation, it is imperative that an exhaust vent be used. Always ensure that the exhaust system is operating properly during instrument

3.2. Apparatus for Sample and Standard Preparation

- 3.2.1. Hot plate, capable of reaching 150 °C, installed in an exhaust hood.
- 3.2.2. Phillips beakers, 125 mL
- 3.2.3. Bottles, narrow-mouth, polyethylene or glass with leakproof caps: used for storage of standards and matrix modifier.
- 3.2.4. Volumetric flasks, volumetric pipets, beakers and other associated general laboratory glassware.
- $3.2.\bar{5}.$ Forceps and other associated general laboratory equipment.

3.3. Apparatus for Flame AAS Analysis

3.3.1. Atomic absorption spectrophotometer consisting of a(an):

Nebulizer and burner head

Pressure regulating devices capable of maintaining constant oxidant and fuel pressures Optical system capable of isolating the desired wavelength of radiation (228.8 nm) Adjustable slit

Light measuring and amplifying device

Display, strip chart, or computer interface for indicating the amount of absorbed radiation

- hollow Cadmium cathode lamp electrodeless discharge lamp (EDL) and power supply
- 3.3.2. Oxidant: compressed air, filtered to remove water, oil and other foreign sub-
- 3.3.3. Fuel: standard commercially available tanks of acetylene dissolved in acetone; tanks should be equipped with flash arrest-

CAUTION: Do not use grades of acetylene containing solvents other than acetone because they may damage the PVC tubing used in some instruments.

- 3.3.4. Pressure-reducing valves: two gauge, two-stage pressure regulators to maintain fuel and oxidant pressures somewhat higher than the controlled operating pressures of the instrument.
- 3.3.5. Exhaust vent installed directly above the spectrophotometer burner head.

3.4. Apparatus for AAS-HGA Analysis

3.4.1. Atomic absorption spectrophotometer consisting of a(an):

Heated graphite furnace atomizer (HGA) with argon purge system

Pressure-regulating devices capable of maintaining constant argon purge pressure

Optical system capable of isolating the desired wavelength of radiation (228.8 nm) Adjustable slit

Light measuring and amplifying device

Display, strip chart, or computer interface for indicating the amount of absorbed radiation (as integrated absorbance, peak area) Background corrector: Zeeman or deuterium

arc. The Zeeman background corrector is recommended

Cadmium hollow cathode lamp electrodeless discharge lamp (EDL) and power supply

- Autosampler capable of accurately injecting 5 to 20 μL sample aliquots onto the L'vov Platform in a graphite tube
- 3.4.2. Pyrolytically coated graphite tubes containing solid, pyrolytic L'vov platforms.
- 3.4.3. Polyethylene sample cups, 2.0 to 2.5 mL, for use with the autosampler.
- 3.4.4. Inert purge gas for graphite furnace atomizer: compressed gas cylinder of purified argon.

- 3.4.5. Two gauge, two-stage pressure regulator for the argon gas cylinder.
- 3.4.6. Cooling water supply for graphite furnace atomizer.
- 3.4.7. Exhaust vent installed directly above the graphite furnace atomizer.

3.5. Reagents

All reagents should be ACS analytical reagent grade or better. $\,$

- 3.5.1. Deionized water with a specific conductance of less than 10 μS .
 - 3.5.2. Concentrated nitric acid, HNO_{3.}
- 3.5.3. Concentrated hydrochloric acid, HCl. 3.5.4. Ammonium phosphate, monobasic, NH $_4$ H $_2$ PO $_4$.
- 3.5.5. Magnesium nitrate, Mg(NO₃)₂•6H₂ O. 3.5.6. Diluting solution (4% HNO₃, 0.4% HCl): Add 40 mL HNO₃ and 4 mL HCl carefully to approximately 500 mL deionized water and dilute to 1 L with deionized water.
- 3.5.7. Cadmium standard stock solution, 1,000 µg/mL: Use a commercially available certified 1,000 µg/mL cadmium standard or, alternatively, dissolve 1.0000 g of cadmium metal in a minimum volume of 1:1 HCl and dilute to 1 L with 4% HNO3. Observe expiration dates of commercial standards. Properly dispose of commercial standards with no expiration dates or prepared standards one year after their receipt or preparation date.
- 3.5.8. Matrix modifier for AAS-HGA analysis: Dissolve 1.0 g NH₄ H₂ PO₄ and 0.15 g Mg(NO₃)₂·6H₂ O in approximately 200 mL deionized water. Add 1 mL HNO₃ and dilute to 500 mL with deionized water.
- 500 mL with deionized water. 3.5.9 Nitric Acid, 1:1 HNO $_3$ /DI H $_2$ O mixture: Carefully add a measured volume of concentrated HNO $_3$ to an equal volume of DI H $_2$ O.
- 3.5.10. Nitric acid, 10% v/v: Carefully add 100 mL of concentrated HNO $_3$ to 500 mL of DI H $_2$ O and dilute to 1 L.

3.6. Glassware Preparation

- 3.6.1. Clean Phillips beakers by refluxing with 1:1 nitric acid on a hot plate in a fume hood. Thoroughly rinse with deionized water and invert the beakers to allow them to drain dry.

3.7. Standard Preparation for Flame AAS Analysis

- 3.7.1. Dilute stock solutions: Prepare 1, 5, 10 and 100 μ g/mL cadmium standard stock solutions by making appropriate serial dilutions of 1,000 μ g/mL cadmium standard stock solution with the diluting solution described in Section 3.5.6.
- 3.7.2. Working standards: Prepare cadmium working standards in the range of 0.02 to 2.0 µg/mL by making appropriate serial dilutions of the dilute stock solutions with the

same diluting solution. A suggested method of preparation of the working standards is given below.

Working standard	Std solu- tion	Aliquot	Final vol.
(μg/mL)	(μg/mL)	(mL)	(mL)
0.02	1	10	500
0.05	5	5	500
0.1	10	5	500
0.2	10	10	500
0.5	10	25	500
1	100	5	500
2	100	10	500

Store the working standards in 500-mL, narrow-mouth polyethylene or glass bottles with leak proof caps. Prepare every twelve months.

3.8. Standard Preparation for AAS-HGA Analysis

- 3.8.1. Dilute stock solutions: Prepare 10, 100 and 1,000 ng/mL cadmium standard stock solutions by making appropriate ten-fold serial dilutions of the 1,000 μ g/mL cadmium standard stock solution with the diluting solution described in Section 3.5.6.
- 3.8.2. Working standards: Prepare cadmium working standards in the range of 0.2 to 20 ng/mL by making appropriate serial dilutions of the dilute stock solutions with the same diluting solution. A suggested method of preparation of the working standards is given below.

Working standard	Std solu- tion	Aliquot	Final vol.
(ng/mL)	(ng/mL)	(mL)	(mL)
0.2	10	2	100
0.5	10	5	100
1	10	10	100
2	100	2	100
5	100	5	100
10	100	10	100
20	1,000	2	100

Store the working standards in narrowmouth polyethylene or glass bottles with leakproof caps. Prepare monthly.

3.9. Sample Preparation

- 3.9.1. Carefully transfer each sample filter with forceps from its filter cassette unit to a clean, separate 125-mL Phillips beaker along with any loose dust found in the cassette. Label each Phillips beaker with the appropriate sample number.
- 3.9.2. Digest the sample by adding 5 mL of concentrated nitric acid (HNO₃) to each Phillips beaker containing an air filter sample. Place the Phillips beakers on a hot plate in an exhaust hood and heat the samples until approximately $0.5 \, \text{mL}$ remains. The sample

solution in each Phillips beaker should become clear. If it is not clear, digest the sample with another portion of concentrated nitric acid.

3.9.3. After completing the HNO₃ digestion and cooling the samples, add 40 μ L (2 drops) of concentrated HCl to each air sample solution and then swirl the contents. Carefully add about 5 mL of deionized water by pouring it down the inside of each beaker.

3.9.4. Quantitatively transfer each cooled air sample solution from each Phillips beaker to a clean 10-mL volumetric flask. Dilute each flask to volume with deionized water and mix well.

3.10. Flame AAS Analysis

Analyze all of the air samples for their cadmium content by flame atomic absorption spectroscopy (AAS) according to the instructions given below.

3.10.1. Set up the atomic absorption spectrophotometer for the air/acetylene flame analysis of cadmium according to the SOP (5.8.) or the manufacturer's operational instructions. For the source lamp, use the cadmium hollow cathode or electrodeless discharge lamp operated at the manufacturer's recommended rating for continuous operation. Allow the lamp to warm up 10 to 20 min or until the energy output stabilizes. Optimize conditions such as lamp position, burner head alignment, fuel and oxidant flow rates, etc. See the SOP or specific instrument manuals for details. Instrumental parameters for the Perkin-Elmer Model 603 used in the validation of this method are given in Attachment 1.

3.10.2. Aspirate and measure the absorbance of a standard solution of cadmium. The standard concentration should be within the linear range. For the instrumentation used in the validation of this method a 2 µg/mL cadmium standard gives a net absorbance reading of about 0.350 abs. units (see Section 1.5.5.) when the instrument and the source lamp are performing to manufacturer specifications

3.10.3. To increase instrument response, scale expand the absorbance reading of the aspirated 2 µg/mL working standard approximately four times. Increase the integration time to at least 3 seconds to reduce signal noise.

3.10.4. Autozero the instrument while aspirating a deionized water blank. Monitor the variation in the baseline absorbance reading (baseline noise) for a few minutes to insure that the instrument, source lamp and associated equipment are in good operating condition.

3.10.5. Aspirate the working standards and samples directly into the flame and record their absorbance readings. Aspirate the deionized water blank immediately after every standard or sample to correct for and monitor any baseline drift and noise. Record the

baseline absorbance reading of each deionized water blank. Label each standard and sample reading and its accompanying baseline reading.

3.10.6. It is recommended that the entire series of working standards be analyzed at the beginning and end of the analysis of a set of samples to establish a concentration-response curve, ensure that the standard readings agree with each other and are reproducible. Also, analyze a working standard after every five or six samples to monitor the performance of the spectrophotometer. Standard readings should agree within ±10 to 15% of the readings obtained at the beginning of the analysis.

3.10.7. Bracket the sample readings with standards during the analysis. If the absorbance reading of a sample is above the absorbance reading of the highest working standard, dilute the sample with diluting solution and reanalyze. Use the appropriate dilution factor in the calculations.

3.10.8. Repeat the analysis of approximately 10% of the samples for a check of precision

3.10.9. If possible, analyze quality control samples from an independent source as a check on analytical recovery and precision.

3.10.10. Record the final instrument settings at the end of the analysis. Date and label the output.

3.11. AAS-HGA Analysis

Initially analyze all of the air samples for their cadmium content by flame atomic absorption spectroscopy (ÅAS) according to the instructions given in Section 3.10. If the concentration of cadmium in a sample solution is less than three times the quantitative detection limit $[0.04 \mu g/mL (40 ng/mL)]$ for the instrumentation used in the validation] and the sample results are to be averaged with other samples for TWA calculations, proceed with the AAS-HGA analysis of the sample as described below.

3.11.1. Set up the atomic absorption spectrophotometer and HGA for flameless atomic absorption analysis of cadmium according to the SOP (5.9.) or the manufacturer's operational instructions and allow the instrument to stabilize. The graphite furnace atomizer is equipped with a pyrolytically coated graphite tube containing a pyrolytic platform. For the source lamp, use a cadmium hollow cathode or electrodeless discharge lamp operated at the manufacturer's recommended setting for graphite furnace operation. The Zeeman background corrector and EDL are recommended for use with the L'vov platform. Instrumental parameters for the Perkin-Elmer Model 5100 spectrophotometer and Zeeman HGA-600 graphite furnace used in the validation of this method are given in Attachment 2.

3.11.2. Optimize the energy reading of the spectrophotometer at 228.8 nm by adjusting the lamp position and the wavelength according to the manufacturer's instructions.

3.11.3. Set up the autosampler to inject a 5- μ L aliquot of the working standard, sample or reagent blank solution onto the L'vov platform along with a 10- μ L overlay of the matrix modifier.

3.11.4. Analyze the reagent blank (diluting solution, Section 3.5.6.) and then autozero the instrument before starting the analysis of a set of samples. It is recommended that the reagent blank be analyzed several times during the analysis to assure the integrated absorbance (peak area) reading remains at or near zero.

3.11.5. Analyze a working standard approximately midway in the linear portion of the working standard range two or three times to check for reproducibility and sensitivity (see sections 1.5.5. and 1.5.6.) before starting the analysis of samples. Calculate the experimental characteristic mass value from the average integrated absorbance reading and injection volume of the analyzed working standard. Compare this value to the manufacturer's suggested value as a check of proper instrument operation.

3.11.6. Analyze the reagent blank, working standard, and sample solutions. Record and label the peak area (abs-sec) readings and the peak and background peak profiles on the printer/plotter.

3.11.7. It is recommended the entire series of working standards be analyzed at the beginning and end of the analysis of a set of samples. Establish a concentration-response curve and ensure standard readings agree with each other and are reproducible. Also, analyze a working standard after every five or six samples to monitor the performance of the system. Standard readings should agree within ±15% of the readings obtained at the beginning of the analysis.

3.11.8. Bracket the sample readings with standards during the analysis. If the peak area reading of a sample is above the peak area reading of the highest working standard, dilute the sample with the diluting solution and reanalyze. Use the appropriate dilution factor in the calculations.

3.11.9. Repeat the analysis of approximately 10% of the samples for a check of precision

3.11.10. If possible, analyze quality control samples from an independent source as a check of analytical recovery and precision.

3.11.11. Record the final instrument settings at the end of the analysis. Date and label the output.

3.12. Calculations

Note: Standards used for HGA analysis are in ng/mL. Total amounts of cadmium from calculations will be in ng (not μg) unless a prior conversion is made.

3.12.1. Correct for baseline drift and noise in flame AAS analysis by subtracting each

baseline absorbance reading from its corresponding working standard or sample absorbance reading to obtain the net absorbance reading for each standard and sample.

3.12.2. Use a least squares regression program to plot a concentration-response curve of net absorbance reading (or peak area for HGA analysis) versus concentration (µg/mL or ng/mL) of cadmium in each working standard.

3.12.3. Determine the concentration (µg/mL or ng/mL) of cadmium in each sample from the resulting concentration-response curve. If the concentration of cadmium in a sample solution is less than three times the quantitative detection limit [0.04 µg/mL (40 ng/mL) for the instrumentation used in the validation of the method] and if consecutive samples were taken on one employee and the sample results are to be averaged with other samples to determine a single TWA, reanalyze the sample by AAS-HGA as described in Section 3.11. and report the AAS-HGA analytical results.

3.12.4. Calculate the total amount (µg or ng) of cadmium in each sample from the sample solution volume (mL):

W = (C) (sample vol, mL)(DF)

Where:

W = Total cadmium in sample

C = Calculated concentration of cadmium DF = Dilution Factor (if applicable)

3.12.5. Make a blank correction for each air sample by subtracting the total amount of cadmium in the corresponding blank sample from the total amount of cadmium in the sample.

3.12.6. Calculate the concentration of cadmium in an air sample (mg/m 3 or μ g/m 3) by using one of the following equations:

 $mg/m^3 = W_{bc}/(Air \ vol \ sampled, \ L)$

or

 $\mu g/m^3 = (W_{bc})(1{,}000~ng/\mu g)/(Air~vol~sampled,~L)$ Where:

 W_{bc} = blank corrected total μg cadmium in the sample. (1 μg =1,000 ng)

4. BACKUP DATA

4.1. Introduction

4.1.1. The purpose of this evaluation is to determine the analytical method recovery, working standard range, and qualitative and quantitative detection limits of the two atomic absorption analytical techniques included in this method. The evaluation consisted of the following experiments:

1. An analysis of 24 samples (six samples each at 0.1, 0.5, 1 and 2 times the TWA-PEL) for the analytical method recovery study of the flame AAS analytical technique.

2. An analysis of 18 samples (six samples each at 0.5, 1 and 2 times the Action Level TWA-PEL) for the analytical method recovery study of the AAS-HGA analytical technique.

3. Multiple analyses of the reagent blank and a series of standard solutions to determine the working standard range and the qualitative and quantitative detection limits for both atomic absorption analytical techniques.

4.1.2. The analytical method recovery results at all test levels were calculated from concentration-response curves and statistically examined for outliers at the 99% confidence level. Possible outliers were determined using the Treatment of Outliers test (5.10.). In addition, the sample results of the two analytical techniques, at 0.5, 1.0 and 2.0 times their target concentrations, were tested for homogeneity of variances also at the 99% confidence level. Homogeneity of the coefficients of variation was determined using the Bartlett's test (5.11.). The overall analytical error (OAE) at the 95% confidence level was calculated using the equation (5.12.):

OAE = \pm [| Bias|+(1.96)(CV₁(pooled))(100%)]

4.1.3. A derivation of the International Union of Pure and Applied Chemistry (IUPAC) detection limit equation (5.13.) was used to determine the qualitative and quantitative detection limits for both atomic absorption analytical techniques:

 $C_{ld} = k(sd)/m$ (Equation 1)

Where:

 C_{id} = the smallest reliable detectable concentration an analytical instrument can determine at a given confidence level.

k = 3 for the Qualitative Detection Limit at the 99.86% Confidence Level

= 10 for the Quantitative Detection Limit at the 99.99% Confidence Level.

sd = standard deviation of the reagent blank (Rbl) readings.

m = analytical sensitivity or slope as calculated by linear regression.

4.1.4. Collection efficiencies of metallic fume and dust atmospheres on 0.8-µ m mixed cellulose ester membrane filters are well documented and have been shown to be excellent (5.11.). Since elemental cadmium and the cadmium compounds are nonvolatile, stability studies of cadmium spiked MCEF samples were not performed.

4.2. Equipment

4.2.1. A Perkin-Elmer (PE) Model 603 spectrophotometer equipped with a manual gas control system, a stainless steel nebulizer, a burner mixing chamber, a flow spoiler and a 10 cm. (one-slot) burner head was used in the experimental validation of the flame AAS analytical technique. A PE cadmium hollow cathode lamp, operated at the manufacturer's recommended current setting for continuous operation (4 mA), was used as the source lamp. Instrument parameters are listed in Attachment 1.

4.2.2. A PE Model 5100 spectrophotometer, Zeeman HGA-600 graphite furnace atomizer and AS-60 HGA autosampler were used in the experimental validation of the AAS-HGA analytical technique. The spectrophotometer was equipped with a PE Series 7700 professional computer and Model PR-310 printer. A PE System 2 cadmium electrodeless discharge lamp, operated at the manufacturer's recommended current setting for modulated operation (170 mA), was used as the source lamp. Instrument parameters are listed in Attachment 2.

4.3. Reagents

4.3.1. J.T. Baker Chem. Co. (Analyzed grade) concentrated nitric acid, $69.0\hbox{-}71.0\%,$ and concentrated hydrochloric acid, $36.5\hbox{-}38.0\%,$ were used to prepare the samples and standards.

4.3.2. Ammonium phosphate, monobasic, NH $_4$ H $_2$ PO $_4$ and magnesium nitrate, Mg(NO $_3$) $_2$ 6H $_2$ O, both manufactured by the Mallinckrodt Chem. Co., were used to prepare the matrix modifier for AAS–HGA analysis.

4.4. Standard Preparation for Flame AAS Analysis

4.4.1. Dilute stock solutions: Prepared 0.01, 0.1, 1, 10 and 100 µg/mL cadmium standard stock solutions by making appropriate serial dilutions of a commercially available 1,000 µg/mL cadmium standard stock solution (RICCA Chemical Co., Lot# Al02) with the diluting solution (4% HNO3, 0.4% HCl).

4.4.2. Analyzed Standards: Prepared cadmium standards in the range of 0.001 to 2.0 µg/mL by pipetting 2 to 10 mL of the appropriate dilute cadmium stock solution into a 100-mL volumetric flask and diluting to volume with the diluting solution. (See Section 3.7.2.)

4.5. Standard Preparation for AAS-HGA Analysis

4.5.1. Dilute stock solutions: Prepared 1, 10, 100 and 1,000 ng/mL cadmium standard stock solutions by making appropriate serial dilutions of a commercially available 1,000 µg/mL cadmium standard stock solution (J.T. Baker Chemical Co., Instra-analyzed, Lot# D22642) with the diluting solution (4% HNO_3, 0.4% HCl).

4.5.2. Analyzed Standards: Prepared cadmium standards in the range of 0.1 to 40 ng/mL by pipetting 2 to 10 mL of the appropriate dilute cadmium stock solution into a 100-mL volumetric flask and diluting to volume with the diluting solution. (See Section 3.8.2.)

4.6. Detection Limits and Standard Working Range for Flame AAS Analysis

4.6.1. Analyzed the reagent blank solution and the entire series of cadmium standards in the range of 0.001 to 2.0 $\mu g/mL$ three to six times according to the instructions given in

Section 3.10. The diluting solution (4% HNO $_3$, 0.4% HCl) was used as the reagent blank. The integration time on the PE 603 spectrophotometer was set to 3.0 seconds and a fourfold expansion of the absorbance reading of the 2.0 µg/mL cadmium standard was made prior to analysis. The 2.0 µg/mL standard gave a net absorbance reading of 0.350 abs. units prior to expansion in agreement with the manufacturer's specifications (5.6.).

4.6.2. The net absorbance readings of the reagent blank and the low concentration Cd standards from 0.001 to 0.1 µg/mL and the statistical analysis of the results are shown in Table I. The standard deviation, sd, of the six net absorbance readings of the reagent blank is 1.05 abs. units. The slope, m, as calculated by a linear regression plot of the net absorbance readings (shown in Table II) of the 0.02 to 1.0 µg/mL cadmium standards versus their concentration is 772.7 abs. units/ (µg/mL).

4.6.3. If these values for sd and the slope, m, are used in Eqn. 1 (Sect. 4.1.3.), the qualitative and quantitative detection limits as determined by the IUPAC Method are:

- $C_{ld} {=}\, (3)\, (1.05\,$ abs. units)/(772.7 abs. units/(µg/ mL))
- = $0.0041 \,\mu g/mL$ for the qualitative detection limit.
- $C_{ld}{=}(10)\,(1.05$ abs. units)/(772.7 abs. units/µg/ mL))
 - =0.014 $\mu g/mL$ for the quantitative detection limit.

The qualitative and quantitative detection limits for the flame AAS analytical technique are 0.041 μg and 0.14 μg cadmium, respectively, for a 10 mL solution volume. These correspond, respectively, to 0.2 $\mu g/m^3$ and 0.70 $\mu g/m^3$ for a 200 L air volume.

4.6.4. The recommended Cd standard working range for flame AAS analysis is 0.02 to 2.0 µg/mL. The net absorbance readings of the reagent blank and the recommended working range standards and the statistical analysis of the results are shown in Table II. The standard of lowest concentration in the working range, 0.02 μg/mL, is slightly greater than the calculated quantitative detection limit, 0.014 µg/mL. The standard of highest concentration in the working range, 2.0 µg/ mL, is at the upper end of the linear working range suggested by the manufacturer (5.6.). Although the standard net absorbance readings are not strictly linear at concentrations above 0.5 µg/mL, the deviation from linearity is only about 10% at the upper end of the recommended standard working range. The deviation from linearity is probably caused by the four-fold expansion of the signal suggested in the method. As shown in Table II. the precision of the standard net absorbance readings are excellent throughout the recommended working range; the relative standard deviations of the readings range from 0.009 to 0.064.

4.7. Detection Limits and Standard Working Range for AAS-HGA Analysis

4.7.1. Analyzed the reagent blank solution and the entire series of cadmium standards in the range of 0.1 to 40 ng/mL according to the instructions given in Section 3.11. The diluting solution (4% HNO3, 0.4% HCl) was used as the reagent blank. A fresh aliquot of the reagent blank and of each standard was used for every analysis. The experimental characteristic mass value was 0.41 pg, calculated from the average peak area (abs-sec) reading of the 5 ng/mL standard which is approximately midway in the linear portion of the working standard range. This agreed within 20% with the characteristic mass value, 0.35 pg, listed by the manufacturer of the instrument (5.2.).

4.7.2. The peak area (abs-sec) readings of the reagent blank and the low concentration Cd standards from 0.1 to 2.0 ng/mL and statistical analysis of the results are shown in Table III. Five of the reagent blank peak area readings were zero and the sixth reading was 1 and was an outlier. The near lack of a blank signal does not satisfy a strict interpretation of the IUPAC method for determining the detection limits. Therefore, the standard deviation of the six peak area readings of the 0.2 ng/mL cadmium standard, 0.75 abs-sec, was used to calculate the detection limits by the IUPAC method. The slope, m, as calculated by a linear regression plot of the peak area (abs-sec) readings (shown in Table IV) of the 0.2 to 10 ng/mL cadmium standards versus their concentration is 51.5 abs-sec/(ng/mL).

4.7.3. If 0.75 abs-sec (sd) and 51.5 abs-sec/(ng/mL) (m) are used in Eqn. 1 (Sect. 4.1.3.), the qualitative and quantitative detection limits as determined by the IUPAC method are:

 $C_{ld} = (3)(0.75 \text{ abs-sec})/(51.5 \text{ abs-sec}/(ng/mL)$ = 0.044 ng/mL for the qualitative detection limit

 C_{ld} = (10)(0.75 abs-sec)/(51.5 abs-sec/(ng/mL) = 0.15 ng/mL for the quantitative detection

The qualitative and quantitative detection limits for the AAS-HGA analytical technique are 0.44 ng and 1.5 ng cadmium, respectively, for a 10 mL solution volume. These correspond, respectively, to 0.007 $\mu g/m^3$ and 0.025 $\mu g/m^3$ for a 60 L air volume.

4.7.4. The peak area (abs-sec) readings of the Cd standards from 0.2 to 40 ng/mL and the statistical analysis of the results are given in Table IV. The recommended standard working range for AAS-HGA analysis is 0.2 to 20 ng/mL. The standard of lowest concentration in the recommended working range is slightly greater than the calculated quantitative detection limit, 0.15 ng/mL. The deviation from linearity of the peak area readings of the 20 ng/mL standard, the highest concentration standard in the recommended working range, is approximately

10%. The deviations from linearity of the peak area readings of the 30 and 40 ng/mL standards are significantly greater than 10%. As shown in Table IV, the precision of the peak area readings are satisfactory throughout the recommended working range; the relative standard deviations of the readings range from 0.025 to 0.083.

4.8. Analytical Method Recovery for Flame AAS Analysis

4.8.1. Four sets of spiked MCEF samples were prepared by injecting 20 μL of 10, 50, 100 and 200 $\mu g/mL$ dilute cadmium stock solutions on 37 mm diameter filters (part no. AAWP 037 00, Millipore Corp., Bedford, MA) with a calibrated micropipet. The dilute stock solutions were prepared by making appropriate serial dilutions of a commercially available 1,000 $\mu g/mL$ cadmium standard stock solution (RICCA Chemical Co., Lot# A102) with the diluting solution (4% HNO3, 0.4% HCl). Each set contained six samples and a sample blank. The amount of cadmium in the prepared sets were equivalent to 0.1, 0.5, 1.0 and 2.0 times the TWA PEL target concentration of 5 $\mu g/m^3$ for a 400 L air volume

4.8.2. The air-dried spiked filters were digested and analyzed for their cadmium content by flame atomic absorption spectroscopy (AAS) following the procedure described in Section 3. The 0.02 to $2.0\mu g/mL$ cadmium standards (the suggested working range) were used in the analysis of the spiked filters.

4.8.3. The results of the analysis are given in Table V. One result at 0.5 times the TWA PEL target concentration was an outlier and was excluded from statistical analysis. Experimental justification for rejecting it is that the outlier value was probably due to a spiking error. The coefficients of variation for the three test levels at 0.5 to 2.0 times the TWA PEL target concentration passed the Bartlett's test and were pooled.

4.8.4. The average recovery of the six spiked filter samples at 0.1 times the TWA PEL target concentration was 118.2% with a coefficient of variation (CV_1) of 0.128. The average recovery of the spiked filter samples in the range of 0.5 to 2.0 times the TWA target concentration was 104.0% with a pooled coefficient of variation (CV_1) of 0.010. Consequently, the analytical bias found in these spiked sample results over the tested concentration range was +4.0% and the OAE was +6.0%.

4.9. Analytical Method Recovery for AAS-HGA Analysis

4.9.1. Three sets of spiked MCEF samples were prepared by injecting 15μ L of 5, 10 and 20 $\mu g/mL$ dilute cadmium stock solutions on 37 mm diameter filters (part no. AAWP 037 00, Millipore Corp., Bedford, MA) with a cali-

brated micropipet. The dilute stock solutions were prepared by making appropriate serial dilutions of a commercially available certified 1,000 $\mu g/mL$ cadmium standard stock solution (Fisher Chemical Co., Lot# 913438–24) with the diluting solution (4% HNO3, 0.4% HCl). Each set contained six samples and a sample blank. The amount of cadmium in the prepared sets were equivalent to 0.5, 1 and 2 times the Action Level TWA target concentration of 2.5 $\mu g/m^3$ for a 60 L air volume.

4.9.2. The air-dried spiked filters were digested and analyzed for their cadmium content by flameless atomic absorption spectroscopy using a heated graphite furnace atomizer following the procedure described in Section 3. A five-fold dilution of the spiked filter samples at 2 times the Action Level TWA was made prior to their analysis. The 0.05 to 20 ng/mL cadmium standards were used in the analysis of the spiked filters.

4.9.3. The results of the analysis are given in Table VI. There were no outliers. The coefficients of variation for the three test levels at 0.5 to 2.0 times the Action Level TWA PEL passed the Bartlett's test and were pooled. The average recovery of the spiked filter samples was 94.2% with a pooled coefficient of variation (CV₁) of 0.043. Consequently, the analytical bias was -5.8% and the OAE was $\pm 14.2\%$.

4.10. Conclusions

The experiments performed in this evaluation show the two atomic absorption analytical techniques included in this method to be precise and accurate and have sufficient sensitivity to measure airborne cadmium over a broad range of exposure levels and sampling periods.

5. References

5.1. Slavin, W. Graphite Furnace AAS—A Source Book; Perkin-Elmer Corp., Spectroscopy Div.: Ridgefield, CT, 1984; p. 18 and pp. 83-90

5.2. Grosser, Z., Ed.; Techniques in Graphite Furnace Atomic Absorption Spectrophotometry; Perkin-Elmer Corp., Spectroscopy Div.: Ridgefield, CT, 1985.

5.3. Occupational Safety and Health Administration Salt Lake Technical Center: Metal and Metalloid Particulate in Workplace Atmospheres (Atomic Absorption) (USDOL/OSHA Method No. ID-121). In OSHA Analytical Methods Manual 2nd ed. Cincinnati, OH: American Conference of Governmental Industrial Hygienists, 1991.

5.4. Occupational Safety and Health Administration Salt Lake Technical Center: Metal and Metalloid Particulate in Workplace Atmospheres (ICP) (USDOL/OSHA Method No. ID-125G). In OSHA Analytical Methods Manual 2nd ed. Cincinnati, OH:

American Conference of Governmental Industrial Hygienists, 1991.

- 5.5. Windholz, M., Ed.; The Merck Index, 10th ed.; Merck & Co.: Rahway, NJ, 1983.
- 5.6. Analytical Methods for Atomic Absorption Spectrophotometry, The Perkin-Elmer Corporation: Norwalk, CT, 1982.
- 5.7. Slavin, W., D.C. Manning, G. Carnrick, and E. Pruszkowska: Properties of the Cadmium Determination with the Platform Furnace and Zeeman Background Correction. Spectrochim. Acta 38B:1157-1170 (1983).
- 5.8. Occupational Safety and Health Administration Salt Lake Technical Center: Standard Operating Procedure for Atomic Absorption. Salt Lake City, UT: USDOL/OSHA-SLTC, In progress.
- 5.9. Occupational Safety and Health Administration Salt Lake Technical Center: AAS-HGA Standard Operating Procedure. Salt Lake City, UT: USDOL/OSHA-SLTC, In progress.
- 5.10. Mandel, J.: Accuracy and Precision, Evaluation and Interpretation of Analytical Results, The Treatment of Outliers. In Treatise On Analytical Chemistry, 2nd ed., Vol.1, edited by I. M. Kolthoff and P. J. Elving. New York: John Wiley and Sons, 1978. pp. 282–285.
- 5.11. National Institute for Occupational Safety and Health: Documentation of the NIOSH Validation Tests by D. Taylor, R. Kupel, and J. Bryant (DHEW/NIOSH Pub. No. 77-185). Cincinnati, OH: National Institute for Occupational Safety and Health, 1977.
- 5.12. Occupational Safety and Health Administration Analytical Laboratory: Precision and Accuracy Data Protocol for Laboratory Validations. In OSHA Analytical Methods Manual 1st ed. Cincinnati, OH: American Conference of Governmental Industrial Hygienists (Pub. No. ISBN: 0-936712-66-X), 1985.
- 5.13. Long, G.L. and J.D. Winefordner: Limit of Detection—A Closer Look at the IUPAC Definition. Anal.Chem. 55:712A-724A (1983).
- 5.14. American Conference of Governmental Industrial Hygienists: Documentation of Threshold Limit Values and Biological Exposure Indices. 5th ed. Cincinnati, OH: American Conference of Governmental Industrial Hygienists, 1986.

TABLE I—CD DETECTION LIMIT STUDY [Flame AAS Analysis]

STD (μg/mL)	Absorbance read- ing at 228.8 nm	Statistical analysis
Reagent blank	5 2 4 3 4 3	n=6. mean=3.50. std dev=1.05. CV=0.30.
0.001	6 6 2 4 6 6	n=6. mean=5.00. std dev=1.67. CV=0.335.

TABLE I—CD DETECTION LIMIT STUDY—
Continued

[Flame AAS Analysis]

STD (μg/mL)	Absorbance ring at 228.8		Statistical analysis
0.002	5	7	n=6.
	7	3	mean=5.50.
	7	4	std dev=1.76. CV=0.320.
0.005	7	7	n=6.
	8	8	mean=7.33.
	8	6	std dev=0.817. CV=0.111.
0.010	10	9	n=6.
	10	13	mean=10.3.
	10	10	std dev=1.37. CV=0.133.
0.020	20	23	n=6.
	20	22	mean=20.8.
	20	20	std dev=1.33. CV=0.064.
0.050	42	42	n=6.
	42	42	mean=42.5.
	42	45	std dev=1.22. CV=0.029.
0.10		84	n=3.
		80 83	mean=82.3. std dev=2.08. CV=0.025.

TABLE II—CD STANDARD WORKING RANGE STUDY

[Flame AAS Analysis]

STD (μg/mL)	Absorbance ing at 228.8		Statistical analysis
Reagent blank	5 4 4	2 3 3	n=6. mean=3.50.
	4	3	std dev=1.05. CV=0.30.
0.020	20	23	n=6.
	20	22	mean=20.8.
	20	20	std dev=1.33. CV=0.064.
0.050	42	42	n=6.
	42	42	mean=42.5.
	42	45	std dev=1.22. CV=0.029.
0.10		84	n=3.
		80	mean=82.3.
		83	std dev=2.08. CV=0.025.
0.20		161	n=3.
		161	mean=160.0.
		158	std dev=1.73. CV=0.011.
0.50		391	n=3.
		389	mean=391.0.
		393	std dev=2.00. CV=0.005.
1.00		760	n=3.
		748	mean=753.3.
		752	std dev=6.11. CV=0.008.
2.00		1416	n=3.
		1426	mean=1414.3.
		1401	std dev=12.6. CV=0.009.

29 CFR Ch. XVII (7-1-99 Edition)

TABLE III—CD DETECTION LIMIT STUDY [AAS-HGA Analysis]

§ 1910.1027

			1						
STD (ng/mL)	Peak area readings × 10 ³ at 228.8 nm		Statistical analysis						
Reagent blank	0	0	n=6.						
ŭ	0	1	mean=0.167.						
	0	0	std dev=0.41. CV=2.45.						
0.1	8	6	n=6.						
	5	7	mean=7.7.						
	13	7	std dev=2.8.						
			CV=0.366.						
0.2	11	13	n=6.						
	11	12	mean=11.8.						
	12	12	std dev=0.75. CV=0.064.						
0.5	28	33	n=6.						
	26	28	mean=28.8.						
	28	30	std dev=2.4. CV=0.083.						
1.0	52	55	n=6.						
	56	58	mean=54.8.						
	54	54	std dev=2.0. CV=0.037.						
2.0	101	112	n=6.						
	110	110	mean=108.8.						
	110	110	std dev=3.9.						
			CV=0.036.						

TABLE IV—CD STANDARD WORKING RANGE STUDY

[AAS-HGA Analysis]

STD (ng/mL)			Statistical analysis
0.2	11 11	13 12	n=6. mean=11.8.
	12	12	std dev=0.75.
	12	12	CV=0.064.
0.5	28	33	n=6.
0.0	26	28	mean=28.8.
	28	30	std dev=2.4.
			CV=0.083.
1.0	52	55	n=6.
	56	58	mean=54.8.
	54	54	std dev=2.0.
			CV=0.037.
2.0	101	112	n=6.
	110	110	mean=108.8.
	110	110	std dev=3.9.
F O	247	205	CV=0.036.
5.0	247 268	265 275	n=6.
	259	275	mean=265.5. std dev=11.5.
	259	219	Std dev=11.5. CV=0.044.
10.0	495	520	n=6.
	523	513	mean=516.7.
	516	533	std dev=12.7.
			CV=0.025.
20.0	950	953	n=6.
	951	958	mean=941.8.
	949	890	std dev=25.6.
			CV=0.027.
30.0	1269	1291	n=6.
	1303	1307	mean=1293.
	1295	1290	std dev=13.3.
40.0	1505	4507	CV=0.010.
40.0	1505 1535	1567	n=6. mean=1552.
	1535	1567 1572	mean=1552. std dev=26.6.
	1300	1312	CV=0.017.
			0.017.

TABLE V—ANALYTICAL METHOD RECOVERY [Flame AAS Analysis]

Test level	0.5×	Percent	μд	1.0×	Percent	μд	2.0×	Percent
μg taken	μg found rec. taken	taken	μg found	rec.	μg taken	μg found	rec.	
1.00	1.0715	107.2	2.00	2.0688	103.4	4.00	4.1504	103.8
1.00	1.0842	108.4	2.00	2.0174	100.9	4.00	4.1108	102.8
1.00	1.0842	108.4	2.00	2.0431	102.2	4.00	4.0581	101.5
1.00	*1.0081	*100.8	2.00	2.0431	102.2	4.00	4.0844	102.1
1.00	1.0715	107.2	2.00	2.0174	100.9	4.00	4.1504	103.8
1.00	1.0842	108.4	2.00	2.0045	100.2	4.00	4.1899	104.7
n=		5			6			6
mean=		107.9		101.6				103.1
std dev=	0.657			1.174			1.199	
$CV_1=$		0.006			0.011			0.012
		CV ₁ (po	coled)=0.0	10				

^{*}Rejected as an outlier—this value did not pass the outlier T-test at the 99% confidence level.

Occupational Safety and Health Admin., Labor

§ 1910.1027

Test level	0.1×	Percent rec.	
μg taken	μg found	reitent iet.	
0.200	0.2509 0.2509 0.2761 0.2258 0.2258 0.1881	125.5 125.5 138.1 112.9 112.9 94.1	
n=		6 118.2 15.1 0.128	

TABLE VI—ANALYTICAL METHOD RECOVERY [AAS-HGA analysis]

Test level	0.5×		na	1.0×	Percent		2.0×	Percent
ng taken	ng found	ng rec.	ng taken	ng found	rec.	ng taken	ng found	rec.
75	71.23	95.0	150	138.00	92.0	300	258.43	86.1
75	71.47	95.3	150	138.29	92.2	300	258.46	86.2
75	70.02	93.4	150	136.30	90.9	300	280.55	93.5
75	77.34	103.1	150	146.62	97.7	300	288.34	96.1
75	78.32	104.4	150	145.17	96.8	300	261.74	87.2
75	71.96	95.9	150	144.88	96.6	300	277.22	92.4
n=	= 6 6						6	
mean=	97.9			94.4				90.3
std dev=	4.66			2.98				4.30
$CV_1 =$	0.048			0.032				0.048
$CV_1(pooled) = 0.043$								

ATTACHMENT 1

Instrumental Parameters for Flame AAS Analysis

Atomic Absorption Spectrophotometer (Perkin-Elmer Model 603)

Flame: Air/Acetylene—lean, blue Oxidant Flow: 55

Oxidant Flow: 55 Fuel Flow: 32 Wavelength: 228.8 nm

Slit: 4 (0.7 nm) Range: UV

Signal: Concentration (4 exp) Integration Time: 3 sec

ATTACHMENT 2

Instrumental Parameters for HGA Analysis

Atomic Absorption Spectrophotometer (Perkin-Elmer Model 5100)

Signal Type: Zeeman AA Slitwidth: 0.7 nm Wavelength: 228.8 nm Measurement: Peak Area Integration Time: 6.0 sec

BOC Time: 5 sec

BOC=Background Offset Correction.

ZEEMAN GRAPHITE FURNACE (PERKIN-ELMER MODEL HGA-600)

Step	Ramp time (sec)	Hold time (sec)	Temp. (° C)	Argon flow (mL/min)	Read (sec)
1) Predry 2) Dry	5 30 10 1 0	10 10 20 8 5 8	90 140 900 30 1600 2500	300 300 300 300 0 300	-1

APPENDIX F TO \$1910.1027—NONMANDA-TORY PROTOCOL FOR BIOLOGICAL MONITORING

1.00 Introduction

Under the final OSHA cadmium rule (29 CFR part 1910), monitoring of biological specimens and several periodic medical examinations are required for eligible employees. These medical examinations are to be conducted regularly, and medical monitoring is to include the periodic analysis of cadmium in blood (CDB), cadmium in urine (CDU) and beta-2-microglobulin in urine (B2MU). As CDU and B2MU are to be normalized to the concentration of creatinine in urine (CRTU), then CRTU must be analyzed in conjunction with CDU and B2MU analyses.

The purpose of this protocol is to provide procedures for establishing and maintaining the quality of the results obtained from the analyses of CDB, CDU and B2MU by commercial laboratories. Laboratories conforming to the provisions of this nonmandatory protocol shall be known as "participating laboratories." The biological monitoring data from these laboratories will be evaluated by physicians responsible for biological monitoring to determine the conditions under which employees may continue to work in locations exhibiting airborne-cadmium concentrations at or above defined actions levels (see paragraphs (l)(3) and (l)(4) of the final rule). These results also may be used to support a decision to remove workers from such locations.

Under the medical monitoring program for cadmium, blood and urine samples must be collected at defined intervals from workers by physicians responsible for medical monitoring; these samples are sent to commerical laboratories that perform the required analyses and report results of these analyses to the responsible physicians. To ensure the accuracy and reliability of these laboratory analyses, the laboratories to which samples are submitted should participate in an ongoing and efficacious proficiency testing programs. Availability of proficiency testing programs may vary with the analyses performed.

To test proficiency in the analysis of CDB, CDU and B2MU, a laboratory should participate either in the interlaboratory comparison program operated by the Centre de Toxicologie du Quebec (CTQ) or an equivalent program. (Currently, no laboratory in the U.S. performs proficiency testing on CDB, CDU or B2MU.) Under this program, CTQ sends participating laboratories 18 samples of each analyte (CDB, CDU and/or B2MU) annually for analysis. Participating laboratories must return the results of these analyses to CTQ within four to five weeks after receiving the samples.

The CTQ program pools analytical results from many participating laboratories to derive consensus mean values for each of the samples distributed. Results reported by each laboratory then are compared against these consensus means for the analyzed samples to determine the relative performance of each laboratory. The proficiency of a participating laboratory is a function of the extent of agreement between results submitted by the participating laboratory and the consensus values for the set of samples analyzed.

Proficiency testing for CRTU analysis (which should be performed with CDU and B2MU analyses to evaluate the results properly) also is recommended. In the U.S., only the College of American Pathologists (CAP) currently conducts CRTU proficiency testing; participating laboratories should be accredited for CRTU analysis by the CAP.

Results of the proficiency evaluations will be forwarded to the participating laboratory by the proficiency-testing laboratory, as well as to physicians designated by the participating laboratory to receive this informa-tion. In addition, the participating laboratory should, on request, submit the results of their internal Quality Assurance/Quality Control (QA/QC) program for each analytic procedure (i.e., CDB, CDU and/or B2MU) to physicians designated to receive the proficiency results. For participating labora-tories offering CDU and/or B2MU analyses, QA/QC documentation also should be provided for CRTU analysis. (Laboratories should provide QA/QC information regarding CRTU analysis directly to the requesting physician if they perform the analysis inhouse; if CRTU analysis is performed by another laboratory under contract, this information should be provided to the physician by the contract laboratory.)

QA/QC information, along with the actual biological specimen measurements, should be provided to the responsible physician using standard formats. These physicians then may collate the QA/QC information with proficiency test results to compare the relative performance of laboratories, as well as to facilitate evaluation of the worker monitoring data. This information supports decisions made by the physician with regard to the biological monitoring program, and for mandating medical removal.

This protocol describes procedures that may be used by the responsible physicians to identify laboratories most likely to be proficient in the analysis of samples used in the biological monitoring of cadmium; also provided are procedures for record keeping and reporting by laboratories participating in proficiency testing programs, and recommendations to assist these physicians in interpreting analytical results determined by participating laboratories. As the collection and handling of samples affects the

quality of the data, recommendations are made for these tasks. Specifications for analytical methods to be used in the medical monitoring program are included in this protocol as well.

In conclusion, this document is intended as a supplement to characterize and maintain the quality of medical monitoring data collected under the final cadmium rule promulgated by OSHA (29 CFR part 1910). OSHA has been granted authority under the Occupational Safety and Health Act of 1970 to protect workers from the effects of exposure to hazardous substances in the work place and to mandate adequate monitoring of workers to determine when adverse health effects may be occurring. This nonmandatory protocol is intended to provide guidelines and recommendations to improve the accuracy and reliability of the procedures used to analyze the biological samples collected as part of the medical monitoring program for cadmium.

2.0 Definitions

When the terms below appear in this protocol, use the following definitions.

Accuracy: A measure of the bias of a data set. Bias is a systematic error that is either inherent in a method or caused by some artifact or idiosyncracy of the measurement system. Bias is characterized by a consistent deviation (positive or negative) in the results from an accepted reference value.

Arithmetic Mean: The sum of measurements in a set divided by the number of measurements in a set.

Blind Samples: A quality control procedure in which the concentration of analyte in the samples should be unknown to the analyst at the time that the analysis is performed.

Coefficient of Variation: The ratio of the standard deviation of a set of measurements to the mean (arithmetic or geometric) of the measurements.

Compliance Samples: Samples from exposed workers sent to a participating laboratory for analysis.

Control Charts: Graphic representations of the results for quality control samples being analyzed by a participating laboratory.

Control Limits: Statistical limits which define when an analytic procedure exceeds acceptable parameters; control limits provide a method of assessing the accuracy of analysts, laboratories, and discrete analytic runs.

Control Samples: Quality control samples.

F/T: The measured amount of an analyte divided by the theoretical value (defined below) for that analyte in the sample analyzed; this ratio is a measure of the recovery for a quality control sample.

Geometric Mean: The natural antilog of the mean of a set of natural log-transformed data.

Geometric Standard Deviation: The antilog of the standard deviation of a set of natural log-transformed data.

Limit of Detection: Using a predefined level of confidence, this is the lowest measured value at which some of the measured material is likely to have come from the sample.

Mean: A central tendency of a set of data; in this protocol, this mean is defined as the arithmetic mean (see definition of arithmetic mean above) unless stated otherwise.

Performance: A measure of the overall quality of data reported by a laboratory.

Pools: Groups of quality-control samples to be established for each target value (defined below) of an analyte. For the protocol provided in attachment 3, for example, the theoretical value of the quality control samples of the pool must be within a range defined as plus or minus (±) 50% of the target value. Within each analyte pool, there must be quality control samples of at least 4 theoretical values.

Precision: The extent of agreement between repeated, independent measurements of the same quantity of an analyte.

Proficiency: The ability to satisfy a specified level of analyte performance.

Proficiency Samples: Specimens, the values of which are unknown to anyone at a participating laboratory, and which are submitted by a participating laboratory for proficiency testing

Quality or Data Quality: A measure of the confidence in the measurement value.

Quality Control (QC) Samples: Specimens, the value of which is unknown to the analyst, but is known to the appropriate QA/QC personnel of a participating laboratory; when used as part of a laboratory QA/QC program, the theoretical values of these samples should not be known to the analyst until the analyses are complete. QC samples are to be run in sets consisting of one QC sample from each pool (see definition of ''pools'' above).

Sensitivity: For the purposes of this protocol, the limit of detection.

Standard Deviation: A measure of the distribution or spread of a data set about the mean; the standard deviation is equal to the positive square root of the variance, and is expressed in the same units as the original measurements in the data set.

Standards: Samples with values known by the analyst and used to calibrate equipment and to check calibration throughout an analytic run. In a laboratory QA/QC program, the values of the standards must exceed the values obtained for compliance samples such that the lowest standard value is near the limit of detection and the highest standard is higher than the highest compliance sample or QC sample. Standards of at least three different values are to be used for calibration, and should be constructed from at least 2 different sources.

Target Value: Those values of CDB, CDU or B2MU which trigger some action as prescribed in the medical surveillance section of the regulatory text of the final cadmium rule. For CDB, the target values are 5, 10 and 15 μ g/l. For CDU, the target values are 3, 7, and 15 μ g/g CRTU. For B₂ MU, the target values are 300, 750 and 1500 μ g/g CRTU. (Note that target values may vary as a function of time.)

Theoretical Value (or Theoretical Amount): The reported concentration of a quality-control sample (or calibration standard) derived from prior characterizations of the sample.

Value or Measurement Value: The numerical result of a measurement.

Variance: A measure of the distribution or spread of a data set about the mean; the variance is the sum of the squares of the differences between the mean and each discrete measurement divided by one less than the number of measurements in the data set.

3.0 Protocol

This protocol provides procedures for characterizing and maintaining the quality of analytic results derived for the medical monitoring program mandated for workers under the final cadmium rule.

3.1 Overview

The goal of this protocol is to assure that medical monitoring data are of sufficient quality to facilitate proper interpretation. The data quality objectives (DQOs) defined for the medical monitoring program are summarized in Table 1. Based on available information, the DQOs presented in Table 1 should be achievable by the majority of laboratories offering the required analyses commercially; OSHA recommends that only laboratories meeting these DQOs be used for the analysis of biological samples collected for monitoring cadmium exposure.

TABLE 1—RECOMMENDED DATA QUALITY OBJECTIVES (DQOS) FOR THE CADMIUM MEDICAL MONITORING PROGRAM

Analyte/concentration pool	Limit of detection	Precision (CV) (%)	Accuracy
Cadmium in blood		40 20	±1 μg/l or 15% of the mean.
Cadmium in urine		40 20	±1 μg/l or 15% of the mean.
β-2-microglobulin in urine: 100 μg/g creatine.		5	±15% of the mean.

To satisfy the DQOs presented in Table 1, OSHA provides the following guidelines:

- 1. Procedures for the collection and handling of blood and urine are specified (Section 3.4.1 of this protocol);
- 2. Preferred analytic methods for the analysis of CDB, CDU and B2MU are defined (and a method for the determination of CRTU also is specified since CDU and B2MU results are to be normalized to the level of CRTU).
- 3. Procedures are described for identifying laboratories likely to provide the required analyses in an accurate and reliable manner;
- 4. These guidelines (Sections 3.2.1 to 3.2.3, and Section 3.3) include recommendations regarding internal QA/QC programs for participating laboratories, as well as levels of proficiency through participation in an interlaboratory proficiency program;
- 5. Procedures for QA/QC record keeping (Section 3.3.2), and for reporting QC/QA results are described (Section 3.3.3); and,
- 6. Procedures for interpreting medical monitoring results are specified (Section 3.4.3).

Methods recommended for the biological monitoring of eligible workers are:

- 1. The method of Stoeppler and Brandt (1980) for CDB determinations (limit of detection: $0.5 \mu g/l$);
- 2. The method of Pruszkowska et al. (1983) for CDU determinations (limit of detection: 0.5 $\mu g/l$ of urine); and,
- 3. The Pharmacia Delphia test kit (Pharmacia 1990) for the determination of B2MU (limit of detection: 100 µg/l urine).

Because both CDU and B2MU should be reported in $\mu g/g$ CRTU, an independent determination of CRTU is recommended. Thus, both the OSHA Salt Lake City Technical Center (OSLTC) method (OSHA, no date) and the Jaffe method (Du Pont, no date) for the determination of CRTU are specified under this protocol (i.e., either of these 2 methods may be used). Note that although detection limits are not reported for either of these CRTU methods, the range of measurements expected for CRTU (0.9-1.7 $\mu g/l$) are well above the likely limit of detection for either of these methods (Harrison, 1987).

Laboratories using alternate methods should submit sufficient data to the responsible physicians demonstrating that the alternate method is capable of satisfying the

defined data quality objectives of the program. Such laboratories also should submit a QA/QC plan that documents the performance of the alternate method in a manner entirely equivalent to the QA/QC plans proposed in Section 3.3.1.

3.2 Duties of the Responsible Physician

The responsible physician will evaluate biological monitoring results provided by participating laboratories to determine whether such laboratories are proficient and have satisfied the QA/QC recommendations. In determining which laboratories to employ for this purpose, these physicians should review proficiency and QA/QC data submitted to them by the participating laboratories.

Participating laboratories should onstrate proficiency for each analyte (CDU, CDB and B2MU) sampled under the biological monitoring program. Participating laboratories involved in analyzing CDU and B2MU also should demonstrate proficiency for CRTU analysis, or provide evidence of a contract with a laboratory proficient in CRTU analysis.

3.2.1 Recommendations for Selecting Among Existing Laboratories

OSHA recommends that existing laboratories providing commercial analyses for CDB, CDU and/or B2MU for the medical monitoring program satisfy the following cri-

1. Should have performed commercial analyses for the appropriate analyte (CDB, CDU and/or B2MU) on a regular basis over the last 2 years;

2. Should provide the responsible physician

with an internal QA/QC plan;
3. If performing CDU or B2MU analyses, the participating laboratory should be accredited by the CAP for CRTU analysis, and should be enrolled in the corresponding CAP survey (note that alternate credentials may be acceptable, but acceptability is to be determined by the responsible physician); and,

4. Should have enrolled in the CTQ interlaboratory comparison program for the appropriate analyte (CDB, CDU and/or B2MU).

Participating laboratories should submit appropriate documentation demonstrating compliance with the above criteria to the responsible physician. To demonstrate compliance with the first of the above criteria, participating laboratories should submit the following documentation for each analyte they plan to analyze (note that each document should cover a period of at least 8 consecutive quarters, and that the period designated by the term "regular analyses" is at least once a quarter):

- 1. Copies of laboratory reports providing results from regular analyses of the appropriate analyte (CDB, CDU and/or B2MU);
- 2. Copies of 1 or more signed and executed contracts for the provision of regular anal-

yses of the appropriate analyte (CDB, CDU and/or B2MU); or,

3 Copies of invoices sent to 1 or more clients requesting payment for the provision of regular analyses of the appropriate analyte (CDB, CDU and/or B2MU). Whatever the form of documentation submitted, the specific analytic procedures conducted should be identified directly. The forms that are copied for submission to the responsible physician also should identify the laboratory which provided these analyses.

To demonstrate compliance with the second of the above criteria, a laboratory should submit to the responsible physician an internal QA/QC plan detailing the standard operating procedures to be adopted for satisfying the recommended QA/QC procedures for the analysis of each specific analyte (CDB, CDU and/or B2MU). Procedures for internal QA/QC programs are detailed in Section 3.3.1 below.

To satisfy the third of the above criteria, laboratories analyzing for CDU or B2MU also should submit a QA/QC plan for creatinine analysis (CRTU); the QA/QC plan and characterization analyses for CRTU must come from the laboratory performing the CRTU analysis, even if the CRTU analysis is being performed by a contract laboratory

Laboratories enrolling in the CTQ program (to satisfy the last of the above criteria) must remit, with the enrollment application, an initial fee of approximately \$100 per analyte. (Note that this fee is only an estimate, and is subject to revision without notice.) Laboratories should indicate on the application that they agree to have proficiency test results sent by the CTQ directly to the physicians designated by participating laboratories.

Once a laboratory's application is processed by the CTQ, the laboratory will be assigned a code number which will be provided to the laboratory on the initial confirmation form, along with identification of the specific analytes for which the laboratory participating. Confirmation of participation will be sent by the CTQ to physicians designated by the applicant laboratory.

3.2.2 Recommended Review of Laboratories Selected to Perform Analyses

Six months after being selected initially to perform analyte determinations, the status of participating laboratories should be reviewed by the responsible physicians. Such reviews should then be repeated every 6 months or whenever additional proficiency or QA/QC documentation is received (whichever occurs first).

As soon as the responsible physician has received the CTQ results from the first 3 rounds of proficiency testing (i.e., 3 sets of 3 samples each for CDB, CDU and/or B2MU) for a participating laboratory, the status of the laboratory's continued participation should

be reviewed. Over the same initial 6-month period, participating laboratories also should provide responsible physicians the results of their internal QA/QC monitoring program used to assess performance for each analyte (CDB, CDU and/or B2MU) for which the laboratory performs determinations. This information should be submitted using appropriate forms and documentation.

The status of each participating laboratory should be determined for each analyte (i.e., whether the laboratory satisfies minimum proficiency guidelines based on the proficiency samples sent by the CTQ and the results of the laboratory's internal QA/QC program). To maintain competency for analysis of CDB, CDU and/or B2MU during the first review, the laboratory should satisfy performance requirements for at least 2 of the 3 proficiency samples provided in each of the 3 rounds completed over the 6-month period. Proficiency should be maintained for the analyte(s) for which the laboratory conducts determinations.

To continue participation for CDU and/or B2MU analyse, laboratories also should either maintain accreditation for CRTU analysis in the CAP program and participate in the CAP surveys, or they should contract the CDU and B2MU analyses to a laboratory which satisfies these requirements (or which can provide documentation of accreditation/participation in an equivalent program).

The performance requirement for CDB analysis is defined as an analytical result within ±1 µg/l blood or 15% of the consensus mean (whichever is greater). For samples exhibiting a consensus mean less than 1 µg/l, the performance requirement is defined as a concentration between the detection limit of the analysis and a maximum of 2 µg/l. The purpose for redefining the acceptable interval for low CDB values is to encourage proper reporting of the actual values obtained during measurement; laboratories, therefore, will not be penalized (in terms of a narrow range of acceptability) for reporting measured concentrations smaller than 1 µg/l.

The performance requirement for CDU analysis is defined as an analytical result within ±1 μg/l urine or 15% of the consensus mean (whichever is greater). For samples exhibiting a consensus mean less than 1 µg/l urine, the performance requirement is defined as a concentration between the detection limit of the analysis and a maximum of 2 μg/l urine. Laboratories also should demonstrate proficiency in creatinine analysis as defined by the CAP. Note that reporting CDU results, other than for the CTQ proficiency samples (i.e., compliance samples), should be accompanied with results of analyses for CRTU, and these 2 sets of results should be combined to provide a measure of CDU in units of $\mu g/g$ CRTU.

The performance requirement for B2MU is defined as analytical results within \pm 15% of

the consensus mean. Note that reporting B2MU results, other than for CTQ proficiency samples (i.e., compliance samples), should be accompanied with results of analyses for CRTU, and these 2 sets of results should be combined to provide a measure of B2MU in units of $\mu g/g$ CRTU.

There are no recommended performance checks for CRTU analyses. As stated previously, laboratories performing CRTU analysis in support of CDU or B2MU analyses should be accredited by the CAP, and participating in the CAP's survey for CRTU.

Following the first review, the status of each participating laboratory should be re-evaluated at regular intervals (i.e., corresponding to receipt of results from each succeeding round of proficiency testing and submission of reports from a participating laboratory's internal QA/QC program).

After a year of collecting proficiency test results, the following proficiency criterion should be added to the set of criteria used to determine the participating laboratory's status (for analyzing CDB, CDU and/or B2MU). A participating laboratory should not fail performance requirements for more than 4 samples from the 6 most recent consecutive rounds used to assess proficiency for CDB, CDU and/or B2MU separately (i.e., a total of 18 discrete proficiency samples for each analyte). Note that this requirement does not replace, but supplements, the recommendation that a laboratory should satisfy the performance criteria for at least 2 of the 3 samples tested for each round of the program.

3.2.3 Recommendations for Selecting Among Newly-Formed Laboratories (or Laboratories that Previously Failed to Meet the Protocol Guidelines)

OSHA recommends that laboratories that have not previously provided commercial analyses of CDB, CDU and/or B2MU (or have done so for a period less than 2 years), or which have provided these analyses for 2 or more years but have not conformed previously with these protocol guidelines, should satisfy the following provisions for each analyte for which determinations are to be made prior to being selected to analyze biological samples under the medical monitoring program:

- 1. Submit to the responsible physician an internal QA/QC plan detailing the standard operating procedures to be adopted for satisfying the QA/QC guidelines (guidelines for internal QA/QC programs are detailed in Section 3.3.1):
- 2. Submit to the responsible physician the results of the initial characterization analyses for each analyte for which determinations are to be made;
- 3. Submit to the responsible physician the results, for the initial 6-month period, of the internal QA/QC program for each analyte for

which determinations are to be made (if no commercial analyses have been conducted previously, a minimum of 2 mock standardization trials for each analyte should be completed per month for a 6-month period);

4. Enroll in the CTQ program for the appropriate analyte for which determinations are to be made, and arrange to have the CTQ program submit the initial confirmation of participation and proficiency test results directly to the designated physicians. Note that the designated physician should receive results from 3 completed rounds from the CTQ program before approving a laboratory for participation in the biological monitoring program;

5. Laboratories seeking participation for CDU and/or B2MU analyses should submit to the responsible physician documentation of accreditation by the CAP for CRTU analyses performed in conjunction with CDU and/or B2MU determinations (if CRTU analyses are conducted by a contract laboratory, this laboratory should submit proof of CAP accreditation to the responsible physician); and,

6. Documentation should be submitted on an appropriate form.

To participate in CDB, CDU and/or B2MU analyses, the laboratory should satisfy the above criteria for a minimum of 2 of the 3 proficiency samples provided in each of the 3 rounds of the CTQ program over a 6-month period; this procedure should be completed for each appropriate analyte. Proficiency should be maintained for each analyte tocontinue participation. Note that laboratories seeking participation for CDU or B2MU also should address the performance requirements for CRTU, which involves providing evidence of accreditation by the CAP and participation in the CAP surveys (or an equivalent program).

The performance requirement for CDB analysis is defined as an analytical result within ±1 µg/l or 15% of the consensus mean (whichever is greater). For samples exhibiting a consensus mean less than 1 µg/l, the performance requirement is defined as a concentration between the detection limit of the analysis and a maximum of 2 µg/l. The purpose of redefining the acceptable interval for low CDB values is to encourage proper reporting of the actual values obtained during measurement; laboratories, therefore, will not be penalized (in terms of a narrow range of acceptability) for reporting measured concentrations less than 1 µg/l.

The performance requirement for CDU analysis is defined as an analytical result within $\pm 1~\mu g/l$ urine or 15% of the consensus mean (whichever is greater). For samples exhibiting a consensus mean less than 1 $\mu g/l$ urine, the performance requirement is defined as a concentration that falls between the detection limit of the analysis and a maximum of 2 $\mu g/l$ urine. Performance requirements for the companion CRTU anal-

ysis (defined by the CAP) also should be met. Note that reporting CDU results, other than for CTQ proficiency testing should be accompanied with results of CRTU analyses, and these 2 sets of results should be combined to provide a measure of CDU in units of $\mu g/g$

The performance requirement for B2MU is defined as an analytical result within $\pm 15\%$ of the consensus mean. Note that reporting B2MU results, other than for CTQ proficiency testing should be accompanied with results of CRTU analysis, these 2 sets of results should be combined to provide a measure of B2MU in units of $\mu g/g$ CRTU.

Once a new laboratory has been approved by the responsible physician for conducting analyte determinations, the status of this approval should be reviewed periodically by the responsible physician as per the criteria presented under Section 3.2.2.

Laboratories which have failed previously to gain approval of the responsible physician for conducting determinations of 1 or more analytes due to lack of compliance with the criteria defined above for existing laboratories (Section 3.2.1), may obtain approval by satisfying the criteria for newly-formed laboratories defined under this section; for these laboratories, the second of the above criteria may be satisfied by submitting a new set of characterization analyses for each analyte for which determinations are to be made.

Reevaluation of these laboratories is discretionary on the part of the responsible physician. Reevaluation, which normally takes about 6 months, may be expedited if the laboratory can achieve 100% compliance with the proficiency test criteria using the 6 samples of each analyte submitted to the CTQ program during the first 2 rounds of proficiency testing.

For laboratories seeking reevaluation for CDU or B2MU analysis, the guidelines for CRTU analyses also should be satisfied, including accreditation for CRTU analysis by the CAP, and participation in the CAP survey program (or accreditation/participation in an equivalent program).

3.2.4 Future Modifications to the Protocol Guidelines

As participating laboratories gain experience with analyses for CDB, CDU and B2MU, it is anticipated that the performance achievable by the majority of laboratories should improve until it approaches that reported by the research groups which developed each method. OSHA, therefore, may choose to recommend stricter performance guidelines in the future as the overall performance of participating laboratories improves.

3.3 Guidelines for Record Keeping and Reporting

To comply with these guidelines, participating laboratories should satisfy the above-stated performance and proficiency recommendations, as well as the following internal QA/QC, record keeping, and reporting provisions.

If a participating laboratory fails to meet the provisions of these guidelines, it is recommended that the responsible physician disapprove further analyses of biological samples by that laboratory until it demonstrates compliance with these guidelines. On disapproval, biological samples should be sent to a laboratory that can demonstrate compliance with these guidelines, at least until the former laboratory is reevaluated by the responsible physician and found to be in compliance.

The following record keeping and reporting procedures should be practiced by participating laboratories.

3.3.1 Internal Quality Assurance/Quality Control Procedures

Laboratories participating in the cadmium monitoring program should develop and maintain an internal quality assurance/quality control (QA/QC) program that incorporates procedures for establishing and maintaining control for each of the analytic procedures (determinations of CDB, CDU and/or B2MU) for which the laboratory is seeking participation. For laboratories analyzing CDU and/or B2MU, a QA/QC program for CRTU also should be established.

Written documentation of QA/QC procedures should be described in a formal QA/QC plan; this plan should contain the following information: Sample acceptance and handling procedures (i.e., chain-of-custody); sample preparation procedures; instrument parameters; calibration procedures; and, calculations. Documentation of QA/QC procedures should be sufficient to identify analytical problems, define criteria under which analysis of compliance samples will be suspended, and describe procedures for corrective actions.

3.3.1.1 QA/QC procedures for establishing control of CDB and CDU analyses

The QA/QC program for CDB and CDU should address, at a minimum, procedures involved in calibration, establishment of control limits, internal QC analyses and maintaining control, and corrective-action protocols. Participating laboratory should develop and maintain procedures to assure that analyses of compliance samples are within control limits, and that these procedures are documented thoroughly in a QA/QC plan.

A nonmandatory QA/QC protocol is presented in Attachment 1. This attachment is

illustrative of the procedures that should be addressed in a proper QA/QC program.

Calibration. Before any analytic runs are conducted, the analytic instrument should be calibrated. Calibration should be performed at the beginning of each day on which QC and/or compliance samples are run. Once calibration is established, QC or compliance samples may be run. Regardless of the type of samples run, about every fifth sample should serve as a standard to assure that calibration is being maintained.

Calibration is being maintained if the standard is within ±15% of its theoretical value. If a standard is more than ±15% of its theoretical value, the run has exceeded control limits due to calibration error; the entire set of samples then should be reanalyzed after recalibrating or the results should be recalculated based on a statistical curve derived from that set of standards.

It is essential that the value of the highest standard analyzed be higher than the highest sample analyzed; it may be necessary, therefore, to run a high standard at the end of the run, which has been selected based on results obtained over the course of the run (i.e., higher than any standard analyzed to that point).

Standards should be kept fresh; as samples age, they should be compared with new standards and replaced if necessary.

Internal Quality Control Analyses. Internal QC samples should be determined interspersed with analyses of compliance samples. At a minimum, these samples should be run at a rate of 5% of the compliance samples or at least one set of QC samples per analysis of compliance samples, whichever is greater. If only 2 samples are run, they should contain different levels of cadmium.

Internal QC samples may be obtained as commercially-available reference materials and/or they may be internally prepared. Internally-prepared samples should be well characterized and traced, or compared to a reference material for which a consensus value is available.

Levels of cadmium contained in QC samples should not be known to the analyst prior to reporting the results of the analysis.

Internal QC results should be plotted or charted in a manner which describes sample recovery and laboratory control limits.

Internal Control Limits. The laboratory protocol for evaluating internal QC analyses per control limits should be clearly defined. Limits may be based on statistical methods (e.g., as 25 from the laboratory mean recovery), or on proficiency testing limits (e.g.,±lµg or 15% of the mean, whichever is greater). Statistical limits that exceed ±40% should be reevaluated to determine the source error in the analysis.

When laboratory limits are exceeded, analytic work should terminate until the source

of error is determined and corrected; compliance samples affected by the error should be reanalyzed. In addition, the laboratory protocol should address any unusual trends that develop which may be biasing the results. Numerous, consecutive results above or below laboratory mean recoveries, or outside laboratory statistical limits, indicate that problems may have developed.

Corrective Actions. The QA/QC plan should document in detail specific actions taken if control limits are exceeded or unusual trends develop. Corrective actions should be noted on an appropriate form, accompanied by supporting documentation.

In addition to these actions, laboratories should include whatever additional actions are necessary to assure that accurate data are reported to the responsible physicians.

Reference Materials. The following reference materials may be available:

Cadmium in Blood (CDB)

- 1. Centre de Toxicologie du Quebec, Le Centre Hospitalier de l'Universite Laval, 2705 boul. Laurier, Quebec, Que., Canada G1V 4G2. (Prepared 6 times per year at 1-15 µg Cd/l.)
- 2. H. Marchandise, Community Bureau of Reference-BCR, Directorate General XII, Commission of the European Communities, 200, rue de la Loi, B-1049, Brussels, Belgium. (Prepared as Bl CBM-1 at 5.37 μg Cd/l, and Bl CBM-2 at 12.38 μg Cd/l.)
- 3. Kaulson Laboratories Inc., 691 Bloomfield Ave., Caldwell, NJ 07006; tel: (201) 226-9494, FAX (201) 226-3244. (Prepared as #0141 [As, Cd, Hg, Pb] at 2 levels.)

Cadmium in Urine (CDU)

- 1. Centre de Toxicologie du Quebec, Le Centre Hospitalier de l'Universite Laval, 2705 boul. Laurier, Quebec, Que., Canada G1V 4G2. (Prepared 6 times per year.)
- 2. National Institute of Standards and Technology (NIST), Dept. of Commerce, Gaithersburg, MD; tel: (301) 975-6776. (Prepared as SRM 2670 freeze-dried urine [metals]; set includes normal and elevated levels of metals; cadmium is certified for elevated level of 88.0 µg/l in reconstituted urine.)
- 3. Kaulson Laboratories Inc., 691 Bloomfield Ave., Caldwell, NJ 07006; tel: (201) 226-9494, FAX (201) 226-3244. (Prepared as #0140 [As, Cd, Hg, Pb] at 2 levels.)

3.3.1.2 *QA/QC* procedures for establishing control of *B2MU*

A written, detailed QA/QC plan for B2MU analysis should be developed. The QA/QC plan should contain a protocol similar to those protocols developed for the CDB/CDU analyses. Differences in analyses may warrant some differences in the QA/QC protocol, but procedures to ensure analytical integrity should be developed and followed.

Examples of performance summaries that can be provided include measurements of accuracy (i.e., the means of measured values versus target values for the control samples) and precision (i.e., based on duplicate analyses). It is recommended that the accuracy and precision measurements be compared to those reported as achievable bv Pharmacia Delphia kit (Pharmacia 1990) to determine if and when unsatisfactory analyses have arisen. If the measurement error of or more of the control samples is more than 15%, the run exceeds control limits. Similarly, this decision is warranted when the average CV for duplicate samples is greater than 5%.

3.3.2 Procedures for Record Keeping

To satisfy reporting requirements for commercial analyses of CDB, CDU and/or B2MU performed for the medical monitoring program mandated under the cadmium rule, participating laboratories should maintain the following documentation for each analyte:

- 1. For each analytic instrument on which analyte determinations are made, records relating to the most recent calibration and QC sample analyses;
- 2. For these instruments, a tabulated record for each analyte of those determinations found to be within and outside of control limits over the past 2 years;
- 3. Results for the previous 2 years of the QC sample analyses conducted under the internal QA/QC program (this information should be: Provided for each analyte for which determinations are made and for each analytic instrument used for this purpose, sufficient to demonstrate that internal QA/QC programs are being executed properly, and consistent with data sent to responsible physicians.
- 4. Duplicate copies of monitoring results for each analyte sent to clients during the previous 5 years, as well as associated information; supporting material such as chain-of-custody forms also should be retained; and
- 5. Proficiency test results and related materials received while participating in the CTQ interlaboratory program over the past 2 years; results also should be tabulated to provide a serial record of relative error (derived per Section 3.3.3 below).

3.3.3 Reporting Procedures

Participating laboratories should maintain these documents: QA/QC program plans; QA/QC status reports; CTQ proficiency program reports; and, analytical data reports. The information that should be included in these reports is summarized in Table 2; a copy of each report should be sent to the responsible physician.

Table 2—Reporting Procedures for Laboratories Participating in the Cadmium Medical Monitoring Program

Report	Frequency (time frame)	Contents
1 QA/QC Program Plan	Once (initially)	A detailed description of the QA/QC protocol to be estab- lished by the laboratory to maintain control of analyte de- terminations.
2 QA/QC Status Report	Every 2 months	Results of the QC samples incorporated into regular runs for each instrument (over the period since the last report).
3 Proficiency Report	Attached to every data report	Results from the last full year of proficiency samples sub- mitted to the CTQ program and Results of the 100 most re- cent QC samples incorporated into regular runs for each instrument.
4 Analytical Data Report	For all reports of data results	Date the sample was received; Date the sample was analyzed; Appropriate chain-of-custody information; Types of analyses performed; Results of the requested analyses and Copy of the most current proficiency report.

As noted in Section 3.3.1, a QA/QC program plan should be developed that documents internal QA/QC procedures (defined under Section 3.3.1) to be implemented by the participating laboratory for each analyte; this plan should provide a list identifying each instrument used in making analyte determinations.

A QA/QC status report should be written bimonthly for each analyte. In this report, the results of the QC program during the reporting period should be reported for each analyte in the following manner: The number (N) of QC samples analyzed during the period; a table of the target levels defined for each sample and the corresponding measured values; the mean of F/T value (as defined below) for the set of QC samples run during the period; and, use of \bar{X} ±2 $\hat{\sigma}$ (as defined below) for the set of QC samples run during the period as a measure of precision.

As noted in Section 2, an F/T value for a QC sample is the ratio of the measured concentration of analyte to the established (i.e., reference) concentration of analyte for that QC sample. The equation below describes the derivation of the mean for F/T values, X, (with N being the total number of samples analyzed):

$$\overline{X} = \frac{\sum (F / T)}{N}$$

The standard deviation, $\hat{\sigma}$, for these measurements is derived using the following equation (note that $2\hat{\sigma}$ is twice this value):

$$\hat{\sigma} = \left[\frac{\sum (F/T - \overline{X})^2}{N - 1} \right]^{\frac{1}{2}}$$

The nonmandatory QA/QC protocol (see Attachment 1) indicates that QC samples should be divided into several discrete pools, and a separate estimate of precision for each

pools then should be derived. Several precision estimates should be provided for concentrations which differ in average value. These precision measures may be used to document improvements in performance with regard to the combined pool.

Participating laboratories should use the CTQ proficiency program for each analyte. Results of the this program will be sent by CTQ directly to physicians designated by the participating laboratories. Proficiency results from the CTQ program are used to establish the accuracy of results from each participating laboratory, and should be provided to responsible physicians for use in trend analysis. A proficiency report consisting of these proficiency results should accompany data reports as an attachment.

For each analyte, the proficiency report should include the results from the 6 previous proficiency rounds in the following format:

- 1. Number (N) of samples analyzed;
- 2. Mean of the target levels, $(1/N)\Sigma_i$, with T_i being a consensus mean for the sample;
- 3. Mean of the measurements, $(1/N)\Sigma_i,$ with M_i being a sample measurement;
- 4. A measure of error defined by:

$$(1/N)\Sigma(T_i\!-\!M_i)^2$$

Analytical data reports should be submitted to responsible physicians directly. For each sample, report the following information: The date the sample was received; the date the sample was analyzed; appropriate chain-of-custody information; the type(s) of analyses performed; and, the results of the analyses. This information should be reported on a form similar to the form provided an appropriate form. The most recent proficiency program report should accompany the analytical data reports (as an attachment).

Confidence intervals for the analytical results should be reported as $X\pm2\hat{\sigma}$, with X being the measured value and $2\hat{\sigma}$ the standard deviation calculated as described above.

For CDU or B2MU results, which are combined with CRTU measurements for proper reporting, the 95% confidence limits are derived from the limits for CDU or B2MU, (p), and the limits for CRTU, (q), as follows:

$$\frac{X}{Y} \pm \left(\frac{1}{Y^2}\right) \left(Y^2 \times p^2 + X^2 \times q^2\right)^{\frac{1}{2}}$$

For these calculations, $X^{\pm}p$ is the measurement and confidence limits for CDU or B2MU, and $Y^{\pm}q$ is the measurement and confidence limit for CRTU.

Participating laboratories should notify responsible physicians as soon as they receive information indicating a change in their accreditation status with the CTQ or the CAP. These physicians should not be expected to wait until formal notice of a status change has been received from the CTQ or the CAP.

3.4 Instructions to Physicians

Physicians responsible for the medical monitoring of cadmium-exposed workers must collect the biological samples from workers; they then should select laboratories to perform the required analyses, and should interpret the analytic results.

3.4.1 Sample Collection and Holding Procedures

Blood Samples. The following procedures are recommended for the collection, shipment and storage of blood samples for CDB analysis to reduce analytical variablility; these recommendations were obtained primarily through personal communications with J.P. Weber of the CTQ (1991), and from reports by the Centers for Disease Control (CDC, 1986) and Stoeppler and Brandt (1980).

To the extent possible, blood samples should be collected from workers at the same time of day. Workers should shower or thoroughly wash their hands and arms before blood samples are drawn. The following materials are needed for blood sample collection: Alcohol wipes; sterile gauze sponges; band-aids; 20-gauge, 1.5-in. stainless steel needles (sterile); preprinted labels; tourniquets; vacutainer holders; 3-ml "metal free" vacutainer tubes (i.e., dark-blue caps), with EDTA as an anti-coagulant; and, styrofoam vacutainer shipping containers.

Whole blood samples are taken by venipuncture. Each blue-capped tube should be labeled or coded for the worker and company before the sample is drawn. (Blue-capped tubes are recommended instead of red-capped tubes because the latter may consist of red coloring pigment containing cadmium, which could contaminate the samples.) Immediately after sampling, the vacutainer tubes must be thoroughly mixed by inverting the tubes at least 10 times

manually or mechanically using a Vortex device (for 15 sec). Samples should be refrigerated immediately or stored on ice until they can be packed for shipment to the participating laboratory for analysis.

The CDC recommends that blood samples be shipped with a "cool pak" to keep the samples cold during shipment. However, the CTQ routinely ships and receives blood samples for cadmium analysis that have not been kept cool during shipment. The CTQ has found no deterioration of cadmium in biological fluids that were shipped via parcel post without a cooling agent, even though these deliveries often take 2 weeks to reach their destination.

Urine Samples. The following are recommended procedures for the collection, shipment and storage of urine for CDU and B2MU analyses, and were obtained primarily through personal communications with J.P. Weber of the CTQ (1991), and from reports by the CDC (1986) and Stoeppler and Brandt (1980).

Single "spot" samples are recommended. As B2M can degrade in the bladder, workers should first empty their bladder and then drink a large glass of water at the start of the visit. Urine samples then should be collected within 1 hour. Separate samples should be collected for CDU and B2MU using the following materials: Sterile urine collection cups (250 ml); small sealable plastic bags; preprinted labels; 15-ml polypropylene or polyethylene screw-cap tubes; lab gloves ("metal free"); and, preservatives (as indicated).

The sealed collection cup should be kept in the plastic bag until collection time. The workers should wash their hands with soap and water before receiving the collection cup. The collection cup should not be opened until just before voiding and the cup should be sealed immediately after filling. It is important that the inside of the container and cap are not touched by, or come into contact with, the body, clothing or other surfaces.

For CDU analyzes, the cup is swirled gently to resuspend any solids, and the 15-ml tube is filled with 10-12 ml urine. The CDC recommends the addition of 100 μ l concentrated HNO_3 as a preservative before sealing the tube and then freezing the sample. The CTQ recommends minimal handling and does not acidify their interlaboratory urine reference materials prior to shipment, nor do they freeze the sample for shipment. At the CTQ, if the urine sample has much sediment, the sample is acidified in the lab to free any cadmium in the precipitate.

For B2M, the urine sample should be collected directly into a polyethylene bottle previously washed with dilute nitric acid. The pH of the urine should be measured and adjusted to 8.0 with 0.1 N NaOH immediately

following collection. Samples should be frozen and stored at $^{-2}0$ °C until testing is performed. The B2M in the samples should be stable for 2 days when stored at 2-8 °C, and for at least 2 months at $^{-2}0$ °C. Repeated freezing and thawing should be avoided to prevent denaturing the B2M (Pharmacia 1990).

3.4.2 Recommendations for Evaluating Laboratories

Using standard error data and the results of proficiency testing obtained from CTQ, responsible physicians can make an informed choice of which laboratory to select to analyze biological samples. In general, laboratories with small standard errors and little disparity between target and measured values tend to make precise and accurate sample determinations. Estimates of precision provided to the physicians with each set of monitoring results can be compared to previously-reported proficiency and precision estimates. The latest precision estimates should be at least as small as the standard error reported previously by the laboratory. Moreover, there should be no indication that precision is deteriorating (i.e., increasing values for the precision estimates). If precision is deteriorating, physicians may decide to use another laboratory for these analyses. QA/QC information provided by the participating laboratories to physicians can, therefore, assist physicians in evaluating laboratory performance.

3.4.3 Use and Interpretation of Results

When the responsible physician has received the CDB, CDU and/or B2MU results, these results must be compared to the action levels discussed in the final rule for cadmium. The comparison of the sample results to action levels is straightforward. The measured value reported from the laboratory can be compared directly to the action levels; if the reported value exceeds an action level, the required actions must be initiated.

4.0 Background

Cadmium is a naturally-occurring environmental contaminant to which humans are continually exposed in food, water, and air. The average daily intake of cadmium by the U.S. population is estimated to be $10\text{-}20~\mu\text{g/}$ day. Most of this intake is via ingestion, for which absorption is estimated at 4-7% (Kowal et al. 1979). An additional nonoccupational source of cadmium is smoking tobacco; smoking a pack of cigarettes a day adds an additional $2\text{-}4~\mu\text{g}$ cadmium to the daily intake, assuming absorption via inhalation of 25-35% (Nordberg and Nordberg 1988; Friberg and Elinder 1988; Travis and Haddock 1980).

Exposure to cadmium fumes and dusts in an occupational setting where air concentra-

tions are 20–50 $\mu g/m^3$ results in an additional daily intake of several hundred micrograms (Friberg and Elinder 1988, p. 563). In such a setting, occupational exposure to cadmium occurs primarily via inhalation, although additional exposure may occur through the ingestion of material via contaminated hands if workers eat or smoke without first washing. Some of the particles that are inhaled initially may be ingested when the material is deposited in the upper respiratory tract, where it may be cleared by mucociliary transport and subsequently swallowed.

Cadmium introduced into the body through inhalation or ingestion is transported by the albumin fraction of the blood plasma to the liver, where it accumulates and is stored principally as a bound form complexed with the protein metallothionein. Metallothionein-bound cadmium is the main form of cadmium subsequently transported to the kidney; it is these 2 organs, the liver and kidney, in which the majority of the cadmium body burden accumulates. As much as one half of the total body burden of cadmium may be found in the kidneys (Nordberg and Nordberg 1988).

Once cadmium has entered the body, elimination is slow; about 0.02% of the body burden is excreted per day via urinary/fecal elimination. The whole-body half-life of cadmium is 10-35 years, decreasing slightly with increasing age (Travis and Haddock 1980).

The continual accumulation of cadmium is the basis for its chronic noncarcinogenic toxicity. This accumulation makes the kidney the target organ in which cadmium toxicity usually is first observed (Piscator 1964). Renal damage may occur when cadmium levels in the kidney cortex approach 200 µg/g wet tissue-weight (Travis and Haddock 1980).

The kinetics and internal distribution of cadmium in the body are complex, and depend on whether occupational exposure to cadmium is ongoing or has terminated. In general, cadmium in blood is related principally to recent cadmium exposure, while cadmium in urine reflects cumulative exposure (i.e., total body burden) (Lauwerys et al. 1976; Friberg and Elinder 1988).

4.1 Health Effects

Studies of workers in a variety of industries indicate that chronic exposure to cadmium may be linked to several adverse health effects including kidney dysfunction, reduced pulmonary function, chronic lung disease and cancer (Federal Register 1990). The primary sites for cadmium-associated cancer appear to be the lung and the prostate.

Cancer. Evidence for an association between cancer and cadmium exposure comes from both epidemiological studies and animal experiments. Pott (1965) found a statistically significant elevation in the incidence

of prostate cancer among a cohort of cadmium workers. Other epidemiology studies also report an elevated incidence of prostate cancer; however, the increases observed in these other studies were not statistically significant (Meridian Research, Inc. 1989).

One study (Thun et al. 1985) contains sufficiently quantitative estimates of cadmium exposure to allow evaluation of dose-response relationships between cadmium exposure and lung cancer. A statistically significant excess of lung cancer attributed to cadmium exposure was found in this study, even after accounting for confounding variables such as coexposure to arsenic and smoking habits (Meridian Research, Inc. 1989).

Evidence for quantifying a link between lung cancer and cadmium exposure comes from a single study (Takenaka et al. 1983). In this study, dose-response relationships developed from animal data were extrapolated to humans using a variety of models. OSHA chose the multistage risk model for estimating the risk of cancer for humans using these animal data. Animal injection studies also suggest an association between cadmium exposure and cancer, particularly observations of an increased incidence of tumors at sites remote from the point of injection. The International Agency for Research on Cancer (IARC) (Supplement 7, 1987) indicates that this, and related, evidence is sufficient to classify cadmium as an animal carcinogen. However, the results of these injection studies cannot be used to quantify risks attendant to human occupational exposures due to differences in routes of exposure (Meridian Research, Inc. 1989).

Based on the above-cited studies, the U.S. Environmental Protection Agency (EPA) classifies cadmium as "BI," a probable human carcinogen (USEPA 1985). IARC in 1987 recommended that cadmium be listed as a probable human carcinogen.

Kidney Dysfunction. The most prevalent nonmalignant effect observed among workers chronically exposed to cadmium is kidney dysfunction. Initially, such dysfunction is manifested by proteinuria (Meridian Research, Inc. 1989; Roth Associates, Inc. 1989). Proteinuria associated with cadmium exposure is most commonly characterized by excretion of low-molecular weight proteins (15,000-40,000 MW), accompanied by loss of electrolytes, uric acid, calcium, amino acids, and phosphate. Proteins commonly excreted include β-2-microglobulin (B2M), retinolbinding protein (RBP), immunoglobulin light chains, and lysozyme. Excretion of low molecular weight proteins is characteristic of damage to the proximal tubules of the kidney (Iwao et al. 1980).

Éxposure to cadmium also may lead to urinary excretion of high-molecular weight proteins such as albumin, immunoglobulin G, and glycoproteins (Meridian Research, Inc. 1989; Roth Associates, Inc. 1989). Excretion of

high-molecular weight proteins is indicative of damage to the glomeruli of the kidney. Bernard et al. (1979) suggest that cadmium-associated damage to the glomeruli and damage to the proximal tubules of the kidney develop independently of each other, but may occur in the same individual.

Several studies indicate that the onset of low-molecular weight proteinuria is a sign of irreversible kidney damage (Friberg et al. 1974; Roels et al. 1982; Piscator 1984; Elinder et al. 1985; Smith et al. 1986). For many workers, once sufficiently elevated levels of B2M are observed in association with cadmium exposure, such levels do not appear to return to normal even when cadmium exposure is eliminated by removal of the worker from the cadmium-contaminated work environment (Friberg, exhibit 29, 1990).

Some studies indicate that cadmium-induced proteinuria may be progressive; levels of B2MU increase even after cadmium exposure has ceased (Elinder et al. 1985). Other researchers have reached similar conclusions (Frieburg testimony, OSHA docket exhibit 29, Elinder testimony, OSHA docket exhibit 55, and OSHA docket exhibits 8–86B). Such observations are not universal, however (Smith et al. 1986; Tsuchiya 1976). Studies in which proteinuria has not been observed, however, may have initiated the reassessment too early (Meridian Research, Inc.1989; Roth Associates, Inc. 1989; Roels 1989).

A quantitative assessment of the risks of developing kidney dysfunction as a result of cadmium exposure was performed using the data from Ellis et al. (1984) and Falck et al. (1983). Meridian Research, Inc. (1989) and Roth Associates, Inc. (1989) employed several mathematical models to evaluate the data from the 2 studies, and the results indicate that cumulative cadmium exposure levels between 5 and 100 µg-years/m³ correspond with a one-in-a-thousand probability of developing kidney dysfunction.

When cadmium exposure continues past the onset of early kidney damage (maniproteinuria), as nephrotoxicity may occur (Meridian Research, Inc. 1989; Roth Associates, Inc. 1989). Uremia, which is the loss of the glomerulus' ability to adequately filter blood, may result. This condition leads to severe disturbance of electrolyte concentrations, which may result in various clinical complications including atherosclerosis, hypertension, pericarditis, anemia, hemorrhagic tendencies, deficient cellular immunity, bone changes, and other problems. Progression of the disease may require dialysis or a kidney transplant.

Studies in which animals are chronically exposed to cadmium confirm the renal effects observed in humans (Friberg et al. 1986). Animal studies also confirm cadmium-related problems with calcium metabolism and associated skeletal effects, which also

have been observed among humans. Other effects commonly reported in chronic animal studies include anemia, changes in liver morphology, immunosuppression and hypertension. Some of these effects may be associated with cofactors; hypertension, for example, appears to be associated with diet, as well as with cadmium exposure. Animals injected with cadmium also have shown testicular necrosis.

4.2 Objectives for Medical Monitoring

In keeping with the observation that renal disease tends to be the earliest clinical manifestation of cadmium toxicity, the final cadmium standard mandates that eligible workers must be medically monitored to prevent this condition (as well as cadmimum-induced cancer). The objectives of medical-monitoring, therefore, are to: Identify workers at significant risk of adverse health effects from excess, chronic exposure to cadmium; prevent future cases of cadmium-induced disease; detect and minimize existing cadmium-induced disease; and, identify workers most in need of medical intervention.

The overall goal of the medical monitoring program is to protect workers who may be exposed continuously to cadmium over a 45-year occupational lifespan. Consistent with this goal, the medical monitoring program should assure that:

- 1. Current exposure levels remain sufficiently low to prevent the accumulation of cadmium body burdens sufficient to cause disease in the future by monitoring CDB as an indicator of recent cadmium exposure;
- 2. Cumulative body burdens, especially among workers with undefined historical exposures, remain below levels potentially capable of leading to damage and disease by assessing CDU as an indicator of cumulative exposure to cadmium; and,
- 3. Health effects are not occurring among exposed workers by determining B2MU as an early indicator of the onset of cadmium-induced kidney disease.

4.3 Indicators of Cadmium Exposure and Disease

Cadmium is present in whole blood bound to albumin, in erythrocytes, and as a metallothionein-cadmium complex. The metallothionein-cadmium complex that represents the primary transport mechanism for cadmium delivery to the kidney. CDB concentrations in the general, nonexposed population average 1 μg Cd/l whole blood, with smokers exhibiting higher levels (see Section 5.1.6). Data presented in Section 5.1.6 shows that 95% of the general population not occupationally exposed to cadmium have CDB levels less than 5 μg Cd/l.

If total body burdens of cadmium remain low, CDB concentrations indicate recent exposure (i.e., daily intake). This conclusion is based on data showing that cigarette smokers exhibit CDB concentrations of 2-7 µg/l depending on the number of cigarettes smoked per day (Nordberg and Nordberg 1988), while CDB levels for those who quit smoking return to general population values (approxi-1 μg/l) mately within several (Lauwerys et al. 1976). Based on these observations, Lauwerys et al. (1976) concluded that CDB has a biological half-life of a few weeks to less than 3 months. As indicated in Section 3.1.6, the upper 95th percentile for CDB levels observed among those who are not occupationally exposed to cadmium is 5 μg/l, which suggests that the absolute upper limit to the range reported for smokers by Nordberg and Nordberg may have been affected by an extreme value (i.e., beyond 2σ above the mean).

Among occupationally-exposed workers, the occupational history of exposure to cadmium must be evaluated to interpret CDB levels. New workers, or workers with low exposures to cadmium, exhibit CDB levels that are representative of recent exposures, similar to the general population. However, for workers with a history of chronic exposure to cadmium, who have accumulated significant stores of cadmium in the kidneys/liver, part of the CDB concentrations appear to indicate body burden. If such workers are removed from cadmium exposure, their CDB levels remain elevated, possibly for years, reflecting prior long-term accumulation of cadmium in body tissues. This condition tends to occur, however, only beyond some threshold exposure value, and possibly indicates the capacity of body tissues to accumulate cadmium which cannot be excreted readily (Friberg and Elinder 1988; Nordberg and Nordberg 1988).

CDU is widely used as an indicator of cadmium body burdens (Nordberg and Nordberg 1988). CDU is the major route of elimination and, when CDU is measured, it is commonly expressed either as µg Cd/l urine (unadjusted), µg Cd/l urine (adjusted for specific gravity), or µg Cd/g CRTU (see Section 5.2.1). The metabolic model for CDU is less complicated than CDB, since CDU is dependentin large part on the body (i.e., kidney) burden of cadmium. However, a small proportion of CDU still be attributed to recent cadmium exposure, particularly if exposure to high airborne concentrations of cadmium occurred. Note that CDU is subject to larger interindividual and day-to-day variations than CDB, so repeated measurements are recommended for CDU evaluations.

CDU is bound principally to metallothionein, regardless of whether the cadmium originates from metallothionein in plasma or from the cadmium pool accumulated in the renal tubules. Therefore, measurement of metallothionein in urine may provide information similar to CDU, while avoiding the contamination problems that

may occur during collection and handling urine for cadmium analysis (Nordberg and Nordberg 1988). However, a commercial method for the determination of metallothionein at the sensitivity levels required under the final cadmium rule is not currently available; therefore, analysis of CDU is recommended.

Among the general population not occupationally exposed to cadmium, CDU levels average less than 1 µg/l (see Section 5.2.7). Normalized for creatinine (CRTU), the average CDU concentration of the general population is less than 1 µg/g CRTU. As cadmium accumulates over the lifespan, CDU increases with age. Also, cigarette smokers may eventually accumulate twice the cadmium body burden of nonsmokers, CDU is slightly higher in smokers than in nonsmokers, even several years after smoking cessation (Nordberg and Nordberg 1988). Despite variations due to age and smoking habits, 95% of those not occupationally exposed to cadmium exhibit levels of CDU less than 3 µg/g CRTU (based on the data presented in Section 5.2.7).

About 0.02% of the cadmium body burden is excreted daily in urine. When the critical cadmium concentration (about 200 ppm) in the kidney is reached, or if there is sufficient cadmium-induced kidney dysfunction, dramatic increases in CDU are observed (Nordberg and Nordberg 1988). Above 200 ppm, therefore, CDU concentrations cease to be an indicator of cadmium body burden, and are instead an index of kidney failure.

Proteinuria is an index of kidney dysfunction, and is defined by OSHA to be a material impairment. Several small proteins may be monitored as markers for proteinuria, below levels indicative of proteinuria, these small proteins may be early indicators of increased risk of cadmium-induced renal tubular disease. Analytes useful for monitoring cadmium-induced renal tubular damage include:

- 1. β -2-Microglobulin (B2M), currently the most widely used assay for detecting kidney dysfunction, is the best characterized analyte available (Iwao et al. 1980; Chia et al. 1989):
- 2. Retinol Binding Protein (RBP) is more stable than B2M in acidic urine (i.e., B2M breakdown occurs if urinary pH is less than breakdown may result in false [i.e., low] B2M values [Bernard and Lauwerys, 1990]);
- 3. N-Acetyl-B-Glucosaminidase (NAG) is the analyte of an assay that is simple, inexpensive, reliable, and correlates with cadmium levels under 10 μ g/g CRTU, but the assay is less sensitive than RBP or B2M (Kawada et al. 1989);
- 4. Metallothionein (MT) correlates with cadmium and B2M levels, and may be a better predictor of cadmium exposure than CDU and B2M (Kawada et al. 1989);

- 5. Tamm-Horsfall Glycoprotein (THG) increases slightly with elevated cadmium levels, but this elevation is small compared to increases in urinary albumin, RBP, or B2M (Bernard and Lauwerys 1990);
- 6. Albumin (ALB), determined by the biuret method, is not sufficiently sensitive to serve as an early indicator of the onset of renal disease (Piscator 1962);
- 7. Albumin (ALB), determined by the Amido Black method, is sensitive and reproducible, but involves a time-consuming procedure (Piscator 1962);
- 8. Glycosaminoglycan (GAG) increases among cadmium workers, but the significance of this effect is unknown because no relationship has been found between elevated GAG and other indices of tubular damage (Bernard and Lauwerys 1990);
- 9. Trehalase seems to increase earlier than B2M during cadmium exposure, but the procedure for analysis is complicated and unreliable (Iwata et al. 1988); and,
- 10. Kallikrein is observed at lower concentrations among cadmium-exposed workers than among normal controls (Roels et al. 1990)

Of the above analytes, B2M appears to be the most widely used and best characterized analyte to evaluate the presence/absence, as well as the extent of, cadmium-induced renal tubular damage (Kawada, Koyama, and Suzuki 1989; Shaikh and Smith 1984; Nogawa 1984). However, it is important that samples be collected and handled so as to minimize B2M degradation under acidic urine conditions.

The threshold value of B2MU commonly used to indicate the presence of kidney damage 300 μg/g CRTU (Kjellstrom et al. 1977a; Buchet et al. 1980; and Kowal and Zirkes 1983). This value represents the upper 95th or 97.5th percentile level of urinary excretion observed among those without tubular dysfunction (Elinder, exbt L-140-45, OSHA docket H057A). In agreement with these conclusions, the data presented in Section 5.3.7 of this protocol generally indicate that the level of 300 µg/g CRTU appears to define the boundary for kidney dysfunction. It is not clear, however, that this level represents the upper 95th percentile of values observed among those who fail to demonstrate proteinuria effects.

Although elevated B2MU levels appear to be a fairly specific indicator of disease associated with cadmium exposure, other conditions that may lead to elevated B2MU levels include high fevers from influenza, extensive physical exercise, renal disease unrelated to cadmium exposure, lymphomas, and AIDS (Iwao et al. 1980; Schardun and van Epps 1987). Elevated B2M levels observed in association with high fevers from influenza or from extensive physical exercise are transient, and will return to normal levels once

the fever has abated or metabolic rates return to baseline values following exercise. The other conditions linked to elevated B2M levels can be diagnosed as part of a properly-designed medical examination. Consequently, monitoring B2M, when accompanied by regular medical examinations and CDB and CDU determinations (as indicators of present and past cadmium exposure), may serve as a specific, early indicator of cadmium-induced kidney damage.

4.4 Criteria for Medical Monitoring of Cadmium Workers

Medical monitoring mandated by the final cadmium rule includes a combination of regular medical examinations and periodic monitoring of 3 analytes: CDB, CDU and B2MU. As indicated above, CDB is monitored as an indicator of current cadmium exposure, while CDU serves as an indicator of the cadmium body burden; B2MU is assessed as an early marker of irreversible kidney damage and disease.

The final cadmium rule defines a series of action levels that have been developed for each of the 3 analytes to be monitored. These action levels serve to guide the responsible physician through a decision-making process. For each action level that is exceeded, a specific response is mandated. The sequence of action levels, and the attendant actions, are described in detail in the final cadmium rule.

Other criteria used in the medical decision-making process relate to tests performed during the medical examination (including a determination of the ability of a worker to wear a respirator). These criteria, however, are not affected by the results of the analyte determinations addressed in the above paragraphs and, consequently, will not be considered further in these guidelines.

4.5 Defining to Quality and Proficiency of the Analyte Determinations

As noted above in Sections 2 and 3, the quality of a measurement should be defined along with its value to properly interpret the results. Generally, it is necessary to know the accuracy and the precision of a measurement before it can be properly evaluated. The precision of the data from a specific laboratory indicates the extent to which the repeated measurements of the same sample vary within that laboratory. The accuracy of the data provides an indication of the extent to which these results deviate from average results determined from many laboratories performing the same measurement (i.e., in the absence of an independent determination of the true value of a measurement). Note that terms are defined operationally relative to the manner in which they will be used in this protocol. Formal definitions for the

terms in italics used in this section can be found in the list of definitions (Section 2).

Another data quality criterion required to properly evaluate measurement results is the limit of detection of that measurement. For measurements to be useful, the range of the measurement which is of interest for biological monitoring purposes must lie entirely above the limit of detection defined for that measurement.

The overall quality of a laboratory's results is termed the performance of that laboratory. The degree to which a laboratory satisfies a minimum performance level is referred to as the proficiency of the laboratory. A successful medical monitoring program, therefore, should include procedures developed for monitoring and recording laboratory performance; these procedures can be used to identify the most proficient laboratories.

5.0 Overview of Medical Monitoring Tests for CDB, CDU, B2MU and CRTU

To evaluate whether available methods for assessing CDB, CDU, B2MU and CRTU are adequate for determining the parameters defined by the proposed action levels, it is necessary to review procedures available for sample collection, preparation and analysis. A variety of techniques for these purposes have been used historically for the determination of cadmium in biological matrices (including CDB and CDU), and for the determination of specific proteins in biological matrices (including B2MU). However, only the most recent techniques are capable of satisfying the required accuracy, precision and sensitivity (i.e., limit of detection) for monitoring at the levels mandated in the final cadmium rule, while still facilitating automated analysis and rapid processing.

5.1 Measuring Cadmium in Blood (CDB)

Analysis of biological samples for cadmium requires strict analytical discipline regarding collection and handling of samples. In addition to occupational settings, where cadmium contamination would be apparent, cadmium is a ubiquitous environmental contaminant, and much care should be exercised to ensure that samples are not contaminated during collection, preparation or analysis. Many common chemical reagents are contaminated with cadmium at concentrations that will interfere with cadmium analysis: because of the widespread use of cadmium compounds as colored pigments in plastics and coatings, the analyst should continually monitor each manufacturer's chemical reagents and collection containers to prevent contamination of samples.

Guarding against cadmium contamination of biological samples is particularly important when analyzing blood samples because cadmium concentrations in blood samples from nonexposed populations are generally less than 2 $\mu g/l$ (2 ng/ml), while occupationally-exposed workers can be at medical risk to cadmium toxicity if blood concentrations exceed 5 $\mu g/l$ (ACGIH 1991 and 1992). This narrow margin between exposed and unexposed samples requires that exceptional care be used in performing analytic determinations for biological monitoring for occupational cadmium exposure.

Methods for quantifying cadmium in blood have improved over the last 40 years primarily because of improvements in analytical instrumentation. Also, due to improvements in analytical techniques, there is less need to perform extensive multi-step sample preparations prior to analysis. Complex sample preparation was previously required to enhance method sensitivity (for cadmium), and to reduce interference by other metals or components of the sample.

5.1.1 Analytical Techniques Used to Monitor Cadmium in Biological Matrices

TABLE 3—COMPARISON OF ANALYTICAL PROCEDURES/INSTRUMENTATION FOR DETERMINATION OF CADMIUM IN BIOLOGICAL SAMPLES

			I	
Analytical proce- dure	Limit of detec- tion [ng/(g or ml)]	Specified biologi- cal matrix	Reference	Comments
Flame Atomic Absorption Spectroscopy (FAAS).	≥1.0	Any matrix	Perkin-Elmer (1982).	Not sensitive enough for biomonitoring without extensive sample digestion, metal chelation and organic solvent extraction.
Graphite Furnace Atomic Absorp- tion Spectros- copy (GFAAS).	0.04	Urine	Pruszkowska et al. (1983).	Methods of choice for routine cadmium analysis.
	≥0.20	Blood	Stoeppler and Brandt (1980).	
Inductively-Cou- pled Argon-Plas- ma Atomic Emission Spec- troscopy (ICAP AES).	2.0	Any matrix	NIOSH (1984A)	Requires extensive sample preparation and concentration of metal with chelating resin. Advantage is simultaneous analyses for as many as 10 metals from 1 sample.
Neutron Activation Gamma Spec- troscopy (NA).	1.5	In vivo (liver)	Ellis et al. (1983)	Only available <i>in vivo</i> method for direct determination of cadmium body tissue burdens; expensive; absolute determination of cadmium in reference materials.
Isotope Dilution Mass Spectros- copy (IDMS).	<1.0	Any matrix	Michiels and DeBievre (1986).	Suitable for absolute determination of cad- mium in reference materials; expensive.
Differential Pulse Anodic Stripping Voltammetry (DPASV).	<1.0	Any matrix	Stoeppler and Brandt (1980).	Suitable for absolute determination of cad- mium in reference materials; efficient meth- od to check accuracy of analytical method.

A number of analytical techniques have been used for determining cadmium concentrations in biological materials. A summary of the characteristics of the most widely employed techniques is presented in Table 3. The technique most suitable for medical monitoring for cadmium is atomic absorption spectroscopy (AAS).

To obtain a measurement using AAS, a light source (i.e., hollow cathode or lectrode-free discharge lamp) containing the element of interest as the cathode, is energized and the lamp emits a spectrum that is unique for that element. This light source is focused through a sample cell, and a selected wavelength is monitored by a monochrometer and photodetector cell. Any ground state atoms in the sample that match those of the lamp element and are in the path of the emitted light may absorb some of the light and decrease the amount of light that reaches the

photodetector cell. The amount of light absorbed at each characteristic wavelength is proportional to the number of ground state atoms of the corresponding element that are in the pathway of the light between the source and detector.

To determine the amount of a specific metallic element in a sample using AAS, the sample is dissolved in a solvent and aspirated into a high-temperature flame as an aerosol. At high temperatures, the solvent is rapidly evaporated or decomposed and the solute is initially solidified; the majority of the sample elements then are transformed into an atomic vapor. Next, a light beam is focused above the flame and the amount of metal in the sample can be determined by measuring the degree of absorbance of the atoms of the target element released by the flame at a characteristic wavelength.

A more refined atomic absorption technique, flameless AAS, substitutes an electrothermal, graphite furnace for the flame. An aliquot (10–100 μ l) of the sample is pipetted into the cold furnace, which is then heated rapidly to generate an atomic vapor of the element.

AAS is a sensitive and specific method for the elemental analysis of metals; its main drawback is nonspecific background absorbtion and scattering of the light beam by particles of the sample as it decomposes at high temperatures; nonspecific absorbance reduces the sensitivity of the analytical method. The problem of nonspecific absorbance and scattering can be reduced by extensive sample pretreatment, such as ashing and/or acid digestion of the sample to reduce its organic content.

Current AAS instruments employ background correction devices to adjust electronically for background absorbtion and scattering. A common method to correct for background effects is to use a deuterium arc lamp as a second light source. A continuum light source, such as the deuterium lamp, emits a broad spectrum of wavelengths instead of specific wavelengths characteristic of a particular element, as with the hollow cathode tube. With this system, light from the primary source and the continuum source are passed alternately through the sample cell. The target element effectively absorbs light only from the primary source (which is much brighter than the continuum source at the characteristic wavelengths), while the background matrix absorbs and scatters light from both sources equally. Therefore, when the ratio of the two beams is measured electronically, the effect of nonspecific background absorption and scattering is eliminated. A less common, but more sophisticated, backgrond correction system is based on the Zeeman effect, which uses a magnetically-activated light polarizer to compensate electronically for nonspecific absorbtion and scattering.

Atomic emission spectroscopy with inductively-coupled argon plasma (AES-ICAP) is widely used to analyze for metals. With this instrument, the sample is aspirated into an extremely hot argon plasma flame, which excites the metal atoms; emission spectra specific for the sample element then are generated. The quanta of emitted light passing through a monochrometer are amplified by photomultiplier tubes and measured by a photodetector to determine the amount of metal in the sample. An advantage of AES-ICAP over AAS is that multi-elemental analyses of a sample can be performed by simultaneously measuring specific elemental emission energies. However, AES-ICAP lacks the sensitivity of AAS, exhibiting a limit of detection which is higher than the limit of detection for graphite-furnace AAS (Table 3).

Neutron activation (NA) analysis and isotope dilution mass spectrometry (IDMS) are 2 additional, but highly specialized, methods that have been used for cadmium determinations. These methods are expensive because they require elaborate and sophisticated instrumentation.

NA analysis has the distinct advantage over other analytical methods of being able to determine cadmium body burdens in specific organs (e.g., liver, kidney) in vivo (Ellis et al. 1983). Neutron bombardment of the target transforms cadmium-113 to cadmium-114, which promptly decays (<10⁻¹⁴ sec) to its ground state, emitting gamma rays that are measured using large gamma detectors; appropriate shielding and instrumentation are required when using this method.

IDMS analysis, a definitive but laborious method, is based on the change in the ratio of 2 isotopes of cadmium (cadmium 111 and 112) that occurs when a known amount of the element (with an artificially altered ratio of the same isotopes [i.e., a cadmium 111 "spike"] is added to a weighed aliquot of the sample (Michiels and De Bievre 1986).

5.1.2 Methods Developed for CDB Determinations

A variety of methods have been used for preparing and analyzing CDB samples; most of these methods rely on one of the analytical techniques described above. Among the earliest reports, Princi (1947) and Smith et al. (1955) employed a colorimetric procedure to analyze for CDB and CDU. Samples were dried and digested through several cycles with concentrated mineral acids (HNO $_3$ and $\rm H_2$ SO $_4$) and hydrogen peroxide (H $_2$ O $_2$). The digest was neutralized, and the cadmium was complexed with diphenylthiocarbazone and extracted with chloroform. The dithizonecadmium complex then was quantified using a spectrometer.

Colorimetric procedures for cadmium analyses were replaced by methods based on atomic absorption spectroscopy (AAS) in the early 1960s, but many of the complex sample preparation procedures were retained. Kjellstrom (1979) reports that in Japanese, American and Swedish laboratories during the early 1970s, blood samples were wet ashed with mineral acids or ashed at high temperature and wetted with nitric acid. The cadmium in the digest was complexed with metal chelators including diethyl dithiocarbamate (DDTC), ammonium pyrrolidine dithiocarbamate (APDC) diphenylthiocarbazone (dithizone) in ammonia-citrate buffer and extracted with methyl isobutyl ketone (MIBK). The resulting solution then was analyzed by flame AAS or graphite-furnace AAS forcadmium determinations using deuterium-lamp background correction.

In the late 1970s, researchers began developing simpler preparation procedures. Roels

et al. (1978) and Roberts and Clark (1986) developed simplified digestion procedures. Using the Roberts and Clark method, a 0.5 ml aliquot of blood is collected and transferred to a digestion tube containing 1 ml concentrated HNO3. The blood is then digested at 110 °C for 4 hours. The sample is reduced in volume by continued heating, and 0.5 ml 30% $\rm H_2$ $\rm O_2$ is added as the sample dries. The residue is dissolved in 5 ml dilute (1%) HNO3, and 20 μl of sample is then analyzed by graphite-furnace AAS with deuterium-background correction.

The current trend in the preparation of blood samples is to dilute the sample and add matrix modifiers to reduce background interference, rather than digesting the sample to reduce organic content. The method of Stoeppler and Brandt (1980), and the abbreviated procedure published in the American Public Health Association's (APHA) Methods for Biological Monitoring (1988), are straightforward and are nearly identical. For the APHA method, a small aliquot (50-300 μ l) of whole blood that has been stabilized with ethylenediaminetetraacetate (EDTA) added to 1.0 ml 1MHNO3, vigorously shaken and centrifuged. Aliquots (10-25 µ l) of the supernatant then are then analyzed by graphite-furnace AAS with appropriate background correction.

Using the method of Stoeppler and Brandt (1980), aliquots (50–200 μ 1) of whole blood that have been stabilized with EDTA are pipetted into clean polystyrene tubes and mixed with 150-600 μ l of 1 M HNO3. After vigorous shaking, the solution is centrifuged and a 10–25 μ l aliquot of the supernatant then is analyzed by graphite-furnace AAS with appropriate background correction.

Claeys-Thoreau (1982) and DeBenzo et al. (1990) diluted blood samples at a ratio of 1:10 with a matrix modifier (0.2% Triton X-100, a wetting agent) for direct determinations of CDB. DeBenzo et al. also demonstrated that aqueous standards of cadmium, instead of spiked, whole-blood samples, could be used to establish calibration curves if standards and samples are treated with additional small volumes of matrix modifiers (i.e., 1% HNO₃, 0.2% ammonium hydrogenphosphate and 1 mg/ml magnesium salts).

These direct dilution procedures for CDB analysis are simple and rapid. Laboratories can process more than 100 samples a day using a dedicated graphite-furnace AAS, an auto-sampler, and either a Zeeman- or a deuterium-background correction system. Several authors emphasize using optimum settings for graphite-furnace temperatures during the drying, charring, and atomization processes associated with the flameless AAS method, and the need to run frequent QC samples when performing automated analysis.

5.1.3 Sample Collection and Handling

Sample collection procedures are addressed primarily to identify ways to minimize the degree of variability that may be introduced by sample collection during medical monitoring. It is unclear at this point the extent to which collection procedures contribute to variability among ĈDB samples. Sources of variation that may result from sampling procedures include time-of-day effects and introduction of external contamination during the collection process. To minimize these sources, strict adherence to a sample collection protocol is recommended. Such a protocol must include provisions for thorough cleaning of the site from which blood will be extracted; also, every effort should be made to collect samples near the same time of day. It is also important to recognize that under the recent OSHA blood-borne pathogens standard (29 CFR 1910.1030), blood samples and certain body fluids must be handled and treated as if they are infectious.

5.1.4 Best Achievable Performance

The best achievable performance using a particular method for CDB determinations is assumed to be equivalent to the performance reported by research laboratories in which the method was developed.

For their method, Roberts and Clark (1986) demonstrated a limit of detection of 0.4 μg Cd/l in whole blood, with a linear response curve from 0.4 to 16.0 μg Cd/l. They report a coefficient of variation (CV) of 6.7% at 8.0 μg /l

The APHA (1988) reports a range of 1.0--25 µg/l, with a CV of 7.3% (concentration not stated). Insufficient documentation was available to critique this method.

Stoeppler and Brandt (1980) achieved a detection limit of $0.2~\mu g$ Cd/l whole blood, with a linear range of 0.4– $12.0~\mu g$ Cd/l, and a CV of 15–30%, for samples at <1.0 μg /l. Improved precision (CV of 3.8%) was reported for CDB concentrations at $9.3~\mu g$ /l.

5.1.5 General Method Performance

For any particular method, the performance expected from commercial laboratories may be somewhat lower than that reported by the research laboratory in which the method was developed. With participation in appropriate proficiency programs and use of a proper in-house QA/QC program incorporating provisions for regular corrective actions, the performance of commercial laboratories is expected to approach that reported by research laboratories. Also, the results reported for existing proficiency programs serve as a gauge of the likely level of performance that currently can be expected from commercial laboratories offering these analyses.

Weber (1988) reports on the results of the proficiency program run by the Centre de

Toxicologie du Quebec (CTQ). As indicated previously, participants in that program receive 18 blood samples per year having cadmium concentrations ranging from 0.2–20 μ g/l. Currently, 76 laboratories are participating in this program. The program is established for several analytes in addition to cadmium, and not all of these laboratories participate in the cadmium proficiency-testing program.

in the cadmium proficiency-testing program. Under the CTQ program, cadmium results from individual laboratories are compared against the consensus mean derived for each sample. Results indicate that after receiving 60 samples (i.e., after participation for approximately three years), 60% of the laboratories in the program are able to report results that fall within $\pm 1~\mu g/l$ or 15% of the mean, whichever is greater. (For this procedure, the 15% criterion was applied to concentrations exceeding 7 $\mu g/l$.) On any single sample of the last 20 samples, the percentage of laboratories falling within the specified range is between 55 and 80%.

The CTQ also evaluates the performance of participating laboratories against a less severe standard: ±2 µg/l or 15% of the mean, whichever is greater (Weber 1988); 90% of participating laboratories are able to satisfy this standard after approximately 3 years in the program. (The 15% criterion is used for concentrations in excess of 13 µg/l.) On any single sample of the last 15 samples, the percentage of laboratories falling within the specified range is between 80 and 95% (except for a single test for which only 60% of the laboratories achieved the desired performance).

Based on the data presented in Weber (1988), the CV for analysis of CDB is nearly constant at 20% for cadmium concentrations exceeding 5 μ g/l, and increases for cadmium concentrations below 5 μ g/l. At 2 μ g/l, the reported CV rises to approximately 40%. At 1 μ g/l, the reported CV is approximately 60%.

Participating laboratories also tend to overestimate concentrations for samples exhibiting concentrations less than 2 μ g/l (see Figure 11 of Weber 1988). This problem is due in part to the proficiency evaluation criterion that allows reporting a minimum ± 2.0 μ g/l for evaluated CDB samples. There is currently little economic or regulatory incentive for laboratories participating in the CTQ program to achieve greater accuracy for CDB samples containing cadmium at concentrations less than 2.0 μ g/l, even if the laboratory has the experience and competency to distinguish among lower concentrations in the samples obtained from the CTQ.

The collective experience of international agencies and investigators demonstrate the need for a vigorous QC program to ensure that CDB values reported by participating laboratories are indeed reasonably accurate. As Friberg (1988) stated:

"Information about the quality of published data has often been lacking. This is of con-

cern as assessment of metals in trace concentrations in biological media are fraught with difficulties from the collection, handling, and storage of samples to the chemical analyses. This has been proven over and over again from the results of interlaboratory testing and quality control exercises. Large variations in results were reported even from 'experienced' laboratories.'

The UNEP/WHO global study of cadmium biological monitoring set a limit for CDB accuracy using the maximum allowable deviation method at Y=X±(0.1X+1) for a targeted concentration of 10 µg Cd/l (Friberg and Vahter 1983). The performance of participating laboratories over a concentration range of 1.5-12 µg/l was reported by Lind et al. (1987). Of the 3 QC runs conducted during 1982 and 1983, 1 or 2 of the 6 laboratories failed each run. For the years 1983 and 1985, between zero and 2 laboratories failed each of the consecutive QC runs.

In another study (Vahter and Friberg 1988), QC samples consisting of both external (unknown) and internal (stated) concentrations were distributed to laboratories participating in the epidemiology research. In this study, the maximum acceptable deviation between the regression analysis of reported results and reference values was set at $Y=X\pm(0.05X+0.2)$ for a concentration range of 0.3–5.0 μ g Cd/l. It is reported that only 2 of 5 laboratories had acceptable data after the first QC set, and only 1 of 5 laboratories had acceptable data after the second QC set. By the fourth QC set, however, all 5 laboratories were judged proficient.

The need for high quality CDB monitoring is apparent when the toxicological and biological characteristics of this metal are considered; an increase in CDB from 2 to 4 $\mu g/l$ could cause a doubling of the cadmium accumulation in the kidney, a critical target tissue for selective cadmium accumulation (Nordberg and Nordberg 1988).

Historically, the CDC's internal QC program for CDB cadmium monitoring program has found achievable accuracy to be ±10% of the true value at CDB concentrations ≥5.0 µg/ l (Paschal 1990). Data on the performance of laboratories participating in this program currently are not available.

5.1.6 Observed CDB Concentrations

As stated in Section 4.3, CDB concentrations are representative of ongoing levels of exposure to cadmium. Among those who have been exposed chronically to cadmium for extended periods, however, CDB may contain a component attributable to the general cadmium body burden.

5.1.6.1 CDB Concentrations Among Unexposed Samples

Numerous studies have been conducted examining CDB concentrations in the general

Occupational Safety and Health Admin., Labor

§ 1910.1027

population, and in control groups used for comparison with cadmium-exposed workers. A number of reports have been published that present erroneously high values of CDB (Nordberg and Nordberg 1988). This problem was due to contamination of samples during sampling and analysis, and to errors in analysis. Early AAS methods were not sufficiently sensitive to accurately estimate CDB concentrations.

Table 4 presents results of recent studies reporting CDB levels for the general U.S. population not exposed occupationally to cadmium. Other surveys of tissue cadmium using U.S. samples and conducted as part of a cooperative effort among Japan, Sweden and the U.S., did not collect CDB data because standard analytical methodologies were unavailable, and because of analytic problems (Kjellstrom 1979; SWRI 1978).

TABLE 4—BLOOD CADMIUM CONCENTRATIONS OF U.S. POPULATION NOT OCCUPATIONALLY EXPOSED TO CADMIUM^a

Reference	Kowal et al. (1979).		Ellis et al. (1983).	Frieberg and Vahter (1983).				Thun et al. (1989).	Mueller et al. (1989).
Upper 95th percentile of distribution ^f	2.4	1.8	E (5.8)	1.8	4.4	4.1	3.1	3.9	g (5.6)
Lower 95th percentile of distribution [£]	0.4	0.4	(0) s	0.2	0.3	0.2	0.2	0.4	g (0)
Geometric mean (± GSD) °	0.98±1.71	0.85±1.59		0.6±1/87	1.2±2.13	0.5±1.85	0.8±2.22	1.2±2.0	
Absolute range or (95% CI) d	0.35-3.3	0.21–3.3	(0.5–5.0)	-					(0.5-7.3)
Arithmetic mean (± S.D.) °	1.13	0.95	2.0±2.1						2.1±2.1
Smoking habits ^b	NS,S S			SN	S	NS	S	S,NS	(5)
Age	4 to 694 to 69	4 to 69	Adults	Adults	Adults	Adults	Adults	Adults	Adults
Sex	∑ և	M/F	Σ	Σ	Σ	ш	ш	Σ	Σ
No. in study (n)	88			24	20	64	39	32	35
Study No.									5

a Concentrations reported in μg Cd/l blood unless otherwise stated.
b NS—rever smoked; S—current cigarette smoker.
c S.D—Arithmetic Standard Deviation.
d C.I.—Confidence interval.
f SSD—Geometinc Standard Deviation.
f SSD—Geometinc Standard Deviation.
f Sased on an assumed lognormal distribution.
g Based on an assumed normal distribution.

Arithmetic and/or geometric means and standard deviations are provided in Table 4 for measurements among the populations defined in each study listed. The range of reported measurements and/or the 95% upper and lower confidence intervals for the means are presented when this information was reported in a study. For studies reporting either an arithmetic or geometric standard deviation along with a mean, the lower and upper 95th percentile for the distribution also were derived and reported in the table.

The data provided in table 4 from Kowal et al. (1979) are from studies conducted between 1974 and 1976 evaluating CDB levels for the general population in Chicago, and are considered to be representative of the U.S. population. These studies indicate that the average CDB concentration among those not occupationally exposed to cadmium is approximately 1 µg/l.

In several other studies presented in Table 4, measurements are reported separately for males and females, and for smokers and nonsmokers. The data in this table indicate that similar CDB levels are observed among males and females in the general population, but that smokers tend to exhibit higher CDB levels than nonsmokers. Based on the Kowal et al. (1979) study, smokers not occupationally exposed to cadmium exhibit an average CDB level of 1.4 µg/l.

In general, nonsmokers tend to exhibit levels ranging to 2 µg/l, while levels observed among smokers range to 5 µg/l. Based on the data presented in Table 4, 95% of those not occupationally exposed to cadmium exhibit CDB levels less than 5 µg/l.

5.1.6.2 CDB concentrations among exposed workers

Table 5 is a summary of results from studies reporting CDB levels among workers exposed to cadmium in the work place. As in Table 4, arithmetic and/or geometric means and standard deviations are provided if reported in the listed studies. The absolute range, or the 95% confidence interval around the mean, of the data in each study are provided when reported. In addition, the lower and upper 95th percentile of the distribution are presented for each study i which a mean and corresponding standard deviation were reported. Table 5 also provides estimates of the duration, and level, of exposure to cadmium in the work place if these data were reported in the listed studies. The data presented in table 5 suggest that CDB levels are dose related. Sukuri et al. (1983) show that higher CDB levels are observed among workers experiencing higher work place exposure. This trend appears to be true of the studies listed in the table.

CDB levels reported in table 5 are higher among those showing signs of cadmium-related kidney damage than those showing no such damage. Lauwerys et al. (1976) report CDB levels among workers with kidney lesions that generally are above the levels reported for workers without kidney lesions. Ellis et al. (1983) report a similar observation comparing workers with and without renal dysfunction, although they found more overlap between the 2 groups than Lauwerys et al

TABLE 5—BLOOD CADMIUM IN WORKERS EXPOSED TO CADMIUM IN THE WORKPLACE

	Reference	Lauwerys et al. 1976.	Adamsson et al. (1979).	Sukuri et al. 1982.	Roels et al. 1982.	Ellis et al. 1983.		Mason et al. 1988. Thun et al. 1989.	Mueller et al. 1989.
ı blood a	Upper 95th percentile of range () f	(25)		(34)	(9.1)	(46)	(25)		(19)
Concentrations of Cadmium in blood a	Lower 95th percentile of range ° () f	(18)	,	(7.3)	(5.1)	(34)	(5.4)	7.5	(1.3)
Soncentrations	Geometric mean (GSD) ^d							8.8±1.1 7.9±2.0	
	Absolute range or (95% C.I.) °		7.3-67.2	4.9–10.5		11–179	7-31		2.2–18.8
	Arithmetic mean (± S.D.) ^b	21.4±1.9 38.8±3.8	22.7	0.7	7.1±1.1	39.9±3.7 14.1±5.6	15±5.7 24±8.5		10.2±5.3
, and the second	mean con- centration of cadmium in air (μg/m ³)	069	10.1	7.0 [1,000–5 vrs	40–5 yrs]				
	Employment in years (mean)	3–40	(5)	(9)	(7.3)	(27.2) 8(4.2)	1-34	Up to 39 (19.0)	
	Number in study	96	7	8 /	. 0 0		33	75 45	40
	Work environment (worker population monitored)	Ni-Cd battery plant and Cd production plant: (Workers without kidney lesions) (Workers with kidney lesions)	Ni-Cd battery plant: (Smokers)	(Nonsmokers)	(Low exposure group) Retrospective study of workers with repail problems:	(Before removal) (After removal) Cadmium production plant:	(Workers without renal dysfunction)	Cd-Cu alloy plantCadmium recovery operation—Current (19) and former (26) workers.	Cadmium recovery operation
	Study number		2	3	4	5		6 7	

a Concentrations reported in μg Cd/l blood unless otherwise stated. b S.D.—Standard Deviation. c C.I.—Confidence Interval. d GSD—Geometric Standard Deviation. e Based on an assumed lognomal distribution. f Based on an assumed normal distribution. g Years following removal.

The data in table 5 also indicate that CDB levels are higher among those experiencing current occupational exposure than those who have been removed from such exposure. Roels et al. (1982) indicate that CDB levels observed among workers experiencing ongoing exposure in the work place are almost entirely above levels observed among workers removed from such exposure. This finding suggests that CDB levels decrease once cadmium exposure has ceased.

A comparison of the data presented in tables 4 and 5 indicates that CDB levels observed among cadmium-exposed workers is significantly higher than levels observed among the unexposed groups. With the exception of 2 studies presented in table 5 (1 of which includes former workers in the sample group tested), the lower 95th percentile for CDB levels among exposed workers are greater than 5 μ g/l, which is the value of the upper 95th percentile for CDB levels observed among those who are not occupationally exposed. Therefore, a CDB level of 5 μ g/l represents a threshold above which significant work place exposure to cadmium may be occurring.

5.1.7 Conclusions and Recommendations for CDB

Based on the above evaluation, the following recommendations are made for a CDB proficiency program.

5 1 7 1 Recommended method

The method of Stoeppler and Brandt (1980) should be adopted for analyzing CDB. This method was selected over other methods for its straightforward sample-preparation procedures, and because limitations of the method were described adequately. It also is the method used by a plurality of laboratories currently participating in the CTQ proficiency program. In a recent CTQ interlaboratory comparison report (CTQ 1991), analysis of the methods used by laboratories to measure CDB indicates that 46% (11 of 24) of the participating laboratories used the Stoeppler and Brandt methodology (HNO₃ deproteinization of blood followed by analysis of the supernatant by GF-AAS). Other CDB methods employed by participating laboratories identified in the CTQ report include dilution of blood (29%), acid digestion (12%) and miscellaneous methods (12%).

Laboratories may adopt alternate methods, but it is the responsibility of the laboratory to demonstrate that the alternate methods meet the data quality objectives defined for the Stoeppler and Brandt method (see Section 5.1.7.2 below).

5.1.7.2 Data quality objectives

Based on the above evaluation, the following data quality objectives (DQOs) should facilitate interpretation of analytical results. $% \left(\frac{1}{2}\right) =\left(\frac{1}{2}\right) \left(\frac{1}{2}\right) \left($

Limit of Detection. 0.5 μ g/l should be achievable using the Stoeppler and Brandt method. Stoeppler and Brandt (1980) report a limit of detection equivalent to \leq 0.2 μ g/l in whole blood using 25 μ l aliquots of deproteinized, diluted blood samples.

Accuracy. Initially, some of the laboratories performing CDB measurements may be expected to satisfy criteria similar to the less severe criteria specified by the CTQ program, i.e., measurements within 2 μ g/l or 15% (whichever is greater) of the target value. About 60% of the laboratories enrolled in the CTQ program could meet this criterion on the first proficiency test (Weber 1988).

Currently, approximately 12 laboratories in the CTQ program are achieving an accuracy for CDB analysis within the more severe constraints of $\pm 1~\mu g/l$ or 15% (whichever is greater). Later, as laboratories gain experience, they should achieve the level of accuracy exhibited by these 12 laboratories. The experience in the CTQ program has shown that, even without incentives, laboratories benefit from the feedback of the program; after they have analyzed 40–50 control samples from the program, performance improves to the point where about 60% of the laboratories can meet the stricter criterion of $\pm 1~\mu g/l$ or 15% (Weber 1988). Thus, this stricter target accuracy is a reasonable DQO.

Precision. Although Stoeppler and Brandt (1980) suggest that a coefficient of variation (CV) near 1.3% (for a 10 μ g/l concentration) is achievable for within-run reproducibility, it is recognized that other factors affecting within- and between-run comparability will increase the achievable CV. Stoeppler and Brandt (1980) observed CVs that were as high as 30% for low concentrations (0.4 μ g/l), and CVs of less than 5% for higher concentrations

For internal QC samples (see Section 3.3.1), laboratories should attain an overall precision near 25%. For CDB samples with concentrations less than 2 μ g/l, a target precision of 40% is reasonable, while precisions of 20% should be achievable for concentrations greater than 2 μ g/l. Although these values are more strict than values observed in the CTQ interlaboratory program reported by Webber (1988), they are within the achievable limits reported by Stoeppler and Brandt (1980)

5.1.7.3 Quality assurance/quality control

Commercial laboratories providing measurement of CDB should adopt an internal QA/QC program that incorporates the following components: Strict adherence to the selected method, including all calibration requirements; regular incorporation of QC samples during actual runs; a protocol for corrective actions, and documentation of

these actions; and, participation in an interlaboratory proficiency program. Note that the nonmandatory QA/QC program presented in Attachment 1 is based on the Stoeppler and Brandt method for CDB analysis. Should an alternate method be adopted, the laboratory should develop a QA/QC program satisfying the provisions of Section 3.3.1.

5.2 Measuring Cadmium in Urine (CDU)

As in the case of CDB measurement, proper determination of CDU requires strict analytical discipline regarding collection and handling of samples. Because cadmium is both ubiquitous in the environment and employed widely in coloring agents for industrial products that may be used during sample collection, preparation and analysis, care should be exercised to ensure that samples are not contaminated during the sampling procedure.

Methods for CDU determination share many of the same features as those employed for the determination of CDB. Thus, changes and improvements to methods for measuring CDU over the past 40 years parallel those used to monitor CDB. The direction of development has largely been toward the simplification of sample preparation techniques made possible because of improvements in analytic techniques.

5.2.1 Units of CDU Measurement

Procedures adopted for reporting CDU concentrations are not uniform. In fact, the situation for reporting CDU is more complicated than for CDB, where concentrations are normalized against a unit volume of whole blood.

Concentrations of solutes in urine vary with several biological factors (including the time since last voiding and the volume of liquid consumed over the last few hours); as a result, solute concentrations should be normalized against another characteristic of urine that represents changes in solute concentrations. The 2 most common techniques are either to standardize solute concentrations against the concentration of creatinine, or to standardize solute concentrations against the specific gravity of the urine. Thus, CDU concentrations have been reported in the literature as "uncorrected" concentrations of cadmium per volume of urine (i.e., µg Cd/l urine), "corrected" concentrations of cadmium per volume of urine at a standard specific gravity (i.e., μg Cd/l urine at a specific gravity of 1.020), or "corrected" mass concentration per unit mass of creatinine (i.e., µg Cd/g creatinine). (CDU concentrations [whether uncorrected or corrected for specific gravity, or normalized to creatinine) occasionally are reported in nanomoles [i.e., nmoles] of cadmium per unit mass or volume. In this protocol, these values are converted to μg of cadmium per unit

mass or volume using 89 nmoles of cadmium=10 $\mu g.)$

While it is agreed generally that urine values of analytes should be normalized for reporting purposes, some debate exists over what correction method should be used. The medical community has long favored normalization based on creatinine concentration, a common urinary constituent. Creatinine is a normal product of tissue catabolism, is excreted at a uniform rate, and the total amount excreted per day is constant on a day-to-day basis (NIOSH 1984b). While this correction method is accepted widely in Europe, and within some occupational health circles, Kowals (1983) argues that the use of specific gravity (i.e., total solids per unit volume) is more straightforward and practical (than creatinine) in adjusting CDU values for populations that vary by age or gen-

Kowals (1983) found that urinary creatinine (CRTU) is lower in females than males, and also varies with age. Creatinine excretion is highest in younger males (20–30 years old), decreases at middle age (50–60 years), and may rise slightly in later years. Thus, cadmium concentrations may be underestimated for some workers with high CRTU levels

Within a single void urine collection, urine concentration of any analyte will be affected by recent consumption of large volumes of liquids, and by heavy physical labor in hot environments. The absolute amount of analyte excreted may be identical, but concentrations will vary widely so that urine must be corrected for specific gravity (i.e., to normalize concentrations to the quantity of total solute) using a fixed value (e.g., 1.020 or 1.024). However, since heavy-metal exposure may increase urinary protein excretion, there is a tendency to underestimate cadmium concentrations in samples with high specific gravities when specific-gravity corrections are applied.

Despite some shortcomings, reporting solute concentrations as a function of creatinine concentration is accepted generally; OSHA therefore recommends that CDU levels be reported as the mass of cadmium per unit mass of creatinine (µg/g CTRU).

Reporting CDU as $\mu g/g$ CRTU requires an additional analytical process beyond the analysis of cadmium: Samples must be analyzed independently for creatinine so that results may be reported as the ratio of cadmium to creatinine concentrations found in the urine sample. Consequently, the overall quality of the analysis depends on the combined performance by a laboratory on these 2 determinations. The analysis used for CDU determinations is addressed below in terms of μg Cd/l, with analysis of creatinine addressed separately. Techniques for assessing creatinine are discussed in Section 5.4.

Techniques for deriving cadmium as a ratio of CRTU, and the confidence limits for independent measurements of cadmium and CRTU, are provided in Section 3.3.3.

5.2.2 Analytical Techniques Used to Monitor CDU

Analytical techniques used for CDU determinations are similar to those employed for CDB determinations; these techniques are summarized in Table 3. As with CDB monitoring, the technique most suitable for CDU determinations is atomic absorption spectroscopy (AAS). AAS methods used for CDU determinations typically employ a graphite furnace, with background correction made using either the deuterium-lamp or Zeeman techniques; Section 5.1.1 provides a detailed description of AAS methods.

5.2.3 Methods Developed for CDU Determinations

Princi (1947), Smith et al. (1955), Smith and Kench (1957), and Tsuchiya (1967) used colorimetric procedures similar to those described in the CDB section above to estimate CDU concentrations. In these methods, urine (50ml) is reduced to dryness by heating in a sand bath and digested (wet ashed) with mineral acids. Cadmium then is complexed with dithiazone, extracted with chloroform and quantified by spectrophotometry. These early studies typically report reagent blank values equivalent to 0.3 µg Cd/l, and CDU concentrations among nonexposed control groups at maximum levels of 10 µg Cd/l- erroneously high values when compared to more recent surveys of cadmium concentrations in the general population.

By the mid-1970s, most analytical procedures for CDU analysis used either wet ashing (mineral acid) or high temperatures (>400 °C) to digest the organic matrix of urine, followed by cadmium chelation with APDC or DDTC solutions and extraction with MIBK. The resulting aliquots were analyzed by flame or graphite-furnace AAS (Kjellstrom 1979).

Improvements in control over temperature parameters with electrothermal heating devices used in conjunction with flameless AAS techniques, and optimization of temperature programs for controlling the drying, charring, and atomization processes in sample analyses, led to improved analytical detection of diluted urine samples without the need for sample digestion or ashing. Roels et al. (1978) successfully used a simple sample preparation, dilution of 1.0 ml aliquots of urine with 0.1 N HNO₃, to achieve accurate low-level determinations of CDU.

In the method described by Pruszkowska et al. (1983), which has become the preferred method for CDU analysis, urine samples were diluted at a ratio of 1:5 with water; diammonium hydrogenphosphate in dilute

 HNO_3 was used as a matrix modifier. The matrix modifier allows for a higher charring temperature without loss of cadmium through volatilization during preatomization. This procedure also employs a stabilized temperature platform in a graphite furnace, while nonspecific background absorbtion is corrected using the Zeeman technique. This method allows for an absolute detection limit of approximately $0.04~\mu g~\mbox{Cd/l}$ urine.

5.2.4 Sample Collection and Handling

Sample collection procedures for CDU may contribute to variability observed among CDU measurements. Sources of variation attendant to sampling include time-of-day, the interval since ingestion of liquids, and the introduction of external contamination during the collection process. Therefore, to minimize contributions from these variables, strict adherence to a sample-collection protocol is recommended. This protocol should include provisions for normalizing the conditions under which urine is collected. Every effort also should be made to collect samples during the same time of day.

Collection of urine samples from an industrial work force for biological monitoring purposes usually is performed using "spot" (i.e., single-void) urine with the pH of the sample determined immediately. Logistic and sample-integrity problems arise when efforts are made to collect urine over long periods (e.g., 24 hrs). Unless single-void urines are used, there are numerous opportunities for measurement error because of poor control over sample collection, storage and environmental contamination.

To minimize the interval during which sample urine resides in the bladder, the following adaption to the "spot" collection procedure is recommended: The bladder should first be emptied, and then a large glass of water should be consumed; the sample may be collected within an hour after the water is consumed.

5.2.5 Best Achievable Performance

Performance using a particular method for CDU determinations is assumed to be equivalent to the performance reported by the research laboratories in which the method was developed. Pruszkowska et al. (1983) report a detection limit of 0.04 µg/l CDU, with a CV of <4% between 0-5 μg/l. The CDC reports a minimum CDU detection limit of 0.07 µg/l using a modified method based on Pruszkowska et al. (1983). No CV is stated in this protocol; the protocol contains only rejection criteria for internal QC parameters used during accuracy determinations with known standards (Attachment 8 of exhibit 106 of OSHA docket H057A). Stoeppler and Brandt (1980) report a CDU detection limit of 0.2 μ l for their methodology.

5.2.6 General Method Performance

For any particular method, the expected initial performance from commercial laboratories may be somewhat lower than that reported by the research laboratory in which the method was developed. With participation in appropriate proficiency programs, and use of a proper in-house QA/QC program incorporating provisions for regular corrective actions, the performance of commercial laboratories may be expected to improve and approach that reported by a research laboratories. The results reported for existing proficiency programs serve to specify the initial level of performance that likely can be expected from commercial laboratories offering analysis using a particular method.

ing analysis using a particular method. Weber (1988) reports on the results of the CTQ proficiency program, which includes CDU results for laboratories participating in the program. Results indicate that after receiving 60 samples (i.e., after participating in the program for approximately 3 years), approximately 80% of the participating laboratories report CDU results ranging between ±2 µg/l or 15% of the consensus mean, whichever is greater. On any single sample of the last samples, the proportion of laboratories falling within the specified range is between 75 and 95%, except for a single test for which only 60% of the laboratories reported acceptable results. For each of the last 15 samples, approximately 60% of the laboratories reported results within ±1 µg or 15% of the mean, whichever is greater. The range of concentrations included in this set of samples was not reported.

Another report from the CTQ (1991) summarizes preliminary CDU results from their 1991 interlaboratory program. According to the report, for 3 CDU samples with values of 9.0, 16.8, 31.5 μ g/l, acceptable results (target of ± 2 μ g/l or 15 % of the consensus mean, whichever is greater) were achieved by only 44-52% of the 34 laboratories participating in the CDU program. The overall CVs for these 3 CDU samples among the 34 participating laboratories were 31%, 25%, and 49%, respectively. The reason for this poor performance has not been determined.

A more recent report from the CTQ (Weber, private communication) indicates that 36% of the laboratories in the program have been able to achieve the target of $\pm 1~\mu g/l$ or 15% for more than 75% of the samples analyzed over the last 5 years, while 45% of participating laboratories achieved a target of $\pm 2~\mu g/l$ or 15% for more than 75% of the samples analyzed over the same period.

Note that results reported in the interlaboratory programs are in terms of µg Cd/l of urine, unadjusted for creatinine. The performance indicated, therefore, is a measure of the performance of the cadmium portion of the analyses, and does not include variation that may be introduced during the analysis of CRTU.

5.2.7 Observed CDU Concentrations

Prior to the onset of renal dysfunction, CDU concentrations provide a general indication of the exposure history (i.e., body burden) (see Section 4.3). Once renal dysfunction occurs, CDU levels appear to increase and are no longer indicative solely of cadmium body burden (Friberg and Elinder 1988).

5.2.7.1 Range of CDU concentrations observed among unexposed samples

Surveys of CDU concentrations in the general population were first reported from coperative studies among industrial countries (i.e., Japan, U.S. and Sweden) conducted in the mid-1970s. In summarizing these data, Kjellstrom (1979) reported that CDU concentrations among Dallas, Texas men (age range: <9–59 years; smokers and nonsmokers) varied from 0.11–1.12 μ g/l (uncorrected for creatinine or specific gravity). These CDU concentrations are intermediate between population values found in Sweden (range: 0.11–0.80 μ g/l) and Japan (range: 0.14–2.32 μ g/l).

Kowal and Zirkes (1983) reported CDU concentrations for almost 1,000 samples collected during 1978-79 from the general U.S. adult population (i.e., nine states; both genders; ages 20-74 years). They report that CDU concentrations are lognormally distributed; low levels predominated, but a small proportion of the population exhibited high levels. These investigators transformed the CDU concentrations values, and reported the same data 3 different ways: µg/l urine (unadjusted), µg/l (specific gravity adjusted to 1.020), and µg/g CRTU. These data are summarized in Tables 6 and 7.

Based on further statistical examination of these data, including the lifestyle characteristics of this group, Kowal (1988) suggested increased cadmium absorption (i.e., body burden) was correlated with low dietary intakes of calcium and iron, as well as cigarette smoking.

CDU levels presented in Table 6 are adjusted for age and gender. Results suggest that CDU levels may be slightly different among men and women (i.e., higher among men when values are unadjusted, but lower among men when the values are adjusted, for specific gravity or CRTU). Mean differences among men and women are small compared to the standard deviations, and therefore may not be significant. Levels of CDU also appear to increase with age. The data in Table 6 suggest as well that reporting CDU levels adjusted for specific gravity or as a function of CRTU results in reduced variability.

TABLE 6—URINE CADMIUM CONCENTRATIONS IN THE U.S. ADULT POPULATION: NORMAL AND CONCENTRATION-ADJUSTED VALUES BY AGE AND SEX 1

	Geometric mear	ns (and geometric ations)	standard devi-
	Unadjusted (μg/l)	SG-adjusted ² μg/l at 1.020)	Creatine-ad- justed (µg/g)
Sex:			
Male (n=484)	0.55 (2.9)	0.73 (2.6)	0.55 (2.7)
Female (n=498)	0.49 (3.0)	0.86 (2.7)	0.78 (2.7)
Age:	, ,	, ,	, ,
20–29 (n=222)	0.32 (3.0)	0.43 (2.7)	0.32 (2.7)
30–39 (n=141)	0.46 (3.2)	0.70 (2.8)	0.54 (2.7)
40–49 (n=142)	0.50 (3.0)	0.81 (2.6)	0.70 (2.7)
50–59 (n=117)	0.61 (2.9)	0.99 (2.4)	0.90 (2.3)
60–69 (n=272)	0.76 (2.6)	1.16 (2.3)	1.03 (2.3)

¹ From Kowal and Zirkes 1983.

TABLE 7—URINE CADMIUM CONCENTRATIONS IN THE U.S. ADULT POPULATION: CUMULATIVE FREQUENCY DISTRIBUTION OF URINARY CADMIUM (N=982) 1

Range of concentrations	Unadjusted (μg/l) percent	SG-adjusted (μg/l at 1.020) percent	Creatine-ad- justed (μg/g) percent
<0.5	43.9	28.0	35.8
0.6–1.0	71.7	56.4	65.6
1.1–1.5	84.4	74.9	81.4
1.6–2.0	91.3	84.7	88.9
2.1–3.0	97.3	94.4	95.8
3.1–4.0	98.8	97.4	97.2
4.1–5.0	99.4	98.2	97.9
5.1–10.0	99.6	99.4	99.3
10.0–20.0	99.8	99.6	99.6

¹ Source: Kowal and Zirkes (1983).

The data in the Table 6 indicate the geometric mean of CDU levels observed among the general population is 0.52 μg Cd/l urine (unadjusted), with a geometric standard deviation of 3.0. Normalized for creatinine, the geometric mean for the population is 0.66 μ/g CRTU, with a geometric standard deviation of 2.7. Table 7 provides the distributions of CDU concentrations for the general population studied by Kowal and Zirkes. The data in this table indicate that 95% of the CDU levels observed among those not occupationally exposed to cadmium are below 3 μ/g CRTU.

5.2.7.2 Range of CDU concentrations observed among exposed workers

Table 8 is a summary of results from available studies of CDU concentrations observed

among cadmium-exposed workers. In this table, arithmetic and/or geometric means and standard deviations are provided if reported in these studies. The absolute range for the data in each study, or the 95% confidence interval around the mean of each study, also are provided when reported. The lower and upper 95th percentile of the distribution are presented for each study in which a mean and corresponding standard deviation were reported. Table 8 also provides estimates of the years of exposure, and the levels of exposure, to cadmium in the work place if reported in these studies. Concentrations reported in this table are in μ/g CRTU, unless otherwise stated.

² SC-adjusted is adjusted for specific gravity.

TABLE 8—URINE CADMIUM CONCENTRATIONS IN WORKERS EXPOSED TO CADMIUM IN THE WORKPLACE

	קי	9					5			
				Mean Cop.			Concentra	Concentration of cadmium in Urine	um in Urine a	
Study number	Work environment (work- er population monitored)	Number in Study (n)	Employment in years (mean)	centration of cadmium in air (µg/m³)	Arithmetic mean (± S.D.) ^b	Absolute range or (95% C.I.)	Geometric mean (GSD)	Lower 95th percentile of range () f	Upper 95th percentile of range c () f	Reference
	Ni-Cd battery plant and		3-40	06 >						Lauwerys et al. 1976.
	(Workers without kid-	96			16.3±16.7			(0)	(44)	
	(Workers with kidney lesions).	25			48.2±42.6			(0)	(120)	
	Ni-Cd battery plant		ĺ							Adamsson et al. (1979).
	(Smokers)(Nonsmokers)	~ 8	(c) (d)	10.1 7.0	5.5 3.6	1.0–14.7				
	Cadmium salts production facility.	148	(15.4)		15.8	2–150				Butchet et al. 1980.
	Retrospective study of workers with renal	19	15–41							Roels et al. 1982.
	(Before removal)		(27.2)		39.4±28.1	10.8–117		0)	(88)	
	(After removal) Cadmium production		(4.2) g		16.4±9.0	80-42.3		(1.0)	(32)	Ellis et al. 1983.
	(Workers without renal	33	1–34		9.4±6.9	2-27		(0)	(21)	
	(Workers with renal	18	10–34		22.8±12.7	8–55		(1)	(45)	
	Cd-Cu alloy plant	75	Up te	Note h	6.9±9.4			0	(23)	Mason et al. 1988.
	cadmium recovery oper- ation.	c 4	(6L)	9/	9.3±0.9			(O)	(17)	inun et al. 1969.
	Pigment manufacturing	29	(12.8)	0.18-3.0		0.2–9.5	1.1			Mueller et al. 1989.
	Pigment manufacturing plant.	26	(12.1)	<3.0			1.25±2.45	0.3	9	Kawada et al. 1990.
]										

a Concentrations reported in µg/g Cr. b. S.D.—Standard Deviation. c C.I.—Confidence Interval. GSD—Geometric Standard Deviation. d GSD—Geometric Standard Deviation. E Based on an assumed lognormal distribution. g Years following removal. b Equivalent to 50 for 20–22 yrs

Data in Table 8 from Lauwerys et al. (1976) and Ellis et al. (1983) indicate that CDU concentrations are higher among those exhibiting kidney lesions or dysfunction than among those lacking these symptoms. Data from the study by Roels et al. (1982) indicate that CDU levels decrease among workers removed from occupational exposure to cadmium in comparison to workers experiencing ongoing exposure. In both cases, however, the distinction between the 2 groups is not as clear as with CDB: there is more overlan in CDU levels observed among each of the paired populations than is true for corresponding CDB levels. As with CDB levels, the data in Table 8 suggest increased CDU concentrations among workers who experienced increased overall exposure.

Although a few occupationally-exposed workers in the studies presented in Table 8 exhibit CDU levels below 3 μ g/g CRTU, most of those workers exposed to cadmium levels in excess of the PEL defined in the final cadmium rule exhibit CDU levels above 3 μ g/g CRTU; this level represents the upper 95th percentile of the CDU distribution observed among those who are not occupationally exposed to cadmium (Table 7).

The mean CDU levels reported in Table 8 among occupationally-exposed groups studied (except 2) exceed 3 μ g/g CRTU. Correspondingly, the level of exposure reported in these studies (with 1 exception) are significantly higher than what workers will experience under the final cadmium rule. The 2 exceptions are from the studies by Mueller et al. (1989) and Kawada et al. (1990); these studies indicate that workers exposed to cadmium during pigment manufacture do not exhibit CDU levels as high as those levels observed among workers exposed to cadmium in other occupations. Exposure levels, however, were lower in the pigment manufacturing plants studied. Significantly, workers removed from occupational cadmium exposure for an average of 4 years still exhibited CDU levels in excess of 3 µg/g CRTU (Roels et al. 1982). In the single-exception study with a reported level of cadmium exposure lower than levels proposed in the final rule (i.e., the study of a pigment manufacturing plant by Kawada et al. 1990), most of the workers exhibited CDU levels less than 3 µg/g CRTU (i.e., the mean value was only 1.3 μg/g CRTU). CDU levels among workers with such limited cadmium exposure are expected to be significantly lower than levels of other studies reported in Table 8.

Based on the above data, a CDU level of 3 µg/g CRTU appear to represent a threshold above which significant work place exposure to cadmium occurs over the work span of those being monitored. Note that this threshold is not as distinct as the corresponding threshold described for CDB. In general, the variability associated with CDU measurements among exposed workers ap-

pears to be higher than the variability associated with CDB measurements among similar workers.

5.2.8 Conclusions and Recommendations for CDU

The above evaluation supports the following recommendations for a CDU proficiency program. These recommendations address only sampling and analysis procedures for CDU determinations specifically, which are to be reported as an unadjusted μg Cd/l urine. Normalizing this result to creatinine requires a second analysis for CRTU so that the ratio of the 2 measurements can be obtained. Creatinine analysis is addressed in Section 5.4. Formal procedures for combining the 2 measurements to derive a value and a confidence limit for CDU in $\mu g/g$ CRTU are provided in Section 3.3.3.

5.2.8.1 Recommended method

The method of Pruszkowska et al. (1983) should be adopted for CDU analysis. This method is recommended because it is simple, straightforward and reliable (i.e., small variations in experimental conditions do not affect the analytical results).

A synopsis of the methods used by laboratories to determine CDU under the interlaboratory program administered by the CTQ (1991) indicates that more than 78% (24 of 31) of the participating laboratories use a dilution method to prepare urine samples for CDU analysis. Laboratories may adopt alternate methods, but it is the responsibility of the laboratory to demonstrate that the alternate methods provide results of comparable quality to the Pruszkowska method.

5.2.8.2 Data quality objectives

The following data quality objectives should facilitate interpretation of analytical results, and are achievable based on the above evaluation.

Limit of Detection. A level of 0.5 μ g/l (i.e., corresponding to a detection limit of 0.5 μ g/g CRTU, assuming 1 g CRT/l urine) should be achievable. Pruszkowska et al. (1983) achieved a limit of detection of 0.04 μ g/l for CDU based on the slope of the curve for their working standards (0.35 pg Cd/0.0044, A signal=1% absorbance using GF-AAS).

The CDC reports a minimum detection limit for CDU of 0.07 µg/l using a modified Pruszkowska method. This limit of detection was defined as 3 times the standard deviation calculated from 10 repeated measurements of a "low level" CDU test sample (Attachment 8 of exhibit 106 of OSHA docket H057A).

Stoeppler and Brandt (1980) report a limit of detection for CDU of 0.2 μ g/l using an aqueous dilution (1:2) of the urine samples.

Accuracy. A recent report from the CTQ (Weber, private communication) indicates that 36% of the laboratories in the program

achieve the target of $\pm 1~\mu g/l$ or 15% for more than 75% of the samples analyzed over the last 5 years, while 45% of participating laboratories achieve a target of ±2 µg/l or 15% for more than 75% of the samples analyzed over the same period. With time and a strong incentive for improvement, it is expected that the proportion of laboratories successfully achieving the stricter level of accuracy should increase. It should be noted, however, these indices of performance do not include variations resulting from the ancillary measurement of CRTU (which is recommended for the proper recording of results). The low cadmium levels expected to be measured indicate that the analysis of creatinine will contribute relatively little to the overall variability observed among creatinine-normalized CDU levels (see Section 5.4). The initial target value for reporting CDU under this program, therefore, is set at ±1 µg/g CRTU or 15% (whichever is greater).

Precision. For internal QC samples (which are recommended as part of an internal QA/QC program, Section 3.3.1), laboratories should attain an overall precision of 25%. For CDB samples with concentrations less than 2 μg/l, a target precision of 40% is acceptable, while precisions of 20% should be achievable for CDU concentrations greater than 2 μg/l. Although these values are more stringent than those observed in the CTQ interlaboratory program reported by Webber (1988), they are well within limits expected to be achievable for the method as reported by Stoeppler and Brandt (1980).

5.2.8.3 Quality assurance/quality control

Commercial laboratories providing CDU determinations should adopt an internal QA/ QC program that incorporates the following components: Strict adherence to the selected method, including calibration requirements; regular incorporation of QC samples during actual runs; a protocol for corrective actions, and documentation of such actions: and, participation in an interlaboratory proficiency program. Note that the nonmandatory program presented in Attachment 1 as an example of an acceptable QA/QC program, is based on using the Pruszkowska method for CDU analysis. Should an alternate method be adopted by a laboratory, the laboratory should develop a QA/QC program equivalent to the nonmandatory program, and which satisfies the provisions of Section

5.3 Monitoring β -2-Microglobulin in Urine (B2MU)

As indicated in Section 4.3, B2MU appears to be the best of several small proteins that may be monitored as early indicators of cadmium-induced renal damage. Several analytic techniques are available for measuring B2M.

5.3.1 Units of B2MU Measurement

Procedures adopted for reporting B2MU levels are not uniform. In these guidelines, OSHA recommends that B2MU levels be reported as µg/g CRTU, similar to reporting CDU concentrations. Reporting B2MU nor malized to the concentration of CRTU requires an additional analytical process beyond the analysis of B2M: Independent analysis for creatinine so that results may be reported as a ratio of the B2M and creatinine concentrations found in the urine sample. Consequently, the overall quality of the analysis depends on the combined performance on these 2 analyses. The analysis used for B2MU determinations is described in terms of µg B2M/l urine, with analysis of creatinine addressed separately. Techniques used to measure creatinine are provided in Section 5.4. Note that Section 3.3.3 provides techniques for deriving the value of B2M as function of CRTU, and the confidence limits for independent measurements of B2M and CRTU.

5.3.2 Analytical Techniques Used to Monitor B2MU

One of the earliest tests used to measure B2MU was the radial immunodiffusion technique. This technique is a simple and specific method for identification and quantitation of a number of proteins found in human serum and other body fluids when the protein is not readily differentiated by standard electrophoretic procedures. A quantitative relationship exists between the concentration of a protein deposited in a well that is cut into a thin agarose layer containing the corresponding monospecific antiserum, and the distance that the resultant complex diffuses. The wells are filled with an unknown serum and the standard (or control), and incubated in a moist environment at room temperature. After the optimal point of diffusion has been reached, the diameters of the resulting precipition rings are measured. The diameter of a ring is related to the concentration of the constituent substance. For B2MU determinations required in the medical monitoring program, this method requires a process that may be insufficient to concentrate the protein to levels that are required for detection.

Radioimmunoassay (RIA) techniques are used widely in immunologic assays to measure the concentration of antigen or antibody in body-fluid samples. RIA procedures are based on competitive-binding techniques. If antigen concentration is being measured, the principle underlying the procedure is that radioactive-labeled antigen competes with the sample's unlabeled antigen for binding sites on a known amount of immobile antibody. When these 3 components are present in the system, an equilibrium exists. This equilibrium is followed by a separation of

the free and bound forms of the antigen. Either free or bound radioactive-labeled antigen can be assessed to determine the amount of antigen in the sample. The analysis is performed by measuring the level of radiation emitted either by the bound complex following removal of the solution containing the free antigen, or by the isolated solution containing the residual-free antigen. The main advantage of the RIA method is the extreme sensitivity of detection for emitted radiation and the corresponding ability to detect trace amounts of antigen. Additionally, large numbers of tests can be performed rapidly.

Ťhe enzyme-linked immunosorbent assay (ELISA) techniques are similar to RIA techniques except that nonradioactive labels are employed. This technique is safe, specific and rapid, and is nearly as sensitive as RIA techniques. An enzyme-labeled antigen is used in the immunologic assay; the labeled antigen detects the presence and quantity of unlabeled antigen in the sample. In a representative ELISA test, a plastic plate is coated with antibody (e.g., antibody to B2M). The antibody reacts with antigen (B2M) in the urine and forms an antigen-antibody complex on the plate. A second anti-B2M antibody (i.e., labeled with an enzyme) is added to the mixture and forms an antibodyantigen-antibody complex. Enzyme activity is measured spectrophotometrically after the addition of a specific chromogenic substrate which is activated by the bound enzyme. The results of a typical test are calculated by comparing spectrophotometric reading of a serum sample to that of a control or reference serum. In general, these procedures are faster and require less laboratory work than other

In a fluorescent ELISA technique (such as the one employed in the Pharmacia Delphia test for B2M), the labeled enzyme is bound to a strong fluorescent dye. In the Pharmacia Delphia test, an antigen bound to a fluorescent dye competes with unlabeled antigen in the sample for a predetermined amount of specific, immobile antibody. Once equilibrium is reached, the immobile phase is removed from the labeled antigen in the sample solution and washed; an enhancement solution then is added that liberates the fluorescent dye from the bound antigen-antibody complex. The enhancement solution also contains a chelate that complexes with the fluorescent dye in solution; this complex increases the fluorescent properties of the dye so that it is easier to detect.

To determine the quantity of B2M in a sample using the Pharmacia Delphia test, the intensity of the fluorescence of the enhancement solution is measured. This intensity is proportional to the concentration of

labeled antigen that bound to the immobile antibody phase during the initial competition with unlabeled antigen from the sample. Consequently, the intensity of the fluorescence is an inverse function of the concentration of antigen (B2M) in the original sample. The relationship between the fluorescence level and the B2M concentration in the sample is determined using a series of graded standards, and extrapolating these standards to find the concentration of the unknown sample.

5.3.3 Methods Developed for B2MU Determinations

B2MU usually is measured by radioimmunoassay (RIA) or enzyme-linked immunosorbent assay (ELISA); however, other methods (including gel electrophoresis, radial immunodiffusion, and nephelometric assays) also have been described (Schardun and van Epps 1987). RIA and ELISA methods are preferred because they are sensitive at concentrations as low as micrograms per liter, require no concentration processes, are highly reliable and use only a small sample volume.

Based on a survey of the literature, the ELISA technique is recommended for monitoring B2MU. While RIAs provide greater sensitivity (typically about 1 µg/l, Evrin et al. 1971), they depend on the use of radioisotopes; use of radioisotopes requires adherence to rules and regulations established by the Atomic Energy Commission, and necessitates an expensive radioactivity counter for testing. Radioisotopes also have a relatively short half-life, which corresponds to a reduced shelf life, thereby increasing the cost and complexity of testing. In contrast, ELISA testing can be performed on routine laboratory spectrophotometers, do not necessitate adherence to additional rules and regulations governing the handling of radioactive substances, and the test kits have long shelf lives. Further, the range of sensitivity commonly achieved by the recommended ELISA test (i.e., the Pharmacia Delphia test) is approximately 100 µg/l (Pharmacia 1990), which is sufficient for monitoring B2MU levels resulting from cadmium exposure. Based on the studies listed in Table 9 (Section 5.3.7), the average range of B2M concentrations among the general, nonexposed population falls between 60 and $300~\mu\text{g/g}$ CRTU. The upper 95th percentile of distributions, derived from studies in Table 9 which reported standard deviations, range between 180 and 1,140 µg/g CRTU. Also, the Pharmacia Delphia test currently is the most widely used test for assessing B2MU.

5.3.4 Sample Collection and Handling

As with CDB or CDU, sample collection procedures are addressed primarily to identify ways to minimize the degree of variability introduced by sample collection during medical monitoring. It is unclear the extent to which sample collection contributes to B2MU variability. Sources of variation include time-of-day effects, the interval since consuming liquids and the quantity of liquids consumed, and the introduction of external contamination during the collection process. A special problem unique to B2M sampling is the sensitivity of this protein to degradation under acid conditions commonly found in the bladder. To minimize this problem, strict adherence to a sampling protocol is recommended. The protocol should include provisions for normalizing the conditions under which the urine is collected. Clearly, it is important to minimize the interval urine spends in the bladder. It also is recommended that every effort be made to collect samples during the same time of day.

Collection of urine samples for biological monitoring usually is performed using "spot" (i.e., single-void) urine. Logistics and sample integrity become problems when efforts are made to collect urine over extended periods (e.g., 24 hrs). Unless single-void urines are used, numerous opportunities exist for measurement error because of poor control over sample collection, storage and environmental contamination.

To minimize the interval that sample urine resides in the bladder, the following adaption to the "spot" collection procedure is recommended: The bladder should be emptied and then a large glass of water should be consumed; the sample then should be collected within an hour after the water is consumed.

5.3.5 Best Achievable Performance

The best achievable performance is assumed to be equivalent to the performance reported by the manufacturers of the Pharmacia Delphia test kits (Pharmacia 1990). According to the insert that comes with these kits, QC results should be within ±2 SDs of the mean for each control sample tested; a CV of less than or equal to 5.2%

should be maintained. The total CV reported for test kits is less than or equal to 7.2%.

5.3.6 General Method Performance

Unlike analyses for CDB and CDU, the Pharmacia Delphia test is standardized in a commercial kit that controls for many sources of variation. In the absence of data to the contrary, it is assumed that the achievable performance reported by the manufacturer of this test kit will serve as an achievable performance objective. The CTQ proficiency testing program for B2MU analysis is expected to use the performance parameters defined by the test kit manufacturer as the basis of the B2MU proficiency testing program.

Note that results reported for the test kit are expressed in terms of μg B2M/l of urine, and have not been adjusted for creatinine. The indicated performance, therefore, is a measure of the performance of the B2M portion of the analyses only, and does not include variation that may have been introduced during the analysis of creatinine.

5.3.7 Observed B2MU Concentrations

As indicated in Section 4.3, the concentration of B2MU may serve as an early indicator of the onset of kidney damage associated with cadmium exposure.

5.3.7.1 Range of B2MU Concentrations Among Unexposed Samples

Most of the studies listed in Table 9 report B2MU levels for those who were not occupationally exposed to cadmium. Studies noted in the second column of this table (which contain the footnote "d") reported B2MU concentrations among cadmium-exposed workers who, nonetheless, showed *no* signs of proteinuria. These latter studies are included in this table because, as indicated in Section 4.3, monitoring B2MU is intended to provide advanced warning of the onset of kidney dysfunction associated with cadmium exposure, rather than to distinguish relative exposure. This table, therefore, indicates the range of B2MU levels observed among those who had no symptoms of renal dysfunction (including cadmium-exposed workers with none of these symptoms).

TABLE 9—B-2-MICROGLOBULIN CONCENTRATIONS OBSERVED IN URINE AMONG THOSE NOT OCCUPATIONALLY EXPOSED TO CADMIUM

Study No.	No. in study	Geo- metric mean	Geo- metric standard deviation	Lower 95th per- centile of distribu- tion ^a	Upper 95th per- centile of distribu- tion ^a	Reference
1	133 m b	115 μg/	4.03	12	1,140 μg/	Ishizaki et al. 1989.
2	161 fb	g ^c . 146 μg/ g ^c .	3.11	23	g ^c . 940 μg/ g ^c .	Ishizaki et al. 1989. Ishizaki et al. 1989.

TABLE 9—B-2-MICROGLOBULIN CONCENTRATIONS OBSERVED IN URINE AMONG THOSE NOT OCCUPATIONALLY EXPOSED TO CADMIUM—Continued

Study No.	No. in study	Geo- metric mean	Geo- metric standard deviation	Lower 95th per- centile of distribu- tion ^a	Upper 95th per- centile of distribu- tion ^a	Reference
3	10	84 μg/g				Ellis et al. 1983.
4	203	76 μg/l				Stewart and Hughes 1981.
5	9	103 μg/g				Chia et al. 1989.
6	47 d	86 μg/L	1.9	30 μg/1	250 μg/L	Kjellstrom et al. 1977.
7	1,000 e	68.1 μg/	3.1 m & f	< 10 μg/	320 μg/gr	Kowal 1983.
		gr Crf.		gr Crh.	Crh.	
8				7 ^h	200 h	Buchet et al. 1980.
9	10	0.073				Evrin et al. 1971.
		mg/ 24h.				
10	59	156 μg/g	1.1 i	130	180	Mason et al. 1988.
11	8	118 μg/g				Iwao et al. 1980.
12	34	79 μg/g				Wibowo et al. 1982.
13	41 m				400 μg/gr Cr ^k .	Falck et al. 1983.
14	25 n	67			Cr*.	Roels et al. 1991.
15	31 d	63				Roels et al. 1991.
16		77 i				Miksche et al. 1981.
17	18 n	130				Kawada et al. 1989.
18	32 p	122				Kawada et al. 1989.
19	18 ^d	295	1.4	170	510	Thun et al. 1989.
10	10	200	1.7	170	010	Than of al. 1000.

- a—Based on an assumed lognormal distribution.
- b-m = males, f = females.
- c—Aged general population from non-polluted area; 47.9% population aged 50–69; 52.1% \geq 70 years of age; values reported in study.
 - -Exposed workers without proteinuria. -492 females, 484 male.
 - -Creatinine adjusted; males = 68.1 μg/g Cr, females = 64.3 μg/g Cr.
 - -Reported in the study.
 - -Arithmetic mean -Geometric standard error.
- -Upper 95% tolerance limits: for Falck this is based on the 24 hour urine sample.
- -Controls
- -Exposed synthetic resin and pigment workers without proteinuria; Cadmium in urine levels up to 10 μg/g

To the extent possible, the studies listed in Table 9 provide geometric means and geometric standard deviations for measurements among the groups defined in each study. For studies reporting a geometric standard deviation along with a mean, the lower and upper 95th percentile for these distributions were derived and reported in the

The data provided from 15 of the 19 studies listed in Table 9 indicate that the geometric mean concentration of B2M observed among those who were not occupationally exposed to cadmium is 70-170 μg/g CRTU. Ďata from the 4 remaining studies indicate that exposed workers who exhibit no signs of proteinuria show mean B2MU levels of 60-300 µg/ g CRTU. B2MU values in the study by Thun et al. (1989), however, appear high in comparison to the other 3 studies. If this study is removed, B2MU levels for those who are not

occupationally exposed to cadmium are similar to B2MU levels found among cadmiumexposed workers who exhibit no signs of kidney dysfunction. Although the mean is high in the study by Thun et al., the range of measurements reported in this study is within the ranges reported for the other studies.

Determining a reasonable upper limit from the range of B2M concentrations observed among those who do not exhibit signs of proteinuria is problematic. Elevated B2MU levels are among the signs used to define the onset of kidney dysfunction. Without access to the raw data from the studies listed in Table 9, it is necessary to rely on reported standard deviations to estimate an upper limit for normal B2MU concentrations (i.e., the upper 95th percentile for the distributions measured). For the 8 studies reporting a geometric standard deviation, the upper 95th percentiles for the distributions are 180-

1140 $\mu g/g$ CRTU. These values are in general agreement with the upper 95th percentile for the distribution (i.e., 631 μ g/g CRTU) reported by Buchet et al. (1980). These upper limits also appear to be in general agreement with B2MU values (i.e., 100-690 µg/g CRTU) reported as the normal upper limit by Iwao et al. (1980), Kawada et al. (1989), Wibowo et al. (1982), and Schardun and van Epps (1987). These values must be compared to levels reported among those exhibiting kidney dysfunction to define a threshold level for kidney dysfunction related to cadmium exposure.

5.3.7.2 Range of B2MU Concentrations Among Exposed Workers

Table 10 presents results from studies reporting B2MU determinations among those occupationally exposed to cadmium in the work place; in some of these studies, kidney dysfunction was observed among exposed workers, while other studies did not make an effort to distinguish among exposed workers based on kidney dysfunction. As with Table 9, this table provides geometric means and geometric standard deviations for the groups defined in each study if available. For studies reporting a geometric standard deviation along with a mean, the lower and upper 95th percentiles for the distributions are derived and reported in the table.

TABLE 10—B-2-MICROGLOBULIN CONCENTRATIONS OBSERVED IN URINE AMONG OCCUPATIONALLY-EXPOSED WORKERS

		Concentra	ation of B-2	-Microglobul	in in urine	
Study No.	N	Geo- metric mean (µg/g) ^a	Geom std dev	L 95% of range b	U 95% of range b	Reference
1	1,42 4	160	6.19	8.1	3,300	Ishizaki et al., 1989.
2	1,75 4	260	6.50	12	5,600	Ishizaki et al., 1989.
3	33	210				Ellis et al., 1983.
4	65	210				Chia et al., 1989.
5	c44	5,700	6.49	d 300	d 98,000	Kjellstrom et al., 1977.
6	148	e 180		f110	f 280	Buchet et al., 1980.
7	37	160	3.90	17	1,500	Kenzaburo et al., 1979.
8	c 45	3,300	8.7	d 310	d 89,000	Mason et al., 1988.
9	¢10	6,100	5.99	f 650	f 57,000	Falck et al., 1983.
10	¢11	3,900	2.96	^d 710	d 15,000	Elinder et al., 1985.
11	c 12	300				Roels et al., 1991.
12	g 8	7,400				Roels et al., 1991.
13	c 23	^h 1,800				Roels et al., 1989.
14	10	690				Iwao et al., 1980.
15	34	71				Wibowo et al., 1982.
16	c 15	4,700	6.49	d 590	d 93,000	Thun et al., 1989.

^a Unless otherwise stated.

The data provided in Table 10 indicate that the mean B2MU concentration observed among workers experiencing occupational exposure to cadmium (but with undefined levels of proteinuria) is 160-7400 µg/g CRTU. One of these studies reports geometric means lower than this range (i.e., as low as 71 $\mu g/g$ CRTU): an explanation for this wide spread in average concentrations is not available.

Seven of the studies listed in Table 10 report a range of B2MU levels among those diagnosed as having renal dysfunction. As indicated in this table, renal dysfunction (proteinuria) is defined in several of these studies by B2MU levels in excess of 300 $\mu g/g$ CRTU

^bBased on an assumed lognormal distribution.

⁻ paseu on an assumed lognormal distribution. «Among workers diagnosed as having renal dysfunction; for Elinder this means β 2 levels greater than 300 micrograms per gram creatinine (µg/gr Cr); for Roels, 1991, range = 31 - 35, 170 µg β_2 /gr Cr and geometric mean = 63 among healthy workers; for Mason $\beta_2 >$ 300 µg/gr Cr. «Based on a detailed review of the data by OSHA.

e Arthmetic mean.

fReported in the study.

g Retired workers

h 1,800 μ g β ₂/gr Cr for first survey; second survey = 1,600; third survey = 2,600; fourth survey = 2,600; fifth survey = 2,600.

(see footnote "c" of Table 10); therefore, the range of B2MU levels observed in these studies is a function of the operational definition used to identify those with renal dysfunction. Nevertheless, a B2MU level of 300 µg/g CRTU appears to be a meaningful threshold for identifying those having early signs of kidney damage. While levels much higher than $300~\mu\text{g/g}$ CRTU have been observed among those with renal dysfunction, the vast majority of those not occupationally exposed to cadmium exhibit much lower B2MU concentrations (see Table 9). Similarly, the vast majority of workers not exhibiting renal dysfunction are found to have levels below 300 µg/g CRTU (Table 9).

The 300 µg/g CRTU level for B2MU proposed in the above paragraph has support among researchers as the threshold level that distinguishes between cadmium-exposed workers with and without kidney dysfunction. For example, in the guide for physicians who must evaluate cadmium-exposed workers written for the Cadmium Council by Dr. Lauwerys, levels of B2M greater than 200–300 µg/g CRTU are considered to require additional medical evaluation for kidney dysfunction (exhibit 8-447, OSHA docket H057A). The most widely used test for measuring B2M (i.e., the Pharmacia Delphia test) defines B2MU levels above 300 µg/l as abnormal (exhibit L-140-1, OSHA docket H057A).

Dr. Elinder, chairman of the Department of Nephrology at the Karolinska Institute, testified at the hearings on the proposed cadmium rule. According to Dr. Elinder (exhibit L-140-45, OSHA docket H057A), the normal concentration of B2MU has been well documented (Evrin and Wibell 1972; Kjellstrom et al. 1977a; Elinder et al. 1978, 1983; Buchet et al. 1980; Jawaid et al. 1983; Kowal and Zirkes, 1983). Elinder stated that the upper 95 or 97.5 percentiles for B2MU among those without tubular dysfunction is below 300 µg/g CRTU (Kjellstrom et al. 1977a; Buchet et al. 1980; Kowal and Zirkes, 1983). Elinder defined levels of B2M above 300 µg/g CRTU as "slight" proteinuria.

5.3.8 Conclusions and Recommendations for B2MU

Based on the above evaluation, the following recommendations are made for a B2MU proficiency testing program. Note that the following discussion addresses only sampling and analysis for B2MU determinations (i.e., to be reported as an unadjusted μg B2M/l urine). Normalizing this result to creatinine requires a second analysis for CRTU (see Section 5.4) so that the ratio of the 2 measurements can be obtained.

5.3.8.1 Recommended method

The Pharmacia Delphia method (Pharmacia 1990) should be adopted as the standard method for B2MU determinations.

Laboratories may adopt alternate methods, but it is the responsibility of the laboratory to demonstrate that alternate methods provide results of comparable quality to the Pharmacia Delphia method.

5.3.8.2 Data quality objectives

The following data quality objectives should facilitate interpretation of analytical results, and should be achievable based on the above evaluation.

Limit of Detection. A limit of 100 µg/l urine should be achievable, although the insert to the test kit (Pharmacia 1990) cites a detection limit of 150 µg/l; private conversations with representatives of Pharmacia, however, indicate that the lower limit of 100 µg/l should be achievable provided an additional standard of 100 µg/l B2M is run with the other standards to derive the calibration curve (Section 3.3.1.1). The lower detection limit is desirable due to the proximity of this detection limit to B2MU values defined for the cadmium medical monitoring program.

Accuracy. Because results from an interlaboratory proficiency testing program are not available currently, it is difficult to define an achievable level of accuracy. Given the general performance parameters defined by the insert to the test kits, however, an accuracy of $\pm 15\%$ of the target value appears achievable.

Due to the low levels of B2MU to be measured generally, it is anticipated that the analysis of creatinine will contribute relatively little to the overall variability observed among creatinine-normalized B2MU levels (see Section 5.4). The initial level of accuracy for reporting B2MU levels under this program should be set at $\pm 15\%$.

Precision. Based on precision data reported by Pharmacia (1990), a precision value (i.e., CV) of 5% should be achievable over the defined range of the analyte. For internal QC samples (i.e., recommended as part of an internal QA/QC program, Section 3.3.1), laboratories should attain precision near 5% over the range of concentrations measured.

5.3.8.3 Quality assurance/quality control

Commercial laboratories providing measurement of B2MU should adopt an internal QA/QC program that incorporates the following components: Strict adherence to the Pharmacia Delphia method, including calibration requirements; regular use of QC samples during routine runs; a protocol for corrective actions, and documentation of these actions; and, participation in an interlaboratory proficiency program. Procedures that may be used to address internal QC requirements are presented in Attachment 1. Due to differences between analyses for B2MU and CDB/CDU, specific values presented in Attachment 1 may have to be modified. Other

components of the program (including characterization runs), however, can be adapted to a program for B2MU.

5.4 Monitoring Creatinine in Urine (CRTU)

Because CDU and B2MU should be reported relative to concentrations of CRTU, these concentrations should be determined in addition CDU and B2MU determinations.

5.4.1 Units of CRTU Measurement

CDU should be reported as μg Cd/g CRTU, while B2MU should be reported as μg B2M/g CRTU. To derive the ratio of cadmium or B2M to creatinine, CRTU should be reported in units of g crtn/l of urine. Depending on the analytical method, it may be necessary to convert results of creatinine determinations accordingly.

5.4.2 Analytical Techniques Used to Monitor CRTU

Of the techniques available for CRTU determinations, an absorbance spectrophotometric technique and a high-performance liquid chromatography (HPLC) technique are identified as acceptable in this protocol.

5.4.3 Methods Developed for CRTU Determinations

CRTU analysise performed in support of either CDU or B2MU determinations should be performed using either of the following 2 methods:

- 1. The Du Pont method (i.e., Jaffe method), in which creatinine in a sample reacts with picrate under alkaline conditions, and the resulting red chromophore is monitored (at 510 nm) for a fixed interval to determine the rate of the reaction; this reaction rate is proportional to the concentration of creatinine present in the sample (a copy of this method is provided in Attachment 2 of this protocol); or
- 2. The OSHA SLC Technical Center (OSLTC) method, in which creatinine in an aliquot of sample is separated using an HPLC column equipped with a UV detector; the resulting peak is quantified using an electrical integrator (a copy of this method is provided in Attachment 3 of this protocol).

5.4.4 Sample Collection and Handling

CRTU samples should be segregated from samples collected for CDU or B2MU analysis. Sample-collection techniques have been described under Section 5.2.4. Samples should be preserved either to stabilize CDU (with $\rm HNO_3$) or B2MU (with $\rm NaOH$). Neither of these procedures should adversely affect CRTU analysis (see Attachment 3).

5.4.5 General Method Performance

Data from the OSLTC indicate that a CV of 5% should be achievable using the OSLTC method (Septon, L private communication). The achievable accuracy of this method has not been determined.

Results reported in surveys conducted by the CAP (CAP 1991a, 1991b and 1992) indicate that a CV of 5% is achievable. The accuracy achievable for CRTU determinations has not been reported.

Laboratories performing creatinine analysis under this protocol should be CAP accredited and should be active participants in the CAP surveys.

5.4.6 Observed CRTU Concentrations

Published data suggest the range of CRTU concentrations is 1.0–1.6 g in 24-hour urine samples (Harrison 1987). These values are equivalent to about 1 g/l urine.

$\begin{array}{cc} {\rm 5.4.7} & {\rm Conclusions~and~Recommendations~for} \\ {\rm CRTU} \end{array}$

5.4.7.1 Recommended method

Use either the Jaffe method (Attachment 2) or the OSLTC method (Attachment 3). Alternate methods may be acceptable provided adequate performance is demonstrated in the CAP program.

5.4.7.2 Data quality objectives

Limit of Detection. This value has not been formally defined; however, a value of 0.1 g/l urine should be readily achievable.

Accuracy. This value has not been defined formally; accuracy should be sufficient to retain accreditation from the CAP.

 $\it Precision.$ A CV of 5% should be achievable using the recommended methods.

6.0 References

Adamsson E, Piscator M, and Nogawa K. (1979). Pulmonary and gastrointestinal exposure to cadmium oxide dust in a battery factory. *Environmental Health Perspectives*, *28*, 219–222.

American Conference of Governmental Industrial Hygienists (ACGIH). (1986). *Documentation of the Threshold Limit Values and Biological Exposure Indices.* 5th edition. p. BEI-55.

Bernard A, Buchet J, Roels H, Masson P, and Lauwerys R. (1979). Renal excretion of proteins and enzymes in workers exposed to cadmium. *European Journal of Clinical Investigation*, *9*, 11–22.

Bernard A and Lauwerys R. (1990). Early markers of cadmium nephrotoxicity: Biological significance and predictive value. *Toxocological and Environmental Chemistry*, 27, 65-72.

Braunwald E, Isselbacher K, Petersdorf R, Wilson J, Martin J, and Fauci A (Eds.).

(1987). Harrison's Principles of Internal Medicine. New York: McGraw-Hill Book Company.

Buchet J, Roels H, Bernard I, and Lauwerys R. (1980). Assessment of renal funcion of workers exposed to inorganic lead, cadmium, or mercury vapor. *Journal of Occupational Medicine*, 22, 741–750.

CAP. (1991). Urine Chemistry, Series 1: Survey (Set U-B).

College of American Pathologists.

CAP. (1991). Urine Chemistry, Series 1: Survey (Set U-C). College of American Pathologists.

CAP. (1992). Urine Chemistry, Series 1: Survey (Set U-A). College of American Pathologists.

CDC. (1986). Centers for Disease Control, Division of Environmental Health Laboratory Sciences, Center for Environmental Health, Atlanta, Georgia. Docket No. 106A. Lake Couer d'Alene, Idaho cadmium and lead study: 86–0030, Specimen collection and shipping protocol.

CDC. (1990). Centers for Disease Control,

CDC. (1990). Centers for Disease Control, Nutritional Biochemistry Branch. 4/27/90 Draft SOP for Method 0360A "Determination of cadmium in urine by graphite furnace atomic absorption spectrometry with Zeeman background correction.

Centre de Toxicologie du Quebec. (1991). Interlaboratory comparison program report for run #2. Shipping date 3/11/91. Addition BLR 9/19.

Chia K, Ong C, Ong H, and Endo G. (1989). Renal tubular function of workers exposed to low levels of cadmium. *British Journal of Industrial Medicine*, 46, 165–170.

Claeys-Thoreau F. (1982). Determination of low levels of cadmium and lead in biological fluids with simple dilution by atomic absorption spectrophotometry using Zeeman effect background absorption and the L'Vov platform. *Atomic Spectroscopy*, *3*, 188–191.

DeBenzo Z, Fraile R, and Carrion N. (1990). Electrothermal atomization atomic absorption spectrometry with stabilized aqueous standards for the determination of cadmium in whole blood. *Analytica Chimica Acta*, 231, 283–288

Elinder C, Edling C, Lindberg E, Kagedal B, and Vesterberg O. (1985). Assessment of renal function in workers previously exposed to cadmium. *British Journal of Internal Medicine*, *42*, 754.

Ellis K, Cohn S, and Smith T. (1985). Cadmium inhalation exposure estimates: Their significance with respect to kidney and liver cadmium burden. *Journal of Toxicology and Environmental Health*, 15, 173–187.

Environmental Health, 15, 173–187.
Ellis K, Yasumura S, Vartsky D, and Cohn S. (1983). Evaluation of biological indicators of body burden of cadmium in humans. Fundamentals and Applied Toxicology, 3, 169–174.

Ellis K, Yeun K, Yasumura S, and Cohn S. (1984). Dose-response analysis of cadmium in man: Body burden vs kidney function. *Environmental Research*, *33*, 216-226.

Evrin P, Peterson A, Wide I, and Berggard I. (1971). Radioimmunoassay of B-2-microglobulin in human biological fluids. *Scandanavian Journal of Clinical Laboratory Investigation*, 28, 439-443.

Falck F, Fine L, Smith R, Garvey J, Schork A, England B, McClatchey K, and Linton J. (1983). Metallothionein and occupational exposure to cadmium. *British Journal of Industrial Medicine*, 40, 305–313.

FEDERAL REGISTER. (1990). Occupational exposure to cadmium: Proposed rule. 55/22/4052–4147, February 6.

Friberg, Exhibit 29, (1990). Exhibit No. 29 of the OSHA Federal Docket H057A. Washington, DC.

Friberg L. (1988). Quality assurance. In T. Clarkson (Ed.), *Biological Monitoring of Toxic Metals* (pp. 103–105). New York: Plenum Press.

Friberg L, and Elinder C. (1988). Cadmium toxicity in humans. In *Essential and Trace Elements in Human Health and Disease* (pp. 559-587). Docket Number 8-660.

Friberg L, Elinder F, et al. (1986). *Cadmium and Health: A Toxicological and Epidemiological Appraisal. Volume II, Effects and Response.* Boca Raton, FL: CRC Press.

Friberg L, Piscator M, Nordberg G, and Kjellstrom T. (1974). *Cadmium in the Environment* (2nd ed.). Cleveland:CRC.

Friberg L and Vahter M. (1983). Assessment of exposure to lead and cadmium through biological monitoring: Results of a UNEP/WHO global study. *Environmental Research*, 30, 95–128

Gunter E, and Miller D. (1986). Laboratory procedures used by the division of environmental health laboratory sciences center for environmental health, Centers for Disease Control for the hispanic health and nutrition examination survey (HHANES). Atlanta, GA: Centers for Disease Control.

Harrison. (1987). Harrison's Principles of Internal Medicine. Braunwald, E; Isselbacher, KJ; Petersdorf, RG; Wilson, JD; Martin, JB; and Fauci, AS Eds. Eleventh Ed. McGraw Hill Book Company. San Francisco.

Henry J. (1991). *Clinical Diagnosis and Management by Laboratory Methods* (18th edition). Philadelphia: WB Saunders Company.

IARC (1987). IRAC Monographs on the Evaluation of Carcinogenic Risks to Humans. Overall Evaluation of Carcinogenicity: Update of Volume 1-42. Supplemental 7, 1987.

Ishizaki M, Kido T, Honda R, Tsuritani I, Yamada Y, Nakagawa H, and Nogawa K. (1989). Dose-response relationship between urinary cadmium and B-2-microglobulin in a Japanese environmentally cadmium exposed population. *Toxicology*, 58, 121–131.

Iwao S, Tsuchiya K, and Sakurai H. (1980).

Iwao S, Tsuchiya K, and Sakurai H. (1980). Serum and urinary B-2-microglobulin among cadmium-exposed workers. *Journal of Occupational Medicine*, *22*, 399–402.

Iwata K, Katoh T, Morikawa Y, Aoshima K, Nishijo M, Teranishi H, and Kasuya M.

(1988). Urinary trehalase activity as an indicator of kidney injury due to environmental cadmium exposure. *Archives of Toxicology, 62,* 435-439

Kawada T, Koyama H, and Suzuki S. (1989). Cadmium, NAG activity, and B-2-microglobulin in the urine of cadmium pigment workers. *British Journal of Industrial Medicine*, 46, 52-55.

Kawada T, Tohyama C, and Suzuki S. (1990). Significance of the excretion of urinary indicator proteins for a low level of occupational exposure to cadmium. *International Archives of Occupational Environmental Health*, *62*, 95–100.

Kjellstrom T. (1979). Exposure and accumulation of cadmium in populations from Japan, the United States, and Sweden. *Environmental Health Perspectives*, 28, 169–197.

Kjellstrom T, Evrin P, and Rahnster B. (1977). Dose-response analysis of cadmium-induced tubular proteinuria. *Environmental Research*, *13*, 303–317.

Kjellstrom T, Shiroishi K, and Evrin P. (1977). Urinary B-2-microglobulin excretion among people exposed to cadmium in the general environment. *Environmental Research*, 13, 318–344.

Kneip T, & Crable J (Eds.). (1988). Method 107. Cadmium in blood. *Methods for biological monitoring* (pp.161–164). Washington, DC: American Public Health Association.

Kowal N. (1988). Urinary cadmium and B-2-microglobulin: Correlation with nutrition and smoking history. *Journal of Toxicology and Environmental Health*, *25*, 179–183.

Kowal N, Johnson D, Kraemer D, and Pahren H. (1979). Normal levels of cadmium in diet, urine, blood, and tissues of inhabitants of the United States. *Journal of Toxicology and Environmental Health*, 5, 995–1014.

Kowal N and Zirkes M. (1983). Urinary cadmium and B-2-microglobulin: Normal values and concentration adjustment. *Journal of Toxicology and Environmental Health*, 11, 607-624.

Lauwerys R, Buchet J, and Roels H. (1976). The relationship between cadmium exposure or body burden and the concentration of cadmium in blood and urine in man. *International Archives of Occupational and Environmental Health*, 36, 275–285

Lauwerys R, Roels H, Regniers, Buchet J, and Bernard A. (1979). Significance of cadmium concentration in blood and in urine in workers exposed to cadmium. *Environmental Research*, 20, 375–391.

Lind B, Elinder C, Friberg L, Nilsson B, Svartengren M, and Vahter M. (1987). Quality control in the analysis of lead and cadmium in blood. *Fresenius' Zeitschrift fur Analytical Chemistry*, 326, 647-655.

Mason H, Davison A, Wright A, Guthrie C, Fayers P, Venables K, Smith N, Chettle D, Franklin D, Scott M, Holden H, Gompertz D, and Newman-Taylor A. (1988). Relations between liver cadmium, cumulative exposure,

and renal function in cadmium alloy workers. *British Journal of Industrial Medicine, 45,* 793–802.

Meridian Research, Inc. (1989). *Quantitative Assessment of Cancer Risks Associated with Occupational Exposure to Cd.* Prepared by Meridian Research, Inc. and Roth Associates, Inc. for the Occupational Safety & Health Administration. June 12, 1989.

Meridian Research, Inc and Roth Associates, Inc. (1989). *Quantitative Assessment of the Risk of Kidney Dysfunction Associated with Occupational Exposure to Cd.* Prepared by Meridian Research, Inc. and Roth Associates, Inc. for the Occupational Safety & Health Administration. July 31 1989.

Micheils E and DeBievre P. (1986). Method 25-Determination of cadmium in whole blood by isotope dilution mass spectrometry. O'Neill I, Schuller P, and Fishbein L (Eds.), Environmental Carcinogens Selected Methods of Analysis (Vol. 8). Lyon, France: International Agency for Research on Cancer.

Mueller P, Smith S, Steinberg K, and Thun M. (1989). Chronic renal tubular effects in relation to urine cadmium levels. *Nephron*, *52*, 45-54.

NIOSH. (1984a). Elements in blood or tissues. Method 8005 issued 5/15/85 and Metals in urine. Method 8310 issued 2/15/84 In P. Eller (Ed.), *NIOSH Manual of Analytical Methods* (Vol. 1, Ed. 3). Cincinnati, Ohio: US-DHHS.

NIOSH. (1984b). Lowry L. Section F: Special considerations for biological samples in *NIOSH Manual of Analytical Methods* (Vol. 1, 3rd ed). P. Eller (Ed.). Cincinnati, Ohio: US-DHHS.

Nordberg G and Nordberg M. (1988). Biological monitoring of cadmium. In T. Clarkson, L. Friberg, G. Nordberg, and P. Sager (Eds.), *Biological Monitoring of Toxic Metals*, New York: Plenum Press.

Nogawa K. (1984). Biologic indicators of cadmium nephrotoxicity in persons with low-level cadmium exposure. *Environmental Health Perspectives, 54,* 163–169.

OSLTC (no date). Analysis of Creatinine for the Normalization of Cadmium and Beta-2-Microglobulin Concentrations in Urine. OSHA Salt Lake Technical Center. Salt Lake City, UT. Paschal. (1990). Attachment 8 of exhibit 106 of the OSHA docket H057A.

Perkin-Elmer Corporation. (1982). Analytical Methods for Atomic Absorption Spectroscopy.

Perkin-Elmer Corporation. (1977). Analytical Methods Using the HGA Graphite Furnace.

Pharmacia Diagnostics. (1990). Pharmacia DELFIA system B-2-microglobulin kit insert. Uppsala, Sweden: Pharmacia Diagnostics.

Piscator M. (1962). Proteinuria in chronic cadmium poisoning. *Archives of Environmental Health*, 5, 55-62.

Potts, C.L. (1965). Cadmium Proteinuria— The Health Battery Workers Exposed to Cadmium Oxide dust. Ann Occup Hyg, 3:55-61, 1965.

Princi F. (1947). A study of industrial exposures to cadmium. *Journal of Industrial Hygiene and Toxicology, 29,* 315–320.

Pruszkowska E, Carnick G, and Slavin W. (1983). Direct determination of cadmium in urine with use of a stabilized temperature platform furnace and Zeeman background correction. *Clinical Chemistry*, 29, 477–480.

Roberts C and Clark J. (1986). Improved determination of cadmium in blood and plasma by flameless atomic absorption spectroscopy. *Bulletin of Environmental Contamination and Toxicology*, 36, 496–499.

Roelandts I. (1989). Biological reference materials. *Soectrochimica Acta, 44B, 281–290.*

Roels H, Buchet R, Lauwerys R, Bruaux P, Clays-Thoreau F, Laafontaine A, Overschelde J, and Verduyn J. (1978). Lead and cadmium absorption among children near a nonferrous metal plant. *Environmental Research*, *15*, 290–308.

Roels H, Djubgang J, Buchet J, Bernard A, and Lauwerys R. (1982). Evolution of cadmium-induced renal dysfunction in workers removed from exposure. Scandanavian Journal of Work and Environmental Health, 8, 191–200

Roels H, Lauwerys R, and Buchet J. (1989). Health significance of cadmium induced renal dysfunction: A five year follow-up. British Journal of Industrial Medicine, 46, 755– 764

Roels J, Lauwerys R, Buchet J, Bernard A, Chettle D, Harvey T, and Al-Haddad I. (1981). In vivo measurements of liver and kidney cadmium in workers exposed to this metal: Its significance with respect to cadmium in blood and urine. *Environmental Research*, *26*, 217–240.

Roels H, Lauwerys R, Buchet J, Bernard A, Lijnen P, and Houte G. (1990). Urinary kallikrein activity in workers exposed to cadmium, lead, or mercury vapor. *British Journal of Industrial Medicine*, 47, 331–337.

Sakurai H, Omae K, Toyama T, Higashi T, and Nakadate T. (1982). Cross-sectional study of pulmonary function in cadmium alloy workers. *Scandanavian Journal of Work and Environmental Health*, 8, 122–130.

Schardun G and van Epps L. (1987). B-2-microglobulin: Its significance in the evaluation of renal function. *Kidney International*, *32*, 635–641.

Shaikh Z, and Smith L. (1984). Biological indicators of cadmium exposure and toxicity. *Experentia*, 40, 36-43.

Smith J and Kench J. (1957). Observations on urinary cadmium and protein excretion in men exposed to cadmium oxide dust and fume. *British Journal of Industrial Medicine*, 14, 240-245.

Smith J, Kench J, and Lane R. (1955). Determination of Cadmium in urine and obser-

vations on urinary cadmium and protein excretion in men exposed to cadmium oxide dust. *British Journal of Industrial Medicine, 12,* 698-701.

SWRI (Southwest Research Institute). (1978). The distribution of cadmium and other metals in human tissues. Health Effects Research Lab, Research Triangle Park, NC, Population Studies Division. NTIS No. PB–285-200.

Stewart M and Hughes E. (1981). Urinary B-2-microglobulin in the biological monitoring of cadmium workers. *British Journal of Industrial Medicine*, *38*, 170–174.

Stoeppler K and Brandt M. (1980). Contributions to automated trace analysis. Part V. Determination of cadmium in whole blood and urine by electrothermal atomic absorption spectrophotometry. Fresenius' Zeitschrift fur Analytical Chemistry, 300, 372–380.

Takenaka et al. (1983). Carcinogencity of Cd Chloride Aerosols in White Rates. INCI 70: 367– 373, 1983.

Thun M, Osorio A, Schober S, Hannon W, Lewis B, and Halperin W. (1989). Nephropathy in cadmium workers: Assessment of risk from airborne occupational exposure to cadmium. *British Journal of Industrial Medicine*, 46, 689–697.

Thun M, Schnorr T, Smith A, Halperin W, and Lemen R. (1985). Mortality among a cohort of US cadmium production workers—an update. *Journal of the National Cancer Institute*, 74, 325–333.

Travis D and Haddock A. (1980). Interpretation of the observed age-dependency of cadmium body burdens in man. *Environmental Research*, 22, 46–60.

Tsuchiya K. (1967). Proteinuria of workers exposed to cadmium fume. *Archives of Environmental Health*, 14, 875–880.

Tsuchiya K. (1976). Proteinuria of cadmium workers. *Journal of Occupational Medicine, 18,* 463–470.

Tsuchiya K, Iwao S, Sugita M, Sakurai H. (1979). Increased urinary B-2-microglobulin in cadmium exposure: Dose-effect relationship and biological significance of B-2-microglobulin. *Environmental Health Perspectives*, 28, 147–153.

USEPA. (1985). Updated Mutagenicity and Carcinogenicity Assessments of Cd: Addendum to the Health Assessment Document for Cd (May 1981). Final Report. June 1985.

Vahter M and Friberg L. (1988). Quality control in integrated human exposure monitoring of lead and cadmium. *Fresenius' Zeitschrift fur Analytical Chemistry*, 332, 726-731.

Weber J. (1988). An interlaboratory comparison programme for several toxic substances in blood and urine. *The Science of the Total Environment, 71,* 111–123.

Weber J. (1991a). Accuracy and precision of trace metal determinations in biological fluids. In K. Subramanian, G. Iyengar, and K.

Okamot (Eds.), *Biological Trace Element Research*-Multidisciplinary Perspectives, ACS Symposium Series 445. Washington, DC: American Chemical Society.

Weber J. (1991b). Personal communication about interlaboratory program and shipping biological media samples for cadmium analyses.

yses. Wibowo A, Herber R, van Deyck W, and Zielhuis R. (1982). Biological assessment of exposure in factories with second degree usage of cadmium compounds. *International Archives of Occupational Environmental Health*, 49, 265–273.

Attachment 1: Nonmandatory Protocol for an Internal Quality Assurance/Quality Control Program

The following is an example of the type of internal quality assurance/quality control program that assures adequate control to satisfy OSHA requirements under this protocol. However, other approaches may also be acceptable.

As indicated in Section 3.3.1 of the protocol, the QA/QC program for CDB and CDU should address, at a minimum, the following:

- calibration;
- establishment of control limits;
- \bullet internal QC analyses and maintaining control; and
 - corrective action protocols.

This illustrative program includes both initial characterization runs to establish the performance of the method and ongoing analysis of quality control samples intermixed with compliance samples to maintain control.

Calibration

Before any analytical runs are conducted, the analytic instrument must be calibrated. This is to be done at the beginning of each day on which quality control samples and/or compliance samples are run. Once calibration is established, quality control samples or compliance samples may be run. Regardless of the type of samples run, every fifth sample must be a standard to assure that the calibration is holding.

Calibration is defined as holding if every standard is within plus or minus (±) 15% of its theoretical value. If a standard is more than plus or minus 15% of its theoretical value, then the run is out of control due to calibration error and the entire set of samples must either be reanalyzed after recalibrating or results should be recalculated based on a statistical curve derived from the measurement of all standards.

It is essential that the highest standard run is higher than the highest sample run. To assure that this is the case, it may be necessary to run a high standard at the end of the run, which is selected based on the results obtained over the course of the run. All standards should be kept fresh, and as they get old, they should be compared with new standards and replaced if they exceed the new standards by $\pm\,15\%$.

INITIAL CHARACTERIZATION RUNS AND ESTABLISHING CONTROL

A participating laboratory should establish four pools of quality control samples for each of the analytes for which determinations will be made. The concentrations of quality control samples within each pool are to be centered around each of the four target levels for the particular analyte identified in Section 4.4 of the protocol.

Within each pool, at least 4 quality control samples need to be established with varying concentrations ranging between plus or minus 50% of the target value of that pool. Thus for the medium-high cadmium in blood pool, the theoretical values of the quality control samples may range from 5 to 15 μ g/l, (the target value is 10 μ g/l). At least 4 unique theoretical values must be represented in this pool.

The range of theoretical values of plus or minus 50% of the target value of a pool means that there will be overlap of the pools. For example, the range of values for the medium-low pool for cadmium in blood is 3.5 to $10.5~\mu g/l$ while the range of values for the medium-high pool is 5 to $15~\mu g/l$. Therefore, it is possible for a quality control sample from the medium-low pool to have a higher concentration of cadmium than a quality control sample from the medium-high pool.

Quality control samples may be obtained as commercially available reference materials, internally prepared, or both. Internally prepared samples should be well characterized and traced or compared to a reference material for which a consensus value for concentration is available. Levels of analyte in the quality control samples must be concealed from the analyst prior to the reporting of analytical results. Potential sources of materials that may be used to construct quality control samples are listed in Section 3.3.1 of the protocol.

Before any compliance samples are analyzed, control limits must be established. Control limits should be calculated for every pool of each analyte for which determinations will be made and control charts should be kept for each pool of each analyte. A separate set of control charts and control limits should be established for each analytical instrument in a laboratory that will be used for analysis of compliance samples.

At the beginning of this QA/QC program, control limits should be based on the results of the analysis of 20 quality control samples from each pool of each analyte. For any given pool, the 20 quality control samples should be run on 20 different days. Although no more than one sample should be run from

any single pool on a particular day, a laboratory may run quality control samples from different pools on the same day. This constitutes a set of initial characterization runs.

For each quality control sample analyzed, the value F/T (defined in the glossary) should be calculated. To calculate the control limits for a pool of an analyte, it is first necessary to calculate the mean, \dot{X} , of the F/T values for each quality control sample in a pool and then to calculate its standard deviation σ . Thus, for the control limit for a pool, \dot{X} is calculated as:

$$\frac{\left(\sum \frac{F}{T}\right)}{N}$$

and σ is calculated as

$$\left[\frac{\sum \left(\frac{F}{T} - \overline{X}\right)^2}{N - 1}\right]^{\frac{1}{2}}$$

Where N is the number of quality control samples run for a pool.

The control limit for a particular pool is then given by the mean plus or minus 2 standard deviations $(X \pm 3\sigma)$.

The control limits may be no greater than 40% of the mean F/T value. If three standard deviations are greater than 40% of the mean F/T value, then analysis of compliance samples may not begin. Instead, an investigation into the causes of the large standard deviation should begin, and the inadequacies must be remedied. Then, control limits must be reestablished which will mean repeating the running 20 quality control samples from each pool over 20 days.

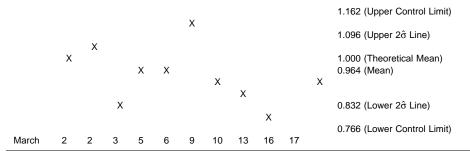
Internal Quality Control Analyses and Maintaining Control

Once control limits have been established for each pool of an analyte, analysis of compliance samples may begin. During any run of compliance samples, quality control samples are to be interspersed at a rate of no less than 5% of the compliance sample workload. When quality control samples are run, however, they should be run in sets consisting of one quality control sample from each pool. Therefore, it may be necessary, at times, to intersperse quality control samples at a rate greater than 5%.

There should be at least one set of quality control samples run with any analysis of compliance samples. At a minimum, for example, 4 quality control samples should be run even if only 1 compliance sample is run. Generally, the number of quality control samples that should be run are a multiple of four with the minimum equal to the smallest multiple of four that is greater than 5% of the total number of samples to be run. For example, if 300 compliance samples of an analyte are run, then at least 16 quality control samples should be run (16 is the smallest multiple of four that is greater than 15, which is 5% of 300).

Control charts for each pool of an analyte (and for each instrument in the laboratory to be used for analysis of compliance samples) should be established by plotting F/T versus date as the quality control sample results are reported. On the graph there should be lines representing the control limits for the pool, the mean F/T limits for the pool, and the theoretical F/T of 1.000. Lines representing plus or minus (±) $2\hat{\sigma}$ should also be represented on the charts. A theoretical example of a control chart is presented in Figure 1.

FIGURE 1—THEORETICAL EXAMPLE OF A CONTROL CHART FOR A POOL OF AN ANALYTE



¹Note that the value,"40%" may change over time as experience is gained with the program.

All quality control samples should be plotted on the chart, and the charts should be checked for visual trends. If a quality control sample falls above or below the control limits for its pool, then corrective steps must be taken (see the section on corrective actions below). Once a laboratory's program has been established, control limits should be updated every 2 months.

The updated control limits should be calculated from the results of the last 100 quality control samples run for each pool. If 100 quality control samples from a pool have not been run at the time of the update, then the limits should be based on as many as have been run provided at least 20 quality control samples from each pool have been run over 20 different days.

The trends that should be looked for on the control charts are:

- 1. 10 consecutive quality control samples falling above or below the mean;
- 2. 3 consecutive quality control samples falling more than 2σ from the mean (above or below the 2σ lines of the chart); or
- 3. the mean calculated to update the control limits falls more than 10% above or below the theoretical mean of 1.000.

If any of these trends is observed, then all analysis must be stopped, and an investigation into the causes of the errors must begin. Before the analysis of compliance samples may resume, the inadequacies must be remedied and the control limits must be reestablished for that pool of an analyte. Reestablishment of control limits will entail running 20 sets of quality control samples over 20 days.

Note that alternative procedures for defining internal quality control limits may also be acceptable. Limits may be based, for example, on proficiency testing, such as \pm 1 µg or 15% of the mean (whichever is greater). These should be clearly defined.

Corrective actions

Corrective action is the term used to describe the identification and remediation of

errors occurring within an analysis. Corrective action is necessary whenever the result of the analysis of any quality control sample falls outside of the established control limits. The steps involved may include simple things like checking calculations of basic instrument maintenance, or it may involve more complicated actions like major instrument repair. Whatever the source of error, it must be identified and corrected (and a Corrective Action Report (CAR) must be completed. CARs should be kept on file by the laboratory.

ATTACHMENT 2—CREATININE IN URINE (JAFFE PROCEDURE)

Intended use: The CREA pack is used in the Du Pont ACA® discrete clinical analyzer to quantitatively measure creatinine in serum and urine.

Summary: The CREA method employs a modification of the kinetic Jaffe reaction reported by Larsen. This method has been reported to be less susceptible than conventional methods to interference from non-creatinine, Jaffe-positive compounds.¹

A split sample comparison between the CREA method and a conventional Jaffe procedure on Autoanalyzer® showed a good correlation. (See Specific Performance Characteristics).

* Note: Numbered subscripts refer to the bibliography and lettered subscripts refer to footnotes.

Autoanalyzer,® is a registered trademark of Technicon Corp., Tarrytown, NY.

Principles of Procedure: In the presence of a strong base such as NaOH, picrate reacts with creatinine to form a red chromophore. The rate of increasing absorbance at 510 nm due to the formation of this chromophore during a 17.07-second measurement period is directly proportional to the creatinine concentration in the sample.

Creatinine + Picrate — NaOH — Red chromophore (absorbs at 510 nm)

Reagents:

Compart- ment ^a	Form	Ingredient	Quantity ^b
No. 2, 3, &	Liquid	Picrate	0.11 mmol.

Compart- ment a	Form	Ingredient	Quantity b
6	S Liquid		

- a. Compartments are numbered 1–7, with compartment #7 located closest to pack fill position #2.
 - b. Nominal value at manufacture.
- c. See Precautions.

Precautions: Compartment #6 contains 75μ L of 10 N NaOH; avoid contact; skin irritant; rinse contacted area with water. Comply with OSHA'S Bloodborne Pathogens Standard while handling biological samples (29 CFR 1910.1039).

Used packs contain human body fluids; handle with appropriate care.

FOR IN VITRO DIAGNOSTIC USE

Mixing and Diluting:

Mixing and diluting are automatically performed by the ACA® discrete clinical analyzer. The sample cup must contain sufficient quantity to accommodate the sample volume plus the "dead volume"; precise cup filling is not required.

SAMPLE CUP VOLUMES (µ L)

Applyzor	Stan	dard	Microsystem		
Analyzer	Dead	Total	Dead	Total	
II, III	120	3000	10	500	
IV, SX	120	3000	30	500	
V	90	3000	10	500	

Storage of Unprocessed Packs: Store at 2–8 $^{\circ}$ C. Do not freeze. Do not expose to temperatures above 35 $^{\circ}$ C or to direct sunlight.

Expiration: Refer to EXPIRATION DATE on the tray label.

Specimen Collection: Serum or urine can be collected and stored by normal procedures. 2

Known Interfering Substances³

• Serum Protein Influence—Serum protein levels exert a direct influence on the CREA assay. The following should be taken into account when this method is used for urine samples and when it is calibrated:

Aqueous creatinine standards or urine specimens will give CREA results depressed by approximately 0.7 mg/dL [62 μ mol/L]^d and will be less precise than samples containing more than 3 g/dL [30 g/L] protein.

All urine specimens should be diluted with an albumin solution to give a final protein concentration of at least 3 g/dL [30 g/L]. Du Pont Enzyme Diluent (Cat. #790035-901) may be used for this purpose.

- High concentration of endrogenous bilirubin (>20 mg/dL [>342 μ mol/L]) will give depressed CREA results (average depression 0.8 mg/dL [71 μ mol/L]).⁴
- \bullet Grossly hemolyzed (hemoglobin >100 mg/dL [>62 $\mu mol/L$]) or visibly lipemic specimens may cause falsely elevated CREA results. 5.6
- The following cephalosporin antibiotics do not interfere with the CREA method when present at the concentrations indicated. Systematic inaccuracies (bias) due to these substances are less than or equal to 0.1 mg/dL [8.84 µmol/L] at CREA concentrations of approximately 1 mg/dL [88 µmol/L].

Antibiotic	Peak seru	m level 7,8,9	Drug concentration	
Attibiotic	mg/dL	[mmol/L]	mg/dL	[mmol/L]
Cephaloridine	1.4	0.3	25	6.0
Cephalexin	0.6–2.0	0.2-0.6	25	7.2
Cephamandole	1.3-2.5	0.3-0.5	25	4.9
Cephapirin	2.0	D0.4	25	5.6
Cephradine	1.5-2.0	0.4-0.6	25	7.1
Cefazolin	2.5–5.0	0.55-1.1	50	11.0

• The following cephalosporin antibiotics have been shown to affect CREA results when present at the indicated concentra-

tions. System inaccuracies (bias) due to these substances are greater that 0.1 mg/dL [8.84 $\mu mol/L]$ at CREA concentrations of:

Antibiotic	Peak seru	m level ^{8,10}	Drug concentration		
Antibiotic	mg/dL	[mmol/L]	mg/dL	[mmol/L]	Effect
Cephalothin	1–6 2.0	0.2–1.5 0.5	100 5.0	25.2 1.2	

- The single wavelength measurement used in this method eliminates interference from chromophores whose 510 nm absorbance is constant throughout the measurement period.
- \bullet Each laboratory should determine the acceptability of its own blood collection tubes

and serum separation products. Variations in these products may exist between manufacturers and, at times, from lot to lot.

d. Systeme International d'unites (S.I. Units) are in brackets.

Procedure:

TEST MATERIALS

Item	II, III Du Pont Cat. No.	IV, SX Du Pont Cat. No.	V Du Pont Cat. No.
ACA® CREA Analytical Test Pack	701976901 710642901	701976901 710642901	701976901 713697901
Micro Sample System Kit and	702694901	710356901	NA
Micro Sample System Holders	702785000	NA	NA
Printer Paper	700036000	NA	NA
Thermal Printer Paper	NA	710639901	713645901
Du Pont Purified Water	704209901	710615901	710815901
Cell Wash Solution	701864901	710664901	710864901

Test Steps: The operator need only load the sample kit and appropriate test pack(s) into a properly prepared ACA® discrete clinical analyzer. It automatically advances the pack(s) through the test steps and prints a result(s). See the Instrument Manual of the ACA® analyzer for details of mechanical travel of the test pack(s).

Preset Creatinine (CREA)—Test Conditions

- Sample Volume: 200 μ L
- Diluent: Purified Water
- \bullet Temperature: 37.0 \pm 0.1 °C
- Reaction Period: 29 secondsType of Measurement: Rate
- Measurement Period: 17.07 seconds
- Wavelength: 510 nm
- Units: mg/dL [$\mu mol/L$]

CALIBRATION: The general calibration procedure is described in the Calibration/Verification chapter of the Manuals.

The following information should be considered when calibrating the CREA method.

- Reference Material: Protein containing primary standards or secondary calibrators such as Du Pont Elevated Chemistry Control (Cat. #790035903) and Normal Chemistry Control (Cat. •#790035905)s.
- Suggested Calibration Levels: 1,5,20, mg/ mL [88, 442, 1768 µmol/L].
- Calibration Scheme: 3 levels, 3 packs per level.
- Frequency: Each new pack lot. Every 3 months for any one pack lot.
- e. For the results in S.I. units $[\mu mol/L]$ the conversion factory is 88.4.

f. Refer to the Creatinine Standard Preparation and Calibration Procedure available on request from a Du Pont Representative.

g. If the Du Pont Chemistry Controls are being used, prepare them according to the instructions on the product insert sheets.

PRESET CREATININE (CREA) TEST CONDITIONS

Item	ACA® II ana- lyzer	ACA® III, IV, SX, V analyzer
Count by	One (1) [Five (5)]	NA
Decimal Point	0.0 mg/dL	000.0 mg/dL
Location	[000.0 µmol/L]	[000 µmol/L]
Assigned Starting.	999.8	-1.000 E1
Point or Off- set C _o .	[9823.]	[-8.840 E2]
Scale Factor or As- signed.	0.2000mg/dL/count h	2.004 E-1 h
Linear Term C ₁ h.	[0.3536 μmol/L/ count].	[1.772E1]

h. The preset scale factor (linear term) was derived from the molar absorptivity of the indicator and is based on an absorbance to activity relationship (sensitivity) of 0.596 (mA/min)/(U/L). Due to small differences in filters and electronic components between instruments, the actual scale factor (linear term) may differ slightly from that given above.

Quality Control: Two types of quality control procedures are recommended:

- General Instrument Check. Refer to the Filter Balance Procedure and the Absorbance Test Method described in the ACA Analyzer Instrument Manual. Refer also to the ABS Test Methodology literature.
- Creatinine Method Check. At least once daily run a CREA test on a solution of

known creatinine activity such as an assayed control or calibration standard other than that used to calibrate the CREA method. For further details review the Quality Assurance Section of the Chemistry Manual. The result obtained should fall within acceptable limits defined by the day-to-day variability of the system as measured in the user's laboratory. (See SPECIFIC PERFORMANCE CHARACTERISTICS for guidance.) If the result falls outside the laboratory's acceptable limits, follow the procedure outlined in the Chemistry Trouble-shooting Section of the Chemistry Manual.

A possible system malfunction is indicated when analysis of a sample with five consecutive test packs gives the following results:

Level	SD
1 mg/dL	>0.15 mg/dL
[88 μmol/L]	[>13 µmol/L]
20 mg/dL	>0.68 mg/dL
[1768 μmol/L]	[>60 µmol/L]

Results: The $\widetilde{ACA}^{\otimes}$ analyzer automatically calculates and prints the CREA result in mg/dL [μ mol/L].

Limitation of Procedure: Results >20 mg/dL $[1768\ \mu mol/L]:$

Dilute with suitable protein base diluent.
 Reassay. Correct for diluting before reporting.

The reporting system contains error messages to warn the operator of specific malfunctions. Any report slip containing a letter

code or word immediately following the numerical value should not be reported. Refer to the Manual for the definition of error codes.

Reference Interval

Serum: 11, i	
Males	0.8-1.3 md/dL
	[71–115 μ mol/L]
Females	0.6-1.0 md/dL
	[53–88 μ mol/L]
Urine: 12	
Males	0.6-2.5 g/24 hr
	[53-221 mmol/24 hr]
Females	0.6–1.5 g/24 hr
	[53-133 mmol/24 hr]

i. Reference interval data obtained from 200 apparently healthy individuals (71 males, 129 females) between the ages of 19 and 72.

Each laboratory should establish its own reference intervals for CREA as performed on the analyzer.

Specific Performance Characteristics j

REPRODUCIBILITY k

Material	Mean	Standard deviation (% CV)		
		Within-run	Between- day	
Lyophili-				
zed	1.3	0.05 (3.7)	0.05 (3.7)	
Control Lyophili-	[115]	[4.4]	[4.4]	
zed	20.6	0.12 (0.6)	0.37 (1.8)	
Control	[1821]	[10.6]	[32.7]	

CORRELATION—REGRESSION STATISTICS 1

Comparative method	Slope	Intercept	Correlation coefficient	n
Autoanalyzer®	1.03	0.03[2.7]	0.997	260

j. All specific performance characteristics tests were run after normal recommended equipment quality control checks were performed (see Instrument Manual).

k. Specimens at each level were analyzed in duplicate for twenty days. The within-run

and between-day standard deviations were calculated by the analysis of variance method.

l. Model equation for regression statistics is:

Result of ACA® Analyzer = Slope (Comparative method result) + intercept

Assay Range^m

 $\begin{array}{ll} m. \ \ See \ \ REPRODUCIBILITY \ \ for \ \ method \\ performance \ within \ the \ assay \ range. \end{array}$

0.0–20.0 mg/dl [0–1768 µmol]

Analytical Specificity

KNOWN INTERFERING SUB-STANCES section for details.

BIBLIOGRAPHY

¹Larsen, K, Clin Chem Acta 41, 209 (1972). ²Tietz, NW, Fundamentals of Clinical Chemistry, W. B. Saunders Co., Philadelphia,

PA, 1976, pp 47-52, 1211.

³Supplementary information pertaining to the effects of various drugs and patient conditions on in vivo or in vitro diagnostic levels can be found in "Drug Interferences with Clinical Laboratory Tests," Clin. Chem 21 (5) (1975), and "Effects of Disease on Clinical Laboratory Tests," Clin Chem, 26 (4) 1D-476D (1980)

⁴Watkins, R. Fieldkamp, SC, Thibert, RJ, and Zak, B, Clin Chem, 21, 1002 (1975). ⁵Kawas, EE, Richards, AH, and Bigger, R,

An Evaluation of a Kinetic Creatinine Test for the Du Pont ACA, Du Pont Company, Wilmington, DE (February 1973). (Reprints available from DuPont Company, Diagnostic

Systems) ⁶Westgard, JO, Effects of Hemolysis and Lipemia on ACA Creatinine Method, 0.200 µL, Sample Size, Du Pont Company, Wilmington, DE (October 1972).

⁷Physicians' Desk Reference, Medical Eco-

nomics Company, 33 Edition, 1979.

*Henry, JB, Clinical Diagnosis and Man-

agement by Laboratory Methods, W.B. Saunders Co., Philadelphia, PA 1979, Vol. III.

⁹Krupp, MA, Tierney, LM Jr., Jawetz, E, Roe, RI, Camargo, CA, Physicians Handbook, Lange Medical Publications, Los Altos, CA, 1982 pp 635-636.

¹⁰Sarah, AJ, Koch, TR, Drusano, GL, Celoxitin Falsely Elevates Creatinine Levels, JAMA 247, 205-206 (1982).

¹¹Gadsden, RH, and Phelps, CA, A Normal Range Study of Amylase in Urine and Serum on the Du Pont ACA, Du Pont Company, Wilmington, DE (March 1978). (Reprints available from DuPont Company, Diagnostic Systems)

¹² Dicht, JJ, Reference Intervals for Serum Amylase and Urinary Creatinine on the Du Pont ACA® Discrete Clinical Analyzer, Du Pont Company, Wilmington, DE (November

ATTACHMENT 3—ANALYSIS OF CREATININE FOR THE NORMALIZATION OF CADMIUM AND BETA-2-MICROGLOBULIN CONCENTRATIONS IN URINE (OSLTC PROCEDURE).

Matrix: Urine.

Target concentration: 1.1 g/L (this amount is representative of creatinine concentrations found in urine).

Procedure: A 1.0 mL aliquot of urine is passed through a C18 SEP-PAK® (Waters Associates). Approximately 30 mL of HPLC (high performance liquid chromatography) grade water is then run through the SEP-

PAK. The resulting solution is diluted to volume in a 100-mL volumetric flask and analyzed by HPLC using an ultraviolet (UV) detector.

Special requirements: After collection, samples should be appropriately stabilized for cadmium (Cd) analysis by using 10% high purity (with low Cd background levels) nitric acid (exactly 1.0 mL of 10% nitric acid per 10 mL of urine) or stabilized for Beta-2-Microglobulin (B2M) by taking to pH 7 with dilute NaOH (exactly 1.0 mL of 0.11 N NaOH per 10 mL of urine). If not immediately analyzed, the samples should be frozen and shipped by overnight mail in an insulated container.

Dated: January 1992.

David B. Armitage,

Duane Lee.

Chemists.

Organic Service Branch II, OSHA Technical Center, Salt Lake City, Utah

1. General Discussion

1.1 Background

1.1.1. History of procedure

Creatinine has been analyzed by several methods in the past. The earliest methods were of the wet chemical type. As an example, creatinine reacts with sodium picrate in basic solution to form a red complex, which is then and colorimetrically (Refs. 5.1. and 5.2.).

Since industrial hygiene laboratories will be analyzing for Cd and B2M in urine, they will be normalizing those concentrations to the concentration of creatinine in urine. A literature search revealed several HPLC methods (Refs. 5.3., 5.4., 5.5. and 5.6.) for creatinine in urine and because many industrial hygiene laboratories have HPLC equipment, it was desirable to develop an industrial hygiene HPLC method for creatinine in urine. The method of Hausen, Fuchs, and Wachter was chosen as the starting point for method development. SEP-PAKs were used for sample clarification and cleanup in this method to protect the analytical column. The urine aliquot which has been passed through the SEP-PAK is then analyzed by reverse-phase HPLC using ion-pair techniques.

This method is very similar to that of Ogata and Taguchi (Ref. 5.6.), except they used centrifugation for sample clean-up. It is also of note that they did a comparison of their HPLC results to those of the Jaffe method (a picric acid method commonly used in the health care industry) and found a linear relationship of close to 1:1. This indicates that either HPLC or colorimetric methods may be used to measure creatinine concentrations in urine.

1.1.2. Physical properties (Ref. 5.7.)

224

Molecular weight: 113.12

Molecular formula: C₄-H₇-N₃-0

Chemical name: 2-amino-1,5-dihydro-1-meth-

yl-4H-imidazol-4-one CAS No.: 60–27–5

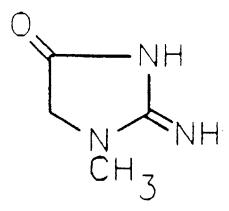
Melting point: 300 °C (decomposes)

Appearance: white powder

Solubility: soluble in water; slightly soluble in alcohol; practically insoluble in acetone, ether, and chloroform

1-methylglycocyamidine, Synonyms: methylhydantoin-2-imide

Structure: see Figure #1



Figure

1.2. Advantages

- 1.2.1. This method offers a simple, straightforward, and specific alternative method to the Jaffe method.
- 1.2.2. HPLC instrumentation is commonly found in many industrial hygiene labora-
 - 2. Sample stabilization procedure

2.1. Apparatus

Metal-free plastic container for urine sample.

2.2. Reagents

- 2.2.1. Stabilizing Solution—
 (1) Nitric acid (10%, high purity with low Cd background levels) for stabilizing urine for Cd analysis or
- (2) NaOH, 0.11 N, for stabilizing urine for B2M analysis.
- 2.2.2. HPLC grade water

2.3. Technique

2.3.1. Stabilizing solution is added to the urine sample (see section 2.2.1.). The stabilizing solution should be such that for each 10 mL of urine, add exactly 1.0 mL of stabilizer solution. (Never add water or urine to acid or base. Always add acid or base to water or urine.) Exactly 1.0 mL of 0.11 N NaOH added to 10 mL of urine should result in a pH of 7. Or add 1.0 mL of 10% nitric acid to 10 mL of urine.

- 2.3.2. After sample collection seal the plastic bottle securely and wrap it with an appropriate seal. Urine samples should be frozen and then shipped by overnight mail (if shipping is necessary) in an insulated container. (Do not fill plastic bottle too full. This will allow for expansion of contents during the freezing process.)
- 2.4. The Effect of Preparation and Stabilization Techniques on Creatinine Concentrations

Three urine samples were prepared by making one sample acidic, not treating a second sample, and adjusting a third sample to pH 7. The samples were analyzed in duplicate by two different procedures. For the first procedure a 1.0 mL aliquot of urine was put in a 100-mL volumetric flask, diluted to volume with HPLC grade water, and then analyzed directly on an HPLC. The other procedure used SEP-PAKs. The SEP-PAK was rinsed with approximately 5 mL of methanol followed by approximately 10 mL of HPLC grade water and both rinses were discarded. Then, 1.0 mL of the urine sample was put through the SEP-PAK, followed by 30 mL of HPLC grade water. The urine and water were transferred to a 100-mL volumetric flask, diluted to volume with HPLC grade water, and analyzed by HPLC. These three urine samples were analyzed on the day they were obtained and then frozen. The results show that whether the urine is acidic, untreated or adjusted to pH 7, the resulting answer for creatinine is essentially unchanged. The purpose of stabilizing the urine by making it acidic or neutral is for the analysis of Cd or B2M respectively.

COMPARISON OF PREPARATION & STABILIZATION **TECHNIQUES**

Sample	w/o SEP- PAK g/L creatinine	with SEP- PAK g/L creatinine
Acid	1.10 1.11 1.12 1.11 1.08 1.11	1.10 1.10 1.11 1.12 1.02 1.08

2.5. Storage

After 4 days and 54 days of storage in a freezer, the samples were thawed, brought to room temperature and analyzed using the same procedures as in section 2.4. The results of several days of storage show that the resulting answer of creatinine is essentially unchanged.

STORAGE DATA

	4 days		54 days	
Sample	w/o SEP- PAK g/L creatinine	with SEP- PAK g/L creatinine	w/o SEP- PAK g/L creatinine	with SEP- PAK g/L creatinine
Acid	1.09	1.09	1.08	1.09
Acid	1.10	1.10	1.09	1.10
Acid			1.09	1.09
Untreated	1.13	1.14	1.09	1.11
Untreated	1.15	1.14	1.10	1.10
Untreated			1.09	1.10
pH 7	1.14	1.13	1.12	1.12
pH 7	1.14	1.13	1.12	1.12
pH 7			1.12	1.12

2.6. Interferences

None.

- 2.7. Safety precautions
 - 2.7.1. Make sure samples are properly sealed and frozen before shipment to avoid leakage.
 - 2.7.2. Follow the appropriate shipping procedures.
 - The following modified special safety precautions are based on those ommended by the Centers for Disease Control (CDC) (Ref. 5.8.). and OSHA's Bloodborne Pathogens standard (29 CFR 1910.1039).
 - 2.7.3. Wear gloves, lab coat, and safety glasses while handling all human urine products. Disposable plastic, glass, and paper (pipet tips, gloves, etc.) that contact urine should be placed in a biohazard autoclave bag. These bags should be kept in appropriate containers until sealed and autoclaved. Wipe down all work surfaces with 10% sodium hypochlorite solution when work is finished.
 - 2.7.4. Dispose of all biological samples and diluted specimens in a biohazard autoclave bag at the end of the analytical run.
 - 2.7.5. Special care should be taken when handling and dispensing nitric acid. Always remember to add acid to water (or urine). Nitric acid is a corrosive chemical capable of severe eye and skin damage. Wear metal-free gloves, a lab coat, and safety glasses. If the nitric acid comes in contact with any part of the body, quickly wash with copious quantities of water for at least 15 minutes.
 - 2.7.6. Special care should be taken when handling and dispensing NaOH. Always remember to add base to water (or urine). NaOH can cause severe eye and skin damage. Always wear the appropriate gloves, a lab coat, and safety glasses. If the NaOH comes in contact with any part of the body, quickly wash

with copious quantities of water for at least 15 minutes.

3. Analytical procedure

3.1. Apparatus

- 3.1.1. A high performance liquid chromatograph equipped with pump, sample injector and UV detector.
- 3.1.2. A C18 HPLC column; 25 cm x 4.6 mm
- 3.1.3. An electronic integrator, or some other suitable means of determining analyte response.
- 3.1.4. Štripchart recorder.
- 3.1.5. C18 SEP-PAKs (Waters Associates) or equivalent.
- 3.1.6. Luer-lock syringe for sample preparation (5 mL or 10 mL).
- 3.1.7. Volumetric pipettes and flasks for standard and sample preparation.
- 3.1.8. Vacuum system to aid sample preparation (optional).
- 3.2. Reagents
- 3.2.1. Water, HPLC grade. 3.2.2. Methanol, HPLC grade.
- 3.2.3. PIC B-7® (Waters Associates) in small vials.
- Creatinine, anhydrous, Sigma hemical Corp., purity not listed.
 3.2.5. 1-Heptanesulfonic acid, sodium salt
- monohydrate.
- 3.2.6. Phosphoric acid.
- 3.2.7. Mobile phase. It can be prepared by mixing one vial of PIC B-7 into a 1 L solution of 50% methanol and 50% water. The mobile phase can also be made by preparing a solution that is 50% methanol and 50% water with 0.005M heptanesulfonic acid and adjusting the pH of the solution to 3.5 with phosphoric acid.
- 3.3. Standard preparation
- 3.3.1. Stock standards are prepared by weighing 10 to 15 mg of creatinine. This is transferred to a 25-mL volumetric flask and diluted to volume with HPLC grade water.

- 3.3.2. Dilutions to a working range of 3 to $35~\mu g/mL$ are made in either HPLC grade water or HPLC mobile phase (standards give the same detector response in either solution).
- 3.4. Sample preparation
 - 3.4.1. The C18 SEP-PAK is connected to a Luer-lock syringe. It is rinsed with 5 mL HPLC grade methanol and then 10 mL of HPLC grade water. These rinses are discarded.
 - 3.4.2. Exactly 1.0 mL of urine is pipetted into the syringe. The urine is put through the SEP-PAK into a suitable container using a vacuum system.
 - 3.4.3. The walls of the syringe are rinsed in several stages with a total of approximately 30 mL of HPLC grade water.

- These rinses are put through the SEP-PAK into the same container. The resulting solution is transferred to a 100-mL volumetric flask and then brought to volume with HPLC grade water.
- 3.5. Analysis (conditions and hardware are those used in this evaluation.)
 - 3.5.1. Instrument conditions

Column: Zorbax® ODS, 5–6 μm particle size; 25 cm x 4.6 mm I.D.

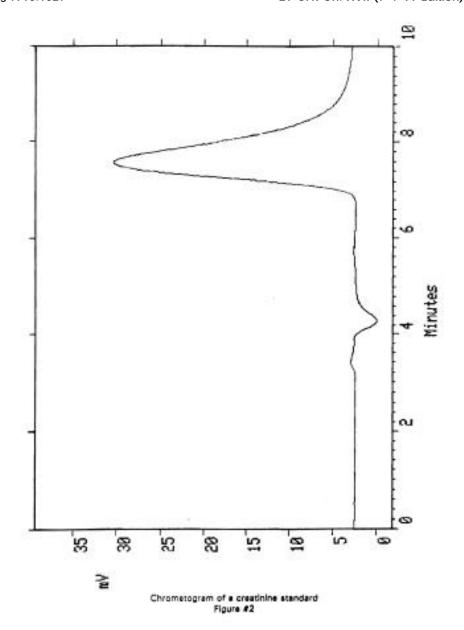
Mobile phase: See Section 3.2.7.

Detector: Dual wavelength UV; 229 nm (primary) 254 nm (secondary)

Flow rate: 0.7 mL/ minute Retention time: 7.2 minutes

Sensitivity: 0.05 AUFS Injection volume: 20µl

3.5.2. Chromatogram (see Figure #2)



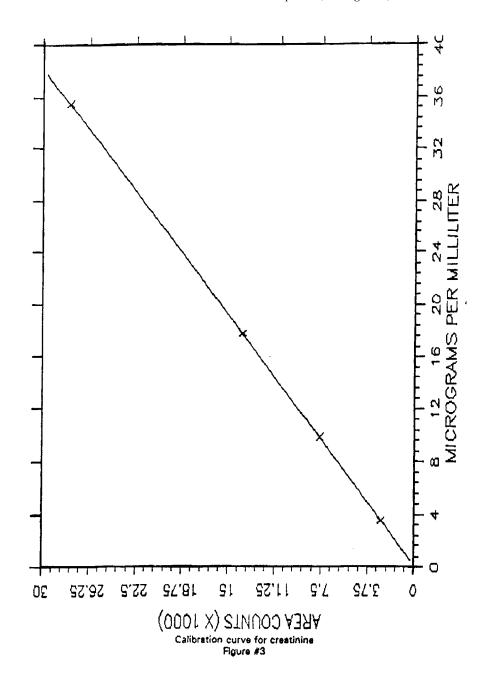
3.6. Interferences

- 3.6.1. Any compound that has the same retention time as creatinine and absorbs at 229 nm is an interference.
- 3.6.2. HPLC conditions may be varied to circumvent interferences. In addition, analysis at another UV wavelength (i.e.

254 nm) would allow a comparison of the ratio of response of a standard to that of a sample. Any deviations would indicate an interference.

3.7. Calculations

- 3.7.1. A calibration curve is constructed by plotting detector response versus standard concentration (See Figure #3).
- 3.7.2. The concentration of creatinine in a sample is determined by finding the concentration corresponding to its detector response. (See Figure #3).



29 CFR Ch. XVII (7-1-99 Edition)

§ 1910.1028

3.7.3. The µg/mL creatinine from section 3.7.2. is then multiplied by 100 (the dilution factor). This value is equivalent to the micrograms of creatinine in the 1.0 mL stabilized urine aliquot or the milligrams of creatinine per liter of urine. The desired units, g/L, is determined by the following relationship:

$$g/L = \frac{\mu g/mL}{1000} = \frac{mg/L}{1000}$$

3.7.4. The resulting value for creatinine is used to normalize the urinary concentration of the desired analyte (A) (Cd or B2M) by using the following formula.

$$\mu g \text{ A/g creatinine} = \frac{\mu g \text{ A/L (experimental)}}{g/L \text{ creatinine}}$$

Where A is the desired analyte. The protocol of reporting such normalized results is $\mu g\ A/g$ creatinine.

3.8. Safety precautions See section 2.7.

4. Conclusions

The determination of creatinine in urine by HPLC is a good alternative to the Jaffe method for industrial hygiene laboratories. Sample clarification with SEP-PAKs did not change the amount of creatinine found in urine samples. However, it does protect the analytical column. The results of this creatinine in urine procedure are unaffected by the pH of the urine sample under the conditions tested by this procedure. Therefore, no special measures are required for creatinine analysis whether the urine sample has been stabilized with 10% nitric acid for the Cd analysis or brought to a pH of 7 with 0.11 N NaOH for the B2M analysis.

5. References

- Clark, L.C.; Thompson, H.L.; Anal. Chem. 1949, 21, 1218.
- 5.2. Peters, J.H.; J. Biol. Chem. 1942, 146, 176.
- Hausen, V.A.; Fuchs, D.; Wachter, H.; J. Clin. Chem. Clin. Biochem. 1981, 19, 373–378.
- Clark, P.M.S.; Kricka L.J.; Patel, A.; J. Liq. Chrom. 1980, 3(7), 1031–1046.
- Ballerini, R.; Chinol, M.; Cambi, A.; J. Chrom. 1979, 179, 365–369.
- 5.6. Ogata, M.; Taguchi, T.; *Industrial Health* 1987, 25, 225–228.
- 5.7. "Merck Index", 11th ed.; Windholz, Martha Ed.; Merck: Rahway, N.J., 1989; p 403.
- 5.8. Kimberly, M.; "Determination of Cadmium in Urine by Graphite Furnace Atomic Absorption Spectrometry with Zeeman Background Correction.", Centers for Disease Control, Atlanta, Georgia, unpublished, update 1990.

[57 FR 42389, Sept. 14, 1992, as amended at 57 FR 49272, Oct. 30, 1992; 58 FR 21781, Apr. 23, 1993; 61 FR 5508, Feb. 13, 1996; 63 FR 1288, Jan. 8, 1998]

§1910.1028 Benzene.

- (a) Scope and application. (1) This section applies to all occupational exposures to benzene. Chemical Abstracts Service Registry No. 71-43-2, except as provided in paragraphs (a)(2) and (a)(3) of this section.
 - (2) This section does not apply to:
- (i) The storage, transportation, distribution, dispensing, sale or use of gasoline, motor fuels, or other fuels containing benzene subsequent to its final discharge from bulk wholesale storage facilities, except that operations where gasoline or motor fuels are dispensed for more than 4 hours per day in an indoor location are covered by this section.
- (ii) Loading and unloading operations at bulk wholesale storage facilities which use vapor control systems for all loading and unloading operations, except for the provisions of 29 CFR 1910.1200 as incorporated into this section and the emergency provisions of paragraphs (g) and (i)(4) of this section.
- (iii) The storage, transportation, distribution or sale of benzene or liquid mixtures containing more than 0.1 percent benzene in intact containers or in transportation pipelines while sealed in such a manner as to contain benzene vapors or liquid, except for the provisions of 29 CFR 1910.1200 as incorporated into this section and the emergency provisions of paragraphs (g) and (i)(4) of this section.
- (iv) Containers and pipelines carrying mixtures with less than 0.1 percent benzene and natural gas processing plants processing gas with less than 0.1 percent benzene.

(v) Work operations where the only exposure to benzene is from liquid mixtures containing 0.5 percent or less of benzene by volume, or the vapors released from such liquids until September 12, 1988; work operations where the only exposure to benzene is from liquid mixtures containing 0.3 percent or less of benzene by volume or the vapors released from such liquids from September 12, 1988, to September 12, 1989; and work operations where the only exposure to benzene is from liquid mixtures containing 0.1 percent or less of benzene by volume or the vapors released from such liquids after September 12, 1989; except that tire building machine operators using solvents with more than 0.1 percent benzene are covered by paragraph (i) of this sec-

(vi) Oil and gas drilling, production and servicing operations.

(vii) Coke oven batteries.

(3) The cleaning and repair of barges and tankers which have contained benzene are excluded from paragraph (f) methods of compliance, paragraph (e)(1) exposure monitoring-general, and paragraph (e)(6) accuracy of monitoring. Engineering and work practice controls shall be used to keep exposures below 10 ppm unless it is proven to be not feasible.

(b) Definitions.

Action level means an airborne concentration of benzene of 0.5 ppm calculated as an 8-hour time-weighted average.

Assistant Secretary means the Assistant Secretary of Labor for Occupational Safety and Health, U.S. Department of Labor, or designee.

Authorized person means any person specifically authorized by the employer whose duties require the person to enter a regulated area, or any person entering such an area as a designated representative of employees for the purpose of exercising the right to observe monitoring and measuring procedures under paragraph (l) of this section, or any other person authorized by the Act or regulations issued under the

Benzene (C_6 H_6) (CAS Registry No. 71–43–2) means liquefied or gaseous benzene. It includes benzene contained in liquid mixtures and the benzene vapors

released by these liquids. It does not include trace amounts of unreacted benzene contained in solid materials.

Bulk wholesale storage facility means a bulk terminal or bulk plant where fuel is stored prior to its delivery to wholesale customers.

Container means any barrel, bottle, can, cylinder, drum, reaction vessel, storage tank, or the like, but does not include piping systems.

Day means any part of a calendar day.

Director means the Director of the National Institute for Occupational Safety and Health, U.S. Department of Health and Human Services, or designee.

Emergency means any occurrence such as, but not limited to, equipment failure, rupture of containers, or failure of control equipment which may or does result in an unexpected significant release of benzene.

Employee exposure means exposure to airborne benzene which would occur if the employee were not using respiratory protective equipment.

Regulated area means any area where airborne concentrations of benzene exceed or can reasonably be expected to exceed, the permissible exposure limits, either the 8-hour time weighted average exposure of 1 ppm or the short-term exposure limit of 5 ppm for 15 minutes.

Vapor control system means any equipment used for containing the total vapors displaced during the loading of gasoline, motor fuel or other fuel tank trucks and the displacing of these vapors through a vapor processing system or balancing the vapor with the storage tank. This equipment also includes systems containing the vapors displaced from the storage tank during the unloading of the tank truck which balance the vapors back to the tank truck.

(c) Permissible exposure limits (PELs)—(1) Time-weighted average limit (TWA). The employer shall assure that no employee is exposed to an airborne concentration of benzene in excess of one part of benzene per million parts of air (1 ppm) as an 8-hour time-weighted average.

- (2) Short-term exposure limit (STEL). The employer shall assure that no employee is exposed to an airborne concentration of benzene in excess of five (5) ppm as averaged over any 15 minute period.
- (d) Regulated areas. (1) The employer shall establish a regulated area wherever the airborne concentration of benzene exceeds or can reasonably be expected to exceed the permissible exposure limits, either the 8-hour time weighted average exposure of 1 ppm or the short-term exposure limit of 5 ppm for 15 minutes.
- (2) Access to regulated areas shall be limited to authorized persons.
- (3) Regulated areas shall be determined from the rest of the workplace in any manner that minimizes the number of employees exposed to benzene within the regulated area.
- (e) Exposure monitoring—(1) General. (i) Determinations of employee exposure shall be made from breathing zone air samples that are representative of each employee's average exposure to airborne benzene.
- (ii) Representative 8-hour TWA employee exposures shall be determined on the basis of one sample or samples representing the full shift exposure for each job classification in each work area.
- (iii) Determinations of compliance with the STEL shall be made from 15 minute employee breathing zone samples measured at operations where there is reason to believe exposures are high, such as where tanks are opened, filled, unloaded or gauged; where containers or process equipment are opened and where benzene is used for cleaning or as a solvent in an uncontrolled situation. The employer may use objective data, such as measurements from brief period measuring devices, to determine where STEL monitoring is needed.
- (iv) Except for initial monitoring as required under paragraph (e)(2) of this section, where the employer can document that one shift will consistently have higher employee exposures for an operation, the employer shall only be required to determine representative employee exposure for that operation during the shift on which the highest exposure is expected.

- (2) Initial monitoring. (i) Each employer who has a place of employment covered under paragraph (a)(1) of this section shall monitor each of these workplaces and work operations to determine accurately the airborne concentrations of benzene to which employees may be exposed.
- (ii) The initial monitoring required under paragraph (e)(2)(i) of this section shall be completed by 60 days after the effective date of this standard or within 30 days of the introduction of benzene into the workplace. Where the employer has monitored within one year prior to the effective date of this standard and the monitoring satisfies all other requirements of this section, the employer may rely on such earlier monitoring results to satisfy the requirements of paragraph (e)(2)(i) of this section.
- (3) Periodic monitoring and monitoring frequency. (i) If the monitoring required by paragraph (e)(2)(i) of this section reveals employee exposure at or above the action level but at or below the TWA, the employer shall repeat such monitoring for each such employee at least every year.
- (ii) If the monitoring required by paragraph (e)(2)(i) of this section reveals employee exposure above the TWA, the employer shall repeat such monitoring for each such employee at least every six (6) months.
- (iii) The employer may alter the monitoring schedule from every six months to annually for any employee for whom two consecutive measurements taken at least 7 days apart indicate that the employee exposure has decreased to the TWA or below, but is at or above the action level.
- (iv) Monitoring for the STEL shall be repeated as necessary to evaluate exposures of employees subject to short term exposures.
- (4) Termination of monitoring. (i) If the initial monitoring required by paragraph (e)(2)(i) of this section reveals employee exposure to be below the action level the employer may discontinue the monitoring for that employee, except as otherwise required by paragraph (e)(5) of this section.
- (ii) If the periodic monitoring required by paragraph (e)(3) of this section reveals that employee exposures,

as indicated by at least two consecutive measurements taken at least 7 days apart, are below the action level the employer may discontinue the monitoring for that employee, except as otherwise required by paragraph (e)(5).

- (5) Additional monitoring. (i) The employer shall institute the exposure monitoring required under paragraphs (e)(2) and (e)(3) of this section when there has been a change in the production, process, control equipment, personnel or work practices which may result in new or additional exposures to benzene, or when the employer has any reason to suspect a change which may result in new or additional exposures.
- (ii) Whenever spills, leaks, ruptures or other breakdowns occur that may lead to employee exposure, the employer shall monitor (using area or personal sampling) after the cleanup of the spill or repair of the leak, rupture or other breakdown to ensure that exposures have returned to the level that existed prior to the incident.
- (6) Accuracy of monitoring. Monitoring shall be accurate, to a confidence level of 95 percent, to within plus or minus 25 percent for airborne concentrations of benzene.
- (7) Employee notification of monitoring results. (i) The employer shall, within 15 working days after the receipt of the results of any monitoring performed under this standard, notify each employee of these results in writing either individually or by posting of results in an appropriate location that is accessible to affected employees.
- (ii) Whenever the PELs are exceeded, the written notification required by paragraph (e)(7)(i) of this section shall contain the corrective action being taken by the employer to reduce the employee exposure to or below the PEL, or shall refer to a document available to the employee which states the corrective actions to be taken.
- (f) Methods of compliance—(1) Engineering controls and work practices. (i) The employer shall institute engineering controls and work practices to reduce and maintain employee exposure to benzene at or below the permissible exposure limits, except to the extent that the employer can establish that these controls are not feasible or where

the provisions of paragraph (f)(1)(iii) or (g)(1) of this section apply.

- (ii) Wherever the feasible engineering controls and work practices which can be instituted are not sufficient to reduce employee exposure to or below the PELs, the employer shall use them to reduce employee exposure to the lowest levels achievable by these controls and shall supplement them by the use of respiratory protection which complies with the requirements of paragraph (g) of this section.
- (iii) Where the employer can document that benzene is used in a work-place less than a total of 30 days per year, the employer shall use engineering controls, work practice controls or respiratory protection or any combination of these controls to reduce employee exposure to benzene to or below the PELs, except that employers shall use engineering and work practice controls, if feasible, to reduce exposure to or below 10 ppm as an 8-hour TWA.
- (2) Compliance program. (i) When any exposures are over the PEL, the employer shall establish and implement a written program to reduce employee exposure to or below the PEL primarily by means of engineering and work practice controls, as required by paragraph (f)(1) of this section.
- (ii) The written program shall include a schedule for development and implementation of the engineering and work practice controls. These plans shall be reviewed and revised as appropriate based on the most recent exposure monitoring data, to reflect the current status of the program.
- (iii) Written compliance programs shall be furnished upon request for examination and copying to the Assistant Secretary, the Director, affected employees and designated employee representatives.
- (g) Respiratory protection—(1) General. For employees who use respirators required by this section, the employer must provide respirators that comply with the requirements of this paragraph. Respirators must be used during:
- (i) Periods necessary to install or implement feasible engineering and work-practice controls.
- (ii) Work operations for which the employer establishes that compliance

with either the TWA or STEL through the use of engineering and work-practice controls is not feasible; for example, some maintenance and repair activities, vessel cleaning, or other operations for which engineering and workpractice controls are infeasible because exposures are intermittent and limited in duration.

(iii) Work operations for which feasible engineering and work-practice controls are not yet sufficient, or are not required under paragraph (f)(1)(iii) of this section, to reduce employee exposure to or below the PELs.

(iv) Emergencies.

(2) Respirator program. (i) The employer must implement a respiratory protection program in accordance with 29 CFR 1910.134 (b) through (d) (except (d)(1)(iii), (d)(3)(iii)(B)(1), and (2)), and (f) through (m).

- (ii) For air-purifying respirators, the employer must replace the air-purifying element at the expiration of its service life or at the beginning of each shift in which such elements are used, whichever comes first.
- (iii) If NIOSH approves an air-purifying element with an end-of-servicelife indicator for benzene, such an element may be used until the indicator shows no further useful life.
- (3) Respirator selection. (i) The employer must select the appropriate respirator from Table 1 of this section.
- (ii) Any employee who cannot use a negative-pressure respirator must be allowed to use a respirator with less breathing resistance, such as a powered air-purifying respirator or supplied-air respirator.

TABLE 1—RESPIRATORY PROTECTION FOR BENZENE

Airborne concentration of benzene or condition of use	Respirator type
(a) Less than or equal to 10 ppm(b) Less than or equal to 50 ppm	(1) Half-mask air-purifying respirator with organic vapor cartridge. (1) Full facepiece respirator with organic vapor cartridges. (1) Full facepiece gas mask with chin style canister.
(c) Less than or equal to 100 ppm(d) Less than or equal to 1,000 ppm(e) Greater than 1,000 ppm or unknown concentration.	(1) Full facepiece powered air-purifying respirator with organic vapor canister.¹ (1) Supplied air respirator with full facepiece in positive-pressure mode.
	(2) Full facepiece positive-pressure supplied-air respirator with auxiliary self-contained air supply.
(f) Escape	(1) Any organic vapor gas mask; or
(g) Firefighting	(2) Any self-contained breathing apparatus with full facepiece. (1) Full facepiece self-contained breathing apparatus in positive pressure mode.

¹Canisters must have a minimum service life of four (4) hours when tested at 150 ppm benzene, at a flow rate of 64 LPM, 25 deg. C, and 85% relative humidity for non-powered air purifying respirators. The flow rate shall be 115 LPM and 170 LPM respectively for tight fitting and loose fitting powered air-purifying respirators.

- (h) Protective clothing and equipment. Personal protective clothing and equipment shall be worn where appropriate to prevent eye contact and limit dermal exposure to liquid benzene. Protective clothing and equipment shall be provided by the employer at no cost to the employee and the employer shall assure its use where appropriate. Eye and face protection shall meet the requirements of 29 CFR 1910.133.
- (i) Medical surveillance—(1) General. (i) The employer shall make available a medical surveillance program for employees who are or may be exposed to benzene at or above the action level 30 or more days per year; for employees who are or may be exposed to benzene at or above the PELs 10 or more days

per year; for employees who have been exposed to more than 10 ppm of benzene for 30 or more days in a year prior to the effective date of the standard when employed by their current employer; and for employees involved in the tire building operations called tire building machine operators, who use solvents containing greater than 0.1 percent benzene.

- (ii) The employer shall assure that all medical examinations and procedures are performed by or under the supervision of a licensed physician and that all laboratory tests are conducted by an accredited laboratory.
- (iii) The employer shall assure that persons other than licensed physicians

who administer the pulmonary function testing required by this section shall complete a training course in spirometry sponsored by an appropriate governmental, academic or professional institution.

- (iv) The employer shall assure that all examinations and procedures are provided without cost to the employee and at a reasonable time and place.
- (2) Initial examination. (i) Within 60 days of the effective date of this standard, or before the time of initial assignment, the employer shall provide each employee covered by paragraph (i)(1)(i) of this section with a medical examination including the following elements:
- (A) A detailed occupational history which includes:
- (1) Past work exposure to benzene or any other hematological toxins,
- (2) A family history of blood dyscrasias including hematological neoplasms:
- (3) A history of blood dyscrasias including genetic hemoglobin abnormalities, bleeding abnormalities, abnormal function of formed blood elements;
- (4) A history of renal or liver dysfunction;
- (5) A history of medicinal drugs routinely taken;
- (6) A history of previous exposure to ionizing radiation and
- (7) Exposure to marrow toxins outside of the current work situation.
 - (B) A complete physical examination.
- (C) Laboratory tests. A complete blood count including a leukocyte count with differential, a quantitative thrombocyte count, hematocrit, hemoglobin, erythrocyte count and erythrocyte indices (MCV, MCH, MCHC). The results of these tests shall be reviewed by the examining physician.
- (D) Additional tests as necessary in the opinion of the examining physician, based on alterations to the components of the blood or other signs which may be related to benzene exposure; and
- (E) For all workers required to wear respirators for at least 30 days a year, the physical examination shall pay special attention to the cardiopulmonary system and shall include a pulmonary function test.
- (ii) No initial medical examination is required to satisfy the requirements of

- paragraph (i)(2)(i) of this section if adequate records show that the employee has been examined in accordance with the procedures of paragraph (i)(2)(i) of this section within the twelve months prior to the effective date of this standard.
- (3) Periodic examinations. (i) The employer shall provide each employee covered under paragraph (i)(1)(i) of this section with a medical examination annually following the previous examination. These periodic examinations shall incude at least the following elements:
- (A) A brief history regarding any new exposure to potential marrow toxins, changes in medicinal drug use, and the appearance of physical signs relating to blood disorders:
- (B) A complete blood count including a leukocyte count with differential, quantitative thrombocyte count, hemoglobin, hematocrit, erythrocyte count and erythrocyte indices (MCV, MCH, MCHC); and
- (C) Appropriate additional tests as necessary, in the opinion of the examining physician, in consequence of alterations in the components of the blood or other signs which may be related to benzene exposure.
- (ii) Where the employee develops signs and symptoms commonly associated with toxic exposure to benzene, the employer shall provide the employee with an additional medical examination which shall include those elements considered appropriate by the examining physician.
- (iii) For persons required to use respirators for at least 30 days a year, a pulmonary function test shall be performed every three (3) years. A specific evaluation of the cardiopulmonary system shall be made at the time of the pulmonary function test.
- (4) Emergency examinations. (i) In addition to the surveillance required by (i)(1)(i), if an employee is exposed to benzene in an emergency situation, the employer shall have the employee provide a urine sample at the end of the employee's shift and have a urinary phenol test performed on the sample within 72 hours. The urine specific gravity shall be corrected to 1.024.
- (ii) If the result of the urinary phenol test is below 75 mg phenol/L of urine, no further testing is required.

- (iii) If the result of the urinary phenol test is equal to or greater than 75 mg phenol/L of urine, the employer shall provide the employee with a complete blood count including an erythrocyte count, leukocyte count with differential and thrombocyte count at monthly intervals for a duration of three (3) months following the emergency exposure.
- (iv) If any of the conditions specified in paragraph (i)(5)(i) of this section exists, then the further requirements of paragraph (i)(5) of this section shall be met and the employer shall, in addition, provide the employees with periodic examinations if directed by the physician.
- (5) Additional examinations and referrals. (i) Where the results of the complete blood count required for the initial and periodic examinations indicate any of the following abnormal conditions exist, then the blood count shall be repeated within 2 weeks.
- (A) The hemoglobin level or the hematocrit falls below the normal limit [outside the 95% confidence interval (C.I.)] as determined by the laboratory for the particular geographic area and/or these indices show a persistent downward trend from the individual's pre-exposure norms; provided these findings cannot be explained by other medical reasons.
- (B) The thrombocyte (platelet) count varies more than 20 percent below the employee's most recent values or falls outside the normal limit (95% C.I.) as determined by the laboratory.
- (C) The leukocyte count is below $4,000~\rm per~mm^3$ or there is an abnormal differential count.
- (ii) If the abnormality persists, the examining physician shall refer the employee to a hematologist or an internist for further evaluation unless the physician has good reason to believe such referral is unnecessary. (See Appendix C for examples of conditions where a referral may be unnecessary.)
- (iii) The employer shall provide the hematologist or internist with the information required to be provided to the physician under paragraph (i)(6) of this section and the medical record required to be maintained by paragraph (k)(2)(ii) of this section.

- (iv) The hematologist's or internist's evaluation shall include a determination as to the need for additional tests, and the employer shall assure that these tests are provided.
- (6) Information provided to the physician. The employer shall provide the following information to the examining physician:
- (i) A copy of this regulation and its appendices;
- (ii) A description of the affected employee's duties as they relate to the employee's exposure;
- (iii) The employee's actual or representative exposure level:
- (iv) A description of any personal protective equipment used or to be used; and
- (v) Information from previous employment-related medical examinations of the affected employee which is not otherwise available to the examining physician.
- (7) Physician's written opinions. (i) For each examination under this section, the employer shall obtain and provide the employee with a copy of the examining physician's written opinion within 15 days of the examination. The written opinion shall be limited to the following information:
- (A) The occupationally pertinent results of the medical examination and tests;
- (B) The physician's opinion concerning whether the employee has any detected medical conditions which would place the employee's health at greater than normal risk of material impairment from exposure to benzene;
- (C) The physician's recommended limitations upon the employee's exposure to benzene or upon the employee's use of protective clothing or equipment and respirators.
- (D) A statement that the employee has been informed by the physician of the results of the medical examination and any medical conditions resulting from benzene exposure which require further explanation or treatment.
- (ii) The written opinion obtained by the employer shall not reveal specific records, findings and diagnoses that have no bearing on the employee's ability to work in a benzene-exposed workplace.

- (8) Medical removal plan. (i) When a physician makes a referral to a hematologist/internist as required under paragraph (i)(5)(ii) of this section, the employee shall be removed from areas where exposures may exceed the action level until such time as the physician makes a determination under paragraph (i)(8)(ii) of this section.
- (ii) Following the examination and evaluation by the hematologist/internist, a decision to remove an employee from areas where benzene exposure is above the action level or to allow the employee to return to areas where benzene exposure is above the action level shall be made by the physician in consultation with the hematologist/internist. This decision shall be communicated in writing to the employer and employee. In the case of removal, the physician shall state the required probable duration of removal from occupational exposure to benzene above the action level and the requirements for future medical examinations to review the decision.
- (iii) For any employee who is removed pursuant to paragraph (i)(8)(ii) of this section, the employer shall provide a follow-up examination. The physician, in consultation with the hematologist/internist, shall make a decision within 6 months of the date the employee was removed as to whether the employee shall be returned to the usual job or whether the employee should be removed permanently.
- (iv) Whenever an employee is temporarily removed from benzene exposure pursuant to paragraph (i)(8)(i) or (i)(8)(ii) of this section, the employer shall transfer the employee to a comparable job for which the employee is qualified (or can be trained for in a short period) and where benzene exposures are as low as possible, but in no event higher than the action level. The employer shall maintain the employee's current wage rate, seniority and other benefits. If there is no such job available, the employer shall provide medical removal protection benefits until such a job becomes available or for 6 months, whichever comes first.
- (v) Whenever an employee is removed permanently from benzene exposure based on a physician's recommendation pursuant to paragraph (i)(8)(iii) of this

- section, the employee shall be given the opportunity to transfer to another position which is available or later becomes available for which the employee is qualified (or can be trained for in a short period) and where benzene exposures are as low as possible but in no event higher than the action level. The employer shall assure that such employee suffers no reduction in current wage rate, seniority or other benefits as a result of the transfer.
- (9) Medical removal protection benefits.
 (i) The employer shall provide to an employee 6 months of medical removal protection benefits immediately following each occasion an employee is removed from exposure to benzene because of hematological findings pursuant to paragraphs (i)(8) (i) and (ii) of this section, unless the employee has been transferred to a comparable job where benzene exposures are below the action level.
- (ii) For the purposes of this section, the requirement that an employer provide medical removal protection benefits means that the employer shall maintain the current wage rate, seniority and other benefits of an employee as though the employee had not been removed
- (iii) The employer's obligation to provide medical removal protection benefits to a removed employee shall be reduced to the extent that the employee receives compensation for earnings lost during the period of removal either from a publicly or employerfunded compensation program, or from employment with another employer made possible by virtue of the employee's removal.
- (j) Communication of benzene hazards to employees—(1) Signs and labels. (i) The employer shall post signs at entrances to regulated areas. The signs shall bear the following legend:

DANGER
BENZENE
CANCER HAZARD
FLAMMABLE—NO SMOKING
AUTHORIZED PERSONNEL ONLY
RESPIRATOR REQUIRED

(ii) The employer shall ensure that lables or other appropriate forms of warning are provided for containers of benzene within the workplace. There is

no requirement to label pipes. The labels shall comply with the requirements of 29 CFR 1910.1200(f) and in addition shall include the following legend:

DANGER CONTAINS BENZENE CANCER HAZARD

- (2) Material safety data sheets. (i) Employers shall obtain or develop, and shall provide access to their employees, to a material safety data sheet (MSDS) which addresses benzene and complies with 29 CFR 1910.1200.
- (ii) Employers who are manufacturers or importers shall:
- (A) Comply with paragraph (a) of this section, and
- (B) Comply with the requirement in OSHA's Hazard Communication Standard, 29 CFR 1910.1200, that they deliver to downstream employers an MSDS which addresses benzene.
- (3) Information and training. (i) The employer shall provide employees with information and training at the time of their initial assignment to a work area where benzene is present. If exposures are above the action level, employees shall be provided with information and training at least annually thereafter.
- (ii) The training program shall be in accordance with the requirements of 29 CFR 1910.1200(h) (1) and (2), and shall include specific information on benzene for each category of information included in that section.
- (iii) In addition to the information required under 29 CFR 1910.1200, the employer shall:
- (A) Provide employees with an explanation of the contents of this section, including Appendices A and B, and indicate to them where the standard is available; and
- (B) Describe the medical surveillance program required under paragraph (i) of this section, and explain the information contained in Appendix C.
- (k) Recordkeeping—(1) Exposure measurements. (i) The employer shall establish and maintain an accurate record of all measurements required by paragraph (e) of this section, in accordance with 29 CFR 1910.20.
 - (ii) This record shall include:
- (A) The dates, number, duration, and results of each of the samples taken,

including a description of the procedure used to determine representative employee exposures;

- (B) Å description of the sampling and analytical methods used;
- (C) A description of the type of respiratory protective devices worn, if any; and
- (D) The name, social security number, job classification and exposure levels of the employee monitored and all other employees whose exposure the measurement is intended to represent.
- (iii) The employer shall maintain this record for at least 30 years, in accordance with 29 CFR 1910.20.
- (2) Medical surveillance. (i) The employer shall establish and maintain an accurate record for each employee subject to medical surveillance required by paragraph (i) of this section, in accordance with 29 CFR 1910.20.
 - (ii) This record shall include:
- (A) The name and social security number of the employee;
- (B) The employer's copy of the physician's written opinion on the initial, periodic and special examinations, including results of medical examinations and all tests, opinions and recommendations;
- (C) Any employee medical complaints related to exposure to benzene; (D) A copy of the information provided to the physician as required by paragraphs (i)(6) (ii) through (v) of this section; and
- (E) A copy of the employee's medical and work history related to exposure to benzene or any other hematologic toxins
- (iii) The employer shall maintain this record for at least the duration of employment plus 30 years, in accordance with 29 CFR 1910.20.
- (3) Availability. (i) The employer shall assure that all records required to be maintained by this section shall be made available upon request to the Assistant Secretary and the Director for examination and copying.
- (ii) Employee exposure monitoring records required by this paragraph shall be provided upon request for examination and copying to employees, employee representatives, and the Assistant Secretary in accordance with 29 CFR 1910.20 (a) through (e) and (g) through (i).

- (iii) Employee medical records required by this paragraph shall be provided upon request for examination and copying, to the subject employee, to anyone having the specific written consent of the subject employee, and to the Assistant Secretary in accordance with 29 CFR 1910.20.
- (4) *Transfer of records*. (i) The employer shall comply with the requirements involving transfer of records set forth in 29 CFR 1019.20(h).
- (ii) If the employer ceases to do business and there is no successor employer to receive and retain the records for the prescribed period, the employer shall notify the Director, at least three (3) months prior to disposal, and transmit them to the Director if required by the Director within that period.
- (l) Observation of monitoring—(1) Employee observation. The employer shall provide affected employees, or their designated representatives, an opportunity to observe the measuring or monitoring of employee exposure to benzene conducted pursuant to paragraph (e) of this section.
- (2) Observation procedures. When observation of the measuring or monitoring of employee exposure to benzene requires entry into areas where the use of protective clothing and equipment or respirators is required, the employer shall provide the observer with personal protective clothing and equipment or respirators required to be worn by employees working in the area, assure the use of such clothing and equipment or respirators, and require the observer to comply with all other applicable safety and health procedures.
- (m) Dates—(1) Effective date. The standard shall become effective December 10, 1987.
- (2) Start-up dates. (i) The requirements of paragraph (a) through (m) of this section, except the engineering control requirements of paragraph (f)(1) of this section shall be completed within sixty (60) days after the effective date of the standard.
- (ii) Engineering and work practice controls required by paragraph (f)(1) of this section shall be implemented no later than 2 years after the effective date of the standard.
- (iii) Coke and coal chemical operations may comply with paragraph

- (m)(2)(ii) of this section or alternately include within the compliance program required by paragraph (f)(2) of this section, a requirement to phase in engineering controls as equipment is repaired and replaced. For coke and coal chemical operations choosing the latter alternative, compliance with the engineering controls requirements of paragraph (f)(1) of this section shall be achieved no later than 5 years after the effective date of this standard and substantial compliance with the engineering control requirements shall be achieved within 3 years of the effective date of this standard.
- (n) Appendices. The information contained in Appendices A, B, C, and D is not intended, by itself, to create any additional obligations not otherwise imposed or to detract from any existing obligations. The protocols on respiratory fit testing in Appendix E are mandatory.

APPENDIX A TO §1910.1028—SUBSTANCE SAFETY DATA SHEET, BENZENE

I. SUBSTANCE IDENTIFICATION

- A. Substance: Benzene.
- B. Permissible Exposure: Except as to the use of gasoline, motor fuels and other fuels subsequent to discharge from bulk terminals and other exemptions specified in §1910.1028(a)(2):
- 1. Airborne: The maximum time-weighted average (TWA) exposure limit is 1 part of benzene vapor per million parts of air (1 ppm) for an 8-hour workday and the maximum short-term exposure limit (STEL) is 5 ppm for any 15-minute period.
- 2. Dermal: Eye contact shall be prevented and skin contact with liquid benzene shall be limited.
- C. Appearance and odor: Benzene is a clear, colorless liquid with a pleasant, sweet odor. The odor of benzene does not provide adequate warning of its hazard.

II. HEALTH HAZARD DATA

- A. Ways in which benzene affects your health. Benzene can affect your health if you inhale it, or if it comes in contact with your skin or eyes. Benzene is also harmful if you happen to swallow it.
- B. Effects of overexposure. 1. Short-term (acute) overexposure: If you are overexposed to high concentrations of benzene, well above the levels where its odor is first recognizable, you may feel breathless, irritable, euphoric, or giddy; you may experience irritation in eyes, nose, and respiratory tract.

You may develop a headache, feel dizzy, nauseated, or intoxicated. Severe exposures may lead to convulsions and loss of consciousness

2. Long-term (chronic) exposure. Repeated or prolonged exposure to benzene, even at relatively low concentrations, may result in various blood disorders, ranging from anemia to leukemia, an irreversible, fatal disease. Many blood disorders associated with benzene exposure may occur without symptoms.

III. PROTECTIVE CLOTHING AND EQUIPMENT

A. Respirators. Respirators are required for those operations in which engineering controls or work practice controls are not feasible to reduce exposure to the permissible level. However, where employers can document that benzene is present in the workplace less than 30 days a year, respirators may be used in lieu of engineering controls. If respirators are worn, they must have joint Mine Safety and Health Administration and the National Institute for Occupational Safety and Health (NIOSH) seal of approval, and cartridge or canisters must be replaced before the end of their service life, or the end of the shift, whichever occurs first. If you experience difficulty breathing while wearing a respirator, you may request a positive pressure respirator from your employer. must be thoroughly trained to use the assigned respirator, and the training will be provided by your employer.

B. *Protective Clothing.* You must wear appropriate protective clothing (such as boots, gloves, sleeves, aprons, etc.) over any parts of your body that could be exposed to liquid benzene.

C. Eye and Face Protection. You must wear splash-proof safety goggles if it is possible that benzene may get into your eyes. In addition, you must wear a face shield if your face could be splashed with benzene liquid.

IV. EMERGENCY AND FIRST AID PROCEDURES

A. Eye and face exposure. If benzene is splashed in your eyes, wash it out immediately with large amounts of water. If irritation persists or vision appears to be affected see a doctor as soon as possible.

B. Skin exposure. If benzene is spilled on your clothing or skin, remove the contaminated clothing and wash the exposed skin with large amounts of water and soap immediately. Wash contaminated clothing before you wear it again.

C. Breathing. If you or any other person breathes in large amounts of benzene, get the exposed person to fresh air at once. Apply artificial respiration if breathing has stopped. Call for medical assistance or a doctor as soon as possible. Never enter any vesel or confined space where the benzene concentration might be high without proper safety equipment and at least one other per-

son present who will stay outside. A life line should be used.

D. *Swallowing*. If benzene has been swallowed and the patient is conscious, do not induce vomiting. Call for medical assistance or a doctor immediately.

V. MEDICAL REQUIREMENTS

If you are exposed to benzene at a concentration at or above 0.5 ppm as an 8-hour time-weighted average, or have been exposed at or above 10 ppm in the past while employed by your current employer, your employer is required to provide a medical examination and history and laboratory tests within 60 days of the effective date of this standard and annually thereafter. These tests shall be provided without cost to you. In addition, if you are accidentally exposed to benzene (either by ingestion, inhalation, or skin/eye contact) under emergency conditions known or suspected to constitute toxic exposure to benzene, your employer is required to make special laboratory tests available to you.

VI. OBSERVATION OF MONITORING

Your employer is required to perform measurements that are representative of your exposure to benzene and you or your designated representative are entitled to observe the monitoring procedure. You are entitled to observe the steps taken in the measurement procedure, and to record the results obtained. When the monitoring procedure is taking place in an area where respirators or personal protective clothing and equipment are required to be worn, you or your representative must also be provided with, and must wear the protective clothing and equipment.

VII. Access to Records

You or your representative are entitled to see the records of measurements of your exposure to benzene upon written request to your employer. Your medical examination records can be furnished to yourself, your physician or designated representative upon request by you to your employer.

VIII. PRECAUTIONS FOR SAFE USE, HANDLING AND STORAGE

Benzene liquid is highly flammable. It should be stored in tightly closed containers in a cool, well ventilated area. Benzene vapor may form explosive mixtures in air. All sources of ignition must be controlled. Use nonsparking tools when opening or closing benzene containers. Fire extinguishers, where provided, must be readily available. Know where they are located and how to operate them. Smoking is prohibited in areas where benzene is used or stored. Ask your supervisor where benzene is used in your area and for additional plant safety rules.

APPENDIX B TO §1910.1028—SUBSTANCE TECHNICAL GUIDLINES, BENZENE

I. PHYSICAL AND CHEMICAL DATA

- Substance identification.
- 1. Synonyms: Benzol, benzole, coal naphtha, cyclohexatriene, phene, phenyl hydride, pyrobenzol. (Benzin, petroleum benzin and Benzine do not contain benzene).
- 2. Formula: C₆ H₆ (CAS Registry Number: 71 - 43 - 2)
- B. Physical data.
- 1. Boiling Point (760 mm Hg); 80.1 ° C (176 ° F)
- 2. Specific Gravity (water=1): 0.879
- 3. Vapor Density (air=1): 2.7
- 4. Melting Point: 5.5 ° C (42 ° F)
- 5. Vapor Pressure at 20 $^{\circ}$ C (68 $^{\circ}$ F): 75 mm Hg
- 6. Solubility in Water: .06%
- 7. Evaporation Rate (ether=1): 2.8
- 8. Appearance and Odor: Clear, colorless liquid with a distinctive sweet odor.

II. FIRE, EXPLOSION, AND REACTIVITY HAZARD DATA

A Fire

- 1. Flash Point (closed cup): -11 ° C (12 ° F)
- 2. Autoignition Temperature: 580 ° C (1076 °
- 3. Flammable limits in Air. % by Volume: Lower: 1.3%, Upper: 7.5%
- 4. Extinguishing Media: Carbon dioxide, dry chemical, or foam.
- 5. Special Fire-Fighting procedures: Do not use solid stream of water, since stream will scatter and spread fire. Fine water spray can be used to keep fire-exposed containers cool.
- 6. Unusual fire and explosion hazards: Benzene is a flammable liquid. Its vapors can form explosive mixtures. All ignition sources must be controlled when benzene is used, handled, or stored. Where liquid or vapor may be released, such areas shall be considered as hazardous locations. Benzene vapors are heavier than air; thus the vapors may travel along the ground and be ignited by open flames or sparks at locations remote from the site at which benzene is handled.
- 7. Benzene is classified as a 1 B flammable liquid for the purpose of conforming to the requirements of 29 CFR 1910.106. A concentration exceeding 3,250 ppm is considered a potential fire explosion hazard. Locations where benzene may be present in quantities sufficient to produce explosive or ignitable mixtures are considered Class I Group D for the purposes of conforming to the requirements of 29 CFR 1910.309.
 - B. Reactivity.
- 1. Conditions contributing to instability: Heat.
- 2. Incompatibility: Heat and oxidizing ma-

products: 3. Hazardous decomposition Toxic gases and vapors (such as carbon monoxide)

III. SPILL AND LEAK PROCEDURES

A. Steps to be taken if the material is released or spilled. As much benzene as possible should be absorbed with suitable materials, such as dry sand or earth. That remaining must be flushed with large amounts of water. Do not flush benzene into a confined space, such as a sewer, because of explosion danger. Remove all ignition sources. Ventilate enclosed places.

B. Waste disposal method. Disposal methods must conform to other jurisdictional regulations. If allowed, benzene may be disposed of: (a) By absorbing it in dry sand or earth and disposing in a sanitary landfill; (b) if small quantities, by removing it to a safe location from buildings or other combustible sources, pouring it in dry sand or earth and cautiously igniting it; and (c) if large quantities, by atomizing it in a suitable combustion chamber.

IV. MISCELLANEOUS PRECAUTIONS

A. High exposure to benzene can occur when transferring the liquid from one container to another. Such operations should be well ventilated and good work practices must be established to avoid spills.

B. Use non-sparking tools to open benzene containers which are effectively grounded and bonded prior to opening and pouring.

C. Employers must advise employees of all plant areas and operations where exposure to benzene could occur. Common operations in which high exposures to benzene may be encountered are: the primary production and utilization of benzene, and transfer of ben-

APPENDIX C TO § 1910.1028—MEDICAL SURVEILLANCE GUIDELINES FOR BENZENE

I. ROUTE OF ENTRY

Inhalation; skin absorption.

II. TOXICOLOGY

Benzene is primarily an inhalation hazard. Systemic absorption may cause depression of the hematopoietic system, pancytopenia, aplastic anemia, and leukemia. Inhalation of high concentrations can affect central nervous system function. Aspiration of small amounts of liquid benzene immediately causes pulmonary edema and hemorrhage of pulmonary tissue. There is some absorption through the skin. Absorption may be more rapid in the case of abraded skin, and benzene may be more readily absorbed if it is present in a mixture or as a contaminant in solvents which are readily absorbed. The defatting action of benzene may produce primary irritation due to repeated or prolonged

contact with the skin. High concentration are irritating to the eyes and the mucuous membranes of the nose, and respiratory tract.

III. SIGNS AND SYMPTOMS

Direct skin contact with benzene may cause erythema. Repeated or prolonged contact may result in drying, scaling dermatitis, or development of secondary skin infections. In addition, there is benzene absorption through the skin. Local effects of benzene vapor or liquid on the eye are slight. Only at very high concentrations is there any smarting sensation in the eye. Inhalation of high concentrations of benzene may have an initial stimulatory effect on the central nervous system characterized by exhilaration, nervous excitation, and/or giddiness, followed by a period of depression, drowsiness, or fatigue. A sensation of tightness in the chest accompanied by breathlessness may occur and ultimately the victim may lose consciousness. Tremors, convulsions and death may follow from respiratory paralysis or circulatory collapse in a few minutes to several hours following severe exposures.

The detrimental effect on the blood-forming system of prolonged exposure to small quantities of benzene vapor is of extreme importance. The hematopoietic system is the chief target for benzene's toxic effects which are manifested by alterations in the levels of formed elements in the peripheral blood. These effects have occurred at concentrations of benzene which may not cause irritation of mucous membranes, or any unpleasant sensory effects. Early signs and symptoms of benzene morbidity are varied, often not readily noticed and non-specific. Subjective complaints of headache, dizziness, and loss of appetite may precede or follow clinical signs. Rapid pulse and low blood pressure, in addition to a physical appearance of anemia, may accompany a subjective complaint of shortness of breath and excessive tiredness. Bleeding from the nose, gums, or mucous membranes, and the development of purpuric spots (small bruises) may occur as the condition progresses. Clinical evidence of leukopenia, anemia, and thrombocytopenia, singly or in combination, has been frequently reported among the first signs.

Bone marrow may appear normal, aplastic, or hyperplastic, and may not, in all situations, correlate with peripheral blood forming tissues. Because of variations in the susceptibility to benzene morbidity, there is no "typical" blood picture. The onset of effects of prolonged benzene exposure may be delayed for many months or years after the actual exposure has ceased and identification or correlation with benzene exposure must be sought out in the occupational history.

IV TREATMENT OF ACUTE TOXIC EFFECTS

Remove from exposure immediately. Make sure you are adequately protected and do not risk being overcome by fumes. Give oxygen or artificial resuscitation if indicated. Flush eyes, wash skin if contaminated and remove all contaminated clothing. Symptoms of intoxication may persist following severe exposures. Recovery from mild exposures is usually rapid and complete.

V. SURVEILLANCE AND PREVENTIVE CONSIDERATIONS

A. General

The principal effects of benzene exposure which form the basis for this regulation are pathological changes in the hematopoietic system, reflected by changes in the peripheral blood and manifesting clinically as pancytopenia, aplastic anemia, and leukemia. Consequently, the medical surveillance program is designed to observe, on a regular basis, blood indices for early signs of these effects, and although early signs of leukemia are not usually available, emerging diagnostic technology and innovative regimes make consistent surveillance for leukemia, as well as other hematopoietic effects, essential.

Initial examinations are to be provided within 60 days of the effective date of this standard, or at the time of initial assignment, and periodic examinations annually thereafter. There are special provisions for medical tests in the event of hematologic abnormalities or for emergency situations.

The blood values which require referral to a hematologist or internist are noted in the standard in paragraph (i)(5). The standard specifies that blood abnormalities that persist must be referred "unless the physician has good reason to believe such referral is unnecessary" (paragraph (i)(5)). Examples of conditions that could make a referral unnecessary despite abnormal blood limits are iron or folate deficiency, menorrhagia, or blood loss due to some unrelated medical abnormality.

Symptoms and signs of benzene toxicity can be non-specific. Only a detailed history and appropriate investigative procedures will enable a physician to rule out or confirm conditions that place the employee at increased risk. To assist the examining physician with regard to which laboratory tests are necessary and when to refer an employee to the specialist, OSHA has established the following guidelines.

B. Hematology Guidelines

A minimum battery of tests is to be performed by strictly standardized methods.

1. Red cell, white cell, platelet counts, white blood cell differential, hematacrit and

red cell indices must be performed by an accredited laboratory. The normal ranges for the red cell and white cell counts are influenced by altitude, race, and sex, and therefore should be determined by the accredited laboratory in the specific area where the tests are performed.

Either a decline from an absolute normal or an individual's base line to a subnormal value or a rise to a supra-normal value, are indicative of potential toxicity, particularly if all blood parameters decline. The normal total white blood count is approximately 7,200/mm³ plus or minus 3,000. For cigarette smokers the white count may be higher and the upper range may be 2,000 cells higher than normal for the laboratory. In addition, infection, allergies and some drugs may raise the white cell count. The normal platelet count is approximately 250,000 with a range of 140,000 to 400,000. Counts outside this range should be regarded as possible evidence of benzene toxicity.

Certain abnormalities found through routine screening are of greater significance in the benzene-exposed worker and require prompt consultation with a specialist, namely:

 $a.\ Thrombocy topenia.$

b. A trend of decreasing white cell, red cell, or platelet indices in an individual over time is more worrisome than an isolated abnormal finding at one test time. The importance of trend highlights the need to compare an individual's test results to baseline and/or previous periodic tests.

c. A constellation or pattern of abnormalities in the different blood indices is of more significance than a single abnormality. A low white count not associated with any abnormalities in other cell indices may be a normal statistical variation, whereas if the low white count is accompanied by decreases in the platelet and/or red cell indices, such a pattern is more likely to be associated with benzene toxicity and merits thorough investigation.

Anemia, leukopenia, macrocytosis or an abnormal differential white blood cell count should alert the physician to further investigate and/or refer the patient if repeat tests confirm the abnormalities. If routine screening detects an abnormality, follow-up tests which may be helpful in establishing the etiology of the abnormality are the peripheral blood smear and the reticulocyte count.

The extreme range of normal for reticulocytes is 0.4 to 2.5 percent of the red cells, the usual range being 0.5 to 1.2 percent of the red cells, but the typical value is in the range of 0.8 to 1.0 percent. A decline in reticulocytes to levels of less than 0.4 percent is to be regarded as possible evidence (unless another specific cause is found) of benzene toxicity requiring accelerated surveillance. An increase in reticulocyte levels to about 2.5 percent may also be consistent

with (but is not as characteristic of) benzene toxicity.

2. An important diagnostic test is a careful examination of the peripheral blood smear. As with reticulocyte count the smear should be with fresh uncoagulated blood obtained from a needle tip following venipuncture or from a drop of earlobe blood (capillary blood). If necessary, the smear may, under certain limited conditions, be made from a blood sample anticoagulated with EDTA (but never with oxalate or heparin). When the smear is to be prepared from a specimen of venous blood which has been collected by a commercial Vacutainer® type tube containing neutral EDTA, the smear should be made as soon as possible after the venesection. A delay of up to 12 hours is permissible between the drawing of the blood specimen into EDTA and the preparation of the smear if the blood is stored at refrigerator (not freezing) temperature.

3. The minimum mandatory observations to be made from the smear are:

a. The differential white blood cell count.

b. Description of abnormalities in the appearance of red cells.

c. Description of any abnormalities in the platelets.

d. A careful search must be made throughout of every blood smear for immature white cells such as band forms (in more than normal proportion, i.e., over 10 percent of the total differential count), any number of metamyelocytes, myelocytes or myeloblasts. Any nucleate or multinucleated red blood cells should be reported. Large "giant" platelets or fragments of megakaryocytes must be recognized.

An increase in the proportion of band forms among the neutrophilic granulocytes is an abnormality deserving special mention, for it may represent a change which should be considered as an early warning of benzene toxicity in the absence of other causative factors (most commonly infection). Likewise, the appearance of metamyelocytes, in the absence of another probable cause, is to be considered a possible indication of benzene-induced toxicity.

An upward trend in the number of basophils, which normally do not exceed about 2.0 percent of the total white cells, is to be regarded as possible evidence of benzene toxicity. A rise in the eosinophil count is less specific but also may be suspicious of toxicity if the rises above 6.0 percent of the total white count.

The normal range of monocytes is from 2.0 to 8.0 percent of the total white count with an average of about 5.0 percent. About 20 percent of individuals reported to have mild but persisting abnormalities caused by exposure to benzene show a persistent monocytosis. The findings of a monocyte count which persists at more than 10 to 12 percent of the normal white cell count (when the total count is

normal) or persistence of an absolute monocyte count in excess of 800/mm³ should be regarded as a possible sign of benzene-induced toxicity.

A less frequent but more serious indication of benzene toxicity is the finding in the peripheral blood of the so-called "pseudo" (or acquired) Pelger-Huet anomaly. In this anomaly many, or sometimes the majority, of the neutrophilic granulocytes possess two round nuclear segements—less often one or three round segments—rather than three normally elongated segments. When this anomaly is not hereditary, it is often but not invariably predictive of subsequent leukemia. However, only about two percent of patients who ultimately develop acute myelogenous leukemia show the acquired Pelger-Huet anomaly. Other tests that can be administered to investigate blood abnormalities are discussed below; however, such procedures should be undertaken by the hematologist.

An uncommon sign, which cannot be detected from the smear, but can be elicited by a "sucrose water test" of peripheral blood, is transient paroxysmal nocturnal hemoglobinuria (PNH), which may first occur insidiously during a period of established aplastic anemia, and may be followed within one to a few years by the appearance of rapidly fatal acute myelogenous leukemia. Clinical detection of PNH, which occurs in only one or two percent of those destined to have acute myelogenous leukemia, may be difficult; if the "sucrose water test" is positive, the somewhat more definitive Ham test, also known as the acid-serum hemolysis test, may provide confirmation.

e. Individuals documented to have developed acute myelogenous leukemia years after initial exposure to benzene may have progressed through a preliminary phase of hematologic abnormality. In some instances pancytopenia (i.e., a lowering in the counts of all circulating blood cells of bone marrow origin, but not to the extent implied by the term "aplastic anemia") preceded leukemia for many years. Depression of a single blood cell type or platelets may represent a harbinger of aplasia or leukemia. The finding of two or more cytopenias, or pancytopenia in a benzene-exposed individual, must be regarded as highly suspicious of more advanced reversible, although still toxicity. "Pancytopenia" coupled with the appearance of immature cells (myelocytes, myeloblasts, erythroblasts, etc.), with abnormal cells (pseudo Pelger-Huet anomaly, atypical nuclear heterochromatin, etc.), or unexplained elevations of white blood cells must be regarded as evidence of benzene overexposure unless proved otherwise. Many severely aplastic patients manifested the ominous finding of 5--10 percent myeloblasts in the marrow. occasional myeloblasts myelocytes in the blood and 20-30% monocytes. It is evident that isolated cytopenias, pancytopenias, and even aplastic anemias induced by benzene may be reversible and complete recovery has been reported on cessation of exposure. However, since any of these abnormalities is serious, the employee must immediately be removed from any possible exposure to benzene vapor. Certain tests may substantiate the employee's prospects for progression or regression. One such test would be an examination of the bone marrow, but the decision to perform a bone marrow aspiration or needle biopsy is made by the hematologist.

The findings of basophilic stippling in circulating red blood cells (usually found in 1 to 5% of red cells following marrow injury), and detection in the bone marrow of what are termed "ringed sideroblasts" must be taken seriously, as they have been noted in recent years to be premonitory signs of subsequent leukemia.

Recently peroxidase-staining of circulating or marrow neutrophil granulocytes, employ ing benzidine dihydrochloride, have revealed the disappearance of, or diminution in, peroxidase in a sizable proportion of granulocytes, and this has been reported as an early sign of leukemia. However, relatively few patients have been studied to date. Granulocyte granules are normally strongly peroxidase positive. A steady decline in leukocyte alkaline phosphatase has also been reported as suggestive of early acute leukemia. Exposure to benzene may cause an early rise in serum iron, often but not always associated with a fall in the reticulocyte count. Thus, serial measurements of serum iron levels may provide a means of determining whether or not there is a trend representing sustained suppression of erythropoiesis.

Measurement of serum iron, determination of peroxidase and of alkaline phosphatase activity in peripheral granulocytes can be performed in most pathology laboratories. Peroxidase and alkaline phosphatase staining are usually undertaken when the index of suspecion for leukemia is high.

APPENDIX D TO \$1910.1028—SAMPLING AND ANALYTICAL METHODS FOR BEN-ZENE MONITORING AND MEASURE-MENT PROCEDURES

Measurements taken for the purpose of determining employee exposure to benzene are best taken so that the representative average 8-hour exposure may be determined from a single 8-hour sample or two (2) 4-hour samples. Short-time interval samples (or grab samples) may also be used to determine average exposure level if a minimum of five measurements are taken in a random manner over the 8-hour work shift. Random sampling means that any portion of the work shift has the same change of being sampled

as any other. The arithmetic average of all such random samples taken on one work shift is an estimate of an employee's average level of exposure for that work shift. Air samples should be taken in the employee's breathing zone (air that would most nearly represent that inhaled by the employee). Sampling and analysis must be performed with procedures meeting the requirements of the standard.

There are a number of methods available for monitoring employee exposures to benzene. The sampling and analysis may be performed by collection of the benzene vaptor or charcoal absorption tubes, with subsequent chemical analysis by gas chromatography. Sampling and analysis may also be performed by portable direct reading instruments, real-time continuous monitoring systems, passive dosimeters or other suitable methods. The employer has the obligation of selecting a monitoring method which meets the accuracy and precision requirements of the standard under his unique field conditions. The standard requires that the method of monitoring must have an accuracy, to a 95 percent confidence level, of not less than plus or minus 25 percent for concentrations of benzene greater than or equal to 0.5 ppm.

The OSHA Laboratory modified NIOSH Method S311 and evaluated it at a benzene air concentration of 1 ppm. A procedure for determining the benzene concentration in bulk material samples was also evaluated. This work, reported in OSHA Laboratory Method No. 12, includes the following two analytical procedures:

I. OSHA Method 12 for Air Samples

Analyte: Benzene

Matrix: Air

Procedure: Adsorption on charcoal, desorption with carbon disulfide, analysis by GC.

Detection limit: 0.04 ppm

Recommended air volume and sampling rate: 10L to 0.2 L/min.

1. Principle of the Method.

- 1.1 A known volume of air is drawn through a charcoal tube to trap the organic vapors present.
- 1.2. The charcoal in the tube is transferred to a small, stoppered vial, and the anlyte is desorbed with carbon disulfide.
- 1.3. An aliquot of the desorbed sample is injected into a gas chromatograph.
- 1.4 The area of the resulting peak is determined and compared with areas obtained from standards.
- 2. Advantages and disadvantages of the method.
- 2.1 The sampling device is small, portable, and involved no liquids. Interferences are minimal, and most of those which do occur can be eliminated by altering chromatographic conditions. The samples

are analyzed by means of a quick, instrumental method.

2.2 The amount of sample which can be taken is limited by the number of milligrams that the tube will hold before overloading. When the sample value obtained for the backup section of the charcoal tube exceeds 25 percent of that found on the front section, the possibility of sample loss exists.

3. Apparatus.

- 3.1 A calibrated personal sampling pump whose flow can be determined within ±5 percent at the recommended flow rate.
- 3.2. Charcoal tubes: Glass with both ends flame sealed, 7 cm long with a 6-mm O.D. and a 4-mm I.D., containing 2 sections of 20/40 mesh activated charcoal separated by a 2-mm portion of urethane foam. The activated charcoal is prepared from coconut shells and is fired at 600 °C prior to packing. The adsorbing section contains 100 mg of charcoal, the back-up section 50 mg. A 3-mm portion of urethane foam is placed between the outlet end of the tube and the back-up section. A plug of silanized glass wool is placed in front of the adsorbing section. The pressure drop across the tube must be less than one inch of mercury at a flow rate of 1 liter per minute.
- 3.3. Ğas chromatograph equipped with a flame ionization detector.
- 3.4. Column (10-ft \times %-in stainless steel) packed with 80/100 Supelcoport coated with 20 percent SP 2100, 0.1 percent CW 1500.
- 3.5. An electronic integrator or some other suitable method for measuring peak area.
- 3.6. Two-milliliter sample vials with Teflon-lined caps.
- 3.7. Microliter syringes: 10-microliter (10- μ L syringe, and other convenient sizes for making standards, 1- μ L syringe for sample injections.
 - 3.8. Pipets: 1.0 mL delivery pipets
- 3.9. Volumetric flasks: convenient sizes for making standard solutions.

4. Reagents.

4.1. Chromatographic quality carbon disulfide (CS₂). Most commercially available carbon disulfide contains a trace of benzene which must be removed. It can be removed with the following procedure:

Heat under reflux for 2 to 3 hours, 500 mL of carbon disulfide, 10 mL concentrated sulfuric acid, and 5 drops of concentrated nitric acid. The benzene is converted to nitrobenzene. The carbon disulfide layer is removed, dried with anhydrous sodium sulfate, and distilled. The recovered carbon disulfide should be benzene free. (It has recently been determined that benzene can also be removed by passing the carbon disulfide through 13x molecular sieve).

- 4.2. Benzene, reagent grade.
- 4.3. p-Cymene, reagent grade, (internal standard).
- 4.4. Desorbing reagent. The desorbing reagent is prepared by adding 0.05 mL of p-cymene per milliliter of carbon disulfide. (The

internal standard offers a convenient means correcting analytical response for slight inconsistencies in the size of sample injections. If the external standard technique is preferred, the internal standard can be eliminated).

- $4.5.\ Purified\ GC\ grade\ helium,\ hydrogen$ and air.
 - 5. Procedure.
- 5.1. Cleaning of equipment. All glassware used for the laboratory analysis should be properly cleaned and free of organics which could interfere in the analysis.
- 5.2. Calibration of personal pumps. Each pump must be calibrated with a representative charcoal tube in the line.
 - 5.3. Collection and shipping of samples.
- 5.3.1. Immediately before sampling, break the ends of the tube to provide an opening at least one-half the internal diameter of the tube (2 mm).
- 5.3.2. The smaller section of the charcoal is used as the backup and should be placed nearest the sampling pump.
- 5.3.3. The charcoal tube should be placed in a vertical position during sampling to minimize channeling through the charcoal.
- 5.3.4 Air being sampled should not be passed through any hose or tubing before entering the charcoal tube.
- 5.3.5. A sample size of 10 liters is recommended. Sample at a flow rate of approximately 0.2 liters per minute. The flow rate should be known with an accuracy of at least ±5 percent.
- 5.3.6. The charcoal tubes should be capped with the supplied plastic caps immediately after sampling.
- 5.3.7. Submit at least one blank tube (a charcoal tube subjected to the same handling procedures, without having any air drawn through it) with each set of samples.
- 5.3.8. Take necessary shipping and packing precautions to minimize breakage of samples.
 - 5.4. Analysis of samples.
- 5.4.1. Preparation of samples. In preparation for analysis, each charcoal tube is scored with a file in front of the first section of charcoal and broken open. The glass wool is removed and discarded. The charcoal in the first (larger) section is transferred to a 2-ml vial. The separating section of foam is removed and discarded; the second section is transferred to another capped vial. These two sections are analyzed separately.
- 5.4.2. Desorption of samples. Prior to analysis, 1.0 mL of desorbing solution is pipetted into each sample container. The desorbing solution consists of $0.05~\mu L$ internal standard per mL of carbon disulfide. The sample vials are capped as soon as the solvent is added. Desorption should be done for 30 minutes with occasional shaking.
- 5.4.3. GC conditions. Typical operating conditions for the gas chromatograph are:

- $1.30\ \mathrm{mL/min}$ (60 psig) helium carrier gas flow.
- $2.30\ \mathrm{mL/min}$ (40 psig) hydrogen gas flow to detector.
- 3.240 mL/min (40 psig) air flow to detector.
- 4.150 ° C injector temperature.
- 5.250 ° C detector temperature.
- 6.100 ° C column temperature.
- 5.4.4. Injection size. Î µ L.
- 5.4.5. Measurement of area. The peak areas are measured by an electronic integrator or some other suitable form of area measurement.
- 5.4.6. An internal standard procedure is used. The integrator is calibrated to report results in ppm for a 10 liter air sample after correction for desorption efficiency.
 - 5.5. Determination of desorption efficiency.
- 5.5.1. Importance of determination. The desorption efficiency of a particular compound can vary from one laboratory to another and from one lot of chemical to another. Thus, it is necessary to determine, at least once, the percentage of the specific compound that is removed in the desorption process, provided the same batch of charcoal is used.
- 5.5.2. Procedure for determining desorption efficiency. The reference portion of the charcoal tube is removed. To the remaining portion, amounts representing 0.5X, 1X, and 2X and (X represents target concentration) based on a 10 L air sample are injected into several tubes at each level. Dilutions of benzene with carbon disulfide are made to allow injection of measurable quantities. These tubes are then allowed to equilibrate at least overnight. Following equilibration they are analyzed following the same procedure as the samples. Desorption efficiency is determined by dividing the amount of benzene found by amount spiked on the tube.
- 6. Calibration and standards. A series of standards varying in concentration over the range of interest is prepared and analyzed under the same GC conditions that will be used on the samples. A calibration curve is prepared by plotting concentration (μ g/mL) versus peak area.
- 7. Calculations. Benzene air concentration can be calculated from the following equation:

 $mg/m^3=(A)(B)/(C)(D)$

Where: A=µg/mL benzene, obtained from the calibration curve

B=desorption volume (1 mL)

C=Liters of air sampled D=desorption efficiency

The concentration in mg/m^3 can be converted to ppm (at 25° and 760 mm) with following equation:

 $ppm = (mg/m^3)(24.46)/(78.11)$

Where: 24.46=molar volume of an ideal gas 25 $^{\circ}$ C and 760 mm 78.11=molecular weight of benzene

8. Backup Data.

8.1 Detection limit—Air Samples.

The detection limit for the analytical procedure is 1.28 ng with a coefficient of variation of 0.023 at this level. This would be equivalent to an air concentration of 0.04 ppm for a 10 L air sample. This amount provided a chromatographic peak that could be identifiable in the presence of possible interferences. The detection limit data were obtained by making 1 μL injections of a 1.283 μg/mL standard.

Injection	Area Count	
1	655.4 617.5 662.0 641.1 636.4 629.2	X=640.2 SD=14.9 CV=0.023

8.2. Pooled coefficient of variation-Air Samples. The pooled coefficient of variation for the analytical procedure was determined by 1 μL replicate injections of analytical standards. The standards were 16.04, 32.08, and 64.16 µg/mL, which are equivalent to 0.5, 1.0, and 2.0 ppm for a 10 L air sample respectively.

Injection	Area Counts				
Injection	0.5 ppm	1.0 ppm	2.0 ppm		
1	3996.5	8130.2	16481		
	4059.4	8235.6	16493		
	4052.0	8307.9	16535		
	4027.2	8263.2	16609		
	4046.8	8291.1	16552		
$\begin{array}{l} 6 \\ \bar{X} = \\ \text{SD} = \\ \text{CV} = \\ \bar{\text{C}} \bar{\text{V}} = 0.008 \end{array}$	4137.9	8288.8	16618		
	4053.3	8254.0	16548.3		
	47.2	62.5	57.1		
	0.0116	0.0076	0.0034		

8.3. Storage data—Air Samples

Samples were generated at 1.03 ppm benzene at 80% relative humidity, 22 ° C, and 643 mm. All samples were taken for 50 minutes at 0.2 L/min. Six samples were analyzed immediately and the rest of the samples were divided into two groups by fifteen samples each. One group was stored at refrigerated temperature of $-25\,^{\circ}$ C, and the other group was stored at ambient temperature (approximately 23 $^{\circ}$ C). These samples were analyzed over a period of fifteen days. The results are tabulated below.

PERCENT RECOVERY

Day analyzed	Refrigerated			P	mbien	i
0	97.4	98.7	98.9	97.4	98.7	98.9
0	97.1	100.6	100.9	97.1	100.6	100.9
2	95.8	96.4	95.4	95.4	96.6	96.9
5	93.9	93.7	92.4	92.4	94.3	94.1
9	93.6	95.5	94.6	95.2	95.6	96.6
13	94.3	95.3	93.7	91.0	95.0	94.6

PERCENT RECOVERY—Continued

Day analyzed	Refrigerated			Ambient		
15	96.8	95.8	94.2	92.9	96.3	95.9

8.4. Desorption data.

Samples were prepared by injecting liquid benzene onto the A section of charcoal tubes. Samples were prepared that would be equivalent to 0.5, 1.0, and 2.0 ppm for a 10 L air sam-

PERCENT RECOVERY

Sample	0.5 ppm	1.0 ppm	2.0 ppm
1	99.4	98.8	99.5
	99.5	98.7	99.7
	99.2	98.6	99.8
	99.4	99.1	100.0
	99.2	99.0	99.7
	99.8	99.1	99.9
	99.4	98.9	99.8
	0.22	0.21	0.18
	0.0022	0.0021	0.0018

8.5. Carbon disulfide.

Carbon disulfide from a number of sources was analyzed for benzene contamination. The results are given in the following table. The benzene contamiant can be removed with the procedures given in section 4.1.

Sample	μg Ben- zene/mL	ppm equiva- lent (for 10 L air sample)	
Aldrich Lot 83017 Baker Lot 720364 Baker Lot 822351 Malinkrodt Lot WEMP Malinkrodt Lot WDSJ Malinkrodt Lot WHGA Treated CS ₂	4.20 1.01 1.01 1.74 5.65 2.90	0.13 0.03 0.03 0.05 0.18 0.09	

II. OSHA LABORATORY METHOD No. 12 FOR BULK SAMPLES

Analyte: Benzene.

Matrix: Bulk Samples. Procedure: Bulk Samples are analyzed directly by high performance liquid chromatography (HPLC).

Detection limits: 0.01% by volume.

- 1. Principle of the method.
 1.1. An aliquot of the bulk sample to be analyzed is injected into a liquid chro-
- matograph.

 1.2. The peak area for benzene is determined and compared to areas obtained from standards.
- 2. Advantages and disadvantages of the method.
- 2.1. The analytical procedure is quick, sensitive, and reproducible.
- 2.2. Reanalysis of samples is possible.
- 2.3. Interferences can be circumvented by proper selection of HPLC parameters.

- 2.4. Samples must be free of any particulates that may clog the capillary tubing in the liquid chromatograph. This may require distilling the sample or clarifying with a clarification kit
 - 3. Apparatus
- 3.1. Liquid chromatograph equipped with a UV detector.
- 3.2. HPLC Column that will separate benzene from other components in the bulk sample being analyzed. The column used for validation studies was a Waters uBondapack C18, $30~\rm cm~x~3.9~mm$.
- 3.3. A clarification kit to remove any particulates in the bulk if necessary.
- 3.4. A micro-distillation apparatus to distill any samples if necessary.
- 3.5. An electronic integrator or some other suitable method of measuring peak areas.
- 3.6. Microliter syringes— $10~\mu L$ syringe and other convenient sizes for making standards. $10~\mu L$ syringe for sample injections.
- 3.7. Volumetric flasks, 5 mL and other convenient sizes for preparing standards and making dilutions.
 - 4. Reagents.
- 4.1. Benzene, reagent grade.
- 4.2. HPLC grade water, methyl alcohol, and isopropyl alcohol.
- 5. Collection and shipment of samples.
- 5.1. Samples should be transported in glass containers with Teflon-lined caps.
- 5.2. Samples should not be put in the same container used for air samples.
 - 6. Analysis of samples.
 - 6.1. Sample preparation.
- If necessary, the samples are distilled or clarified. Samples are analyzed undiluted. If the benzene concentration is out of the working range, suitable dilutions are made with isopropyl alcohol.
 - 6.2. HPLC conditions.
- The typical operating conditions for the high performance liquid chromatograph are:

 1. Mobile phase—Methyl alcohol/water, 50/

29 CFR Ch. XVII (7-1-99 Edition)

- Analytical wavelength—254 nm
 Injection size—10 μL
- 6.3. Measurement of peak area and calibration.

Peak areas are measured by an integrator or other suitable means. The integrator is calibrated to report results % in benzene by volume.

7. Calculations.

Since the integrator is programmed to report results in % benzene by volume in an undiluted sample, the following equation is used:

% Benzene by Volume=A x B

Where: A=% by volume on report

B=Dilution Factor

(B=1 for undiluted sample)

8. Backup Data.

8.1. Detection limit—Bulk Samples.

The detection limit for the analytical procedure for bulk samples is 0.88 μg , with a coefficient of variation of 0.019 at this level. This amount provided a chromatographic peak that could be identifiable in the presence of possible interferences. The detection limit date were obtained by making 10 μL injections of a 0.10% by volume standard.

Injection	Area Count	
2		X=44040.1 SD=852.5
6	42724	CV=0.019

8.2. Pooled coefficient of variation—Bulk Samples.

The pooled coefficient of variation for analytical procedure was determined by 50 μ L replicate injections of analytical standards. The standards were 0.01, 0.02, 0.04, 0.10, 1.0, and 2.0% benzene by volume.

AREA COUNT (PERCENT)

Injection No.	0.01	0.02	0.04	0.10	1.0	2.0
1	45386	84737	166097	448497	4395380	9339150
	44241	84300	170832	441299	4590800	9484900
	43822	83835	164160	443719	4593200	9557580
	44062	84381	164445	444842	4642350	9677060
$\begin{array}{lll} 5 & \dots &$	44006	83012	168398	442564	4646430	9766240
	42724	81957	173002	443975	4646260	
	44040.1	83703.6	167872	444149	4585767	9564986
SD = CV = CV =	852.5 0.0194 0.017	1042.2 0.0125	3589.8 0.0213	2459.1 0.0055	96839.3 0.0211	166233 0.0174

[52 FR 34562, Sept. 11, 1987, as amended at 54 FR 24334, June 7, 1989; 61 FR 5508, Feb. 13, 1996; 63 FR 1289, Jan. 8, 1998; 63 FR 20099, Apr. 23, 1998]

§1910.1029 Coke oven emissions.

(a) *Scope and application*. This section applies to the control of employee exposure to coke oven emissions, except

that this section shall not apply to working conditions with regard to which other Federal agencies exercise statutory authority to prescribe or enforce standards affecting occupational safety and health.

(b) *Definitions*. For the purpose of this section:

Authorized person means any person specifically authorized by the employer whose duties require the person to enter a regulated area, or any person entering such an area as a designated representative of employees for the purpose of exercising the opportunity to observe monitoring and measuring procedures under paragraph (n) of this section.

Beehive oven means a coke oven in which the products of carbonization other than coke are not recovered, but are released into the ambient air.

Coke oven means a retort in which coke is produced by the destructive distillation or carbonization of coal.

Coke oven battery means a structure containing a number of slot-type coke ovens.

Coke oven emissions means the benzene-soluble fraction of total particulate matter present during the destructive distillation or carbonization of coal for the production of coke.

Director means the Director, National Institute for Occupational Safety and Health, U.S. Department of Health, Education, and Welfare, or his or her designee.

Emergency means any occurrence such as, but not limited to, equipment failure which is likely to, or does, result in any massive release of coke oven emissions.

Existing coke oven battery means a battery in operation or under construction on January 20, 1977, and which is not a rehabilitated coke oven battery.

Rehabilitated coke oven battery means a battery which is rebuilt, overhauled, renovated, or restored such as from the pad up, after January 20, 1977.

Secretary means the Secretary of Labor, U.S. Department of Labor, or his or her designee.

Stage charging means a procedure by which a predetermined volume of coal in each larry car hopper is introduced into an oven such that no more than two hoppers are discharging simultaneously.

Sequential charging means a procedure, usually automatically timed, by which a predetermined volume of coal in each larry car hopper is introduced into an oven such that no more than two hoppers commence or finish discharging simultaneously although, at some point, all hoppers are discharging simultaneously.

Pipeline charging means any apparatus used to introduce coal into an oven which uses a pipe or duct permanently mounted onto an oven and through which coal is charged.

Green plush means coke which when removed from the oven results in emissions due to the presence of unvolatilized coal.

(c) Permissible exposure limit. The employer shall assure that no employee in the regulated area is exposed to coke oven emissions at concentrations greater than 150 micrograms per cubic meter of air (150 μ g/m ³), averaged over any 8-hour period.

(d) Regulated areas. (1) The employer shall establish regulated areas and shall limit access to them to authorized persons.

(2) The employer shall establish the following as regulated areas:

(i) The coke oven battery including topside and its machinery, pushside and its machinery, coke side and its machinery, and the battery ends; the wharf; and the screening station;

(ii) The beehive oven and its machinery.

(e) Exposure monitoring and measurement—(1) Monitoring program. (i) Each employer who has a place of employment where coke oven emissions are present shall monitor employees employed in the regulated area to measure their exposure to coke oven emissions.

(ii) The employer shall obtain measurements which are representative of each employee's exposure to coke oven emissions over an eight-hour period. All measurements shall determine exposure without regard to the use of respiratory protection.

(iii) The employer shall collect fullshift (for at least seven continuous hours) personal samples, including at least one sample during each shift for

each battery and each job classification within the regulated areas including at least the following job classifications:

- (a) Lidman:
- (b) Tar chaser;
- (c) Larry car operator;
- (d) Luterman;
- (e) Machine operator, coke side;
- (f) Benchman, coke side;
- (g) Benchman, pusher side;
- (h) Heater:
- (i) Quenching car operator;
- (j) Pusher machine operator;
- (k) Screening station operator;
- (1) Wharfman;
- (m) Oven patcher;
- (n) Oven repairman;
- (o) Spellman; and
- (p) Maintenance personnel.
- (iv) The employer shall repeat the monitoring and measurements required by this paragraph (e)(1) at least every three months.
- (2) Redetermination. Whenever there has been a production, process, or control change which may result in new or additional exposure to coke oven emissions, or whenever the employer has any other reason to suspect an increase in employee exposure, the employer shall repeat the monitoring and measurements required by paragraph (e)(1) of this section for those employees affected by such change or increase.
- (3) Employee notification. (i) The employer shall notify each employee in writing of the exposure measurements which represent that employe's exposure within five working days after the receipt of the results of measurements required by paragraphs (e)(1) and (e)(2) of this section.
- (ii) Whenever such results indicate that the representative employee exposure exceeds the permissible exposure limit, the employer shall, in such notification, inform each employee of that fact and of the corrective action being taken to reduce exposure to or below the permissible exposure limit.
- (4) Accuracy of measurement. The employer shall use a method of monitoring and measurement which has an accuracy (with a confidence level of 95%) of not less than plus or minus 35% for concentrations of coke oven emissions greater than or equal to 150 μg/m³.

- (f) *Methods of compliance.* The employer shall control employee exposure to coke oven emmissions by the use of engineering controls, work practices and respiratory protection as follows:
- (1) Priority of compliance methods—(i) Existing coke oven batteries. (a) The employer shall institute the engineering and work practice controls listed in paragraphs (f)(2), (f)(3) and (f)(4) of this section in existing coke oven batteries at the earliest possible time, but not later than January 20, 1980, except to the extent that the employer can establish that such controls are not feasible. In determining the earliest possible time for institution of engineering and work practice controls, the requirement, effective August 27, 1971, to implement feasible administrative or engineering controls to reduce exposures to coal tar pitch volatiles, shall be considered. Wherever the engineering and work practice controls which can be instituted are not sufficient to reduce employee exposures to or below the permissible exposure limit, the employer shall nonetheless use them to reduce exposures to the lowest level achievable by these controls and shall supplement them by the use of respiratory protection which complies with the requirements of paragraph (g) of this section.
- (b) The engineering and work practice controls required under paragraphs (f)(2), (f)(3) and (f)(4) of this section are minimum requirements generally applicable to all existing coke oven batteries. If, after implementing all controls required by paragraphs (f)(2), (f)(3) and (f)(4) of this section, or after January 20, 1980, whichever is sooner, employee exposures still exceed the permissible exposure limit, employers shall implement any other engineering and work practice controls necessary to reduce exposure to or below the permissible exposure limit except to the extent that the employer can establish that such controls are not feasible. Whenever the engineering and work practice controls which can be instituted are not sufficient to reduce employee exposures to or below the permissible exposure limit, the employer shall nonetheless use them to reduce

exposures to the lowest level achievable by these controls and shall supplement them by the use of respiratory protection which complies with the requirements of paragraph (g) of this sec-

(ii) New or rehabilitated coke oven batteries. (a) The employer shall institute the best available engineering and work practice controls on all new or rehabilitated coke oven batteries to reduce and maintain employee exposures at or below the permissible exposure limit, except to the extent that the employer can establish that such controls are not feasible. Wherever the engineering and work practice controls which can be instituted are not sufficient to reduce employee exposures to or below the permissible exposure limit, the employer shall nonetheless use them to reduce exposures to the lowest level achievable by these controls and shall supplement them by the use of respiratory protection which complies with the requirements of paragraph (g) of this section.

(b) If, after implementing all the engineering and work practice controls required by paragraph (f)(1)(ii)(a) of this section, employee exposures still exceed the permissible exposure limit, the employer shall implement any other engineering and work practice controls necessary to reduce exposure to or below the permissible exposure limit except to the extent that the employer can establish that such controls are not feasible. Wherever the engineering and work practice controls which can be instituted are not sufficient to reduce employee exposures to or below the permissible exposure limit, the employer shall nonetheless use them to reduce exposures to the lowest level achievable by these controls and shall supplement them by the use of respiratory protection which complies with the requirements of paragraph (g) of this section.

(iii) Beehive ovens. (a) The employer shall institute engineering and work practice controls on all beehive ovens at the earliest possible time to reduce and maintain employee exposures at or below the permissible exposure limit, except to the extent that the employer can establish that such controls are not feasible. In determining the ear-

liest possible time for institution of engineering and work practice controls, the requirement, effective August 27, 1971, to implement feasible administrative or engineering controls to reduce exposures to coal tar pitch volatiles, shall be considered. Wherever the engineering and work practice controls which can be instituted are not sufficient to reduce employee exposures to below the permissible exposure limit, the employer shall nonetheless use them to reduce exposures to the lowest level achievable by these controls and shall supplement them by the use of respiratory protection which complies with the requirements of paragraph (g) of this section.

(b) If, after implementing all engineering and work practice controls required by paragraph (f)(1)(iii)(a) of this section, employee exposures still exceed the permissible exposure limit, the employer shall implement any other engineering and work practice controls necessary to reduce exposures to or below the permissible exposure limit except to the extent that the employer can establish that such controls are not feasible. Whenever the engineering and work practice controls which can be instituted are not sufficient to reduce employee exposures to or below the permissible exposure limit, the employer shall nonetheless use them to reduce exposures to the lowest level achievable by these controls and shall supplement them by the use of respiratory protection which complies with the requirements of paragraph (g) of this section.

(2) Engineering controls—(i) Charging. The employer shall equip and operate existing coke oven batteries with all of the following engineering controls to control coke oven emissions during charging operations:

(a) One of the following methods of charging:

(1) Stage charging as described in paragraph (f)(3)(i)(b) of this section; or

(2) Sequential charging as described in paragraph (f)(3)(i)(b) of this section except that paragraph (f)(3)(i)(b)(3)(iv) of this section does not apply to sequential charging; or

(3) Pipeline charging or other forms of enclosed charging in accordance with paragraph (f)(2)(i) of this section,

except that paragraphs (f)(2)(i)(b), (d), (e), (f) and (h) of this section do not apply;

- (b) Drafting from two or more points in the oven being charged, through the use of double collector mains, or a fixed or moveable jumper pipe system to another oven, to effectively remove the gases from the oven to the collector mains;
- (c) Aspiration systems designed and operated to provide sufficient negative pressure and flow volume to effectively move the gases evolved during charging into the collector mains, including sufficient steam pressure, and steam jets of sufficient diameter;
- (d) Mechanical volumetric controls on each larry car hopper to provide the proper amount of coal to be charged through each charging hole so that the tunnel head will be sufficient to permit the gases to move from the oven into the collector mains;
- (e) Devices to facilitate the rapid and continuous flow of coal into the oven being charged, such as stainless steel liners, coal vibrators or pneumatic shells:
- (f) Individually operated larry car drop sleeves and slide gates designed and maintained so that the gases are effectively removed from the oven into the collector mains;
- (g) Mechanized gooseneck and standpipe cleaners;
- (h) Air seals on the pusher machine leveler bars to control air infiltration during charging; and
- (i) Roof carbon cutters or a compressed air system or both on the pusher machine rams to remove roof carbon
- (ii) *Coking.* The employer shall equip and operate existing coke oven batteries with all of the following engineering controls to control coke oven emissions during coking operations;
- (a) A pressure control system on each battery to obtain uniform collector main pressure;
- (b) Ready access to door repair facilities capable of prompt and efficient repair of doors, door sealing edges and all door parts;
- (c) An adequate number of spare doors available for replacement purposes;

- (d) Chuck door gaskets to control chuck door emissions until such door is repaired, or replaced; and
 - (e) Heat shields on door machines.
- (3) Work practice controls—(i) Charging. The employer shall operate existing coke oven batteries with all of the following work practices to control coke oven emissions during the charging operation:
- (a) Establishment and implementation of a detailed, written inspection and cleaning procedure for each battery consisting of at least the following elements:
- (1) Prompt and effective repair or replacement of all engineering controls;
- (2) Inspection and cleaning of goosenecks and standpipes prior to each charge to a specified minimum diameter sufficient to effectively move the evolved gases from the oven to the collector mains;
- (3) Inspection for roof carbon buildup prior to each charge and removal of roof carbon as necessary to provide an adequate gas channel so that the gases are effectively moved from the oven into the collector mains;
- (4) Inspection of the steam aspiration system prior to each charge so that sufficient pressure and volume is maintained to effectively move the gases from the oven to the collector mains;
- (5) Inspection of steam nozzles and liquor sprays prior to each charge and cleaning as necessary so that the steam nozzles and liquor sprays are clean;
- (6) Inspection of standpipe caps prior to each charge and cleaning and luting or both as necessary so that the gases are effectively moved from the oven to the collector mains; and
- (7) Inspection of charging holes and lids for cracks, warpage and other defects prior to each charge and removal of carbon to prevent emissions, and application of luting material to standpipe and charging hole lids where necessary to obtain a proper seal.
- (b) Establishment and implementation of a detailed written charging procedure, designed and operated to eliminate emissions during charging for each battery, consisting of at least the following elements:
- (1) Larry car hoppers filled with coal to a predetermined level in accordance

- with the mechanical volumetric controls required under paragraph (f)(2)(i)(d) of this section so as to maintain a sufficient gas passage in the oven to be charged;
- (2) The larry car aligned over the oven to be charged, so that the drop sleeves fit tightly over the charging holes; and
- (3) The oven charged in accordance with the following sequence of requirements:
 - (i) The aspiration system turned on;
- (ii) Coal charged through the outermost hoppers, either individually or together depending on the capacity of the aspiration system to collect the gases involved;
- (iii) The charging holes used under paragraph (f)(3)(i)(b)(3)(ii) of this section relidded or otherwise sealed off to prevent leakage of coke oven emissions;
- (*iv*) If four hoppers are used, the third hopper discharged and relidded or otherwise sealed off to prevent leakage of coke oven emissions;
- (v) The final hopper discharged until the gas channel at the top of the oven is blocked and then the chuck door opened and the coal leveled;
- (vi) When the coal from the final hopper is discharged and the leveling operation complete, the charging hole relidded or otherwise sealed off to prevent leakage of coke oven emissions; and
- (vii) The aspiration system turned off only after the charging holes have been closed.
- (c) Establishment and implementation of a detailed written charging procedure, designed and operated to eliminate emissions during charging of each pipeline or enclosed charged battery.
- (ii) *Coking.* The employer shall operate existing coke oven batteries pursuant to a detailed written procedure established and implemented for the control of coke oven emissions during coking, consisting of at least the following elements:
- (a) Checking oven back pressure controls to maintain uniform pressure conditions in the collecting main;
- (b) Repair, replacement and adjustment of oven doors and chuck doors and replacement of door jambs so as to

- provide a continuous metal-to-metal fit;
- (c) Cleaning of oven doors, chuck doors and door jambs each coking cycle so as to provide an effective seal;
- (d) An inspection system and corrective action program to control door emissions to the maximum extent possible; and
- (e) Luting of doors that are sealed by luting each coking cycle and reluting, replacing or adjusting as necessary to control leakage.
- (iii) *Pushing.* The employer shall operate existing coke oven batteries with the following work practices to control coke oven emissions during pushing operations:
- (a) Coke and coal spillage quenched as soon as practicable and not shoveled into a heated oven; and
- (b) A detailed written procedure for each battery established and implemented for the control of emissions during pushing consisting of the following elements:
- (1) Dampering off the ovens and removal of charging hole lids to effectively control coke oven emissions during the push;
- (2) Heating of the coal charge uniformly for a sufficient period so as to obtain proper coking including preventing green pushes;
- (3) Prevention of green pushes to the maximum extent possible;
- (4) Inspection, adjustment and correction of heating flue temperatures and defective flues at least weekly and after any green push, so as to prevent green pushes;
- (5) Cleaning of heating flues and related equipment to prevent green pushes, at least weekly and after any green push.
- (iv) Maintenance and repair. The employer shall operate existing coke oven batteries pursuant to a detailed written procedure of maintenance and repair established and implemented for the effective control of coke oven emissions consisting of the following elements:
- (a) Regular inspection of all controls, including goosenecks, standpipes, standpipe caps, charging hold lids and castings, jumper pipes and air seals for cracks, misalignment or other defects

and prompt implementation of the necessary repairs as soon as possible;

(b) Maintaining the regulated area in a neat, orderly condition free of coal and coke spillage and debris;

(c) Regular inspection of the damper system, aspiration system and collector main for cracks or leakage, and prompt implementation of the necessary repairs;

(d) Regular inspection of the heating system and prompt implementation of the necessary repairs;

(e) Prevention of miscellaneous fugitive topside emissions;

(f) Regular inspection and patching of oven brickwork:

(g) Maintenance of battery equipment and controls in good working order;

(h) Maintenance and repair of coke oven doors, chuck doors, door jambs and seals; and

(i) Repairs instituted and completed as soon as possible, including temporary repair measures instituted and completed where necessary, including but not limited to:

(1) Prevention of miscellaneous fugitive topside emissions; and

(2) Chuck door gaskets, which shall be installed prior to the start of the next coking cycle.

(4) Filtered air. (i) The employer shall provided positive-pressure, temperature controlled filtered air for larry car, pusher machine, door machine, and quench car cabs.

(ii) The employer shall provide standby pulpits on the battery topside, at the wharf, and at ther screening station, equipped with positive-pressure, temperature controlled filtered air.

(5) Emergencies. Whenever an emergency occurs, the next coking cycle may not begin until the cause of the emergency is determined and corrected, unless the employer can establish that it is necessary to initiate the next coking cycle in order to determine the cause of the emergency.

(6) Compliance program. (i) Each employer shall establish and implement a written program to reduce exposures solely by means of the engineering and work practice controls required in paragraph (f) of this section.

(ii) The written program shall include at least the following:

- (a) A description of each coke oven operation by battery, including work force and operating crew, coking time, operating procedures and maintenance practices;
- (b) Engineering plans and other studies used to determine the controls for the coke battery;
- (c) A report of the technology considered in meeting the permissible exposure limit;
- (d) Monitoring data obtained in accordance with paragraph (e) of this section:
- (e) A detailed schedule for the implementation of the engineering and work practice controls required in paragraph (f) of this section; and

(f) Other relevant information.

- (iii) If, after implementing all controls required by paragraph (f)(2)-(f)(4) of this section, or after January 20, 1980, whichever is sooner, or after completion of a new or rehabilitated battery the permissible exposure limit is still exceeded, the employer shall develop a detailed written program and schedule for the implementation of any additional engineering controls and work practices necessary to reduce exposure to or below the permissible exposure limit.
- (iv) Written plans for such programs shall be submitted, upon request, to the Secretary and the Director, and shall be available at the worksite for examination and copying by the Secretary, the Director, and the authorized employee representative. The plans required under paragraph (f)(6) of this section shall be revised and updated at least every six months to reflect the current status of the program.
- (7) Training in compliance procedures. The employer shall incorporate all written procedures and schedules required under this paragraph (f) in the information and training program required under paragraph (k) of this section and, where appropriate, post in the regulated area.
- (g) Respiratory protection—(1) General. For employees who use respirators required by this section, the employer must provide respirators that comply with the requirements of this paragraph. Compliance with the permissible exposure limit may not be

achieved by the use of respirators except during:

- (i) Periods necessary to install or implement feasible engineering and workpractice controls.
- (ii) Work operations, such as maintenance and repair activity, for which engineering and work-practice controls are technologically not feasible.
- (iii) Work operations for which feasible engineering and work-practice controls are not yet sufficient to re-

duce employee exposure to or below the permissible exposure limit.

- (iv) Emergencies.
- (2) Respirator program. The employer must implement a respiratory protection program in accordance with 29 CFR 1910.134 (b) through (d) (except (d)(1)(iii)), and (f) through (m).
- (3) Respirator selection. The employer must select appropriate respirators or combination of respirators from Table I of this section.

TABLE I—RESPIRATORY PROTECTION FOR COKE OVEN EMISSIONS

Airborne concentration of coke oven emissions	Required respirator
(a) Any concentration	(1) A Type C supplied air respirator operated in pressure demand or other positive pressure or continuous flow mode; or (2) A powered air-purifying particulate filter respirator for dust and mist or (3) A powered air-purifying particulate filter respirator or combination chemical cartridge and particulate filter respirator for coke oven emissions. (1) Any particulate filter respirator for dust and mist except single-use respirator; or (2) Any particulate filter respirator or combination chemical cartridge and particulate filter respirator for coke oven emissions; or (3) Any respirator listed in paragraph (a)(3)(a) of this section.

- (h) Protective clothing and equipment— (1) Provision and use. The employer shall provide and assure the use of appropriate protective clothing and equipment, such as but not limited to:
 - (i) Flame resistant jacket and pants;
 - (ii) Flame resistant gloves;
- (iii) Face shields or vented goggles which comply with §1910.133(a)(2) of this part;
- (iv) Footwear providing insulation from hot surfaces for footwear;
- (v) Safety shoes which comply with §1910.136 of this part; and
- (vi) Protective helmets which comply with §1910.135 of this part.
- (2) Cleaning and replacement. (i) The employer shall provide the protective clothing required by paragraphs (h)(1) (i) and (ii) of this section in a clean and dry condition at least weekly.
- (ii) The employer shall clean, launder, or dispose of protective clothing required by paragraphs (h)(1) (i) and (ii) of this section.
- (iii) The employer shall repair or replace the protective clothing and equipment as needed to maintain their effectiveness.
- (iv) The employer shall assure that all protective clothing is removed at the completion of a work shift only in

- change rooms prescribed in paragraph (i)(1) of this section.
- (v) The employer shall assure that contaminated protective clothing which is to be cleaned, laundered, or disposed of, is placed in a closable container in the change room.
- (vi) The employer shall inform any person who cleans or launders protective clothing required by this section, of the potentially harmful effects of exposure to coke oven emissions.
- (i) Hygiene facilities and practices—(1) Change rooms. The employer shall provide clean change rooms equipped with storage facilities for street clothes and separate storage facilities for protective clothing and equipment whenever employees are required to wear protective clothing and equipment in accordance with paragraph (h)(1) of this section
- (2) Showers. (i) The employer shall assure that employees working in the regulated area shower at the end of the work shift.
- (ii) The employer shall provide shower facilities in accordance with $\S\,1910.141(d)(3)$ of this part.
- (3) Lunchrooms. The employer shall provide lunchroom facilities which have a temperature controlled, positive

pressure, filtered air supply, and which are readily accessible to employees working in the regulated area.

- (4) Lavatories. (i) The employer shall assure that employees working in the regulated area wash their hands and face prior to eating.
- (ii) The employer shall provide lavatory facilities in accordance with §1910.141(d) (1) and (2) of this part.
- (5) Prohibition of activities in the regulated area. (i) The employer shall assure that in the regulated area, food or beverages are not present or consumed, smoking products are not present or used, and cosmetics are not applied, except that these activities may be conducted in the lunchrooms, change rooms and showers required under paragraphs (i) (1)-(i) (3) of this section.

(ii) Drinking water may be consumed

in the regulated area.

(j) Medical surveillance—(1) General requirements. (i) Each employer shall institute a medical surveillance program for all employees who are employed in a regulated area at least 30 days per year.

(ii) This program shall provide each employee covered under paragraph (j)(1)(i) of this section with an opportunity for medical examinations in accordance with this paragraph (j).

(iii) The employer shall inform any employee who refuses any required medical examination of the possible health consequences of such refusal and shall obtain a signed statement from the employee indicating that the employee understands the risk involved in the refusal to be examined.

(iv) The employer shall assure that all medical examinations and procedures are performed by or under the supervision of a licensed physician, and are provided without cost to the em-

ployee.

(2) Initial examinations. At the time of initial assignment to a regulated area or upon the institution of the medical surveillance program, the employer shall provide a medical examination for employees covered under paragraph (j)(1)(i) of this section including at least the following elements:

(i) A work history and medical history which shall include smoking history and the presence and degree of respiratory symptoms, such as breath-

lessness, cough, sputum production, and wheezing;

- (ii) A 14"x17" posterior-anterior chest x-ray and International Labour Office UICC/Cincinnati (ILO U/C) rating;
- (iii) Pulmonary function tests including forced vital capacity (FVC) and forced expiratory volume at one second (FEV 1.0) with recording of type of equipment used;

(iv) Weight;

- (v) A skin examination;
- (vi) Urinalysis for sugar, albumin, and hematuria; and

(vii) A urinary cytology examination.

- (3) Periodic examinations. (i) The employer shall provide the examinations specified in paragraphs (j)(2) (i)-(vi) of this section at least annually for employees covered under paragraph (j)(1)(i) of this section.
- (ii) The employer shall provide the examinations specified in paragraphs (j)(2)(i) and (j)(2)(iii) through (vii) of this section at least semi-annually for employees 45 years of age or older or with five (5) or more years employment in the regulated area.
- (iii) Whenever an employee who is 45 years of age or older or with five (5) or more years employment in the regulated area transfers or is transferred from employment in a regulated area, the employer shall continue to provide the examinations specified in paragraphs (j)(2)(i) and (j)(2)(iii) through (vii) of this section semi-annually, as long as that employee is employed by the same employer or a successor employer.
- (iv) The employer shall provide the x-ray specified in paragraph (j)(2)(ii) of this section at least annually for employees covered under paragraph (j)(3) of this section.
- (v) Whenever an employee has not taken the examinations specified in paragraphs (j)(3) (i)-(iii) of this section with the six (6) months preceding the termination of employment the employer shall provide such examinations to the employee upon termination of employment.

(4) Information provided to the physician. The employer shall provide the following information to the exam-

ining physician:

(i) A copy of this regulation and its Appendixes;

- (ii) A description of the affected employee's duties as they relate to the employee's exposure;
- (iii) The employee's exposure level or estimated exposure level;
- (iv) A description of any personal protective equipment used or to be used; and
- (v) Information from previous medical examinations of the affected employee which is not readily available to the examining physician.
- (5) *Physician's written opinion*. (i) The employer shall obtain a written opinion from the examining physician which shall include:
- (a) The results of the medical examinations:
- (b) The physician's opinion as to whether the employee has any detected medical conditions which would place the employee at increased risk of material impairment of the employee's health from exposure to coke oven emissions;
- (c) Any recommended limitations upon the employee's exposure to coke oven emissions or upon the use of protective clothing or equipment such as respirators; and
- (d) A statement that the employee has been informed by the physician of the results of the medical examination and any medical conditions which require further explanation or treatment.
- (ii) The employer shall instruct the physician not to reveal in the written opinion specific findings or diagnoses unrelated to occupational exposure.
- (iii) The employer shall provide a copy of the written opinion to the affected employee.
- (k) Employee information and training—(1) Training program. (i) The employer shall institute a training program for employees who are employed in the regulated area and shall assure their participation.
- (ii) The training program shall be provided as of January 27, 1977 for employees who are employed in the regulated area at that time or at the time of initial assignment to a regulated area.
- (iii) The training program shall be provided at least annually for all employees who are employed in the regulated area, except that training regard-

- ing the occupational safety and health hazards associated with exposure to coke oven emissions and the purpose, proper use, and limitations of respiratory protective devices shall be provided at least quarterly until January 20, 1978.
- (iv) The training program shall include informing each employee of:
- (a) The information contained in the substance information sheet for coke oven emissions (Appendix A);
- (b) The purpose, proper use, and limitations of respiratory protective devices required in accordance with paragraph (g) of this section;
- (c) The purpose for and a description of the medical surveillance program required by paragraph (j) of this section including information on the occupational safety and health hazards associated with exposure to coke oven emissions:
- (d) A review of all written procedures and schedules required under paragraph (f) of this section; and
 - (e) A review of this standard.
- (2) Access to training materials. (i) The employer shall make a copy of this standard and its appendixes readily available to all employees who are employed in the regulated area.
- (ii) The employer shall provide upon request all materials relating to the employee information and training program to the Secretary and the Director.
- (l) Precautionary signs and labels—(1) General. (i) The employer may use labels or signs required by other statutes, regulations or ordinances in addition to, or in combination with, signs and labels required by this paragraph.
- (ii) The employer shall assure that no statement appears on or near any sign required by this paragraph which contradicts or detracts from the effects of the required sign.
- (iii) The employer shall assure that signs required by this paragraph are illuminated and cleaned as necessary so that the legend is readily visible.
- (2) *Signs.* (i) The employer shall post signs in the regulated area bearing the legends:

DANGER

CANCER HAZARD AUTHORIZED PERSONNEL ONLY

NO SMOKING OR EATING

(ii) In addition, not later than January 20, 1978, the employer shall post signs in the areas where the permissible exposure limit is exceeded bearing the legend:

DANGER

RESPIRATOR REQUIRED

(3) *Labels.* The employer shall apply precautionary labels to all containers of protective clothing contaminated with coke oven emissions bearing the legend:

CAUTION

CLOTHING CONTAMINATED WITH COKE EMISSIONS

DO NOT REMOVE DUST BY BLOWING OR SHAKING

- (m) Recordkeeping—(1) Exposure measurements. The employer shall establish and maintain an accurate record of all measurements taken to monitor employee exposure to coke oven emissions required in paragraph (e) of this section.
 - (i) This record shall include:
- (a) Name, social security number, and job classification of the employees monitored;
- (b) The date(s), number, duration and results of each of the samples taken, including a description of the sampling procedure used to determine representative employee exposure where applicable;
- (c) The type of respiratory protective devices worn, if any;
- (d) A description of the sampling and analytical methods used and evidence of their accuracy; and
- (e) The environmental variables that could affect the measurement of employee exposure.
- (ii) The employer shall maintain this record for at lest 40 years or for the duration of employment plus 20 years, whichever is longer.

- (2) Medical surveillance. The employer shall establish and maintain an accurate record for each employee subject to medical surveillance as required by paragraph (j) of this section.
 - (i) The record shall include:
- (a) The name, social security number, and description of duties of the employee;
- (b) A copy of the physician's written opinion;
- (c) The signed statement of any refusal to take a medical examination under paragraph (j)(1)(ii) of this section: and
- (d) Any employee medical complaints related to exposure to coke oven emissions
- (ii) The employer shall keep, or assure that the examining physician keeps, the following medical records:
- (a) A copy of the medical examination results including medical and work history required under paragraph (j)(2) of this section;
- (b) A description of the laboratory procedures used and a copy of any standards or guidelines used to interpret the test results;
 - (c) The initial x-ray;
- (d) The x-rays for the most recent five (5) years;
- (e) Any x-ray with a demonstrated abnormality and all subsequent x-rays;
- (f) The initial cytologic examination slide and written description;
- (g) The cytologic examination slide and written description for the most recent 10 years; and
- (h) Any cytologic examination slides with demonstrated atypia, if such atypia persists for 3 years, and all subsequent slides and written descriptions.
- (iii) The employer shall maintain medical records required under paragraph (m)(2) of this section for at least 40 years, or for the duration of employment plus 20 years, whichever is longer.
- (3) Availability. (i) The employer shall make available upon request all records required to be maintained by paragraph (m) of this section to the Secretary and the Director for examination and copying.
- (ii) Employee exposure measurement records and employee medical records

258

required by this paragraph shall be provided upon request to employees, designated representatives, and the Assistant Secretary in accordance with 29 CFR 1910.20(a)-(e) and (g)-(i).

- (4) Transfer of records. (i) Whenever the employer ceases to do business, the successor employer shall receive and retain all records required to be maintained by paragraph (m) of this section.
- (ii) Whenever the employer ceases to do business and there is no successor employer to receive and retain the records for the prescribed period, these records shall be transmitted by registered mail to the Director.
- (iii) At the expiration of the retention period for the records required to be maintained under paragraphs (m)(1) and (m)(2) of this section, the employer shall transmit these records by registered mail to the Director or shall continue to retain such records.
- (iv) The employer shall also comply with any additional requirements involving transfer of records set forth in 29 CFR 1910.20(h).
- (n) Observation of monitoring—(1) Employee observation. The employer shall provide affected employees or their representatives an opportunity to observe any measuring or monitoring of employee exposure to coke oven emissions conducted pursuant to paragraph (e) of this section.
- (2) Observation procedures. (i) Whenever observation of the measuring or monitoring of employee exposure to coke oven emissions requires entry into an area where the ues of protective clothing or equipment is required, the employer shall provide the observer with and assure the use of such equipment and shall require the observer to comply with all other applicable safety and health procedures.
- (ii) Without interfering with the measurement, observers shall be entitled to:
- (a) An Explanation of the measurement procedures:
- (b) Observe all steps related to the measurement of coke oven emissions performed at the place of exposure; and
 - (c) Record the results obtained.
- (o) Effective date. This standard shall become effective January 20, 1977.
- (p) Appendices. The information contained in the appendixes to this section

is not intended, by itself, to create any additional obligations not otherwise imposed or to detract from any existing obligation.

[39 FR 23502, June 27, 1974, as amended at 63 FR 33468, June 18, 1998]

APPENDIX A TO \$1910.1029—COKE OVEN EMISSIONS SUBSTANCE INFORMATION SHEET

I. SUBSTANCE IDENTIFICATION

- A. Substance: Coke Oven Emissions
- B. *Definition:* The benzene-soluble fraction of total particulate matter present during the destructive distillation or carbonization of coal for the production of coke.
- C. Permissible Exposure Limit: 150 micrograms per cubic meter of air determined as an average over an 8-hour period.
- D. Regulated areas: Only employees authorized by your employer should enter a regulated area. The employer is required to designate the following areas as regulated areas: the coke oven battery, including topside and its machinery, cokeside and its machinery, and the battery ends; the screening station; and the wharf; and the beehive ovens and their machinery.

II. HEALTH HAZARD DATA

Exposure to coke oven emissions is a cause of lung cancer, and kidney cancer, in humans. Although there have not been an excess number of skin cancer cases in humans, repeated skin contact with coke oven emissions should be avoided.

III. PROTECTIVE CLOTHING AND EQUIPMENT

A. Respirators: Respirators will be provided by your employer for routine use if your employer is in the process of implementing engineering and work practice controls or where engineering and work practice controls are not feasible or insufficient to reduce exposure to or below the PEL. You must wear respirators for non-routine activities or in emergency situations where you are likely to be exposed to levels of coke oven emissions in excess of the permissible exposure limit. Until January 20, 1978, the routine wearing of respirators is voluntary. Until that date, if you choose not to wear a respirator you do not have to do so. You must still have your respirator with you and you must still wear it if you are near visible emissions. Since how well your respirator fits your face is very important, your employer is required to conduct fit tests to make sure the respirator seals properly when you wear it. These tests are simple and rapid and will be explained to you during your training sessions.

B. Protective clothing: Your employer is required to provide, and you must wear, appropriate, clean, protective clothing and equipment to protect your body from repeated skin contact with coke oven emissions and from the heat generated during the coking process. This clothing should include such items as jacket and pants and flame resistant gloves. Protective equipment should include face shield or vented goggles, protective helmets and safety shoes, insulated from hot surfaces where appropriate.

IV. HYGIENE FACILITIES AND PRACTICES

You must not eat, drink, smoke, chew gum or tobacco, or apply cosmetics in the regulated area, except that drinking water is permitted. Your employer is required to provide lunchrooms and other areas for these purposes.

Your employer is required to provide showers, washing facilities, and change rooms. If you work in a regulated area, you must wash your face, and hands before eating. You must shower at the end of the work shift. Do not take used protective clothing out of the change rooms without your employer's permission. Your employer is required to provide for laundering or cleaning of your protective clothing.

V. SIGNS AND LABELS

Your employer is required to post warning signs and labels for your protection. Signs must be posted in regulated areas. The signs must warn that a cancer hazard is present, that only authorized employees may enter the area, and that no smoking or eating is allowed. In regulated areas where coke oven emissions are above the permissible exposure limit, the signs should also warn that respirators must be worn.

VI. MEDICAL EXAMINATIONS

If you work in a regulated area at least 30 days per year, your employer is required to provide you with a medical examination every year. The medical examination must include a medical history, a chest x-ray, pulmonary function test, weight comparison, skin examination, a urinalysis, and a urine cytology exam for early detection of urinary cancer. The urine cytology exam is only included in the initial exam until you are either 45 years or older, or have 5 or more years employment in the regulated areas when the medical exams including this test, but excepting the x-ray exam, are to be given every six months; under these conditions, you are to be given an x-ray exam at least once a year. The examining physician will provide a written opinion to your employer containing the results of the medical exams. You should also receive a copy of this opin-

VII OBSERVATION OF MONITORING

Your employer is required to monitor your exposure to coke oven emissions and you are entitled to observe the monitoring procedure. You are entitled to receive an explanation of the measurement procedure, observe the steps taken in the measurement procedure, and to record the results obtained. When the monitoring procedure is taking place in an area where respirators or personal protective clothing and equipment are required to be worn, you must also be provided with and must wear the protective clothing and equipment.

VIII. ACCESS TO RECORDS

You or your representative are entitled to records of your exposure to coke oven emissions upon request to your employer. Your medical examination records can be furnished to your physician upon request to your employer.

IX. TRAINING AND EDUCATION

Additional information on all of these items plus training as to hazards of coke oven emissions and the engineering and work practice controls associated with your job will also be provided by your employer.

[39 FR 23502, June 27, 1974, as amended at 63 FR 33468, June 18, 1998]

APPENDIX B TO \$1910.1029—INDUSTRIAL HYGIENE AND MEDICAL SURVEIL-LANCE GUIDELINES

I. INDUSTRIAL HYGIENE GUIDELINES

A. Sampling (Benzene-Soluble Fraction Total Particulate Matter).

Samples collected should be full shift (at least 7-hour) samples. Sampling should be done using a personal sampling pump with pulsation damper at a flow rate of 2 liters per minute. Samples should be collected on 0.8 micrometer pore size silver membrane filters (37 mm diameter) preceded by Gelman glass fiber type A-E filters encased in three-piece plastic (polystyrene) field monitor cassettes. The cassette face cap should be on and the plug removed. The rotameter should be checked every hour to ensure that proper flow rates are maintained.

A minimum of three full-shift samples should be collected for each job classification on each battery, at least one from each shift. If disparate results are obtained for particular job classification, sampling should be repeated. It is advisable to sample each shift on more than one day to account for environmental variables (wind, precipitation, etc.) which may affect sampling. Differences in exposures among different work shifts may indicate a need to improve work

practices on a particular shift. Sampling results from different shifts for each job classification should not be averaged. Multiple samples from same shift on each battery may be used to calculate an average exposure for a particular job classification.

- B. Analysis.
- 1. All extraction glassware is cleaned with dichromic acid cleaning solution, rinsed with tap water, then dionized water, acetone, and allowed to dry completely. The glassware is rinsed with nanograde benzene before use. The Teflon cups are cleaned with benzene then with acetone.
- 2. Pre-weigh the 2 ml Teflon cups to one hundredth of a milligram $(0.01\ \text{mg})$ on a autobalance AD 2 Tare weight of the cups is about 50 mg.
- 3. Place the silver membrane filter and glass fiber filter into a 15 ml test tube.
- 4. Extract with 5 ml of benzene for five minutes in an ultrasonic cleaner.
- 5. Filter the extract in 15 ml medium glass fritted funnels.
- 6. Rinse test tube and filters with two 1.5 ml aliquots of benzene and filter through the fritted glass funnel.
- 7. Collect the extract and two rinses in a 10 ml Kontes graduated evaporative concentrator
- $8. \ \, \text{Evaporate down to 1 ml}$ while rinsing the sides with benzene.
- 9. Pipet 0.5 ml into the Teflon cup and evaporate to dryness in a vacuum oven at 40 $^{\circ}\mathrm{C}$ for 3 hours.
- 10. Weigh the Teflon cup and the weight gain is due to the benzene soluble residue in half the Sample.

II. MEDICAL SURVEILLANCE GUIDELINES

A. General. The minimum requirements for the medical examination for coke oven workers are given in paragraph (j) of the standard. The initial examination is to be provided to all coke oven workers who work at least 30 days in the regulated area. The examination includes a 14" X 17" posterioranterior chest x-ray reading and a ILO/UC rating to assure some standardization of xray reading, pulmonary function tests (FVC and FEV 1.0), weight, urinalysis, skin examination, and a urinary cytologic examination. These tests are needed to serve as the baseline for comparing the employee's future test results. Periodic exams include all the elements of the initial exam, except that the urine cytologic test is to be performed only on those employees who are 45 years or older or who have worked for 5 or more years in the regulated area; periodic exams, with the exception of x-rays, are to be performed semiannually for this group instead of annually; for this group, x-rays will continue to be given at least annually. The examination contents are minimum requirements; additional tests such as lateral and oblique xrays or additional pulmonary function tests may be performed if deemed necessary.

B. Pulmonary function tests.

Pulmonary function tests should be performed in a manner which minimizes subject and operator bias. There has been shown to be learning effects with regard to the results obtained from certain tests, such as FEV 1.0. Best results can be obtained by multiple trials for each subject. The best of three trials or the average of the last three of five trials may be used in obtaining reliable results. The type of equipment used (manufacturer, model, etc.) should be recorded with the results as reliability and accuracy varies and such information may be important in the evaluation of test results. Care should be exercised to obtain the best possible testing equipment.

[41 FR 46784, Oct. 22, 1976, as amended at 42 FR 3304, Jan. 18, 1977; 45 FR 35283, May 23, 1980; 50 FR 37353, 37354, Sept. 13, 1985; 54 FR 24334, June 7, 1989; 61 FR 5508, Feb. 13, 1996; 63 FR 1290, Jan. 8, 1998; 63 FR 33468, June 18, 1998]

§1910.1030 Bloodborne pathogens.

- (a) *Scope and Application.* This section applies to all occupational exposure to blood or other potentially infectious materials as defined by paragraph (b) of this section.
- (b) *Definitions.* For purposes of this section, the following shall apply:

Assistant Secretary means the Assistant Secretary of Labor for Occupational Safety and Health, or designated representative.

Blood means human blood, human blood components, and products made from human blood.

Bloodborne Pathogens means pathogenic microorganisms that are present in human blood and can cause disease in humans. These pathogens include, but are not limited to, hepatitis B virus (HBV) and human immunodeficiency virus (HIV).

Clinical Laboratory means a workplace where diagnostic or other screening procedures are performed on blood or other potentially infectious materials.

Contaminated means the presence or the reasonably anticipated presence of blood or other potentially infectious materials on an item or surface.

Contaminated Laundry means laundry which has been soiled with blood or other potentially infectious materials or may contain sharps.

Contaminated Sharps means any contaminated object that can penetrate the skin including, but not limited to, needles, scalpels, broken glass, broken capillary tubes, and exposed ends of dental wires.

Decontamination means the use of physical or chemical means to remove, inactivate, or destroy bloodborne pathogens on a surface or item to the point where they are no longer capable of transmitting infectious particles and the surface or item is rendered safe for handling, use, or disposal.

Director means the Director of the National Institute for Occupational Safety and Health, U.S. Department of Health and Human Services, or designated representative.

Engineering Controls means controls (e.g., sharps disposal containers, self-sheathing needles) that isolate or remove the bloodborne pathogens hazard from the workplace.

Exposure Incident means a specific eye, mouth, other mucous membrane, non-intact skin, or parenteral contact with blood or other potentially infectious materials that results from the performance of an employee's duties.

Handwashing Facilities means a facility providing an adequate supply of running potable water, soap and single use towels or hot air drying machines.

Licensed Healthcare Professional is a person whose legally permitted scope of practice allows him or her to independently perform the activities required by paragraph (f) Hepatitis B Vaccination and Post-exposure Evaluation and Follow-up.

HBV means hepatitis B virus.

HIV means human immunodeficiency virus.

Occupational Exposure means reasonably anticipated skin, eye, mucous membrane, or parenteral contact with blood or other potentially infectious materials that may result from the performance of an employee's duties.

Other Potentially Infectious Materials means

(1) The following human body fluids: semen, vaginal secretions, cerebrospinal fluid, synovial fluid, pleural fluid, pericardial fluid, peritoneal fluid, amniotic fluid, saliva in dental procedures, any body fluid that is visibly contaminated with blood, and all body

fluids in situations where it is difficult or impossible to differentiate between body fluids;

(2) Any unfixed tissue or organ (other than intact skin) from a human (living or dead); and

(3) HIV-containing cell or tissue cultures, organ cultures, and HIV- or HBV-containing culture medium or other solutions; and blood, organs, or other tissues from experimental animals infected with HIV or HBV.

Parenteral means piercing mucous membranes or the skin barrier through such events as needlesticks, human bites, cuts, and abrasions.

Personal Protective Equipment is specialized clothing or equipment worn by an employee for protection against a hazard. General work clothes (e.g., uniforms, pants, shirts or blouses) not intended to function as protection against a hazard are not considered to be personal protective equipment.

Production Facility means a facility engaged in industrial-scale, large-volume or high concentration production of HIV or HBV.

Regulated Waste means liquid or semi-liquid blood or other potentially infectious materials; contaminated items that would release blood or other potentially infectious materials in a liquid or semi-liquid state if compressed; items that are caked with dried blood or other potentially infectious materials and are capable of releasing these materials during handling; contaminated sharps; and pathological and microbiological wastes containing blood or other potentially infectious materials.

Research Laboratory means a laboratory producing or using research-laboratory-scale amounts of HIV or HBV. Research laboratories may produce high concentrations of HIV or HBV but not in the volume found in production facilities.

Source Individual means any individual, living or dead, whose blood or other potentially infectious materials may be a source of occupational exposure to the employee. Examples include, but are not limited to, hospital and clinic patients; clients in institutions for the developmentally disabled; trauma victims; clients of drug and alcohol treatment facilities; residents of

hospices and nursing homes; human remains; and individuals who donate or sell blood or blood components.

Sterilize means the use of a physical or chemical procedure to destroy all microbial life including highly resistant bacterial endospores.

Universal Precautions is an approach to infection control. According to the concept of Universal Precautions, all human blood and certain human body fluids are treated as if known to be infectious for HIV, HBV, and other bloodborne pathogens.

Work Practice Controls means controls that reduce the likelihood of exposure by altering the manner in which a task is performed (e.g., prohibiting recapping of needles by a two-handed technique).

- (c) Exposure control—(1) Exposure Control Plan. (i) Each employer having an employee(s) with occupational exposure as defined by paragraph (b) of this section shall establish a written Exposure Control Plan designed to eliminate or minimize employee exposure.
- (ii) The Exposure Control Plan shall contain at least the following elements:
- (A) The exposure determination required by paragraph(c)(2),
- (B) The schedule and method of implementation for paragraphs (d) Methods of Compliance, (e) HIV and HBV Research Laboratories and Production Facilities, (f) Hepatitis B Vaccination and Post-Exposure Evaluation and Follow-up, (g) Communication of Hazards to Employees, and (h) Recordkeeping, of this standard, and
- (C) The procedure for the evaluation of circumstances surrounding exposure incidents as required by paragraph (f)(3)(i) of this standard.
- (iii) Each employer shall ensure that a copy of the Exposure Control Plan is accessible to employees in accordance with 29 CFR 1910.20(e).
- (iv) The Exposure Control Plan shall be reviewed and updated at least annually and whenever necessary to reflect new or modified tasks and procedures which affect occupational exposure and to reflect new or revised employee positions with occupational exposure.
- (v) The Exposure Control Plan shall be made available to the Assistant Sec-

retary and the Director upon request for examination and copying.

- (2) Exposure determination. (i) Each employer who has an employee(s) with occupational exposure as defined by paragraph (b) of this section shall prepare an exposure determination. This exposure determination shall contain the following:
- (A) A list of all job classifications in which all employees in those job classifications have occupational exposure;
- (B) A list of job classifications in which some employees have occupational exposure, and
- (C) A list of all tasks and procedures or groups of closely related task and procedures in which occupational exposure occurs and that are performed by employees in job classifications listed in accordance with the provisions of paragraph (c)(2)(i)(B) of this standard.
- (ii) This exposure determination shall be made without regard to the use of personal protective equipment.
- (d) Methods of compliance—(1) General. Universal precautions shall be observed to prevent contact with blood or other potentially infectious materials. Under circumstances in which differentiation between body fluid types is difficult or impossible, all body fluids shall be considered potentially infectious materials.
- (2) Engineering and work practice controls. (i) Engineering and work practice controls shall be used to eliminate or minimize employee exposure. Where occupational exposure remains after institution of these controls, personal protective equipment shall also be used.
- (ii) Engineering controls shall be examined and maintained or replaced on a regular schedule to ensure their effectiveness.
- (iii) Employers shall provide handwashing facilities which are readily accessible to employees.
- (iv) When provision of handwashing facilities is not feasible, the employer shall provide either an appropriate antiseptic hand cleanser in conjunction with clean cloth/paper towels or antiseptic towelettes. When antiseptic hand cleansers or towelettes are used, hands shall be washed with soap and running water as soon as feasible.

- (v) Employers shall ensure that employees wash their hands immediately or as soon as feasible after removal of gloves or other personal protective equipment.
- (vi) Employers shall ensure that employees wash hands and any other skin with soap and water, or flush mucous membranes with water immediately or as soon as feasible following contact of such body areas with blood or other potentially infectious materials.
- (vii) Contaminated needles and other contaminated sharps shall not be bent, recapped, or removed except as noted in paragraphs (d)(2)(vii)(A) and (d)(2)(vii)(B) below. Shearing or breaking of contaminated needles is prohibited.
- (A) Contaminated needles and other contaminated sharps shall not be bent, recapped or removed unless the employer can demonstrate that no alternative is feasible or that such action is required by a specific medical or dental procedure.
- (B) Such bending, recapping or needle removal must be accomplished through the use of a mechanical device or a one-handed technique.
- (viii) Immediately or as soon as possible after use, contaminated reusable sharps shall be placed in appropriate containers until properly reprocessed. These containers shall be:
 - (A) Puncture resistant;
- (B) Labeled or color-coded in accordance with this standard;
- (C) Leakproof on the sides and bottom; and
- (D) In accordance with the requirements set forth in paragraph (d)(4)(ii)(E) for reusable sharps.
- (ix) Eating, drinking, smoking, applying cosmetics or lip balm, and handling contact lenses are prohibited in work areas where there is a reasonable likelihood of occupational exposure.
- (x) Food and drink shall not be kept in refrigerators, freezers, shelves, cabinets or on countertops or benchtops where blood or other potentially infectious materials are present.
- (xi) All procedures involving blood or other potentially infectious materials shall be performed in such a manner as to minimize splashing, spraying, spattering, and generation of droplets of these substances.

- (xii) Mouth pipetting/suctioning of blood or other potentially infectious materials is prohibited.
- (xiii) Specimens of blood or other potentially infectious materials shall be placed in a container which prevents leakage during collection, handling, processing, storage, transport, or shipping.
- (A) The container for storage, transport, or shipping shall be labeled or color-coded according to paragraph (g)(1)(i) and closed prior to being stored, transported, or shipped. When a facility utilizes Universal Precautions in the handling of all specimens, the labeling/color-coding of specimens is not necessary provided containers are recognizable as containing specimens. This exemption only applies while such specimens/containers remain within the facility. Labeling or color-coding in accordance with paragraph (g)(1)(i) is required when such specimens/containers leave the facility.
- (B) If outside contamination of the primary container occurs, the primary container shall be placed within a second container which prevents leakage during handling, processing, storage, transport, or shipping and is labeled or color-coded according to the requirements of this standard.
- (C) If the specimen could puncture the primary container, the primary container shall be placed within a secondary container which is puncture-resistant in addition to the above characteristics.
- (xiv) Equipment which may become contaminated with blood or other potentially infectious materials shall be examined prior to servicing or shipping and shall be decontaminated as necessary, unless the employer can demonstrate that decontamination of such equipment or portions of such equipment is not feasible.
- (A) A readily observable label in accordance with paragraph (g)(1)(i)(H) shall be attached to the equipment stating which portions remain contaminated.
- (B) The employer shall ensure that this information is conveyed to all affected employees, the servicing representative, and/or the manufacturer,

as appropriate, prior to handling, servicing, or shipping so that appropriate precautions will be taken.

- (3) Personal protective equipment—(i) Provision. When there is occupational exposure, the employer shall provide, at no cost to the employee, appropriate personal protective equipment such as, but not limited to, gloves, gowns, laboratory coats, face shields or masks and eye protection, and mouthpieces, resuscitation bags, pocket masks, or other ventilation devices. Personal protective equipment will be considered "appropriate" only if it does not permit blood or other potentially infectious materials to pass through to or reach the employee's work clothes, street clothes, undergarments, skin, eyes, mouth, or other mucous membranes under normal conditions of use and for the duration of time which the protective equipment will be used.
- (ii) Use. The employer shall ensure that the employee uses appropriate personal protective equipment unless the employer shows that the employee temporarily and briefly declined to use personal protective equipment when, under rare and extraordinary circumstances, it was the employee's professional judgment that in the specific instance its use would have prevented the delivery of health care or public safety services or would have posed an increased hazard to the safety of the worker or co-worker. When the employee makes this judgement, the circumstances shall be investigated and documented in order to determine whether changes can be instituted to prevent such occurences in the future.
- (iii) Accessibility. The employer shall ensure that appropriate personal protective equipment in the appropriate sizes is readily accessible at the worksite or is issued to employees. Hypoallergenic gloves, glove liners, powderless gloves, or other similar alternatives shall be readily accessible to those employees who are allergic to the gloves normally provided.
- (iv) Cleaning, Laundering, and Disposal. The employer shall clean, launder, and dispose of personal protective equipment required by paragraphs (d) and (e) of this standard, at no cost to the employee.

- (v) Repair and Replacement. The employer shall repair or replace personal protective equipment as needed to maintain its effectiveness, at no cost to the employee.
- (vi) If a garment(s) is penetrated by blood or other potentially infectious materials, the garment(s) shall be removed immediately or as soon as feasible.
- (vii) All personal protective equipment shall be removed prior to leaving the work area.
- (viii) When personal protective equipment is removed it shall be placed in an appropriately designated area or container for storage, washing, decontamination or disposal.
- (ix) Gloves. Gloves shall be worn when it can be reasonably anticipated that the employee may have hand contact with blood, other potentially infectious materials, mucous membranes, and non-intact skin; when performing vascular access procedures except as specified in paragraph (d)(3)(ix)(D); and when handling or touching contaminated items or surfaces.
- (A) Disposable (single use) gloves such as surgical or examination gloves, shall be replaced as soon as practical when contaminated or as soon as feasible if they are torn, punctured, or when their ability to function as a barrier is compromised.
- (B) Disposable (single use) gloves shall not be washed or decontaminated for re-use.
- (C) Utility gloves may be decontaminated for re-use if the integrity of the glove is not compromised. However, they must be discarded if they are cracked, peeling, torn, punctured, or exhibit other signs of deterioration or when their ability to function as a barrier is compromised.
- (D) If an employer in a volunteer blood donation center judges that routine gloving for all phlebotomies is not necessary then the employer shall:
- (1) Periodically reevaluate this pol-
- (2) Make gloves available to all employees who wish to use them for phlebotomy:
- (3) Not discourage the use of gloves for phlebotomy; and

- (4) Require that gloves be used for phlebotomy in the following circumstances:
- (i) When the employee has cuts, scratches, or other breaks in his or her skin:
- (ii) When the employee judges that hand contamination with blood may occur, for example, when performing phlebotomy on an uncooperative source individual; and

(iii) When the employee is receiving training in phlebotomy.

- (x) Masks, Eye Protection, and Face Shields. Masks in combination with eye protection devices, such as goggles or glasses with solid side shields, or chinlength face shields, shall be worn whenever splashes, spray, spatter, or droplets of blood or other potentially infectious materials may be generated and eye, nose, or mouth contamination can be reasonably anticipated.
- (xi) Gowns, Aprons, and Other Protective Body Clothing. Appropriate protective clothing such as, but not limited to, gowns, aprons, lab coats, clinic jackets, or similar outer garments shall be worn in occupational exposure situations. The type and characteristics will depend upon the task and degree of exposure anticipated.

(xii) Surgical caps or hoods and/or shoe covers or boots shall be worn in instances when gross contamination can reasonably be anticipated (e.g., autopsies, orthopaedic surgery).

- (4) Housekeeping—(i) General. Employers shall ensure that the worksite is maintained in a clean and sanitary condition. The employer shall determine and implement an appropriate written schedule for cleaning and method of decontamination based upon the location within the facility, type of surface to be cleaned, type of soil present, and tasks or procedures being performed in the area.
- (ii) All equipment and environmental and working surfaces shall be cleaned and decontaminated after contact with blood or other potentially infectious materials.
- (A) Contaminated work surfaces shall be decontaminated with an appropriate disinfectant after completion of procedures; immediately or as soon as feasible when surfaces are overtly contaminated or after any spill of blood or

other potentially infectious materials; and at the end of the work shift if the surface may have become contaminated since the last cleaning.

(B) Protective coverings, such as plastic wrap, aluminum foil, or imperviously-backed absorbent paper used to cover equipment and environmental surfaces, shall be removed and replaced as soon as feasible when they become overtly contaminated or at the end of the workshift if they may have become contaminated during the shift.

(C) All bins, pails, cans, and similar receptacles intended for reuse which have a reasonable likelihood for becoming contaminated with blood or other potentially infectious materials shall be inspected and decontaminated on a regularly scheduled basis and cleaned and decontaminated immediately or as soon as feasible upon visible contamination.

(D) Broken glassware which may be contaminated shall not be picked up directly with the hands. It shall be cleaned up using mechanical means, such as a brush and dust pan, tongs, or forceps.

(E) Reusable sharps that are contaminated with blood or other potentially infectious materials shall not be stored or processed in a manner that requires employees to reach by hand into the containers where these sharps have been placed.

(iii) Regulated Waste—(A) Contaminated Sharps Discarding and Containment. (1) Contaminated sharps shall be discarded immediately or as soon as feasible in containers that are:

(i) Closable;

(ii) Puncture resistant;

- (\emph{iii}) Leakproof on sides and bottom; and
- (iv) Labeled or color-coded in accordance with paragraph (g)(1)(i) of this standard.
- (2) During use, containers for contaminated sharps shall be:
- (i) Easily accessible to personnel and located as close as is feasible to the immediate area where sharps are used or can be reasonably anticipated to be found (e.g., laundries);
- (ii) Maintained upright throughout use; and
- (iii) Replaced routinely and not be allowed to overfill.

- (3) When moving containers of contaminated sharps from the area of use, the containers shall be:
- (i) Closed immediately prior to removal or replacement to prevent spillage or protrusion of contents during handling, storage, transport, or shipping;

(ii) Placed in a secondary container if leakage is possible. The second container shall be:

(A) Closable:

- (B) Constructed to contain all contents and prevent leakage during handling, storage, transport, or shipping; and
- (C) Labeled or color-coded according to paragraph (g)(1)(i) of this standard.
- (4) Reusable containers shall not be opened, emptied, or cleaned manually or in any other manner which would expose employees to the risk of percutaneous injury.
- (B) Other Regulated Waste Containment—(1) Regulated waste shall be placed in containers which are:

(i) Closable:

(ii) Constructed to contain all contents and prevent leakage of fluids during handling, storage, transport or shipping;

(iii) Labeled or color-coded in accordance with paragraph (g)(1)(i) this

standard; and

- (*iv*) Closed prior to removal to prevent spillage or protrusion of contents during handling, storage, transport, or shipping.
- (2) If outside contamination of the regulated waste container occurs, it shall be placed in a second container. The second container shall be:

(i) Closable;

- (ii) Constructed to contain all contents and prevent leakage of fluids during handling, storage, transport or shipping;
- (iii) Labeled or color-coded in accordance with paragraph (g)(1)(i) of this standard; and
- (*iv*) Closed prior to removal to prevent spillage or protrusion of contents during handling, storage, transport, or shipping.
- (C) Disposal of all regulated waste shall be in accordance with applicable regulations of the United States, States and Territories, and political subdivisions of States and Territories.

- (iv) Laundry. (A) Contaminated laundry shall be handled as little as possible with a minimum of agitation. (1) Contaminated laundry shall be bagged or containerized at the location where it was used and shall not be sorted or rinsed in the location of use.
- (2) Contaminated laundry shall be placed and transported in bags or containers labeled or color-coded in accordance with paragraph (g)(1)(i) of this standard. When a facility utilizes Universal Precautions in the handling of all soiled laundry, alternative labeling or color-coding is sufficient if it permits all employees to recognize the containers as requiring compliance with Universal Precautions.
- (3) Whenever contaminated laundry is wet and presents a reasonable likelihood of soak-through of or leakage from the bag or container, the laundry shall be placed and transported in bags or containers which prevent soak-through and/or leakage of fluids to the exterior.
- (B) The employer shall ensure that employees who have contact with contaminated laundry wear protective gloves and other appropriate personal protective equipment.
- (C) When a facility ships contaminated laundry off-site to a second facility which does not utilize Universal Precautions in the handling of all laundry, the facility generating the contaminated laundry must place such laundry in bags or containers which are labeled or color-coded in accordance with paragraph (g)(1)(i).
- (e) HIV and HBV Research Laboratories and Production Facilities. (1) This paragraph applies to research laboratories and production facilities engaged in the culture, production, concentration, experimentation, and manipulation of HIV and HBV. It does not apply to clinical or diagnostic laboratories engaged solely in the analysis of blood, tissues, or organs. These requirements apply in addition to the other requirements of the standard.
- (2) Research laboratories and production facilities shall meet the following
- (i) Standard microbiological practices. All regulated waste shall either be incinerated or decontaminated by a method such as autoclaving known to

effectively destroy bloodborne pathogens.

- (ii) *Special practices.* (A) Laboratory doors shall be kept closed when work involving HIV or HBV is in progress.
- (B) Contaminated materials that are to be decontaminated at a site away from the work area shall be placed in a durable, leakproof, labeled or color-coded container that is closed before being removed from the work area.
- (C) Access to the work area shall be limited to authorized persons. Written policies and procedures shall be established whereby only persons who have been advised of the potential biohazard, who meet any specific entry requirements, and who comply with all entry and exit procedures shall be allowed to enter the work areas and animal rooms.
- (D) When other potentially infectious materials or infected animals are present in the work area or containment module, a hazard warning sign incorporating the universal biohazard symbol shall be posted on all access doors. The hazard warning sign shall comply with paragraph (g)(1)(ii) of this standard.
- (E) All activities involving other potentially infectious materials shall be conducted in biological safety cabinets or other physical-containment devices within the containment module. No work with these other potentially infectious materials shall be conducted on the open bench.
- (F) Laboratory coats, gowns, smocks, uniforms, or other appropriate protective clothing shall be used in the work area and animal rooms. Protective clothing shall not be worn outside of the work area and shall be decontaminated before being laundered.
- (G) Special care shall be taken to avoid skin contact with other potentially infectious materials. Gloves shall be worn when handling infected animals and when making hand contact with other potentially infectious materials is unavoidable.
- (H) Before disposal all waste from work areas and from animal rooms shall either be incinerated or decontaminated by a method such as autoclaving known to effectively destroy bloodborne pathogens.

- (I) Vacuum lines shall be protected with liquid disinfectant traps and high-efficiency particulate air (HEPA) filters or filters of equivalent or superior efficiency and which are checked routinely and maintained or replaced as necessary.
- (J) Hypodermic needles and syringes shall be used only for parenteral injection and aspiration of fluids from laboratory animals and diaphragm bottles. Only needle-locking syringes or disposable syringe-needle units (i.e., the needle is integral to the syringe) shall be used for the injection or aspiration of other potentially infectious materials. Extreme caution shall be used when handling needles and syringes. A needle shall not be bent, sheared, replaced in the sheath or guard, or removed from the syringe following use. The needle and syringe shall be promptly placed in a punctureresistant container and autoclaved or decontaminated before reuse or dis-
- (K) All spills shall be immediately contained and cleaned up by appropriate professional staff or others properly trained and equipped to work with potentially concentrated infectious materials
- (L) A spill or accident that results in an exposure incident shall be immediately reported to the laboratory director or other responsible person.
- (M) A biosafety manual shall be prepared or adopted and periodically reviewed and updated at least annually or more often if necessary. Personnel shall be advised of potential hazards, shall be required to read instructions on practices and procedures, and shall be required to follow them.
- (iii) Containment equipment. (A) Certified biological safety cabinets (Class I, II, or III) or other appropriate combinations of personal protection or physical containment devices, such as special protective clothing, respirators, centrifuge safety cups, sealed centrifuge rotors, and containment caging for animals, shall be used for all activities with other potentially infectious materials that pose a threat of exposure to droplets, splashes, spills, or aerosols.

- (B) Biological safety cabinets shall be certified when installed, whenever they are moved and at least annually.
- (3) HIV and HBV research laboratories shall meet the following criteria:
- (i) Each laboratory shall contain a facility for hand washing and an eye wash facility which is readily available within the work area.
- (ii) An autoclave for decontamination of regulated waste shall be available.
- (4) HIV and HBV production facilities shall meet the following criteria:
- (i) The work areas shall be separated from areas that are open to unrestricted traffic flow within the building. Passage through two sets of doors shall be the basic requirement for entry into the work area from access corridors or other contiguous areas. Physical separation of the high-containment work area from access corridors or other areas or activities may also be provided by a double-doored clothes-change room (showers may be included), airlock, or other access facility that requires passing through two sets of doors before entering the work area.
- (ii) The surfaces of doors, walls, floors and ceilings in the work area shall be water resistant so that they can be easily cleaned. Penetrations in these surfaces shall be sealed or capable of being sealed to facilitate decontamination.
- (iii) Each work area shall contain a sink for washing hands and a readily available eye wash facility. The sink shall be foot, elbow, or automatically operated and shall be located near the exit door of the work area.
- (iv) Access doors to the work area or containment module shall be self-closing.
- (v) An autoclave for decontamination of regulated waste shall be available within or as near as possible to the work area.
- (vi) A ducted exhaust-air ventilation system shall be provided. This system shall create directional airflow that draws air into the work area through the entry area. The exhaust air shall not be recirculated to any other area of the building, shall be dispersed to the outside, and shall be dispersed away from occupied areas and air intakes.

- The proper direction of the airflow shall be verified (i.e., into the work area).
- (5) Training Requirements. Additional training requirements for employees in HIV and HBV research laboratories and HIV and HBV production facilities are specified in paragraph (g)(2)(ix).
- (f) Hepatitis B vaccination and post-exposure evaluation and follow-up—(1) General. (i) The employer shall make available the hepatitis B vaccine and vaccination series to all employees who have occupational exposure, and post-exposure evaluation and follow-up to all employees who have had an exposure incident.
- (ii) The employer shall ensure that all medical evaluations and procedures including the hepatitis B vaccine and vaccination series and post-exposure evaluation and follow-up, including prophylaxis, are:
- (A) Made available at no cost to the employee;
- (B) Made available to the employee at a reasonable time and place;
- (C) Performed by or under the supervision of a licensed physician or by or under the supervision of another licensed healthcare professional; and
- (D) Provided according to recommendations of the U.S. Public Health Service current at the time these evaluations and procedures take place, except as specified by this paragraph (f).
- (iii) The employer shall ensure that all laboratory tests are conducted by an accredited laboratory at no cost to the employee.
- (2) Hepatitis B Vaccination. (i) Hepatitis B vaccination shall be made available after the employee has received the training required in paragraph (g)(2)(vii)(I) and within 10 working days of initial assignment to all employees who have occupational exposure unless the employee has previously received the complete hepatitis B vaccination series, antibody testing has revealed that the employee is immune, or the vaccine is contraindicated for medical reasons.
- (ii) The employer shall not make participation in a prescreening program a prerequisite for receiving hepatitis B vaccination.

- (iii) If the employee initially declines hepatitis B vaccination but at a later date while still covered under the standard decides to accept the vaccination, the employer shall make available hepatitis B vaccination at that time.
- (iv) The employer shall assure that employees who decline to accept hepatitis B vaccination offered by the employer sign the statement in appendix A.
- (v) If a routine booster dose(s) of hepatitis B vaccine is recommended by the U.S. Public Health Service at a future date, such booster dose(s) shall be made available in accordance with section (f)(1)(ii).
- (3) Post-exposure Evaluation and Follow-up. Following a report of an exposure incident, the employer shall make immediately available to the exposed employee a confidential medical evaluation and follow-up, including at least the following elements:
- (i) Documentation of the route(s) of exposure, and the circumstances under which the exposure incident occurred;
- (ii) Identification and documentation of the source individual, unless the employer can establish that identification is infeasible or prohibited by state or local law;
- (A) The source individual's blood shall be tested as soon as feasible and after consent is obtained in order to determine HBV and HIV infectivity. If consent is not obtained, the employer shall establish that legally required consent cannot be obtained. When the source individual's consent is not required by law, the source individual's blood, if available, shall be tested and the results documented.
- (B) When the source individual is already known to be infected with HBV or HIV, testing for the source individual's known HBV or HIV status need not be repeated.
- (C) Results of the source individual's testing shall be made available to the exposed employee, and the employee shall be informed of applicable laws and regulations concerning disclosure of the identity and infectious status of the source individual.
- (iii) Collection and testing of blood for HBV and HIV serological status;

- (A) The exposed employee's blood shall be collected as soon as feasible and tested after consent is obtained.
- (B) If the employee consents to baseline blood collection, but does not give consent at that time for HIV serologic testing, the sample shall be preserved for at least 90 days. If, within 90 days of the exposure incident, the employee elects to have the baseline sample tested, such testing shall be done as soon as feasible.
- (iv) Post-exposure prophylaxis, when medically indicated, as recommended by the U.S. Public Health Service;
 - (v) Counseling; and
 - (vi) Evaluation of reported illnesses.
- (4) Information Provided to the Healthcare Professional. (i) The employer shall ensure that the healthcare professional responsible for the employee's Hepatitis B vaccination is provided a copy of this regulation.
- (ii) The employer shall ensure that the healthcare professional evaluating an employee after an exposure incident is provided the following information:
 - (A) A copy of this regulation;
- (B) A description of the exposed employee's duties as they relate to the exposure incident;
- (C) Documentation of the route(s) of exposure and circumstances under which exposure occurred;
- (D) Results of the source individual's blood testing, if available; and
- (E) All medical records relevant to the appropriate treatment of the employee including vaccination status which are the employer's responsibility to maintain.
- (5) Healthcare Professional's Written Opinion. The employer shall obtain and provide the employee with a copy of the evaluating healthcare professional's written opinion within 15 days of the completion of the evaluation.
- (i) The healthcare professional's written opinion for Hepatitis B vaccination shall be limited to whether Hepatitis B vaccination is indicated for an employee, and if the employee has received such vaccination.
- (ii) The healthcare professional's written opinion for post-exposure evaluation and follow-up shall be limited to the following information:

- (A) That the employee has been informed of the results of the evaluation; and
- (B) That the employee has been told about any medical conditions resulting from exposure to blood or other potentially infectious materials which require further evaluation or treatment. (iii) All other findings or diagnoses shall remain confidential and shall not be included in the written report.
- (6) Medical recordkeeping. Medical records required by this standard shall be maintained in accordance with paragraph (h)(1) of this section.
- (g) Communication of hazards to employees—(1) Labels and signs—(i) Labels. (A) Warning labels shall be affixed to containers of regulated waste, refrigerators and freezers containing blood or other potentially infectious material; and other containers used to store, transport or ship blood or other potentially infectious materials, except as provided in paragraph (g)(1)(i)(E), (F) and (G).
- (B) Labels required by this section shall include the following legend:



BIOHAZARD

- (C) These labels shall be fluorescent orange or orange-red or predominantly so, with lettering and symbols in a contrasting color.
- (D) Labels shall be affixed as close as feasible to the container by string, wire, adhesive, or other method that prevents their loss or unintentional removal
- (E) Red bags or red containers may be substituted for labels.
- (F) Containers of blood, blood components, or blood products that are labeled as to their contents and have been released for transfusion or other

clinical use are exempted from the labeling requirements of paragraph (g).

(G) Individual containers of blood or other potentially infectious materials that are placed in a labeled container during storage, transport, shipment or disposal are exempted from the labeling requirement.

(H) Labels required for contaminated equipment shall be in accordance with this paragraph and shall also state which portions of the equipment remain contaminated.

(I) Regulated waste that has been decontaminated need not be labeled or color-coded.

(ii) Signs. (A) The employer shall post signs at the entrance to work areas specified in paragraph (e), HIV and HBV Research Laboratory and Production Facilities, which shall bear the following legend:



(Name of the Infectious Agent) (Special requirements for entering the area) (Name, telephone number of the laboratory director or other responsible person.)

- (B) These signs shall be fluorescent orange-red or predominantly so, with lettering and symbols in a contrasting color.
- (2) Information and Training. (i) Employers shall ensure that all employees with occupational exposure participate in a training program which must be provided at no cost to the employee and during working hours.
- (ii) Training shall be provided as follows:
- (A) At the time of initial assignment to tasks where occupational exposure may take place;
- (B) Within 90 days after the effective date of the standard; and
- (C) At least annually thereafter.
- (iii) For employees who have received training on bloodborne pathogens in the year preceding the effective date of

the standard, only training with respect to the provisions of the standard which were not included need be provided

- (iv) Annual training for all employees shall be provided within one year of their previous training.
- (v) Employers shall provide additional training when changes such as modification of tasks or procedures or institution of new tasks or procedures affect the employee's occupational exposure. The additional training may be limited to addressing the new exposures created.
- (vi) Material appropriate in content and vocabulary to educational level, literacy, and language of employees shall be used.
- (vii) The training program shall contain at a minimum the following elements:
- (A) An accessible copy of the regulatory text of this standard and an explanation of its contents;
- (B) A general explanation of the epidemiology and symptoms of bloodborne diseases:
- (C) An explanation of the modes of transmission of bloodborne pathogens;
- (D) An explanation of the employer's exposure control plan and the means by which the employee can obtain a copy of the written plan;
- (E) An explanation of the appropriate methods for recognizing tasks and other activities that may involve exposure to blood and other potentially infectious materials;
- (F) An explanation of the use and limitations of methods that will prevent or reduce exposure including appropriate engineering controls, work practices, and personal protective equipment;
- (G) Information on the types, proper use, location, removal, handling, decontamination and disposal of personal protective equipment;
- (H) An explanation of the basis for selection of personal protective equipment;
- (I) Information on the hepatitis B vaccine, including information on its efficacy, safety, method of administration, the benefits of being vaccinated, and that the vaccine and vaccination will be offered free of charge;

- (J) Information on the appropriate actions to take and persons to contact in an emergency involving blood or other potentially infectious materials;
- (K) An explanation of the procedure to follow if an exposure incident occurs, including the method of reporting the incident and the medical follow-up that will be made available;
- (L) Information on the post-exposure evaluation and follow-up that the employer is required to provide for the employee following an exposure incident;
- (M) An explanation of the signs and labels and/or color coding required by paragraph (g)(1); and
- (N) An opportunity for interactive questions and answers with the person conducting the training session.
- (viii) The person conducting the training shall be knowledgeable in the subject matter covered by the elements contained in the training program as it relates to the workplace that the training will address.
- (ix) Additional Initial Training for Employees in HIV and HBV Laboratories and Production Facilities. Employees in HIV or HBV research laboratories and HIV or HBV production facilities shall receive the following initial training in addition to the above training requirements.
- (A) The employer shall assure that employees demonstrate proficiency in standard microbiological practices and techniques and in the practices and operations specific to the facility before being allowed to work with HIV or HBV
- (B) The employer shall assure that employees have prior experience in the handling of human pathogens or tissue cultures before working with HIV or HBV.
- (C) The employer shall provide a training program to employees who have no prior experience in handling human pathogens. Initial work activities shall not include the handling of infectious agents. A progression of work activities shall be assigned as techniques are learned and proficiency is developed. The employer shall assure that employees participate in work activities involving infectious agents only after proficiency has been demonstrated.

- (h) Recordkeeping—(1) Medical Records. (i) The employer shall establish and maintain an accurate record for each employee with occupational exposure, in accordance with 29 CFR 1910.20.
 - (ii) This record shall include:
- (A) The name and social security number of the employee;
- (B) A copy of the employee's hepatitis B vaccination status including the dates of all the hepatitis B vaccinations and any medical records relative to the employee's ability to receive vaccination as required by paragraph (f)(2);
- (C) A copy of all results of examinations, medical testing, and follow-up procedures as required by paragraph (f)(3):
- (D) The employer's copy of the healthcare professional's written opinion as required by paragraph (f)(5); and
- (E) A copy of the information provided to the healthcare professional as required by paragraphs (f)(4)(ii)(B)(C) and (D).
- (iii) Confidentiality. The employer shall ensure that employee medical records required by paragraph (h)(1) are:
 - (A) Kept confidential; and
- (B) Not disclosed or reported without the employee's express written consent to any person within or outside the workplace except as required by this section or as may be required by law.
- (iv) The employer shall maintain the records required by paragraph (h) for at least the duration of employment plus 30 years in accordance with 29 CFR 1910.20.
- (2) Training Records. (i) Training records shall include the following information:
- (A) The dates of the training sessions;
- (B) The contents or a summary of the training sessions;
- (C) The names and qualifications of persons conducting the training; and
- (D) The names and job titles of all persons attending the training sessions.
- (ii) Training records shall be maintained for 3 years from the date on which the training occurred.
- (3) Availability. (i) The employer shall ensure that all records required to be

- maintained by this section shall be made available upon request to the Assistant Secretary and the Director for examination and copying.
- (ii) Employee training records required by this paragraph shall be provided upon request for examination and copying to employees, to employee representatives, to the Director, and to the Assistant Secretary.
- (iii) Employee medical records required by this paragraph shall be provided upon request for examination and copying to the subject employee, to anyone having written consent of the subject employee, to the Director, and to the Assistant Secretary in accordance with 29 CFR 1910.20.
- (4) *Transfer of Records*. (i) The employer shall comply with the requirements involving transfer of records set forth in 29 CFR 1910.20(h).
- (ii) If the employer ceases to do business and there is no successor employer to receive and retain the records for the prescribed period, the employer shall notify the Director, at least three months prior to their disposal and transmit them to the Director, if required by the Director to do so, within that three month period.
- (i) Dates—(1) Effective Date. The standard shall become effective on March 6, 1992.
- (2) The Exposure Control Plan required by paragraph (c) of this section shall be completed on or before May 5, 1992.
- (3) Paragraph (g)(2) Information and Training and (h) Recordkeeping shall take effect on or before June 4, 1992.
- (4) Paragraphs (d)(2) Engineering and Work Practice Controls, (d)(3) Personal Protective Equipment, (d)(4) House-keeping, (e) HIV and HBV Research Laboratories and Production Facilities, (f) Hepatitis B Vaccination and Post-Exposure Evaluation and Followup, and (g) (1) Labels and Signs, shall take effect July 6, 1992.

APPENDIX A TO SECTION 1910.1030—HEP-ATITIS B VACCINE DECLINATION (MANDATORY)

I understand that due to my occupational exposure to blood or other potentially infectious materials I may be at risk of acquiring hepatitis B virus (HBV) infection. I have been given the opportunity to be vaccinated

with hepatitis B vaccine, at no charge to myself. However, I decline hepatitis B vaccination at this time. I understand that by declining this vaccine, I continue to be at risk of acquiring hepatitis B, a serious disease. If in the future I continue to have occupational exposure to blood or other potentially infectious materials and I want to be vaccinated with hepatitis B vaccine, I can receive the vaccination series at no charge to me.

[56 FR 64175, Dec. 6, 1991, as amended at 57 FR 12717, Apr. 13, 1992; 57 FR 29206, July 1, 1992; 61 FR 5508, Feb. 13, 1996]

§1910.1043 Cotton dust.

(a) Scope and application. (1) This section, in its entirety, applies to the control of employee exposure to cotton dust in all workplaces where employees engage in yarn manufacturing, engage in slashing and weaving operations, or work in waste houses for textile operations.

(2) This section does not apply to the handling or processing of woven or knitted materials; to maritime operations covered by 29 CFR Parts 1915 and 1918; to harvesting or ginning of cotton; or to the construction industry.

(3) Only paragraphs (h) Medical surveillance, (k)(2) through (4) Record-keeping—Medical Records, and Appendices B, C and D of this section apply in all work places where employees exposed to cotton dust engage in cotton-seed processing or waste processing operations.

(4) This section applies to yarn manufacturing and slashing and weaving operations exclusively using washed cotton (as defined by paragraph (n) of this section) only to the extent specified by paragraph (n) of this section.

(5) This section, in its entirety, applies to the control of all employees exposure to the cotton dust generated in the preparation of washed cotton from opening until the cotton is thoroughly wetted.

(6) This section does not apply to knitting, classing or warehousing operations except that employers with these operations, if requested by NIOSH, shall grant NIOSH access to their employees and workplaces for exposure monitoring and medical examinations for purposes of a health study to be performed by NIOSH on a sampling basis.

(b) *Definitions.* For the purpose of this section:

Assistant Secretary means the Assistant Secretary of Labor for Occupational Safety and Health, U.S. Department of Labor, or designee;

Blow down means the general cleaning of a room or a part of a room by the use of compressed air.

Blow off means the use of compressed air for cleaning of short duration and usually for a specific machine or any portion of a machine.

Cotton dust means dust present in the air during the handling or processing of cotton, which may contain a mixture of many substances including ground up plant matter, fiber, bacteria, fungi, soil, pesticides, non-cotton plant matter and other contaminants which may have accumulated with the cotton during the growing, harvesting and subsequent processing or storage periods. Any dust present during the handling and processing of cotton through the weaving or knitting of fabrics, and dust present in other operations or manufacturing processes using raw or waste cotton fibers or cotton fiber byproducts from textile mills are considered cotton dust within this definition. Lubricating oil mist associated with weaving operations is not considered cotton dust.

Director means the Director of the National Institute for Occupational Safety and Health (NIOSH), U.S. Department of Health and Human Services, or designee.

Equivalent Instrument means a cotton dust sampling device that meets the vertical elutriator equivalency requirements as described in paragraph (d)(1)(iii) of this section.

Lint-free respirable cotton dust means particles of cotton dust of approximately 15 micrometers or less aerodynamic equivalent diameter;

Vertical elutriator cotton dust sampler or vertical elutriator means a dust sampler which has a particle size cut-off at approximately 15 micrometers aerodynamic equivalent diameter when operating at the flow rate of 7.4 \pm 0.2 liters of air per minute;

Waste processing means waste recycling (sorting, blending, cleaning and willowing) and garnetting.

Yarn manufacturing means all textile mill operations from opening to, but not including, slashing and weaving.

- (c) Permissible exposure limits and action levels—(1) Permissible exposure limits (PEL). (i) The employer shall assure that no employee who is exposed to cotton dust in yarn manufacturing and cotton washing operations is exposed to airborne concentrations of lint-free respirable cotton dust greater than 200 $\mu g/m^3$ mean concentration, averaged over an eight-hour period, as measured be a vertical elutriator or an equivalent instrument.
- (ii) The employer shall assure that no employee who is exposed to cotton dust in textile mill waste house operations or is exposed in yarn manufacturing to dust from "lower grade washed cotton" as defined in paragraph (n)(5) of this section is exposed to airborne concentrations of lint-free respirable cotton dust greater than 500 μ g/m³ mean concentration, averaged over an eighthour period, as measured by a vertical elutriator or an equivalent instrument.
- (iii) The employer shall assure that no employee who is exposed to cotton dust in the textile processes known as slashing and weaving is exposed to airborne concentrations of lint-free respirable cotton dust greater than 750 μg/m³ mean concentration, averaged over an eight hour period, as measured by a vertical elutriator or an equivalent instrument.
- (2) Action levels. (i) The action level for yarn manufacturing and cotton washing operations is an airborne concentration of lint-free respirable cotton dust of $100~\mu\text{g/m}^3$ mean concentration, averaged over an eight-hour period, as measured by a vertical elutriator or an equivalent instrument.
- (ii) The action level for waste houses for textile operations is an airborne concentration of lint-free respirable cotton dust of $250~\mu g/m^3$ mean concentration, averaged over an eighthour period, as measured by a vertical elutriator or an equivalent instrument.
- (iii) The action level for the textile processes known as slashing and weaving is an airborne concentration of lint-free respirable cotton dust of 375 $\mu g/m^3$ mean concentration, averaged over an eight-hour period, as measured

by a vertical elutriator or an equivalent instrument.

- (d) Exposure monitoring and measurement—(1) General. (i) For the purposes of this section, employee exposure is that exposure which would occur if the employee were not using a respirator.
- (ii) The sampling device to be used shall be either the vertical elutriator cotton dust sampler or an equivalent instrument.
- (iii) If an alternative to the vertical elutriator cotton dust sampler is used, the employer shall establish equivalency by reference to an OSHA opinion or by documenting, based on data developed by the employer or supplied by the manufacturer, that the alternative sampling devices meets the following criteria:
- (A) It collects respirable particulates in the same range as the vertical elutriator (approximately 15 microns);
- (B) Replicate exposure data used to establish equivalency are collected in side-by-side field and laboratory comparisons; and
- (C) A minimum of 100 samples over the range of 0.5 to 2 times the permissible exposure limit are collected, and 90% of these samples have an accuracy range of plus or minus 25 per cent of the vertical elutriator reading with a 95% confidence level as demonstrated by a statistically valid protocol. (An acceptable protocol for demonstrating equivalency is described in Appendix E of this section.)
- (iv) OSHA will issue a written opinion stating that an instrument is equivalent to a vertical elutriator cotton dust sampler if
- (A) A manufacturer or employer requests an opinion in writing and supplies the following information:
- (1) Sufficient test data to demonstrate that the instrument meets the requirements specified in this paragraph and the protocol specified in Appendix E of this section;
- (2) Any other relevant information about the instrument and its testing requested by OSHA; and
- (3) A certification by the manufacturer or employer that the information supplied is accurate, and
- (B) if OSHA finds, based on information submitted about the instrument,

that the instrument meets the requirements for equivalency specified by paragraph (d) of this section.

- (2) Initial monitoring. Each employer who has a place of employment within the scope of paragraph (a)(1), (a)(4), or (a)(5) of this section shall conduct monitoring by obtaining measurements which are representative of the exposure of all employees to airborne concentrations of lint-free respirable cotton dust over an eight-hour period. The sampling program shall include at least one determination during each shift for each work area.
- (3) Periodic monitoring. (i) If the initial monitoring required by paragraph (d)(2) of this section or any subsequent monitoring reveals employee exposure to be at or below the permissible exposure limit, the employer shall repeat the monitoring for those employees at least annually.
- (ii) If the initial monitoring required by paragraph (d)(2) of this section or any subsequent monitoring reveals employee exposure to be above the PEL, the employer shall repeat the monitoring for those employees at least every six months.
- (iii) Whenever there has been a production, process, or control change which may result in new or additional exposure to cotton dust, or whenever the employer has any other reason to suspect an increase in employee exposure, the employer shall repeat the monitoring and measurements for those employees affected by the change or increase.
- (4) Employee notification. (i) Within twenty working days after the receipt of monitoring results, the employer shall notify each employee in writing of the exposure measurements which represent that employee's exposure.
- (ii) Whenever the results indicate that the employee's exposure exceeds the applicable permissible exposure limit specified in paragraph (c) of this section, the employer shall include in the written notice a statement that the permissible exposure limit was exceeded and a description of the corrective action taken to reduce exposure below the permissible exposure limit.
- (e) Methods of compliance—(1) Engineering and work practice controls. The employer shall institute engineering

and work practice controls to reduce and maintain employee exposure to cotton dust at or below the permissible exposure limit specified in paragraph (c) of this section, except to the extent that the employer can establish that such controls are not feasible.

- (2) Whenever feasible engineering and work practice controls are not sufficient to reduce employee exposure to or below the permissible exposure limit, the employer shall nonetheless institute these controls to reduce exposure to the lowest feasible level, and shall supplement these controls with the use of respirators which shall comply with the provisions of paragraph (f) of this section.
- (3) Compliance program. (i) Where the most recent exposure monitoring data indicates that any employee is exposed to cotton dust levels greater than the permissible exposure limit, the employer shall establish and implement a written program sufficient to reduce exposures to or below the permissible exposure limit solely by means of engineering controls and work practices as required by paragraph (e)(1) of this section.
- (ii) The written program shall include at least the following:
- (A) A description of each operation or process resulting in employee exposure to cotton dust at levels greater than the PEL;
- (B) Engineering plans and other studies used to determine the controls for each process;
- (C) A report of the technology considered in meeting the permissible exposure limit;
- (D) Monitoring data obtained in accordance with paragraph (d) of this section:
- (E) A detailed schedule for development and implementation of engineering and work practice controls, including exposure levels projected to be achieved by such controls;
 - (F) Work practice program; and (G) Other relevant information.
- (iii) The employer's schedule as set forth in the compliance program, shall project completion of the implementation of the compliance program no later than March 27, 1984 or as soon as possible if monitoring after March 27, 1984 reveals exposures over the PEL,

provided in $(m)(\hat{2})(ii)(B)$ of this section.

- (iv) The employer shall complete the steps set forth in his program by the dates in the schedule.
- (v) Written programs shall be submitted, upon request, to the Assistant Secretary and the Director, and shall be available at the worksite for examination and copying by the Assistant Secretary, the Director, and any affected employee or their designated representatives.
- (vi) The written program required under paragraph (e)(3) of this section shall be revised and updated when necessary to reflect the current status of the program and current exposure levels.
- (4) Mechanical ventilation. When mechanical ventilation is used to control exposure, measurements which demonstrate the effectiveness of the system to control exposure, such as capture velocity, duct velocity, or static pressure shall be made at reasonable intervals.
- (f) Respiratory protection—(1) General. For employees who are required to use respirators by this section, the employer must provide respirators that comply with the requirements of this paragraph. Respirators must be used during:
- (i) Periods necessary to install or implement feasible engineering and workpractice controls.

- (ii) Maintenance and repair activities for which engineering and work-practice controls are not feasible.
- (iii) Work operations for which feasible engineering and work-practice controls are not yet sufficient to reduce employee exposure to or below the permissible exposure limits.
- (iv) Work operations specified under paragraph (g)(1) of this section.
- (v) Periods for which an employee requests a respirator.
- (2) Respirator program. (i) The employer must implement a respiratory protection program in accordance with 29 CFR 1910.134 (b) through (d) (except (d)(1)(iii)), and (f) through (m).
- (ii) Whenever a physician determines that an employee who works in an area in which the cotton-dust concentration exceeds the PEL is unable to use a respirator, including a powered air-purifying respirator, the employee must be given the opportunity to transfer to an available position, or to a position that becomes available later, that has a cotton-dust concentration at or below the PEL. The employer must ensure that such employees retain their current wage rate or other benefits as a result of the transfer.
- (3) Respirator selection. (i) The employer must select the appropriate respirator from Table I of this section.

TABLE I

Cotton dust concentration	Required respirator
Not greater than:	
(a) 5 × the applicable permissible ex- posure limit (PEL).	A disposable respirator with a particulate filter.
(b) 10 × the applicable PEL	A quarter or half-mask respirator, other than a disposable respirator, equipped with particulate filters.
(c) 100 × the applicable PEL	A full facepiece respirator equipped with high-efficiency particulate filters.
(d) Greater than 100 \times the applicable PEL.	A powered air-purifying respirator equipped with high-efficiency particulate filters.

- Notes:

 1. A disposable respirator means the filter element is an inseparable part of the respirator.

 2. Any respirators permitted at higher environmental concentrations can be used at lower concentrations.

 3. Self-contained breathing apparatus are not required respirators but are permitted respirators.

 4. Supplied air respirators are not required but are permitted under the following conditions: Cotton dust concentration not greater than 10X the PEL—Any supplied air respirator with full facepiece, helmet or hood; greater than 100X the PEL—A supplied air respirator operated in positive pressure mode.
- (ii) Whenever respirators are required by this section for cotton-dust concentrations that do not exceed the applicable permissible exposure limit by a multiple of 100 (100 \dot{X}), the employer

must, when requested by an employee, provide a powered air-purifying respirator with a high-efficiency particulate filter instead of the respirator specified in paragraphs (a), (b), or (c) of Table I of this section.

- (g) Work practices. Each employer shall, regardless of the level of employee exposure, immediately establish and implement a written program of work practices which shall minimize cotton dust exposure. The following shall be included were applicable:
- (1) Compressed air "blow down" cleaning shall be prohibited where alternative means are feasible. Where compressed air is used for cleaning, the employees performing the "blow down" or "blow off" shall wear suitable respirators. Employees whose presence is not required to perform "blow down" or "blow of" shall be required to leave the area affected by the "blow down" or "blow off" during this cleaning operation.
- (2) Cleaning of clothing or floors with compressed air shall be prohibited.
- (3) Floor sweeping shall be performed with a vacuum or with methods designed to minimize dispersal of dust.
- (4) In areas where employees are exposed to concentrations of cotton dust greater than the permissible exposure limit, cotton and cotton waste shall be stacked, sorted, baled, dumped, removed or otherwise handled by mechanical means, except where the employer can show that it is infeasible to do so. Where infeasible, the method used for handling cotton and cotton waste shall be the method which reduces exposure to the lowest level feasible.
- (h) Medical survelliance—(1) General. (i) Each employer covered by the standard shall institute a program of medical surveillance for all employees exposed to cotton dust.
- (ii) The employer shall assure that all medical examinations and procedures are performed by or under the supervision of a licensed physician and are provided without cost to the employee.
- (iii) Persons other than licensed physicians, who administer the pulmonary function testing required by this section shall have completed a NIOSH-approved training course in spirometry.
- (2) Initial examinations. The employer shall provide medical surveillance to each employee who is or may be exposed to cotton dust. For new employ-

ees, this examination shall be provided prior to initial assignment. The medical surveillance shall include at least the following:

- (i) A medical history;
- (ii) The standardized questionnaire contained in Appendix B; and
- (iii) A pulmonary function measurement, including a determination of forced vital capacity (FVC) and forced expiratory volume in one second (FEV₁), the FEV₁/FVC ratio, and the percentage that the measured values of FEV₁ and FVC differ from the predicted values, using the standard tables in Appendix C. These determinations shall be made for each employee before the employee enters the workplace on the first day of the work week, preceded by at least 35 hours of no exposure to cotton dust. The tests shall be repeated during the shift, no less than 4 and no more than 10 hours after the beginning of the work shift; and, in any event, no more than one hour after cessation of exposure. Such exposure shall be typical of the employee's usual workplace exposure. The predicted FEV₁ and FVC for blacks shall be multiplied by 0.85 to adjust for ethnic dif-
- (iv) Based upon the questionnaire results, each employee shall be graded according to Schilling's byssinosis classification system.
- (3) Periodic examinations. (i) The employer shall provide at least annual medical surveillance for all employees exposed to cotton dust above the action level in yarn manufacturing, slashing and weaving, cotton washing and waste house operations. The employer shall provide medical surveillance at least every two years for all employees exposed to cotton dust at or below the action level, for all employees exposed to cotton dust from washed cotton (except from washed cotton defined in paragraph (n)(3) of this section), and for all employees exposed to cotton dust in cottonseed processing and waste processing operations. Periodic medical surveillance shall include at least an update of the medical history, standardized questionnaire (App. B-111), Schilling byssinosis grade, and the pulmonary function measurements in paragraph (h)(2)(iii) of this section.

- (ii) Medical surveillance as required in paragraph (h)(3)(i) of this section shall be provided every six months for all employees in the following categories:
- (A) An FEV₁ of greater than 80 percent of the predicted value, but with an FEV₁ decrement of 5 percent or 200 ml. on a first working day;
- (B) An FEV₁ of less than 80 percent of the predicted value; or
- (C) Where, in the opinion of the physician, any significant change in questionnaire findings, pulmonary function results, or other diagnostic tests have occurred.
- (iii) An employee whose FEV_1 is less than 60 percent of the predicted value shall be referred to a physician for a detailed pulmonary examination.
- (iv) A comparison shall be made between the current examination results and those of previous examinations and a determination made by the physician as to whether there has been a significant change.
- (4) Information provided to the physician. The employer shall provide the following information to the examination physician:
- (i) A copy of this regulation and its Appendices:
- (ii) A description of the affected employee's duties as they relate to the employee's exposure;
- (iii) The employee's exposure level or anticipated exposure level;
- (iv) A description of any personal protective equipment used or to be used; and
- (v) Information from previous medical examinations of the affected employee which is not readily available to the examining physician.
- (5) Physician's written opinion. (i) The employer shall obtain and furnish the employee with a copy of a written opinion from the examining physician containing the following:
- (A) The results of the medical examination and tests including the FEV_1 , FVC, AND FEV_1 /FVC ratio;
- (B) The physician's opinion as to whether the employee has any detected medical conditions which would place the employee at increased risk of material impairment of the employee's health from exposure to cotton dust;

- (C) The physician's recommended limitations upon the employee's exposure to cotton dust or upon the employee's use of respirators including a determination of whether an employee can wear a negative pressure respirator, and where the employee cannot, a determination of the employee's ability to wear a powered air purifying respirator; and.
- (D) A statement that the employee has been informed by the physician of the results of the medical examination and any medical conditions which require further examination or treatment.
- (ii) The written opinion obtained by the employer shall not reveal specific findings or diagnoses unrelated to occupational exposure.
- (i) Employee education and training— (1) Training program. (i) The employer shall provide a training program for all employees exposed to cotton dust and shall assure that each employee is informed of the following:
- (A) The acute and long term health hazards associated with exposure to cotton dust:
- (B) The names and descriptions of jobs and processes which could result in exposure to cotton dust at or above the PEL.
- (C) The measures, including work practices required by paragraph (g) of this section, necessary to protect the employee from exposures in excess of the permissible exposure limit;
- (D) The purpose, proper use and limitations of respirators required by paragraph (f) of this section;
- (É) The purpose for and a description of the medical surveillance program required by paragraph (h) of this section and other information which will aid exposed employees in understanding the hazards of cotton dust exposure; and
- (F) The contents of this standard and its appendices.
- (ii) The training program shall be provided prior to initial assignment and shall be repeated annually for each employee exposed to cotton dust, when job assignments or work processes change and when employee performance indicates a need for retraining.
- (2) Access to training materials. (i) Each employer shall post a copy of this

section with its appendices in a public location at the workplace, and shall, upon request, make copies available to employees.

(ii) The employer shall provide all materials relating to the employee training and information program to the Assistant Secretary and the Director upon request.

(j) Signs. The employer shall post the following warning sign in each work area where the permissible exposure limit for cotton dust is exceeded:

WARNING

COTTON DUST WORK AREA MAY CAUSE ACUTE OR DELAYED

LUNG INJURY (BYSSINOSIS)

RESPIRATORS

REQUIRED IN THIS AREA

- (k) Recordkeeping—(1) Exposure measurements. (i) The employer shall establish and maintain an accurate record of all measurements required by paragraph (d) of this section.
 - (ii) The record shall include:
- (A) A log containing the items listed in paragraph IV (a) of Appendix A, and the dates, number, duration, and results of each of the samples taken, including a description of the procedure used to determine representative employee exposure;
- (B) The type of protective devices worn, if any, and length of time worn; and
- (C) The names, social security numbers, job classifications, and exposure levels of employees whose exposure the measurement is intended to represent.
- (iii) The employer shall maintain this record for at least 20 years.
- (2) Medical surveillance. (i) The employer shall establish and maintain an accurate medical record for each employee subject to medical surveillance required by paragraph (h) of this section.
 - (ii) The record shall include:
- (A) The name and social security number and description of the duties of the employee;
- (B) A copy of the medical examination results including the medical history, questionnaire response, results of

all tests, and the physician's recommendation;

- (C) A copy of the physician's written opinion;
- (D) Any employee medical complaints related to exposure to cotton dust:
- (E) A copy of this standard and its appendices, except that the employer may keep one copy of the standard and the appendices for all employees, provided that he references the standard and appendices in the medical surveillance record of each employee; and
- (F) A copy of the information provided to the physician as required by paragraph (h)(4) of this section.
- (iii) The employer shall maintain this record for at least 20 years.
- (3) Availability. (i) The employer shall make all records required to be maintained by paragraph (k) of this section available to the Assistant Secretary and the Director for examination and copying.
- (ii) Employee exposure measurement records and employee medical records required by this paragraph shall be provided upon request to employees, designated representatives, and the Assistant Secretary in accordance with 29 CFR 1910.20 (a) through (e) and (g) through (i).
- (4) Transfer of records. (i) Whenever the employer ceases to do business, the successor employer shall receive and retain all records required to be maintained by paragraph (k) of this section.
- (ii) Whenever the employer ceases to do business, and there is no successor employer to receive and retain the records for the prescribed period, these records shall be transmitted to the Director.
- (iii) At the expiration of the retention period for the records required to be maintained by this section, the employer shall notify the Director at least 3 months prior to the disposal of such records and shall transmit those records to the Director if the Director requests them within that period.
- (iv) The employer shall also comply with any additional requirements involving transfer of records set forth in 29 CFR 1910.20(h).

- (l) Observation of monitoring. (l) The employer shall provide affected employees or their designated representatives an opportunity to observe any measuring or monitoring of employee exposure to cotton dust conducted pursuant to paragraph (d) of this section.
- (2) Whenever observation of the measuring or monitoring of employee exposure to cotton dust requires entry into an area where the use of personal protective equipment is required, the employer shall provide the observer with and assure the use of such equipment and shall require the observer to comply with all other applicable safety and health procedures.
- (3) Without interfering with the measurement, observers shall be entitled to:
- (i) An explanation of the measurement procedures:
- (ii) An opportunity to observe all steps related to the measurement of airborne concentrations of cotton dust performed at the place of exposure; and

(iii) An opportunity to record the results obtained.

(m) Effective date—(1) General. This section is effective March 27, 1980, except as otherwise provided below.

(2) Startup dates—(i) Initial monitoring. The initial monitoring required by paragraph (d)(2) of this section shall be completed as soon as possible but no later than March 27, 1980.

(ii) Methods of compliance: engineering and work practice controls. (A) The engineering and work practice controls required by paragraph (e) of this section shall be implemented no later than March 27, 1984 except as set forth in paragraph (m)(2)(ii)(B) of this section.

(B) The engineering and work practice controls required by paragraph (e) of this section shall be implemented no later than March 27, 1986, for ring spinning operations (including only ring spinning and winding, twisting, spooling, beaming and warping following ring spinning) where the operations meet the following criteria:

(1) The weight of the yarn being run is 100 percent cotton and the average yarn count by weight is 18 or below;

(2) The average weight of the yarn run is 80 percent or more cotton and the average yarn count by weight is 16 or below; or

- (3) The average weight of the yarn being run is 50 percent or more cotton and the average yarn count by weight is 14 or below:
- (C) When the provisions of paragraph (m)(2)(ii)(B) of this section are being relied upon, the following definitions shall apply:
- (1) The average cotton content shall be determined by dividing the total weight of cotton in the yarns being run by the total weight of all the yarns being run in the relevant work area.
- (2) The average yarn count shall be determined by multiplying the yarn count times the pounds of each particular yarn being run to get the "total hank" for each of the yarns being run in the relevant area. The "total hank" values for all of the yarns being run should then be summed and divided by the total pounds of yarn being run, to produce the average yarn count number for all the yarns being run in the relevant work area.
- (D) Where the provisions of paragraph (m)(2)(ii)(B) of this section are being relied upon, the employer shall update the employer's compliance plan no later than February 13, 1986 to indicate the steps being taken to reduce cotton dust levels to 200 µg/m³ through the use of engineering and work practice controls by March 27, 1986.
- (E) Where the provisions of paragraph (m)(2)(ii)(B) of the section are being relied upon, the employer shall maintain airborne concentrations of cotton dust below 1000 ug/m3 mean concentration averaged over an eight-hour measured by a vertical elutriator or an equivalent instrument with engineering accuracy and precision with engineering and work practice controls and shall maintain the permissible exposure limit specified by paragraph (c)(1)(i) of this section with any combination of engineering controls, work practice controls and respirators.
- (iii) *Compliance program.* The compliance program required by paragraph (e)(3) of this section shall be established no later than March 27, 1981.
- (iv) *Respirators.* The respirators required by paragraph (f) of this section shall be provided no later than April 27, 1980.

- (v) Work practices. The work practices required by paragraph (g) of this section shall be implemented no later then June 27, 1980.
- (vi) Medical surveillance. The medical surveillance required by paragraph (h) of this section shall be completed no later than March 27, 1981 for the textile industry and no later than June 13, 1986 for the cotton seed processing and waste processing industry.
- (vii) *Employee education and training.* The initial education and training required by paragraph (i) of this section shall be completed as soon as possible but no later then June 27, 1980.
- (3) Amendments. The amendments to this section published on December 13, 1985 become effective on February 11, 1986. If the amendments are not in effect because of stays of enforcement or judicial decisions, the provisions published in 29 CFR 1910.1043 as of July 1, 1985 are effective.
- (n) Washed Cotton—(1) Exemptions. Cotton, after it has been washed by the processes described in this paragraph, is exempt from all or parts of this section as specified if the requirements of this paragraph are met.
- (2) Initial requirements. (i) In order for an employer to qualify as exempt or partially exempt from this standard for operations using washed cotton, the employer must demonstrate that the cotton was washed in a facility which is open to inspection by the Assistant Secretary and the employer must provide sufficient accurate documentary evidence to demonstrate that the washing methods utilized meet the requirements of this paragraph.
- (ii) An employer who handles or processes cotton which has been washed in a facility not under the employer's control and claims an exemption or partial exemption under this paragraph, must obtain from the cotton washer and make available at the worksite, to the Assistant Secretary, to any affected employee, or to their designated representative the following:
- (A) A certification by the washer of the cotton of the grade of cotton, the type of washing process, and that the batch meets the requirements of this paragraph;

- (B) Sufficient accurate documentation by the washer of the cotton grades and washing process; and
- (C) An authorization by the washer that the Assistant Secretary or the Director may inspect the washer's washing facilities and documentation of the process.
- (3) Medical and dyed cotton. Medical grade (USP) cotton, cotton that has been scoured, bleached and dyed, and mercerized yarn shall be exempt from all provisions of this standard.
- (4) Higher grade washed cotton. The handling or processing of cotton classed as "low middling light spotted or better" which has been washed:
- (i) On a continuous batt system or a rayon rinse system.
 - (ii) With water,
- (iii) At a temperature of no less than 60° C.
- (iv) With a water-to-fiber ratio of no less than 40:1, and
- (v) With bacterial levels in the wash water controlled to limit bacterial contamination of the cotton, shall be exempt from all provisions of the standard except the requirements of paragraphs (h) Medical Surveillance, (k)(2) through (4) Recordkeeping-Medical Records, and Appendices B, C, and D of this section.
- (5) Lower grade washed cotton. The handling and processing of cotton of grades lower than "low middling light spotted," that has been washed as specified in paragraph (n)(4) of this section and has also been bleached, shall be exempt from all provisions of the standard except the requirements of paragraphs (c)(1)(ii) Permissible Exposure Limit, (d) Exposure Monitoring, (h) Medical Surveillance, (k) Record-keeping, and Appendices B, C and D of this section.
- (6) Mixed grades of washed cotton. If more than one grade of washed cotton is being handled or processed together, the requirements of the grade with the most stringent exposure limit, medical and monitoring requirements shall be followed.
- (o) *Appendices.* (1) Appendices B, C, and D of this section are incorporated as part of this section and the contents of these appendices are mandatory.

- (2) Appendix A of this section contains information which is not intended to create any additional obligations not otherwise imposed or to detract from any existing obligations.
- (3) Appendix E of this section is a protocol which may be followed in the validation of alternative measuring devices as equivalent to the vertical elutriator cotton dust sampler. Other protocols may be used if it is demonstrated that they are statistically valid, meet the requirements in paragraph (d)(l)(iii) of this section, and are appropriate for demonstrating equivalency.

APPENDIX A TO \$1910.1043—AIR SAM-PLING AND ANALYTICAL PROCEDURES FOR DETERMINING CONCENTRATIONS OF COTTON DUST

I. SAMPLING LOCATIONS

The sampling procedures must be designed so that samples of the actual dust concentrations are collected accurately and consistently and reflect the concentrations of dust at the place and time of sampling. Sufficient number of 6-hour area samples in each distinct work area of the plant should be collected at locations which provide representative samples of air to which the worker is exposed. In order to avoid filter overloading, sampling time may be shortened when sampling in dusty areas. Samples in each work area should be gathered simultaneously or sequentially during a normal operating period. The daily time-weighted average (TWA) exposure of each worker can then be determined by using the following formula:

Summation of hours spent in each location and the dust concentration in that location.

Total hours exposed

A time-weighted average concentration should be computed for each worker and properly logged and maintained on file for review.

II. SAMPLING EQUIPMENT

(a) Sampler. The instrument selected for monitoring is the Lumsden-Lynch vertical elutriator. It should operate at a flow rate of 7.4±0.2 liters/minute.

The samplers should be cleaned prior to sampling. The pumps should be monitored during sampling.

(b) Filter Holder. A three-piece cassette constructed of polystyrene designed to hold a 37-mm diameter filter should be used. Care must be exercised to insure that an adequate seal exists between elements of the cassette.

- (c) Filers and Support Pads. The membrane filters used should be polyvinyl chloride with a 5-um pore size and 37-mm diameter. A support pad, commonly called a backup pad, should be used under the filter membrane in the field monitor cassette.
- (d) Balance. A balance sensitive to 10 micrograms should be used.
- (e) Monitoring equipment for use in Class III hazardous locations must be approved for use in such locations, in accordance with the requirements of the OSHA electrical standards in Subpart S of Part 1910.

III. INSTRUMENT CALIBRATION PROCEDURE

Samplers shall be calibrated when first received from the factory, after repair, and after receiving any abuse. The samplers should be calibrated in the laboratory both before they are used in the field and after they have been used to collect a large number of field samples. The primary standard, such as a spirometer or other standard calibrating instruments such as a wet test meter or a large bubble meter or dry gas meter, should be used. Instructions for calibration with the wet test meter follow. If another calibration device is selected, equivalent procedures should be used:

- (a) Level wet test meter. Check the water level which should just touch the calibration point at the left side of the meter. If water level is low, add water 1-2 °F. warmer than room temperature of till point. Run the meter for 30 minutes before calibration;
- (b) Place the polyvinyl chloride membrane filter in the filter cassette;
- (c) Assemble the calibration sampling train;
- (d) Connect the wet test meter to the train.

The pointer on the meter should run clockwise and a pressure drop of not more than 1.0 inch of water indicated. If the pressure drop is greater than 1.0, disconnect and check the system;

- (e) Operate the system for ten minutes before starting the calibration;
- (f) Check the vacuum gauge on the pump to insure that the pressure drop across the orifice exceeds 17 inches of mercury;
- (g) Record the following on calibration data sheets:
- (1) Wet test meter reading, start and finish:
- (2) Elapsed time, start and finish (at least two minutes);
- (3) Pressure drop at manometer;
- (4) Air temperature;
- (5) Barometric pressure; and
- (6) Limiting orifice number;
- (h) Calculate the flow rate and compare against the flow of 7.4 ± 0.2 liters/minute. If flow is between these limits, perform calibration again, average results, and record orifice number and flow rate. If flow is not

within these limits, discard or modify orifice and repeat procedure;

(i) Record the name of the person performing the calibration, the date, serial number of the wet test meter, and the number of the critical orifices being calibrated.

IV. SAMPLING PROCEDURE

- (a) Sampling data sheets should include a log of:
- (1) The date of the sample collection;
- (2) The time of sampling;
- (3) The location of the sampler;
- (4) The sampler serial number;
- (5) The cassette number;
- (6) The time of starting and stopping the sampling and the duration of sampling;
- (7) The weight of the filter before and after sampling;
- (8) The weight of dust collected (corrected for controls);
 - (9) The dust concentration measured;
 - (10) Other pertinent information; and
 - (11) Name of person taking sample
- (b) Assembly of filter cassette should be as follows:
- (1) Loosely assemble 3-piece cassette;
- (2) Number cassette;
- (3) Place absorbant pad in cassette;
- (4) Weigh filter to an accuracy of 10 μg;
- (5) Place filter in cassette;
- (6) Record weight of filter in log, using cassette number for identification;
- (7) Fully assemble cassette, using pressure to force parts tightly together;
 - (8) Install plugs top and bottom;
- (9) Put shrink band on cassette, covering joint between center and bottom parts of cassette; and
- (10) Set cassette aside until shrink band dries thoroughly.
- (c) Sampling collection should be performed as follows:
- (1) Clean lint out of the motor and elutriator;
- (2) Install vertical elutriator in sampling locations specified above with inlet 4½ to 5½ feet from floor (breathing zone height);
- (3) Remove top section of cassette;
- (4) Install cassette in ferrule of elutriator;
- (5) Tape cassette to ferrule with masking tape or similar material for air-tight seal;
- (6) Remove bottom plug of cassette and attach hose containing critical orifice;

- (7) Start elutriator pump and check to see if gauge reads above 17 in. of Hg vacuum;
- (8) Record starting time, cassette number, and sampler number;
- (9) At end of sampling period stop pump and record time; and
- (10) Controls with each batch of samples collected, two additional filter cassettes should be subjected to exactly the same handling as the samples, except that they are not opened. These control filters should be weighed in the same manner as the sample filters.

Any difference in weight in the control filters would indicate that the procedure for handling sample filters may not be adequate and should be evaluated to ascertain the cause of the difference, whether and what necessary corrections must be made, and whether additional samples must be collected.

- (d) Shipping. The cassette with samples should be collected, along with the appropriate number of blanks, and shipped to the analytical laboratory in a suitable container to prevent damage in transit.
- (e) Weighing of the sample should be achieved as follows:
 - (1) Remove shrink band;
- (2) Remove top and middle sections of cassette and botton plug;
- (3) Remove filter from cassette and weigh to an accuracy of $10~\mu g$; and
- (4) Record weight in log against original weight
- (f) Calculation of volume of air sampled should be determined as follows:
- (1) From starting and stopping times of sampling period, determine length of time in minutes of sampling period; and
- (2) Multiply sampling time in minutes by flow rate of critical orifice in liters per minute and divide by 1000 to find air quantity in cubic meters.
- (g) Calculation of Dust Concentrations should be made as follows:
- (1) Substract weight of clean filter from dirty filter and apply control correction to find actual weight of sample. Record this weight (in μg) in \log ; and
- (2) Divide mass of sample in µg by air volume in cubic meters to find dust concentration in µg/m. Record in log.

APPENDIX B-1 RESPIRATORY QUESTIONNAIRE

PLANT	SOCIAL SECURITY NO	. ——		
		DAY	MONTH YEA (figures) (last 2 digit	
NAME	DATE OF INTERVIEW.			
(First Names)	DATE OF BIRTH		F	
ADDRESS	AGE(8,9) \$	SEX		(10)
INTERVIEWER: 1 2 3 4 5 6 7 8 (12		JL		(11)
WORK SHIFT: 1st2nd3rd	(13) STANDI	NG HEIG	GHT(14	1,15)
PRESENT WORK AREA	WEIGHT	ī	(10	5,18)
If working in more than one specified work area, X are 25% of the work shift in one of the specified work areas, area within that department where most of the work shift spinning and weaving where many work rooms may be imployed is assigned — if he works in more than one work	classify in that work area. If o is spent (if in doubt, check "ti nvolved, be sure to check th	carding de hroughou ne specific	partment employee, t"). For work areas s work room to whi	chec uch a ch th

	Workroom	(19)	(20)		(21) Cerd	(22)	(23)	(24)	(25)	(26)	(27)	(28)	(29)	(30)
	Number	Open	Pick	Area	Card #1	#2	Spin	Wind	Twist	Spool	Wwp	Slash	Weave	Other
AT RISK (cotton &	1			Cards										
cotton blend)	2			Draw										
	3			Comb										
	4			Rove										
	5			Thru Out										
	6													
	7 (all)													
Control (synthe- tic & wool)	8													
Ex-Work- er (cotton)	9													
		L	1	1		L				i i		1 :		1

Use actual wording of each question. Put X in appropriate square after each question. When in doubt record 'No'. When no square, circle appropriate answer.

tillian no square, an olo appropriate annual							
B, COUGH (on getting up)†							
Do you usually cough first thing in the morning: (Count a cough with first smoke or on "first (Exclude clearing throat or a single cough.)	going o	ut of doors."			_Yes	_ No	(31)
Do you usually cough during the day or at night (Ignore an occasional cough.)	?	4			_Yes	_No	(32)
If 'Yes' to either question (31-32):							
Do you cough like this on most days for as much	as thr	ee months a year?			_Yes	No	(33)
Do you cough on any particular day of the week		00				No	
	(5)	(6) (7)					
If 'Yes': Which day? Mon. Tues. Wed Thur. Fri.		Sun					(35)
C. PHLEGM or alternative word to suit local custom.							
Do you usually bring up any phlegm from your	chest fi	(on getting a rst thing in	up)†				
the morning? (Count phlegm with the first sm	noke or	on "first going					
out of doors." Exclude phleym from the nose phlegm.)	- Couri				_Yes	_ No	(36)
Do you usually bring up any phlegm from your onight? (Accept twice or more.)	chest d	uring the day or at			_Yes	No	(37)
If 'Yes' to either question (36) or (37):							
Do you bring up phlegm like this on most days f months each year?	or as m	nuch as three			Yes	_ No	(38)
If 'Yes' to question (33) or (38):							
(cough)	(1)	2 years or less					(39)
How long have you had this phlegm? (Write in number of years	(2)	☐ More than 2 years-9	years	,			
	(3)	☐ 10-19 years					
	(4)	☐ 20+ years					
†These words are for subjects who work at night							
D. CHEST ILLNESSES							
In the past three years, have you had a period	(1)	□ No					(40)
of (increased) floough and phlegm lasting for 3 weeks or more?	(2)	☐ Yes, only one period					
	(3)	☐ Yes, two or more per	riods				
†For subjects who usually have phlegm							
During the past 3 years have you had any chest if you off work, indoors at home or in bed? (For	liness v	which has kept ng as one week, flu?)			Yes	No	(41)
If 'Yes' to (41): Did you bring up (more) phlegm than u of these illnesses?					Yes	No	(42)
If 'Yes' to (42): During the past three years have you had Only one such illness with increased ph			(1)				(43)
More than one such illness:			(2)				(44)
			Br (Grade.			

E.	TIGHTNESS			
	Does your chest ever feel tight or your breathing become difficult?	Yes	No	:15
	Is your chest tight or your breathing difficult on any particular day of the week? (after a week or 10 days away from the mill)	Yes	No	
If 'Y	(3) (4) (5) (6) (7) Yes': Which day? Mon. Tues. Wed. Thur. Fri. Sat. (1) (2) (2) Always	(8) Sun.		(47)
If 'Y	Yes' Monday At what time on Monday does your chest 1 Before entering feel tight or your breathing difficult?			(48)
(Ask	k only if NO to Question (45)			
	In the past, has your chest ever been tight or your breathing difficult on any particular day of the week?	Yes	No	(49)
If 'Y	Yes': Which day? Mon. Tues. Wed. Thur Fri. Sat. (2) Sometimes Always	(8) Sun.		(50)
F.	BREATHLESSNESS			
	If disabled from walking by any condition other than heart or lung disease put "X" here and leave questions (52-60) unasked.			(51:
	Are you ever troubled by shortness of breath, when hurrying on the level or walking up a slight hill?	Yes	No	(52,
if 'N	No', grade is 1. If Yes', proceed to next question			
	Do you get short of breath walking with other people at an ordinary pace on the level?	Yes	No	53
If 'N	No , , , .de is 2. If 'Yes', proceed to next question			
	Do you have to stop for breath when walking at your own pace on the level?	Yes	No	1541
If 'N	No', grade is 3. If 'Yes', proceed to next question			
	Are you short of breath on washing or dressing?	Yes	N	:55:
If 'N	No', grade is 4. If 'Yes', grade is 5.			
	Dyspnea G	d		50
ON	MONDAYS			
	Are you ever troubled by shortness of breath, when hurrying on the level or walking up a slight hill?	Yes	No	(57,
If 'N	No', grade is 1. If 'Yes', proceed to next question			
	Do you get short of breath walking with other people at an ordinary pace on the level?	Yes	No	(58)
if 'N	No', grade is 2. If 'Yes', proceed to next question			
	Do you have to stop for breath when walking at your own pace on the level?	Yes	No	(59)
If 'N	No', grade is 3. If 'Yes', proceed to next question			
	Are you short of breath on washing or dressing?	Yes	No	(60)
If 'N	No', grade is 4. If 'Yes', grade is 5			
	R Grd			(61)

Have you ever had ashma?	Have you ever had asthma?	De			nation to s	HISTORY	conder a riou	tor's care?	Ye.	No	(62)
Yes did nt begin (11	"Yes", did it begin (1)	u.				yuu dit					
Yes' before 30 did you have asthma before ever going to work in a textile mill?	Yes' before 30 did you have asthma before ever going to work in a textile mill?					an					
Yes No	Yes before 30 did you have ashma before ever going to work in a textile mill?	165,010	i it begin								
Tobacco SMOKING*	A sextile mill		30 d.d		-		to work in				
TOBACCO SMOKING* Do you smoke? Record "Yes" if regular smoker up to one month ago. (Cigarettes, cigar or pipe)	TOBACCO SMOKING* Do you smoke? Record "Yes" if regular smoker up to one month ago. (Cigarettes, cigar or pipe)			YOU Have	astrinia dero	re ever going			Yes _	No	_(64)
Do you smoke? Record 'Yes' if regular smoker up to one month ago. Cigarettes, cigar or pipe. Yes No (66)	Do you smoke? Record 'Yes' if regular smoker up to one month ago. (Cigarettes, cigar or pipe)	Ha	ive you eve	r had hay	fever or othe	er allergies (o	ther than ab	ove)?	Yes _	No	(65)
Do you smoke? Record 'Yes' if regular smoker up to one month ago. Cigarettes, cigar or pipe. Yes No (66)	Do you smoke? Record 'Yes' if regular smoker up to one month ago. (Cigarettes, cigar or pipe)										
Record 'Yes' if regular smoker up to one month ago. (Cigarettes, cigar or pipe)	Record 'Yes' if regular smoker up to one month ago. (Cigarettes, cigar or pipe)										
or pipe)	or pipe)	Di	•		lar emoker	to one mor	sth and (Cin	rettes cinar			
Have you ever smoked? (Cigarettes, cigars, pipe. Record 'No' if subject	Have you ever smoked? (Cigarettes, cigars, pipe. Record 'No' if subject				ar smoker uj	I to one mo	itii ago. (Cig		Yes	No	(66)
has never smoked as much as one cigarette a day, or 1 oz of tobacco a month, for as long as one year.) If "Yes" to (63) or (64), what have you smoked and fur how many years? (Write in specific number of years in the appropriate square) (1) (2) (3) (4) (5) (6) (7) (8) (9) (eas) (<5) (5-9) (10-14) (15-19) (20-24) (25-29) (30-34) (35-39) (>40) gerettes	has never smoked as much as one cigarette a day, or 1 oz of tobacco a month, for as long as one year.) If "Yes" to (63) or (64), what have you smoked and fur how many years? (Write in specific number of years in the appropriate square) (1) (2) (3) (4) (5) (6) (7) (8) (9) (Peats (<5) (5-9) (10-14) (15-19) (20-24) (25-29) (30-34) (35-39) (>40) (igarettes) (9) (10-14) (15-19) (20-24) (25-29) (30-34) (35-39) (>40) (Igarettes, how many packs per day? (Write in number of cigarettes) (I) (1) (2) (3) (4) (5) (6) (7) (8) (9) (Write in number of pack years: (I) (1) (2) (3) (4) (5) (6) (7) (8) (9) (Write in number of years) (I) (1) (20-24) (25-29) (30-34) (35-39) (25-29) (30-34) (35-39) (25-29) (30-34) (35-39) (25-29) (30-34) (35-39) (25-29) (30-34) (35-39) (25-29) (30-34) (35-39) (25-29) (30-34) (35-39) (25-29) (30-34) (35-39) (25-29) (30-34) (35-39) (35-3	f 'No' to (f	63)								
11	11	ha	s never smo	oked as mu	ich as one ci	cigars, pipe garette a day	Record 'No' , or 1 oz of	if subject tobacco	Yes	No	(67)
(Write in specific number of years in the appropriate square) (1) (2) (3) (4) (5) (6) (7) (8) (9) (2e) (5) (10 14) (15 19) (20 24) (25 29) (30 34) (35 39) (>40) (39 erettes) (30 34) (35 39) (>40) (1) (2) (3) (4) (5) (6) (7) (8) (9) (2e) (3) (4) (5) (6) (7) (8) (9) (2e) (1) (2) (2) (20 24) (25 29) (30 34) (35 39) (>40) (2e) (2e) (30 34) (35 39) (>40) (2e) (30 34) (35 39) (>40) (2e) (30 34) (35 39) (>40) (2e) (30 4) (2e) (2e) (2e) (2e) (2e) (2e) (2e) (2e) (2e) (2e) (2e) (2e) (2e) (2e) (2e) (2e) (2e) (2e) (2e) (2e) (2e) (2e) (2e) (2e) (2e) (2e) (2e) (2e) (2e) (2e) (2e) (2e) (2e) (2e) (2e) (2e) (2e) (2e) (2e) (2e) (2e) (2e) (2e) (2e) (2e) (2e) (2e) (2e) (2e) (2e) (2e) (2e) (2e)	(Write in specific number of years in the appropriate square) (1) (2) (3) (4) (5) (6) (7) (8) (9) (2e)s (<5) (5-9) (10-14) (15-19) (20-24) (25-29) (30-34) (35-39) (>40) (signettes) (3) (4) (5) (6) (7) (8) (9) (cigarettes, how many packs per day? (1) (3 to stan 1/2 pack) (20-24) (25-29) (30-34) (35-39) (>40) (Write in number of cigarettes) (2) (1/2 pack, but less than 1 pack) (31) (1 pack, but less than 1 1/2 packs) (Write in number of pack years:			-		ou smoked a	and for how :	many years?			
Page	Page	iw.	rite in spe	cific numb	er of years in	the appropr	riate square)	, ,			
Seal (<5) (5-9) (10-14) (15-19) (20-24) (25-29) (30-34) (35-39) (>40) (10-14) (15-19) (20-24) (25-29) (30-34) (35-39) (>40) (10-14	Feats (<5) (5-9) (10-14) (15-19) (20-24) (25-29) (30-34) (35-39) (>40) (10-14) (15-19) (20-24) (25-29) (30-34) (35-39) (>40) (10-14) (10-1		(1)	(2)	(3)	(4)_	(5)	(6)	(7)	(8)	
cigarettes, how many packs per day? (1) less than 1/2 pack (71) (172 pack, but less than 1 pack (187) (187) pack, but less than 1 pack (187) pack	Cogarettes, how many packs per day? (1) less than 1/2 pack (71) (Write in number of cigarettes) (2) 1/2 pack, but less than 1 pack (3) 1 pack, but less than 1 pack (4) 1-1/2 packs or more (72,73) (4) 1-1/2 packs or more (72,73) (4) 1-1/2 packs or more (72,73) (74) (Write in number of years) (74) (11) 0-1 year (74) (14) 14 years (31) 5-9 years (31) 5-9 years (31) 1-1/2 years (31)					(15-19)	(20-24)	(25-29)	(30-34)	(35-39)	(>40)
i cigarettes, how many packs per day? (Write in number of cigarettes)	i cigarettes, how many packs per day? (Write in number of cigarettes)		L	ļ	ļ	ļ			 	 	
Cognettes, how many packs per day? (1) less than 1/2 pack (71) (Write in number of cigarettes) (2) 1/2 pack, but less than 1 pack (3) 1 pack, but less than 1 1/2 packs (3) 1 pack, but less than 1 1/2 packs (3) 1 pack, but less than 1 1/2 packs (3) 1 pack, but less than 1 1/2 packs (3) 1 pack, but less than 1 1/2 packs (72,73) (4) (1) (1) (2) (3) (4) (5) (6) (20) (2) (2) (3) (4) (5) (6) (20) (2) (3) (4) (5) (6) (2) (2) (2) (2) (2) (2) (2) (2) (3) (4) (5) (6) (4) (5) (6) (79)	Cognettes, how many packs per day? (1) less than 1/2 pack (71) (Write in number of cigarettes) (2) 1/2 pack, but less than 1 pack (3) 1 pack, but less than 1 1/2 packs (3) 1 pack, but less than 1 1/2 packs (3) 1 pack, but less than 1 1/2 packs (3) 1 pack, but less than 1 1/2 packs (3) 1 pack, but less than 1 1/2 packs (72,73) (4) (1) (1) (2) (3) (4) (5) (6) (20) (2) (2) (3) (4) (5) (6) (20) (2) (3) (4) (5) (6) (2) (2) (2) (2) (2) (2) (2) (2) (3) (4) (5) (6) (4) (5) (6) (79)		 	 					<u> </u>		<u> </u>
(Write in number of cigarettes) (Write in number of cigarettes) (2) 1/2 pack, but less than 1 pack 1 1 1 2 2 3 1 2 3 4 4 4 4 4 4 4 4 4	(Write in number of cigarettes) (Write in number of cigarettes) (2) 1/2 pack, but less than 1 pack 1 1 1 2 2 3 1 2 3 4 4 4 4 4 4 4 4 4	7	·	·					1 (2)		/211
1 pack, but less than 1 1/2 packs 1 1-1/2 packs 1 1 1-1/2 packs 1 1 1 1 1 1 1 1 1	1 pack, but less than 1 1/2 packs 1 1-1/2 packs 1 1 1-1/2 packs 1 1 1 1 1 1 1 1 1										
Jumber of pack years:	Jumber of pack years:	(Witte II		, cigal cite	•,		(3) 🗆 1 pa	ck, but less th	nan 1 1/2 pa	
Type of exposure Length of	Type of exposure Length of						,	4) (31-17.	z packs or mo	же	.20.22
(Write in number of years) (I)	(Write in number of years) (I)							-			
(1)	(1)	l an ex sm	oker (cigar	ettes, cigar	or pipe), ho	w long since	you stopped	1?			(/4)
22	2 1 4 years 3 5-9 years 3 5-9 years 4 10+ years 5-9 years 4 10+ years 5-9	(AALITE II	i number o	n years)			,	_			
Have you changed your smoking habits since last interview? If yes, specify what changes. OCCUPATIONAL HISTORY** Have you ever worked in A foundry? (As long as one year)	Have you changed your smoking habits since last interview? If yes, specify what changes. OCCUPATIONAL HISTORY** Have you ever worked in. A foundry? (As long as one year)							11 🗆 🗗 🗖 1			
Have you changed your smoking habits since last interview? If yes, specify what changes. OCCUPATIONAL HISTORY** Have you ever worked in: A foundry? (As long as one year)	Have you changed your smoking habits since last interview? If yes, specify what changes. OCCUPATIONAL HISTORY** Have you ever worked in: A foundry? (As long as one year)						i	2) 🗆 1.4	years		
OCCUPATIONAL HISTORY** Have you ever worked in A foundry? (As long as one year)	OCCUPATIONAL HISTORY** Have you ever worked in: A foundry? (As long as one year)						(2) 1.4 3) 5.9	years years		
Have you ever worked in: A foundry? (As long as one year)	Have you ever worked in: A foundry? (As long as one year)						(2)	years years years		
Have you ever worked in: A foundry? (As long as one year)	Have you ever worked in: A foundry? (As long as one year)	Have you	changed ye	our smokir	ng habits sinc	e fast intervi	(2)	years years years		
Stone or mineral mining, quarrying or processing? (As long as one year) Yes No	Stone or mineral mining, quarrying or processing? (As long as one year) Yes No					e fast intervi	(2)	years years years		
(As long as one year)	(As long as one year)	. occ	UPATION	AL HISTO	AY**		(((ew? If yes, s	2)	years years years years changes.	No	(75)
Asbestos milling oi. processing? (Ever)	Asbestos milling oi processing? (Ever)	. occ	UPATION	AL HISTO	AV**	ry? (As long	ew? If yes, sp as one year)	2) 1.4 3) 5.9 4) 10+ pecify what o	years years years thanges.	No	(75)
Type of exposure	Type of exposure	. occ	UPATION	AL HISTO	PAY** in. A found Stone or	ry? (As long mineral min	ew? If yes, s ew? If yes, s as one year) ung, quarrys	2) 1.4 3) 5.9 4) 10+ pecify what o	years years years years changes. Yes_		
Type of exposure	Type of exposure	осс	UPATION	AL HISTO	IRY** in. A found Stone or (As lo	ry? (As long mineral min ong as one ye	ew? If yes, s as one year) ling, quarryis ar)	2) 1.4 3) 5.9 4) 10+ Decify what o	years years years years thanges. YesYes	No	(76)
Type of exposure	Type of exposure	. occ	UPATION	AL HISTO	IRY** in. A found Stone or (As lo	ry? (As long mineral min ong as one ye	ew? If yes, s as one year) ling, quarryis ar)	2) 1.4 3) 5.9 4) 10+ Decify what o	years years years years thanges. YesYes	No	(76)
Length of exposure	Length of exposure	. occ	UPATION	AL HISTO	in. A found Stone or (As lo Asbeston	ry? (As long mineral min ong as one ye i milling or p	ew? If yes, s as one year) ling, quarryir lar) — irocessing? (E	2) 1.4 31 5.9 41 10+ becify what o	years years years changes. Yes Yes Yes		(76)
*Ask only on first interview. At what age did you first go to work in a textile mill? (Write in specific age in appropriate square) (1) (2) (3) (4) (5) (6) (20 20-24 25-29 30-34 35-39 40+ When you first worked in a textile mill, did you work with (1) □ Cotton or cotton blend (79)	**Ask only on first interview. At what age did you first go to work in a textile mill? (Write in specific age in appropriate square) (1) (2) (3) (4) (5) (6) (20 20-24 25-29 30-34 35-39 40+ When you first worked in a textile mill, did you work with (1) Cotton or cotton blend (79)	. occ	UPATION	AL HISTO	on. A found Stone or (As Id Asbestos	iy? (As long mineral min ong as one ye s milling oi p usts, fumes o	ew? If yes, sp as one year) sing, quarrying ear)	2) 1.4 31 5.9 41 10+ becify what o	years years years changes. Yes Yes Yes		(76)
At what age did you first go to work in a textile mill? (Write in specific age in appropriate square) (1) (2) (3) (4) (5) (6) (20 20-24 25-29 30-34 35-39 40+ When you first worked in a textile mill, did you work with (1) □ Cotton or cotton blend (79)	At what age did you first go to work in a textile mill? (Write in specific age in appropriate square) (1) (2) (3) (4) (5) (6) (20 20-24 25-29 30-34 35-39 40+ When you first worked in a textile mill, did you work with (1) Cotton or cotton blend (79)	. occ	UPATION	AL HISTO	on A found Stone or (As lo Asbestos Other du	ry? (As long mineral min ong as one ye is milling or p usts, fumes o of exposure	as one year) ing, quarryinar) irocessing? (E	2) 1.4 31 5.9 41 10+ becify what o	years years years changes. Yes Yes Yes		(76)
square) (1) (2) (3) (4) (5) (6) (20 20-24 25-29 30-34 35-39 40+ When you first worked in a textile mill, did you work with (1) □ Cotton or cotton blend (79)	square) (1) (2) (3) (4) (5) (6) (20 20-24 25-29 30-34 35-39 40+ When you first worked in a textile mill, did you work with (1) □ Cotton or cotton blend (79)	. occ	UPATION	AL HISTO	on A found Stone or (As lo Asbestos Other du	ry? (As long mineral min ong as one ye is milling or p usts, fumes o of exposure	as one year) ing, quarryinar) irocessing? (E	2) 1.4 31 5.9 41 10+ becify what o	years years years changes. Yes Yes Yes		(76)
square) (1) (2) (3) (4) (5) (6) (20 20-24 25-29 30-34 35-39 40+ When you first worked in a textile mill, did you work with (1) □ Cotton or cotton blend (79)	square) (1) (2) (3) (4) (5) (6) (20 20-24 25-29 30-34 35-39 40+ When you first worked in a textile mill, did you work with (1) □ Cotton or cotton blend (79)	. осс	UPATION. ave you ev	AL HISTO	on A found Stone or (As lo Asbestos Other du	ry? (As long mineral min ong as one ye is milling or p usts, fumes o of exposure	as one year) ing, quarryinar) irocessing? (E	2) 1.4 31 5.9 41 10+ becify what o	years years years changes. Yes Yes Yes		(76)
square) (1) (2) (3) (4) (5) (6) (20 20-24 25-29 30-34 35-39 40+ When you first worked in a textile mill, did you work with (1) □ Cotton or cotton blend (79)	square) (1) (2) (3) (4) (5) (6) (20 20-24 25-29 30-34 35-39 40+ When you first worked in a textile mill, did you work with (1) □ Cotton or cotton blend (79)	і. ОСС Н	UPATION. ave you ev	AL HISTO	on A found Stone or (As lo Asbestos Other du	ry? (As long mineral min ong as one ye is milling or p usts, fumes o of exposure	as one year) ing, quarryinar) irocessing? (E	2) 1.4 31 5.9 41 10+ becify what o	years years years changes. Yes Yes Yes		(76)
<20	<20	I. OCC H	UPATION: ave you eve y on first in	AL HISTO er worked	in. A found Stone or (As le Asbestor Other du Type Lengr	iry? (As long mineral minong as one ye is milling or pusts, fumes of exposure thing of exposure.	ew? If yes, si as one year) ling, quarryii tar)	2) 1.4 3) 5-9 4) 10+ pecify what coming or processiver)	years years years years years	No No No	(76)
<20	<20	Ask only	UPATION ave you eve y on first in	AL HISTO er worked	in. A found Stone or (As le Asbestor Other du Type Lengr	iry? (As long mineral minong as one ye is milling or pusts, fumes of exposure thing of exposure.	ew? If yes, si as one year) ling, quarryii tar)	2) 1.4 3) 5-9 4) 10+ pecify what coming or processiver)	years years years years years	No No No	(76)
•	1	I. OCC H	UPATION ave you eve y on first in At what age quare)	AL HISTC er worked nterview.	in. A found Stone or (As ic Asbestos Other di Type Lengi	ry? (As long mineral minong as one ye milling or pusts, furnes o of exposure the of exposure that in a text-	ew? If yes, si as one year) ining, quarryii rari rocessing? (E r smuke? If y	2) 1.4 2) 1.7 2)	years years years years years	No No No	(76)
•	1	Ask only	UPATION: y on first in At what age quare) (1)	AL HISTO er worked hterview. e did you f	in. A found Stone or (As lo Asbestos Other di Type Lengt	ry? (As long mineral minong as one ye in illing or pusts, furnes of exposure the of exposure the of exposure the of exposure (4)	as one year) as one year) ing, quarryir arocessing? [E r smuke? If y re [E mill? (Wri	2) 1.4 2) 1.7 2)	years years years years years	No No No	(76)
•	1	Ask only	UPATION: y on first in At what age quare) (1)	AL HISTO er worked hterview. e did you f	in. A found Stone or (As lo Asbestos Other di Type Lengt	ry? (As long mineral minong as one ye in illing or pusts, furnes of exposure the of exposure the of exposure the of exposure (4)	as one year) as one year) ing, quarryir arocessing? [E r smuke? If y re [E mill? (Wri	2) 1.4 2) 1.4 2) 1.5 2)	years years years years years	No No No	(76)
	(2) Synthetic or wool (80)	Ask only	y on first in that age quare) (1)	AL HISTO er worked hterview. e did you f	in. A found Stone or (As Ic Asbestor Other di Type Lengt	ry? (As long mineral minong as one yet one willing or pusts, furnes of exposure the of exposure the of exposure that a text (4) 30-34	us one year) us one year) us one year) ung, quarryir urocessing? (E r smuke? If y re le mill? (Wr. (5) 35:39	2) 1.4 31 5.9 41 10+ becify what of the pecify what of the pecific of the	years years years years thanges. Yes Yes Yes age in appro	No No No	(76) (77) (78)

APPENDIX B-II

Respiratory Questionnaire for Non-Textile Workers for the Cotton Industry

Id	entification No.		Interviewe	r Code
Lo	cation		Date of In	terview
		A. IDENTIFICAT	TION	
1.	NAME (Last) (Fi	st) (Middle Initial)	3. PHONE NUMBER AREA CODE () NO.	4 SOCIAL SECURITY F (optional see below)
2.		, Street, or Rural Route, Town, County, State, de)	5. BIRTHDATE (Mo., Day, Yr.)	6. AGE LAST BIRTHDAY
			7. SEX 1 // Male	2 / Female
			8. ETHNIC GROUP	OR ANCESTRY
			2.	t of Hispanic Origin t of Hispanic Origin Indian or AlaskanNativo Pacific Islander
9.	STANDING HEIGHT	10. WEIGHT	11. WORK SHIFT	
	(cm)		1st 2	nd 3rd7
12.	Please indicate primary	y assigned work area and e indicate and note perce	percent of time spen nt of time for each.	t at that site. If at
	PRIMARY WORK AREA			
	SPECIFIC JOB			
13.	APPROPRIATE INDUSTRY 1 Garnetting	3 Cotton W	arehouse 5 🗀	Cotton Classification
	2 Cottonseed Oil	Mill 4 🗍 Utilizat	ion 6	Cotton Ginning
(Fu	rnishing your Social Sec	urity number is voluntary	. Your refusal to p	rovide this number will

(Furnishing your Social Security number is voluntary. Your refusal to provide this number will not affect any right, benefit, or privilege to which you would be entitled if you did provide your Social Security number. Your Social Security number is being requested since it will permit use in future determinations in, statistical research studies.)

B. OCCUPATIONAL HISTORY TABLE

Complete the following table showing the entire work history of the individual from present to initial amployment. Sporadic, part-time periods of employment, each of no significant duration, should be grouped if possible.

HAZARDOUS-HEALTH EXPOSURE ASSOCIATED WITH WORK	YES NO IF YES, DESCRIBE								
AVERAGE NO. DAYS WORKED	Ä								
	SPECIFIC OCCUPATION								
E OF MENT	19 19								
TENUR	FROM TO 19 19								
	INDUSTRY AND LOCATION								

	C. SYMPR	UMS				
	actual wording of each question. Put X in a doubt record "No".	pprop	riate square	after each q	uestion. W	er
COU	<u>би</u>					
1.	Do you usually cough first thing in the mornin (on getting up)* (Count a cough with first smoke or on "first going out of doors". Exclude clearing throat or a single cough.)	ng?	1 / Yes	2 No		
2.	Do you usually cough during the day or at night (Ignore an occasional cough.)	ht?	1 // Yes	2/ No		
If	YES to either question 1 or 2:					
	Do you cough like this on most days for as much three months a year?	th as	1 / Yes	2 No	9 NA	
4.	Do you cough on any particular day of the week	(?	1 / Yes	2 / No		
lf	YES:					
5.	Which day? Mon. Tue. Wed. Thur. Fri.	. Sa	it. Sun.	***************************************		
PHL	EGM					
6.	Do you usually bring up any phlegm from your chest first thing in the morning? (on getting up)* (Count phlegm with the first smoke or o "first going out of doors." Exclude phlegm from the nose. Count swallowed phlegm.)) on	1 / Yes	2 No		
7.	Do you usually bring up any phlegm from your chest during the day or at night? (Accept twice or more.)		1 / Yes	2 / No		
If	YES to either question 6 or 7:					
8.	Do you bring up phlegm Tike this on most days for as much as three months each year?		1 Yes	2 No		
If	YES to question 3 or 8:			-		
9.	Now long have you had this phlegm? (cough) (Write in number of years)	(1) (2)	2 years	_	9 years	
		(3)		ears		
*The	ese words are for subjects who work at night	(4)		rs		

CHES	T ILLNESS					
10.	In the past three years, have you had a period of (increased) cough and phlegm	(1)		No		
	lasting for 3 weeks or more?	(2)		Yes,	only one	period
Fo	r subjects who usually have phlegm:	(3)		Yes,	two or m	ore periods
11.	During the past 3 years have you had any chest illness which has kept you off work, indoors at home or in bed? (For as long as one week, flu?)	1		Yes	2 <u> </u>	No
If	YES to 11:					
12.	Did you bring up (more) phelgm than usual in any of these illnesses?	1		Yes	2 🗀	No
If	YES to 12: During the past three years have you ha	ad:				
13.	Only one such illness with increased phelgm?	1	\Box	Yes	2 🗀	No
14.	More than one such illness:	1	口	Yes	2 🗀	No
		Br.	. Brade	e		
TIGH	INESS					
15.	Does your chest ever feel tight or your breathing become difficult?	1		Yes	2 🗁	No
16.	Is your chest tight or your breathing difficult on any particular day of the week? (after a week or 10 days away from the mill)	1		Yes	2 🗀	No
17.	If YES, Which day? Mon. (3) (4) (5) Wed. Thus (2) Sometimes Always		(6) Fri	•	(7) Sat.	(8) Sun.
18.	If YES Monday: At what time on Monday does your cheel tight or your breathing diffic					ering mill
(ASK	ONLY IF NO TO QUESTION 15)					
19.	In the past, has your thest ever been tight or your breathing difficult on any particular day of the week?	1 /	- '	íes	2 🗂	No
20.	If YES, Which day? Mon. Tues. Wed. Thu (1) (2) Sometimes Always		(6) Fri		(7) Sat.	(8) Sun.

BREA	THLESSNESS		
21.	If disabled from walking by any condition other than heart or lung disease put "X" in the space and leave questions (22-30) unasked.		
22.	Are you ever troubled by shortness of breath, when hurrying on the level or walking up a slight hill?	1 / Yes	2 No
1f	NO, grade is 1. If YES, proceed to next question		
23.	Do you get short of breath walking with other people at an ordinary pace on the level?	1 Yes	2 / No
If	$\ensuremath{\text{NO}}_{\bullet}$ grade is 2. If YES, proceed to next question		
24.	Do you have to stop for breath when walking at your own pace on the level?	1 Yes	2 / No
lf	NO, grade is 3. If YES, proceed to next question		
25.	Are you short of breath on washing or dressing?	1 🔲 Yes	2 No
,1 <i>f</i>	NO, grade is 4. If YES, grade is 5.		
26.		Dyspnea Grd.	
ON M	ONDAYS:		
27.	Are you ever troubled by shortness of breath, when hurrying on the level or walking up a slight hill?	1 / Yes	2 No
If	NO, grade is 1. If YES, proceed to next question		
28.	Do you get short of breath walking with other- people at an ordinary pace on the level?	1 Yes	2 No
Îſ	NO, grade is 2, If YES, proceed to next question	•	
29.	Do you have to stop for breath when walking at your own pace on the level?	1 / Yes	2 / No
lf	NO, grade is 3. If YES, proceed to next question:		
3 0.	Are you short of breath on washing or dressing?	1 / Yes	2 / No
If	NO, grade is 4. If YES, grade is 5		
31.		8. Grd	
ЭНТО	R ILLNESSES AND ALLERGY HISTORY		
32.	Do you have a heart condition for which you are under a doctor's care?	1 / Yes	2 No

§ 19	10.1043				29 CFF	Ch. XV	'II (7–1–	99 Edition)		
отн	ER ILLNESSES	AND AL	LERGY H	ISTORY CO	ONT INUED:					
33.	Have you ev	ver had	asthma	1?			1 / Ye	s 2 <u></u>	7 No	
	If yes, die	d it be	gin: (1) Befor	re age 30					
			((2) After	r age 30					
34.	If yes beforever going	ore 30: to wor	did y k in a	ou have a textile m	sthma bei nill?	fore	1 / Ye	es 2	7 No	
35.	Have you ex (other than			ever or of	ther aller	gies	1 Ye	es 2	7 No	
TOB/	ACCO SMOKING									
36.	Do you smol Record Yes month ago.	if reg					1 / Ye	es 2 <u> </u>	7 No	
11	F NO to (33).	•								
37.	Have you ev pipe. Reco as much as tobacco a m	ord NO one ci	if subj garette	ect has r a day, c	never smok or 1 oz. c	ed f	1 🦳 Ye	es 2 <u> </u>	7 No	
ma	f Yes to (33) any years? (ne appropriat	Write	in spec							
		(1)	(2)	(3)	(4)	(5)	(6)	(7)	(8)	<u>(9)</u>
	Years	(<5)	(5-9)	(10-14)	(15-19)	(20-24)	(25-29)	(30-34)	(35-39)	(>40)
38.	Cigarettes		<u> </u>		<u> </u>	<u> </u>	<u> </u>			<u> </u>
39.	Pipe						<u> </u>		L	
40.	Cigars	<u> </u>	<u> </u>	<u> </u>	<u> </u>	<u> </u>	<u> </u>		<u> </u>	<u> </u>
41.	If cigarett Write in nu				day?		1/2 1 pa	than 1/2 pack, but ck, but 1 2 packs o	less than	n 1 pack 1 1/2 packs
42.	Number of p	oack ye	ars:	-						
43.	13. If an ex-smoker (cigarettes, cigar or pipe), how long since you stopped? (Write in number of year							year years years		
							years years			

Occupational	Safety	and	Health	Δdmin	Lahor
Occupational	Saletv	anu	пеаш	Autilii.,	Labui

occu	PATIONAL HISTORY			
Have	you ever worked in:			
44.	A foundry? (As long as one year)	1 🔲 Yes	2 / No	
45.	Stone or mineral mining, quarrying or processing? (As long as one year)	1 / Yes	2 No	
46.	Asbestos milling or processing? (Ever)	1 / Yes	2 / No	
47.	Cotton or cotton blend mill? (For controls only)	1 Yes	2 No	
48.	Other dusts, fumes or smoke? If yes, specify.	1 Yes	2 / No	
	Type of exposure			
	Length of exposure			

APPENDIX 6-III ABBREVIATED RESPIRATORY QUESTIONNAIRE

PLANT.		SOCIAL SEC	CURITYN	0		
				DAY	MONTH (figures) (l	YEAR est 2 digits)
NAME		DATE OF IN	ITERVIEV	v		
(Surneme)		DATE OF B	IRTH			
(First Nemes)				М		F
ADDRESS		AGE				(10)
		RACEW		INC	D. 0T	HER (11)
INTERVIEWER: 1 2 3 4 5 6 7	8 (12)					
WORK SHIFT: 1st 2nd	3rd	(13)	STAN	OING HEIG	інт	(14,15
PRESENT WORK AREA			WEIGH	(T		(16,18
If working in more than one specified work are	a, X area	where most of	the work s	hift is spen	t. If "other,	" but spendir
25% of the work shift in one of the specified wor						
area within that department where most of the wo						
spinning and weaving where many work rooms r employee is assigned — if he works in more than						
(19) (20) (2 Workroom Ca		(23) (24)	(25) (26	i) (27)	(28) (29) (30)

	Workroom Number	(19) Open	(20) Pick	Ares	(21) Cerd #1	(22) #2	(23) Spin	(24) Wind	(25) Twist	(26) Spool	(27) Warp	(28) Slash	(29) Weave	(30) Other
AT RISK (cotton &	1			Cards										
cotton blend)	2			Draw										
	3			Comb										
	4			Rove										
	5			Thru Out										
	6													
	7 (atl)													
Control (synthe- tic & wool)	8													
Ex-Work- er (cotton)	9													
	1	ı		1	I		I	I	ı	i i	i	1		

Use actual wording of each question. Put X in appropriate square after each question. When in doubt record 'No', When no square, circle appropriate answer.

۵,	COUGH		
	(on getting up)1 Do you usually cough first thing in the morning?	Yes No	
	(Count a cough with first smoke or on "first going out of doors."		
	Exclude clearing throat or a single cough.)		
	Do you usually cough during the day or at night?	_Yes No	(32)
	(Ignore an occasional cough.)		
If n	res' to either question (31-32):		
	•	V N-	(22)
	Do you cough like this on most days for as much as three months a year?	_ T es NO	(33)
	Do you cough on any particular day of the week?	YesNo	(34)
	(1) (2) (3) (4) (5) (6) (7)		
if "	Yes': Which day? Mon., Tues. Wed. Thur. Fri. Sat. Sun.		(35)
C.	PHLEGM or alternative word to suit local custom. (on getting up)1		
	Do you usually bring up any phiegm from your chest first thing in		
	the morning? (Count philegm with the first smoke or on "first going		
	out of doors." Exclude philegm from the nose. Count swallowed philegm.)	Yes No	(36)
	priegra.)		
	Do you usually bring up any phiegm from your chest during the day or at	_Yes No	(27)
	night? (Accept twice or more.)	_163100	(3/)
If "	'es' to either question (36) or (37):		
	Do you bring up phiegm like this on most days for as much as three		
	months each year?	_Yes No.	(38)
	res' to question (33) or (38):		
	(cough) (1) 🖸 2 years or less		
	How long have you had this phlegm? (Write in number of years (2) More than 2 years-9 years		
	••••••		
	(3) 🔲 10-19 years		
	(4) 🔲 20+ years		
tTh	ese words are for subjects who work at night		
	TANTIER		
O.	TIGHTNESS	A) a	(20)
	Does your chest ever feel tight or your breathing become difficult?Yes	140	(39)
	Is your chest tight or your breathing difficult on any particular day of the week? (after a week or 10 days away from the mill)	No	_ (40)
	(3) (4) (5) (6) (7) (8)		
	If 'Yes': Which day? Mon Tues Wed Thur. Fri. Sat. Sun.		
	(1) / (2)		(41)
	Sometimes Always		
	If 'Yes' Monday: At what time on Monday does your chest 1 Before entering the mill		(42)
	feel tight or your breathing difficult? 2		
	(Ask only if NO to Question (45)		
	In the past, has your chest ever been tight or your breathing		
	difficult on any particular day of the week?YesYes	No	_ (43)
	(3) (4) (5) (6) (7) (8)		_
	If 'Yes': Which day? Mon Tues Wed Thur. Fri. Sat. Sun		(44)
	(1) (2) Sometimes Alwuys		
	, , , , , , , , , , , , , , , , , , ,		
	F. PARIAGE ANALYSIS		

^{*}Have you changed your smoking habits since last interview? If yes, specify what changes.

APPENDIX C--Spirometry Prediction Tables for Normal Males and Females TABLE 1. PREDICTED FVC FOR MALES (KNUDSON, ET AL.: AM. REV. RESPIR. DIS. 1976, 113, 587.)

%%\$	6.03
~~~~~~~~~~~~~~~~~~~~~~~~~~~~~~~~~~~~~	6.75
6 9 9 9 9 9 9 9 9 9 9 9 9 9 9 9 9 9 9 9	9. 9.
8680202020202020202020202020202020202020	92.9
7.2.2.2.2.3.3.3.3.3.3.3.3.3.3.3.3.3.3.3.	26.9
88899555555555555555555555555555555555	96.98
2,272 uu uu uu uu uu uu uu uu 4,44,444,455 uu 1,000 uu 1,	7.04
2.012.02.02.02.02.02.02.02.02.02.02.02.02.02	7.10
\$\text{\$\frac{1}{2}\$} \text{\$\frac{1}{2}\$} \$\	7.15
7.02.02.02.02.02.02.02.02.02.02.02.02.02.	7.21
2.2.2.2.2.2.2.2.2.2.2.2.2.2.2.2.2.2.2.	7.27
23.282 28.282 28.282 28.282 28.282 28.282 28.282 28.282 28.282 28.282 28.282 28.282 28.282 28.282 28.282 28.282 28.282 28.282 28.2822	7.33
# 6.4.4.4.4.4.4.4.4.4.4.4.4.4.4.4.4.4.4.4	7.39
33 44.4 4.4 4.4 4.4 4.4 4.4 4.4 4.4 4.4 4.	7.44
\$\$\text{\$\	7.50
%%%%%%%%%%%%%%%%%%%%%%%%%%%%%%%%%%%%%%	7.56
5.50	7.62
33 56 57 57 57 57 57 57 57 57 57 57	7.68
8.000,000,000,000,000,000,000,000,000,00	7.73
2.5.5.5.5.5.5.5.5.5.5.5.5.5.5.5.5.5.5.5	7.79
2.6.1.2.4.4.4.4.4.4.4.4.4.4.4.4.4.4.4.4.4.4	7.85
2,8844444444444444444444444444444444444	7.08
	6.92
ੑਫ਼	6.77
	6.61
TH	82.0

AGE

```
88887272727273
```

APPENDIX D TO \$1910.1043—PULMONARY FUNCTION STANDARDS FOR COTTON DUST STANDARD

The spirometric measurements of pulmonary function shall conform to the following minimum standards, and these standards are not intended to preclude additional testing or alternate methods which can be determined to be superior.

I. APPARATUS

- a. The instrument shall be accurate to within ± 50 milliliters or within ± 3 percent of reading, whichever is greater.
- b. The instrument should be capable of measuring vital capacity from 0 to 7 liters
- c. The instrument shall have a low inertia and offer low resistance to airflow such that the resistance to airflow at 12 liters per second must be less than 1.5 cm H₂ O/(liter/sec).
- d. The zero time point for the purpose of timing the FEV_1 shall be determined by extrapolating the steepest portion of the volume time curve back to the maximal inspiration volume (1, 2, 3, 4) or by an equivalent method
- e. Instruments incorporating measurements of airflow to determine volume shall conform to the same volume accuracy stated in (a) of this section when presented with flow rates from at least 0 to 12 liters per second.
- f. The instrument or user of the instrument must have a means of correcting volumes to body temperature saturated with water vapor (BTPS) under conditions of varying ambient spirometer temperatures and barometric pressures.
- g. The instrument used shall provide a tracing or display of either flow versus volume or volume versus time during the entire forced expiration. A tracing or display is necessary to determine whether the patient has performed the test properly. The tracing must be stored and available for recall and must be of sufficient size that hand measurements may be made within requirement of paragraph (a) of this section. If a paper record is made it must have a paper speed of at least 2 cm/sec and a volume sensitivity of at least 10.0 mm of chart per liter of volume.
- h. The instrument shall be capable of accumulating volume for a minimum of 10 seconds and shall not stop accumulating volume before (1) the volume change for a 0.5 second interval is less than 25 milliliters, or (2) the flow is less than 50 milliliters per second for a 0.5 second interval.
- i. The forced vital capacity (FVC) and forced expiratory volume in 1 second (FEV $_{1.0}$) measurements shall comply with the accuracy requirements stated in paragraph (a) of this section. That is, they should be accurately measured to within ± 50 ml or

within ± 3 percent of reading, whichever is greater.

j. The instrument must be capable of being calibrated in the field with respect to the FEV $_1$ and FVC. This calibration of the FEV $_1$ and FVC may be either directly or indirectly through volume and time base measurements. The volume calibration source should provide a volume displacement of at least 2 liters and should be accurate to within ± 30 milliliters.

II. TECHNIQUE FOR MEASUREMENT OF FORCED VITAL CAPACITY MANEUVER

- a. Use of a nose clip is recommended but not required. The procedures shall be explained in simple terms to the patient who shall be instructed to loosen any tight clothing and stand in front of the apparatus. The subject may sit, but care should be taken on repeat testing that the same position be used and, if possible, the same spirometer. Particular attention shall be given to insure that the chin is slightly elevated with the neck slightly extended. The patient shall be instructed to make a full inspiration from a normal breathing pattern and then blow into the apparatus, without interruption, as hard, fast, and completely as possible. At least three forced expirations shall be carried out. During the maneuvers, the patient shall be observed for compliance with instruction. The expirations shall be checked visually for reproducibility from flow-volume or volumetime tracings or displays. The following efforts shall be judged unacceptable when the patient:
- 1. Has not reached full inspiration preceding the forced expiration,
- 2. Has not used maximal effort during the entire forced expiration.
- 3. Has not continued the expiration for at least 5 seconds or until an obvious plateau in the volume time curve has occurred,
 - 4. Has coughed or closed his glottis,
- 5. Has an obstructed mouthpiece or a leak around the mouthpiece (obstruction due to tongue being placed in front of mouthpiece, false teeth falling in front of mouthpiece, etc.)
- 6. Has an unsatisfactory start of expiration, one characterized by excessive hesitation (or false starts), and therefore not allowing back extrapolation of time 0 (extrapolated volume on the volume time tracing must be less than 10 percent of the FVC.)
- 7. Has an excessive variability between the three acceptable curves. The variation between the two largest FVC's and FEV,'s of the three satisfactory tracings should not exceed 10 percent or ± 100 milliliters, whichever is greater.
- b. Periodic and routine recalibration of the instrument or method for recording FVC and $\text{FEV}_{1.0}$ should be performed using a syringe or other volume source of at least 2 liters.

III INTERPRETATION OF SPIROGRAM

- a. The first step in evaluating a spirogram should be to determine whether or not the patient has performed the test properly or as described in II above. From the three satisfactory tracings, the forced vital capacity (FVC) and forced expiratory volume in 1 second (FEV $_{\rm L}$ 0) shall be measured and recorded. The largest observed FVC and largest observed FEV $_{\rm L}$ 1 shall be used in the analysis regardless of the curve(s) on which they occur.
- b. The following guidelines are recommended by NIOSH for the evaluation and management of workers exposed to cotton dust. It is important to note that employees who show reductions in FEV_1/FVC ratio below .75 or drops in Monday FEV_1 of 5 percent or greater on their initial screening exam, should be re-evaluated within a month of the first exam. Those who show consistent decrease in lung function, as shown on the following table, should be managed as recommended.

IV. QUALIFICATIONS OF PERSONNEL ADMINISTERING THE TEST

Technicians who perform pulmonary function testing should have the basic knowledge required to produce meaningful results. Training consisting of approximately 16 hours of formal instruction should cover the following areas.

- a. Basic physiology of the forced vital capacity maneuver and the determinants of airflow limitation with emphasis on the relation to reproducibility of results.
- b. Instrumentation requirements including calibration procedures, sources of error and their correction.
- c. Performance of the testing including subject coaching, recognition of improperly performed maneuvers and corrective actions.
- d. Data quality with emphasis on reproducibility.
- e. Actual use of the equipment under supervised conditions.
- $\ensuremath{\mathrm{f.}}$ Measurement of tracings and calculations of results.

APPENDIX E TO §1910.1043—VERTICAL ELUTRIATOR EQUIVALENCY PROTOCOL

a. Samples to be taken—In order to ascertain equivalency, it is necessary to collect a total of 100 samples from at least 10 sites in a mill. That is, there should be 10 replicate readings at each of 10 sites. The sites should represent dust levels which vary over the allowable range of 0.5 to 2 times the permissible exposure limit. Each sample requires the use of two vertical elutriators (VE's) and at least one but not more than two alternative devices (AD's). Thus, the end result is 200 VE readings and either 100 or 200 AD readings The 2 VE readings and the 1 or 2 AD readings at each time and site must be made simulta-

neously. That is, the two VE's and one or two AD's must be arranged together in such a way that they are measuring essentially the same dust levels.

- b. Data averaging—The two VE readings taken at each site are then averaged. These averages are to be used as the 100 VE readings. If two alternate devices were used, their test results are also averaged. Thus, after this step is accomplished, there will be 100 VE readings and 100 AD readings.
- c. Differences—For each of the 100 sets of measurements (VE and AD) the difference is obtained as the average VE reading minus the AD reading. Call these differences D_i. Thus, we have.

$$D_i = VE_i - AD_i$$
, $i = 1, 2, ..., 100$ (1)

Next we compute the arithmetic mean and standard deviations of the differences, using equations (2) and (3), respectively.

$$\overline{X_D} = \frac{1}{N} \sum_{i=1}^{N} D_i$$
 (2)

$$S_{D} = \sqrt{\frac{\sum D_{i}^{2} - \frac{\left(\sum D_{i}\right)^{2}}{N}}{N-1}}$$
 (3)

where N equals the number of differences (100 in this case), $X_{\rm D}$ is the arithmetic mean and $S_{\rm D}$ is the standard deviation.

We next calculate the critical value as T = $KS_D + |\bar{X}_D|$ where K = 1.87, based on 100 samples.

d. *Equivalency test*. The next step is to obtain the average of the 100 VE readings. This is obtained by equation (4)

$$\overline{X}_{VE} = \frac{1}{n} \left(\sum_{i=1}^{N} VE_i \right)$$
 (4)

We next multiply 0.25 by \bar{X}_{VE} . If $T \leq 0.25$ \bar{X}_{VE} , we can say that the alternate device has passed the equivalency test.

[43 FR 27394, June 23, 1978; 43 FR 35035, Aug. 8, 1978, as amended at 45 FR 67340, Oct. 10, 1980; 50 FR 51173, Dec. 13, 1985; 51 FR 24325, July 3, 1986; 54 FR 24334, June 7, 1989; 61 FR 5508, Feb. 13, 1996; 63 FR 1290, Jan. 8, 1998]

§ 1910.1044 1,2-dibromo-3-chloropropane.

- (a) *Scope and application*. (1) This section applies to occupational exposure to 1,2-dibromo-3-chloropropane (DBCP).
- (2) This section does not apply to:
- (i) Exposure to DBCP which results solely from the application and use of DBCP as a pesticide; or

- (ii) The storage, transportation, distribution or sale of DBCP in intact containers sealed in such a manner as to prevent exposure to DBCP vapors or liquid, except for the requirements of paragraphs (i), (n) and (o) of this section.
- (b) Definitions. Authorized person means any person required by his duties to be present in regulated areas and authorized to do so by his employer, by this section, or by the Act. Authorized person also includes any person entering such areas as a designated representative of employees exercising an opportunity to observe employee exposure monitoring.

DBCP means 1,2-dibromo-3-chloropropane, Chemical Abstracts Service Registry Number 96–12–8, and includes all forms of DBCP.

Director means the Director, National Institute for Occupational Safety and Health, U.S. Department of Health and Human Services, or designee.

Emergency means any occurrence such as, but not limited to equipment failure, rupture of containers, or failure of control equipment which may, or does, result in an unexpected release of DBCP.

OSHA Area Office means the Area Office of the Occupational Safety and Health Administration having jurisdiction over the geographic area where the affected workplace is located.

Assistant Secretary means the Assistant Secretary of Labor for Occupational Safety and Health, U.S. Department of Labor, or designee.

- (c) Permissible exposure limit—(1) Inhalation. The employer shall assure that no employee is exposed to an airborne concentration of DBCP in excess of 1 part DBCP per billion parts of air (ppb) as an 8-hour time-weighted average.
- (2) Dermal and eye exposure. The employer shall assure that no employee is exposed to eye or skin contact with DBCP.
- (d) Notification of use. Within ten (10) days following the introduction of DBCP into the workplace, every employer who has a workplace where DBCP is present, shall report the following information to the nearest OSHA Area Office for each such workplace;

- (1) The address and location of the workplace:
- (2) A brief description of each process or operation which may result in employee exposure to DBCP;
- (3) The number of employees engaged in each process or operation who may be exposed to DBCP and an estimate of the frequency and degree of exposure that occurs; and
- (4) A brief description of the employer's safety and health program as it relates to limitation of employee exposure to DBCP.
- (e) Regulated areas. (1) The employer shall establish, within each place of employment, regulated areas wherever DBCP concentrations are in excess of the permissible exposure limit.

(2) The employer shall limit access to regulated areas to authorized persons.

- (f) Exposure monitoring—(1) General. (i) Determinations of airborne exposure levels shall be made from air samples that are representative of each employee's exposure to DBCP over an 8-hour period.
- (ii) For the purposes of this paragraph, employee exposure is that exposure which would occur if the employee were not using a respirator.
- (2) Initial. Each employer who has a place of employment in which DBCP is present, shall monitor each workplace and work operation to accurately determine the airborne concentrations of DBCP to which employees may be exposed.
- (3) Frequency. (i) If the monitoring required by this section reveals employee exposures to be below the permissible exposure limit, the employer shall repeat these measurements at least quarterly.
- (ii) If the monitoring required by this section reveals employee exposures to be in excess of the permissible exposure limit, the employer shall repeat these measurements for each such employee at least monthly. The employer shall continue monthly monitoring until at least two consecutive measurements, taken at least seven (7) days apart, are below the permissible exposure limit. Thereafter the employer shall monitor at least quarterly.
- (4) Additional. Whenever there has been a production, process, control, or personnel change which may result in

any new or additional exposure to DBCP, or whenever the employer has any reason to suspect new or additional exposures to DBCP, the employer shall monitor the employees potentially affected by such change for the purpose of redetermining their exposure.

- (5) Employee notification. (i) Within five (5) working days after the receipt of monitoring results, the employer shall notify each employee in writing of the measurements which represent the employee's exposure.
- (ii) Whenever the results indicate that employee exposure exceeds the permissible exposure limit, the employer shall include in the written notice a statement that the permissible exposure limit was exceeded and a description of the corrective action being taken to reduce exposure to or below the permissible exposure limit.
- (6) Accuracy of measurement. The employer shall use a method of measurement which has an accuracy, to a confidence level of 95 percent, of not less than plus or minus 25 percent for concentrations of DBCP at or above the permissible exposure limit.
- (g) Methods of compliance—(1) Priority of compliance methods. The employer shall institute engineering and work practice controls to reduce and maintain employee exposures to DBCP at or below the permissible exposure limit, except to the extent that the employer establishes that such controls are not feasible. Where feasible engineering and work practice controls are not sufficient to reduce employee exposures to within the permissible exposure limit, the employer shall nonetheless use them to reduce exposures to the lowest level achievable by these controls, and shall supplement them by use of respiratory protection.
- (2) Compliance program. (i) The employer shall establish and implement a written program to reduce employee exposures to DBCP to or below the per-

missible exposure limit solely by means of engineering and work practice controls as required by paragraph (g)(1) of this section.

- (ii) The written program shall include a detailed schedule for development and implementation of the engineering and work practice controls. These plans shall be revised at least every six months to reflect the current status of the program.
- (iii) Written plans for these compliance programs shall be submitted upon request to the Assistant Secretary and the Director, and shall be available at the worksite for examination and copying by the Assistant Secretary, the Director, and any affected employee or designated representative of employees.
- (iv) The employer shall institute and maintain at least the controls described in his most recent written compliance program.
- (h) Respiratory protection—(1) General. For employees who are required to use respirators by this section, the employer must provide respirators that comply with the requirements of this paragraph. Respirators must be used during:
- (i) Periods necessary to install or implement feasible engineering and work-practice controls.
- (ii) Maintenance and repair activities for which engineering and work-practice controls are not feasible.
- (iii) Work operations for which feasible engineering and work-practice controls are not yet sufficient to reduce employee exposure to or below the permissible exposure limit.
 - (iv) Emergencies.
- (2) Respirator program. The employer must implement a respiratory protection program in accordance with 29 CFR 1910.134 (b) through (d) (except (d)(1)(iii)), and (f) through (m).
- (3) Respirator selection. The employer must select the appropriate respirator from Table 1 of this section.

TABLE 1—RESPIRATORY PROTECTION FOR DBCP

Airborne concentration of DBCP or condition of use	Respirator type
	(1) Any supplied-air respirator; or (2) any self-contained breathing apparatus. (1) Any supplied-air respirator with full facepiece, helmet, or hood; or (2) any self-contained breathing apparatus with full facepiece.

TABLE 1—RESPIRATORY PROTECTION FOR DBCP—Continued

Airborne concentration of DBCP or condition of use	Respirator type			
(c) Less than or equal to 1,000 ppb	(1) A Type C supplied-air respirator operated in pressure-demand or other positive pressure or continuous flow mode.			
(d) Less than or equal to 2,000 ppb	(1) A Type C supplied-air respirator with full facepiece operated in pressure-de- mand or other positive pressure mode, or with full facepiece, helmet, or hood op- erated in continuous flow mode.			
(e) Greater than 2,000 ppb or entry and escape from unknown concentrations.	(1) A combination respirator which includes a Type C supplied-air respirator with full facepiece operated in pressure-demand or other positive pressure or continuous flow mode and an auxiliary self-contained breathing apparatus operated in pressure-demand or positive pressure mode; or (2) a self-contained breathing apparatus with full facepiece operated in pressure-demand or other positive			
(f) Firefighting	pressure mode. (1) A self-contained breathing apparatus with full facepiece operated in pressure-demand or other positive pressure mode.			

- (i) *Emergency situations*—(1) *Written plans.* (i) A written plan for emergency situations shall be developed for each workplace in which DBCP is present.
- (ii) Appropriate portions of the plan shall be implemented in the event of an emergency.
- (2) Employees engaged in correcting emergency conditions shall be equipped as required in paragraphs (h) and (j) of this section until the emergency is abated.
- (3) Evacuation. Employees not engaged in correcting the emergency shall be removed and restricted from the area and normal operations in the affected area shall not be resumed until the emergency is abated.
- (4) Alerting employees. Where there is a possibility of employee exposure to DBCP due to the occurrence of an emergency, a general alarm shall be installed and maintained to promptly alert employees of such occurrences.
- (5) Medical surveillance. For any employee exposed to DBCP in an emergency situation, the employer shall provide medical surveillance in accordance with paragraph (m)(6) of this section.
- (6) Exposure monitoring. (i) Following an emergency, the employer shall conduct monitoring which complies with paragraph (f) of this section.
- (ii) In workplaces not normally subject to periodic monitoring, the employer may terminate monitoring when two consecutive measurements indicate exposures below the permissible exposure limit.
- (j) *Protective clothing and equipments* (1) *Provision and use.* Where there is any possibility of eye or dermal con-

- tact with liquid or solid DBCP, the employer shall provide, at no cost to the employee, and assure that the employee wears impermeable protective clothing and equipment to protect the area of the body which may come in contact with DBCP. Eye and face protection shall meet the requirements of § 1910.133 of this part.
- (2) Removal and storage. (i) The employer shall assure that employees remove DBCP contaminated work clothing only in change rooms provided in accordance with paragraph (l) (1) of this section.
- (ii) The employer shall assure that employees promptly remove any protective clothing and equipment which becomes contaminated with DBCP-containing liquids and solids. This clothing shall not be reworn until the DBCP has been removed from the clothing or equipment.
- (iii) The employer shall assure that no employee takes DBCP contaminated protective devices and work clothing out of the change room, except those employees authorized to do so for the purpose of laundering, maintenance, of disposal.
- (iv) DBCP-contaminated protective devices and work clothing shall be placed and stored in closed containers which prevent dispersion of the DBCP outside the container.
- (v) Containers of DBCP contaminated protective devices or work clothing which are to be taken out of change rooms or the workplace for cleaning, maintenance or disposal, shall bear labels in accordance with paragraph (o) (3) of this section.

- (3) Cleaning and replacement. (i) The employer shall clean, launder, repair, or replace protective clothing and equipment required by this paragraph to maintain their effectiveness. The employer shall provide clean protective clothing and equipment at least daily to each affected employee.
- (ii) The employer shall inform any person who launders or clean DBCP-contaminated protective clothing or equipment of the potentially harmful effects of exposure to DBCP.
- (iii) The employer shall prohibit the removal of DBCP from protective clothing and equipment by blowing or shaking.
- (k) *Housekeeping*—(1) *Surfaces.* (i) All workplace surfaces shall be maintained free of visible accumulations of DBCP.
- (ii) Dry sweeping and the use of compressed air for the cleaning of floors and other surfaces is prohibited where DBCP dusts or liquids are present.
- (iii) Where vacuuming methods are selected to clean floors and other surfaces, either portable units or a permanent system may be used.
- (a) If a portable unit is selected, the exhaust shall be attached to the general workplace exhaust ventilation system or collected within the vacuum unit, equipped with high efficiency filters or other appropriate means of contaminant removal, so that DBCP is not reintroduced into the workplace air; and
- (b) Portable vacuum units used to collect DBCP may not be used for other cleaning purposes and shall be labeled as prescribed by paragraph (o)(3) of this section.
- (iv) Cleaning of floors and other surfaces contaminated with DBCP-containing dusts shall not be performed by washing down with a hose, unless a fine spray has first been laid down.
- (2) Liquids. Where DBCP is present in a liquid form, or as a resultant vapor, all containers or vessels containing DBCP shall be enclosed to the maximum extent feasible and tightly covered when not in use.
- (3) Waste disposal. DBCP waste scrap, debris, containers or equipment, shall be disposed of in sealed bags or other closed containers which prevent dispersion of DBCP outside the container.

- (l) Hygiene facilities and practices—(1) Change rooms. The employer shall provide clean change rooms equipped with storage facilities for street clothes and separate storage facilities for protective clothing and equipment whenever employees are required to wear protective clothing and equipment in accordance with paragraphs (h) and (j) of this section.
- (2) Showers. (i) The employer shall assure that employees working in the regulated area shower at the end of the work shift.
- (ii) The employer shall assure that employees whose skin becomes contaminated with DBCP-containing liquids or solids immediately wash or shower to remove any DBCP from the skin.
- (iii) The employer shall provide shower facilities in accordance with 29 CFR 1910.141(d)(3).
- (3) Lunchrooms. The employer shall provide lunchroom facilities which have a temperature controlled, positive pressure, filtered air supply, and which are readily accessible to employees working in regulated areas.
- (4) Lavatories. (i) The employer shall assure that employees working in the regulated area remove protective clothing and wash their hands and face prior to eating.
- (ii) The employer shall provide a sufficient number of lavatory facilities which comply with 29 CFR 1910.141(d) (1) and (2).
- (5) Prohibition of activities in regulated areas. The employer shall assure that, in regulated areas, food or beverages are not present or consumed, smoking products and implements are not present or used, and cosmetics are not present or applied.
- (m) Medical surveillance—(1) General. (i) The employer shall make available a medical surveillance program for employees who work in regulated areas and employees who are subjected to DBCP exposures in an emergency situation.
- (ii) All medical examinations and procedures shall be performed by or under the supervision of a licensed physician, and shall be provided without cost to the employee.
- (2) Frequency and content. At the time of initial assignment, and annually

thereafter, the employer shall provide a medical examination for employees who work in regulated areas, which includes at least the following:

- (i) A medical and occupational history including reproductive history.
- (ii) A physical examination, including examination of the genito-urinary tract, testicle size and body habitus, including a determination of sperm count.
- (iii) A serum specimen shall be obtained and the following determinations made by radioimmunoassay techniques utilizing National Institutes of Health (NIH) specific antigen or one of equivalent sensitivity:
- (a) Serum follicle stimulating hormone (FSH);
- (b) Serum luteinizing hormone (LH); and
 - (c) Serum total estrogen (females).
- (iv) Any other tests deemed appropriate by the examining physician.
- (3) Additional examinations. If the employee for any reason develops signs or symptoms commonly associated with exposure to DBCP, the employer shall provide the employee with a medical examination which shall include those elements considered appropriate by the examining physician.
- (4) Information provided to the physician. The employer shall provide the following information to the examining physician:
- (i) A copy of this regulation and its appendices;
- (ii) A description of the affected employee's duties as they relate to the employee's exposure;
- (iii) The level of DBCP to which the employee is exposed; and
- (iv) A description of any personal protective equipment used or to be used.
- (5) Physician's written opinion. (i) For each examination under this section, the employer shall obtain and provide the employee with a written opinion from the examining physician which shall include:
- (a) The results of the medical tests performed;
- (b) The physician's opinion as to whether the employee has any detected medical condition which would place the employee at an increased risk of

material impairment of health from exposure to DBCP; and

- (c) Any recommended limitations upon the employee's exposure to DBCP or upon the use of protective clothing and equipment such as respirators.
- (ii) The employer shall instruct the physician not to reveal in the written opinion specific findings or diagnoses unrelated to occupational exposure.
- (6) Emergency situations. If the employee is exposed to DBCP in an emergency situation, the employer shall provide the employee with a sperm count test as soon as practicable, or, if the employee has been vasectionized or is unable to produce a semen specimen, the hormone tests contained in paragraph (m)(2)(iii) of this section. The employer shall provide these same tests three months later.
- (n) Employee information and training—(1) Training program. (i) The employer shall institute a training program for all employees who may be exposed to DBCP and shall assure their participation in such training program.
- (ii) The employer shall assure that each employee is informed of the following:
- (a) The information contained in Appendix A;
- (b) The quantity, location, manner of use, release or storage of DBCP and the specific nature of operations which could result in exposure to DBCP as well as any necessary protective steps;
- (c) The purpose, proper use, and limitations of respirators;
- (d) The purpose and description of the medical surveillance program required by paragraph (m) of this section;
- (e) A review of this standard, including appendices.
- (2) Access to training materials. (i) The employer shall make a copy of this standard and its appendices readily available to all affected employees.
- (ii) The employer shall provide, upon request, all materials relating to the employee information and training program to the Assistant Secretary and the Director.
- (o) Signs and labels—(1) General. (i) The employer may use labels or signs required by other statutes, regulations,

or ordinances in addition to or in combination with, signs and labels required by this paragraph.

- (ii) The employer shall assure that no statement appears on or near any sign or label required by this paragraph which contradicts or detracts from the required sign or label.
- (2) Signs. (i) The employer shall post signs to clearly indicate all regulated areas. These signs shall bear the legend:

DANGER

1,2-Dibromo-3-chloropropane

(Insert appropriate trade or common names)

CANCER HAZARD

AUTHORIZED PERSONNEL ONLY

RESPIRATOR REQUIRED

- (3) Labels. (i) The employer shall assure that precautionary labels are affixed to all containers of DBCP and of products containing DBCP in the workplace, and that the labels remain affixed when the DBCP or products containing DBCP are sold, distributed, or otherwise leave the employer's workplace. Where DBCP or products containing DBCP are sold, distributed or otherwise leave the employer's workplace bearing appropriate labels required by EPA under the regulations in 40 CFR Part 162, the labels required by this paragraph need not be affixed.
- (ii) The employer shall assure that the precautionary labels required by this paragraph are readily visible and legible. The labels shall bear the following legend:

DANGER

1,2-Dibromo-3-chloropropane

CANCER HAZARD

- (p) Recordkeeping—(1) Exposure monitoring. (i) The employer shall establish and maintain an accurate record of all monitoring required by paragraph (f) of this section.
- (ii) This record shall include:
- (a) The dates, number, duration and results of each of the samples taken, including a description of the sampling procedure used to determine representative employee exposure;

- (b) A description of the sampling and analytical methods used:
- (c) Type of respiratory protective devices worn, if any; and
- (d) Name, social security number, and job classification of the employee monitored and of all other employees whose exposure the measurement is intended to represent.
- (iii) The employer shall maintain this record for at least 40 years or the duration of employment plus 20 years, whichever is longer.
- (2) Medical surveillance. (i) The employer shall establish and maintain an accurate record for each employee subject to medical surveillance required by paragraph (m) of this section.
 - (ii) This record shall include:
- (a) The name and social security number of the employee;
- (b) A copy of the physician's written opinion;
- (c) Any employee medical complaints related to exposure to DBCP;
- (d) A copy of the information provided the physician as required by paragraphs (m)(4)(ii) through (m)(4)(iv) of this section; and
- (e) A copy of the employee's medical and work history.
- (iii) The employer shall maintain this record for at least 40 years or the duration of employment plus 20 years, whichever is longer.
- (3) Availability. (i) The employer shall assure that all records required to be maintained by this section be made available upon request to the Assistant Secretary and the Director for examination and copying.
- (ii) Employee exposure monitoring records and employee medical records required by this paragraph shall be provided upon request to employees, designated representatives, and the Assistant Secretary in accordance with 29 CFR 1910.20 (a) through (e) and (g) through (i).
- (4) Transfer of records. (i) If the employer ceases to do business, the successor employer shall receive and retain all records required to be maintained by paragraph (p) of this section for the prescribed period.
- (ii) If the employer ceases to do business and there is no successor employer to receive and retain the records for the prescribed period, the employer

shall transmit these records by mail to the Director.

- (iii) At the expiration of the retention period for the records required to be maintained under paragraph (p) of this section, the employer shall transmit these records by mail to the Director.
- (iv) The employer shall also comply with any additional requirements involving transfer of records set forth in 29 CFR 1910.20(h).
- (q) Observation of monitoring—(1) Employee observation. The employer shall provide affected employees, or their designated representatives, with an opportunity to observe any monitoring of employee exposure to DBCP required by this section.
- (2) Observation procedures. (i) Whenever observation of the measuring or monitoring of employee exposure to DBCP requires entry into an area where the use of protective clothing or equipment is required, the employer shall provide the observer with personal protective clothing or equipment required to be worn by employees working in the area, assure the use of such clothing and equipment, and require the observer to comply with all other applicable safety and health procedures.
- (ii) Without interfering with the monitoring or measurement, observers shall be entitled to:
- (a) Receive an explanation of the measurement procedures;
- (b) Observe all steps related to the measurement of airborne concentrations of DBCP performed at the place of exposure; and
 - (c) Record the results obtained.
- (r) Appendices. The information contained in the appendices is not intended, by itself, to create any additional obligations not otherwise imposed or to detract from any existing obligation.

APPENDIX A TO \$1910.1044—SUBSTANCE SAFETY DATA SHEET FOR DBCP

I. SUBSTANCE IDENTIFICATION

- A. Synonyms and trades names: DBCP; Dibromochloropropane; Fumazone (Dow Chemical Company TM); Nemafume; Nemagon (Shell Chemical Co. TM); Nemaset; BBC 12; and OS 1879.
 - B. Permissible exposure:

- 1. Airborne. 1 part DBCP vapor per billion parts of air (1 ppb); time-weighted average (TWA) for an 8-hour workday.
- $2.\ Dermal.$ Eye contact and skin contact with DBCP are prohibited.
- C. Appearance and odor: Technical grade DBCP is a dense yellow or amber liquid with a pungent odor. It may also appear in granular form, or blended in varying concentrations with other liquids.
- D. Uses: DBCP is used to control nematodes, very small worm-like plant parasites, on crops including cotton, soybeans, fruits, nuts, vegetables and ornamentals.

II. HEALTH HAZARD DATA

- A. Routes of entry: Employees may be exposed:
 - 1. Through inhalation (breathing);
 - 2. Through ingestion (swallowing);
 - 3. Skin contact; and
 - 4. Eye contact.
 - B. Effects of exposure:
- 1. Acute exposure. DBCP may cause drowsiness, irritation of the eyes, nose, throat and skin, nausea and vomiting. In addition, overexposure may cause damage to the lungs, liver or kidneys.
- 2. Chronic exposure. Prolonged or repeated exposure to DBCP has been shown to cause sterility in humans. It also has been shown to produce cancer and sterility in laboratory animals and has been determined to constitute an increased risk of cancer in man.
- 3. Reporting Signs and Symptoms. If you develop any of the above signs or symptoms that you think are caused by exposure to DBCP, you should inform your employer.

III. EMERGENCY FIRST AID PROCEDURES

- A. Eye exposure. If DBCP liquid or dust containing DBCP gets into your eyes, wash your eyes immediately with large amounts of water, lifting the lower and upper lids occasionally. Get medical attention immediately. Contact lenses should not be worn when working with DBCP.
- B. Skin exposure. If DBCP liquids or dusts containing DBCP get on your skin, immediately wash using soap or mild detergent and water. If DBCP liquids or dusts containing DBCP penetrate through your clothing, remove the clothing immediately and wash. If irritation is present after washing get medical attention.
- C. Breathing. If you or any person breathe in large amounts of DBCP, move the exposed person to fresh air at once. If breathing has stopped, perform artificial respiration. Do not use mouth-to-mouth. Keep the affected person warm and at rest. Get medical attention as soon as possible.
- D. Swallowing. When DBCP has been swallowed and the person is conscious, give the person large amounts of water immediately. After the water has been swallowed, try to

get the person to vomit by having him touch the back of his throat with his finger. Do not make an unconscious person vomit. Get medical attention immediately.

E. Rescue. Notify someone. Put into effect the established emergency rescue procedures. Know the locations of the emergency rescue equipment before the need arises.

IV. RESPIRATORS AND PROTECTIVE CLOTHING

A. Respirators. You may be required to wear a respirator in emergencies and while your employer is in the process of reducing DBCP exposures through engineering controls. If respirators are worn, they must have a National Institute for Occupational Safety and Health (NIOSH) approval label (Older respirators may have a Bureau of Mines Approval label). For effective protection, a respirator must fit your face and head snugly. The respirator should not be loosened or removed in work situations where its use is required. DBCP does not have a detectable odor except at 1,000 times or more above the permissible exposure limit. If you can smell DBCP while wearing a respirator, the respirator is not working correctly; go immediately to fresh air. If you experience difficulty breathing while wearing a respirator, tell your employer.

B. Protective clothing. When working with DBCP you must wear for your protection impermeable work clothing provided by your employer. (Standard rubber and neoprene protective clothing do not offer adequate protection).

DBCP must never be allowed to remain on the skin. Clothing and shoes must not be allowed to become contaminated with DBCP, and if they do, they must be promptly removed and not worn again until completely free of DBCP. Turn in impermeable clothing that has developed leaks for repair or replacement.

C. Eye protection. You must wear splashproof safety goggles where there is any possibility of DBCP liquid or dust contacting vour eves.

V. PRECAUTIONS FOR SAFE USE, HANDLING, AND STORAGE

A. DBCP must be stored in tightly closed containers in a cool, well-ventilated area.

B. If your work clothing may have become contaminated with DBCP, or liquids or dusts containing DBCP, you must change into uncontaminated clothing before leaving the work premises.

C. You must promptly remove any protective clothing that becomes contaminated with DBCP. This clothing must not be reworn until the DBCP is removed from the clothing.

D. If \bar{y} our skin becomes contaminated with DBCP, you must immediately and thoroughly wash or shower with soap or mild detergent and water to remove any DBCP from your skin.

E. You must not keep food, beverages, cosmetics, or smoking materials, nor eat or smoke, in regulated areas.

F. If you work in a regulated area, you must wash your hands thoroughly with soap or mild detergent and water, before eating, smoking or using toilet facilities.

G. If you work in a regulated area, you must remove any protective equipment or clothing before leaving the regulated area.

H. Ask your supervisor where DBCP is used in your work area and for any additional safety and health rules.

VI. ACCESS TO INFORMATION

A. Each year, your employer is required to inform you of the information contained in this Substance Safety Data Sheet for DBCP. In addition, your employer must instruct you in the safe use of DBCP, emergency procedures, and the correct use of protective equipment.

B. Your employer is required to determine whether you are being exposed to DBCP. You or your representative have the right to observe employee exposure measurements and to record the result obtained. Your employer is required to inform you of your exposure. If your employer determines that you are being overexposed, he is required to inform you of the actions which are being taken to reduce your exposure.

C. Your employer is required to keep records of your exposure and medical examinations. Your employer is required to keep exposure and medical data for at least 40 years or the duration of your employment plus 20 years, whichever is longer.

D. Your employer is required to release exposure and medical records to you, your physician, or other individual designated by you upon your written request.

APPENDIX B TO §1910.1044—SUBSTANCE TECHNICAL GUIDELINES FOR DBCP

I. PHYSICAL AND CHEMICAL DATA

A. Substance Identification

1. Synonyms: 1,2-dibromo-3-chloropropane; DBCP, Fumazone; Nemafume; Nemagon; Nemaset; BBC 12; OS 1879. DBCP is also included in agricultural pesticides and fumigants which include the phrase ''Nema—'' in their name.

- 2. Formula: C3H5Br2 C1.
- 3. Molecular Weight: 236. B. Physical Data:
- 1. Boiling point (760 mm HG): 195C (383F)
- 2. Specific gravity (water=1): 2.093.
- 3. Vapor density (air=1 at boiling point of DBCP): Data not available.
 - 4. Melting point: 6C (43F).
- 5. Vapor pressure at 20C (68F): 0.8 mm Hg
- 6. Solubility in water: 1000 ppm.

- 7. Evaporation rate (Butyl Acetate=1): very much less than 1.
- 8. Appearance and odor: Dense yellow or amber liquid with a pungent odor at high concentrations. Any detectable odor of DBCP indicates overexposure.

II. FIRE EXPLOSION AND REACTIVITY HAZARD DATA

A. Fire

- 1. Flash point: 170F (77C)
- 2. Autoignition temperature: Data not available.
- 3. Flammable limits in air, percent by volume: Data not available.
- 4. Extinguishing media: Carbon dioxide, dry chemical.
- 5. Special fire-fighting procedures: Do not use a solid stream of water since a stream will scatter and spread the fire. Use water spray to cool containers exposed to a fire.
- 6. Unusual fire and explosion hazards: None known.
- 7. For purposes of complying with the requirements of §1910.106, liquid DBCP is classified as a Class III A combustible liquid.
- 8. For the purpose of complying with \$1910.309, the classification of hazardous locations as described in article 500 of the National Electrical Code for DBCP shall be Class I, Group D.
- 9. For the purpose of compliance with §1910.157, DBCP is classified as a Class B fire bazard
- 10. For the purpose of compliance with $\S1910.178$, locations classified as hazardous locations due to the presence of DBCP shall be Class I, Group D.
- 11. Sources of ignition are prohibited where DBCP presents a fire or explosion hazard.
- B. Reactivity
- 1. Conditions contributing to instability: None known.
- 2. Incompatibilities: Reacts with chemically active metals, such as aluminum, magnesium and tin alloys.
- 3. Hazardous decomposition products: Toxic gases and vapors (such as HBr, HCl and carbon monoxide) may be released in a fire involving DBCP.
- 4. Special precautions: DBCP will attack some rubber materials and coatings.

III. SPILL, LEAK AND DISPOSAL PROCEDURES

- A. If DBCP is spilled or leaked, the following steps should be taken:
- 1. The area should be evacuated at once and re-entered only after thorough ventilation.
- 2. Ventilate area of spill or leak.
- 3. If in liquid form, collect for reclamation or absorb in paper, vermiculite, dry sand, earth or similar material.
- 4. If in solid form, collect spilled material in the most convenient and safe manner for reclamation or for disposal.

- B. Persons not wearing protective equipment must be restricted from areas of spills or leaks until cleanup has been completed.
 - C. Waste Disposal Methods:
- 1. For small quantities of liquid DBCP, absorb on paper towels, remove to a safe place (such as a fume hood) and burn the paper. Large quantities can be reclaimed or collected and atomized in a suitable combustion chamber equipped with an appropriate effluent gas cleaning device. If liquid DBCP is absorbed in vermiculite, dry sand, earth or similar material and placed in sealed containers it may be disposed of in a State-approved sanitary landfill.
- 2. If in solid form, for small quantities, place on paper towels, remove to a safe place (such as a fume hood) and burn. Large quantities may be reclaimed. However, if this is not practical, dissolve in a flammable solvent (such as alcohol) and atomize in a suitable combustion chamber equipped with an appropriate effluent gas cleaning device. DBCP in solid form may also be disposed in a state-approved sanitary landfill.

IV. MONITORING AND MEASUREMENT PROCEDURES

- A. Exposure above the permissible exposure limit.
- 1. Eight Hour Exposure Evaluation: Measurements taken for the purpose of determining employee exposure under this section are best taken so that the average 8-hour exposure may be determined from a single 8-hour sample or two (2) 4-hour samples. Air samples should be taken in the employee's breathing zone (air that would most nearly represent that inhaled by the employee).
- 2. Monitoring Techniques: The sampling and analysis under this section may be performed by collecting the DBCP vapor on perfoleum based charcoal absorption tubes with subsequent chemical analyses. The method of measurement chosen should determine the concentration of airborne DBCP at the permissible exposure limit to an accuracy of plus or minus 25 percent. If charcoal tubes are used, a total volume of 10 liters should be collected at a flow rate of 50 cc. per minute for each tube. Analyze the resultant samples as you would samples of halogenated solvent.
- B. Since many of the duties relating to employee protection are dependent on the results of monitoring and measuring procedures, employers should assure that the evaluation of employee exposures is performed by a competent industrial hygienist or other technically qualified person.

V. PROTECTIVE CLOTHING

Employees should be required to wear appropriate protective clothing to prevent any possibility of skin contact with DBCP. Because DBCP is absorbed through the skin, it

is important to prevent skin contact with both liquid and solid forms of DBCP. Protective clothing should include impermeable coveralls or similar fullbody work clothing, gloves, headcoverings, and workshoes or shoe coverings. Standard rubber and neoprene gloves do not offer adequate protection and should not be relied upon to keep DBCP off the skin. DBCP should never be allowed to remain on the skin. Clothing and shoes should not be allowed to become contaminated with the material, and if they do, they should be promptly removed and not worn again until completely free of the material. Any protective clothing which has developed leaks or is otherwise found to be defective should be repaired or replaced. Employees should also be required to wear splash-proof safety goggles where there is any possibility of DBCP contacting the eyes.

VI. HOUSEKEEPING AND HYGIENE FACILITIES

1. The workplace must be kept clean, orderly and in a sanitary condition;

- 2. Dry sweeping and the use of compressed air is unsafe for the cleaning of floors and other surfaces where DBCP dust or liquids are found. To minimize the contamination of air with dust, vacuuming with either portable or permanent systems must be used. If a portable unit is selected, the exhaust must be attached to the general workplace exhaust ventilation system, or collected within the vacuum unit equipped with high efficiency filters or other appropriate means of contamination removal and not used for other purposes. Units used to collect DBCP must be labeled.
- 3. Adequate washing facilities with hot and cold water must be provided, and maintained in a sanitary condition. Suitable cleansing agents should also be provided to assure the effective removal of DBCP from the skin.
- 4. Change or dressing rooms with individual clothes storage facilities must be provided to prevent the contamination of street clothes with DBCP. Because of the hazardous nature of DBCP, contaminated protective clothing must be stored in closed containers for cleaning or disposal.

VII. MISCELLANEOUS PRECAUTIONS

A. Store DBCP in tightly closed containers in a cool, well ventilated area.

- B. Use of supplied-air suits or other impervious clothing (such as acid suits) may be necessary to prevent skin contact with DBCP. Supplied-air suits should be selected, used, and maintained under the supervision of persons knowlegeable in the limitations and potential life-endangering characteristics of supplied-air suits.
- C. The use of air-conditioned suits may be necessary in warmer climates.
- D. Advise employees of all areas and operations where exposure to DBCP could occur.

VIII COMMON OPERATIONS

Common operations in which exposure to DBCP is likely to occur are: during its production; and during its formulation into pesticides and fumigants.

APPENDIX C TO § 1910.1044—MEDICAL SURVEILLANCE GUIDELINES FOR DBCP

I. ROUTE OF ENTRY

Inhalation; skin absorption

II. TOXICOLOGY

Recent data collected on workers involved in the manufacture and formulation of DBCP has shown that DBCP can cause sterility at very low levels of exposure. This finding is supported by studies showing that DBCP causes sterility in animals. Chronic exposure to DBCP resulted in pronounced necrotic action on the parenchymatous organs (i.e., liver, kidney, spleen) and on the testicles of rats at concentrations as low as 5 ppm. Rats that were chronically exposed to DBCP also showed changes in the composition of the blood, showing low RBC, hemoglobin, and WBC, and high reticulocyte levels as well as functional hepatic disturbance, manifesting itself in a long prothrombin time. Reznik et al. noted a single dose of 100 mg produced profound depression of the nervous system of rats. Their condition gradually improved. Acute exposure also resulted in the destruction of the sex gland activity of male rats as well as causing changes in the estrous cycle in female rats. Animal studies have also associated DBCP with an increased incidence of carcinoma. Olson, et al. orally administered DBCP to rats and mice 5 times per week at experimentally predetermined maximally tolerated doses and at half those doses. As early as ten weeks after initiation of treatment, DBCP induced a high incidence of squamous cell carcinomas of the stomach with metastases in both species. DBCP also induced mammary adenocarcinomas in the female rats at both dose levels.

III. SIGNS AND SYMPTOMS

A. Inhalation: Nausea, eye irritation, conjunctivitis, respiratory irritation, pulmonary congestion or edema, CNS depression with apathy, sluggishness, and ataxia.

B. Dermal: Erythema or inflammation and dermatitis on repeated exposure.

IV. SPECIAL TESTS

A. Semen analysis: The following information excerpted from the document "Evaluation of Testicular Function", submitted by the Corporate Medical Department of the Shell Oil Company (exhibit 39–3), may be useful to physicians conducting the medical surveillance program;

In performing semen analyses certain minimal but specific criteria should be met:

- 1. It is recommended that a minimum of three valid semen analyses be obtained in order to make a determination of an individual's average sperm count.
- 2. A period of sexual abstinence is necessary prior to the collection of each masturbatory sample. It is recommended that intercourse or masturbation be performed 48 hours before the actual specimen collection. A period of 48 hours of abstinence would follow; then the masturbatory sample would be collected.
- 3. Each semen specimen should be collected in a clean, widemouthed, glass jar (not necessarily pre-sterilized) in a manner designated by the examining physician. Any part of the seminal fluid exam should be initialed *only after liquifaction* is complete, i.e., 30 to 45 minutes after collection.
- 4. Semen volume should be measured to the nearest $\frac{1}{10}$ of a cubic centimeter.
- 5. Sperm density should be determined using routine techniques involving the use of a white cell pipette and a hemocytometer chamber. The immobilizing fluid most effective and most easily obtained for this process is distilled water.
- 6. Thin, dry smears of the semen should be made for a morphologic classification of the sperm forms and should be stained with either hematoxalin or the more difficult, yet more precise, Papanicolaou technique. Also of importance to record is obvious sperm agglutination, pyospermia, delayed liquifaction (greater than 30 minutes), and hyperviscosity. In addition, pH, using nitrazine paper, should be determined.
- 7. A total morphology evaluation should include percentages of the following:
 - a. Normal (oval) forms,
- b. Tapered forms,
- c. Amorphous forms (include large and small sperm shapes),
- d. Duplicated (either heads or tails) forms,
- e. Immature forms.
- 8. Each sample should be evaluated for sperm *viability* (percent viable sperm moving at the time of examination) as well as sperm *motility* (subjective characterization of "purposeful forward sperm progression" of the majority of those viable sperm analyzed) within two hours after collection, ideally by the same or equally qualified examiner.
- B. Serum determinations: The following serum determinations should be performed by radioimmuno-assay techniques using National Institutes of Health (NIH) specific antigen or antigen preparations of equivalent sensitivity:
- 1. Serum follicle stimulating hormone (FSH):
 - 2. Serum luteinizing hormone (LH); and
 - 3. Serum total estrogen (females only).

V TREATMENT

Remove from exposure immediately, give oxygen or artificial resuscitation if indicated. Contaminated clothing and shoes should be removed immediately. Flush eyes and wash contaminated skin. If swallowed and the person is conscious, induce vomiting. Recovery from mild exposures is usually rapid and complete.

VI. SURVEILLANCE AND PREVENTIVE CONSIDERATIONS

A. Other considerations. DBCP can cause both acute and chronic effects. It is important that the physician become familiar with the operating conditions in which exposure to DBCP occurs. Those with respiratory disorders may not tolerate the wearing of negative pressure respirators.

B. Surveillance and screening. Medical histories and laboratory examinations are required for each employee subject to exposure to DBCP. The employer should screen employees for history of certain medical conditions (listed below) which might place the employee at increased risk from exposure.

- 1. Liver disease. The primary site of biotransformation and detoxification of DBCP is the liver. Liver dysfunctions likely to inhibit the conjugation reactions will tend to promote the toxic actions of DBCP. These precautions should be considered before exposing persons with impaired liver function to DBCP.
- 2. Renal disease. Because DBCP has been associated with injury to the kidney it is important that special consideration be given to those with possible impairment of renal function.
- 3. *Skin desease.* DBCP can penetrate the skin and can cause erythema on prolonged exposure. Persons with pre-existing skin disorders may be more susceptible to the effects of DBCP.
- 4. Blood dyscrasias. DBCP has been shown to decrease the content of erythrocytes, hemoglobin, and leukocytes in the blood, as well as increase the prothrombin time. Persons with existing blood disorders may be more susceptible to the effects of DBCP.
- 5. Reproductive disorders. Animal studies have associated DBCP with various effects on the reproductive organs. Among these effects are atrophy of the testicles and changes in the estrous cycle. Persons with pre-existing reproductive disorders may be at increased risk to these effects of DBCP.

REFERENCES

- 1. Reznik, Ya. B. and Sprinchan, G. K.: Experimental Data on the Gonadotoxic effect of Nemagon, *Gig. Sanit.*, (6), 1975, pp. 101–102, (translated from Russian).
- 2. Faydysh, E. V., Rakhmatullaev, N. N. and Varshavskii, V. A.: The Cytotoxic Action of Nemagon in a Subacute Experiment,

Med. Zh. Uzbekistana, (No. 1), 1970, pp. 64-65, (translated from Russian).

- 3. Rakhmatullaev, N. N.: Hygienic Characteristics of the Nematocide Nemagon in Relation to Water Pollution Control, *Hyg. Sanit.*, 36(3), 1971, pp. 344–348, (translated from Russian)
- 4. Olson, W. A. *et al.*: Induction of Stomach Cancer in Rats and Mice by Halogenated Aliphatic Fumigants, *Journal of the National Cancer Institute*, (51), 1973, pp. 1993–1995.
- 5. Torkelson, T. R. et al.: Toxicologic Investigations of 1,2-Dibromo-3-chloropropane, Toxicology and Applied Pharmacology, 3, 1961 pp. 545-559.

[43 FR 11527, Mar. 17, 1978, as amended at 45 FR 35283, May 23, 1980; 49 FR 18295, Apr. 30, 1984; 54 FR 24334, June 7, 1989; 58 FR 35310, June 30, 1993; 61 FR 5508, Feb. 13, 1996; 63 FR 1291, Jan. 8, 1998]

§1910.1045 Acrylonitrile.

- (a) Scope and application. (1) This section applies to all occupational exposures to acrylonitrile (AN), Chemical Abstracts Service Registry No. 000107131, except as provided in paragraphs (a)(2) and (a)(3) of this section.
- (2) This section does not apply to exposures which result solely from the processing, use, and handling of the following materials:
- (i) ABS resins, SAN resins, nitrile barrier resins, solid nitrile elastomers, and acrylic and modacrylic fibers, when these listed materials are in the form of finished polymers, and products fabricated from such finished polymers;
- (ii) Materials made from and/or containing AN for which objective data is reasonably relied upon to demonstrate that the material is not capable of releasing AN in airborne concentrations in excess of 1 ppm as an eight (8)-hour time-weighted average, under the expected conditions of processing, use, and handling which will cause the greatest possible release; and
- (iii) Solid materials made from and/ or containing AN which will not be heated above 170 °F during handling, use, or processing.
- (3) An employer relying upon exemption under paragraph (a)(2)(ii) shall maintain records of the objective data supporting that exemption, and of the basis of the employer's reliance on the data, as provided in paragraph (q) of this section.

(b) Definitions. Acrylonitrile or AN means acrylonitrile monomer, chemical formula CH_2 =CHCN.

Action level means a concentration of AN of 1 ppm as an eight (8)-hour time-weighted average.

Assistant Secretary means the Assistant Secretary of Labor for Occupational Safety and Health, U.S. Department of Labor, or designee.

Authorized person means any person specifically authorized by the employer whose duties require the person to enter a regulated area, or any person entering such an area as a designated representative of employees for the purpose of exercising the opportunity to observe monitoring procedures under paragraph (r) of this section.

Decontamination means treatment of materials and surfaces by water washdown, ventilation, or other means, to assure that the materials will not expose employees to airborne concentrations of AN above 1 means the Director, National Institute for Occupational Safety and Health, U.S. Department of Health and Human Services, or designee.

Emergency means any occurrence such as, but not limited to, equipment failure, rupture of containers, or failure of control equipment, which results in an unexpected massive release of AN.

Liquid AN means AN monomer in liquid form, and liquid or semiliquid polymer intermediates, including slurries, suspensions, emulsions, and solutions, produced during the polymerization of AN.

OSHA Area Office means the Area Office of the Occupational Safety and Health Administration having jurisdiction over the geographic area where the affected workplace is located.

- (c) Permissible exposure limits—(1) Inhalation. (i) Time weighted average limit (TWA). The employer shall assure that no employee is exposed to an airborne concentration of acrylonitrile in excess of two (2) parts acrylonitrile per million parts of air (2 ppm) as an eight (8)-hour time-weighted average.
- (ii) Ceiling limit. The employer shall assure that no employee is exposed to

an airborne concentration of acrylonitrile in excess of ten (10) ppm as averaged over any fifteen (15)-minute period during the work day.

- (2) *Dermal and eye exposure.* The employer shall assure that no employee is exposed to skin contact or eye contact with liquid AN.
- (d) Notification of regulated areas and emergencies—(1) Regulated areas. Within thirty (30) days following the establishment of a regulated area pursuant to paragraph (f) of this section, the employer shall report the following information to the OSHA Area Office:
- (i) The address and location of each establishment which has one or more regulated areas;
- (ii) The locations, within the establishment, of each regulated area;
- (iii) A brief description of each process or operation which results in employee exposure to AN in regulated areas; and
- (iv) The number of employees engaged in each process or operation within each regulated area which results in exposure to AN, and an estimate of the frequency and degree of exposure that occurs.

Whenever there has been a significant change in the information required to be reported by this paragraph, the employer shall promptly provide the new information to the OSHA Area Office.

- (2) Emergencies. Emergencies, and the facts obtainable at that time, shall be reported within seventy-two (72) hours of the initial occurrence to the OSHA Area Office. Upon request of the OSHA Area Office; the employer shall submit additional information in writing relevant to the nature and extent of employee exposures and measures taken to prevent future emergencies of a similar nature.
- (e) Exposure monitoring—(1) General. (i) Determinations of airborne exposure levels shall be made from air samples that are representative of each employee's exposure to AN over an eight (8)-hour period.
- (ii) For the purposes of this section, employee exposure is that exposure which would occur if the employee were not using a respirator.
- (2) Initial monitoring. Each employer who has a place of employment in

which AN is present shall monitor each such workplace and work operation to accurately determine the airborne concentrations of AN to which employees may be exposed.

- (3) *Frequency*. (i) If the monitoring required by this section reveals employee exposure to be below the action level, the employer may discontinue monitoring for that employee.
- (ii) If the monitoring required by this section reveals employee exposure to be at or above the action level but below the permissible exposure limits, the employer shall repeat such monitoring for each such employee at least quarterly. The employer shall continue these quarterly measurements until at least two consecutive measurements taken at least seven (7) days apart, are below the action level, and thereafter the employer may discontinue monitoring for that employee.
- (iii) If the monitoring required by this section reveals employee exposure to be in excess of the permissible exposure limits, the employer shall repeat these determinations for each such employee at least monthly. The employer shall continue these monthly measurements until at least two consecutive measurements, taken at least seven (7) days apart, are below the permissible exposure limits, and thereafter the employer shall monitor at least quarterly.
- (4) Additional monitoring. Whenever there has been a production, process, control, or personnel change which may result in new or additional exposures to AN, or whenever the employer has any other reason to suspect a change which may result in new or additional exposures to AN, additional monitoring which complies with this paragraph shall be conducted.
- (5) Employee notification. (i) Within five (5) working days after the receipt of the results of monitoring required by this paragraph, the employer shall notify each employee in writing of the results which represent that employee's exposure.
- (ii) Whenever the results indicate that the representative employee exposure exceeds the permissible exposure limits, the employer shall include in the written notice a statement that the permissible exposure limits were

exceeded and a description of the corrective action being taken to reduce exposure to or below the permissible exposure limits.

- (6) Accuracy of measurement. The method of measurement of employee exposures shall be accurate to a confidence level of 95 percent, to within plus or minus 35 percent for concentrations of AN at or above the permissible exposure limits, and plus or minus 50 percent for concentrations of AN below the permissible exposure limits.
- (f) Regulated areas. (1) The employer shall establish regulated areas where AN concentrations are in excess of the permissible exposure limits.
- (2) Regulated areas shall be demarcated and segregated from the rest of the workplace, in any manner that minimizes the number of persons who will be exposed to AN.
- (3) Access to regulated areas shall be limited to authorized persons or to persons otherwise authorized by the act or regulations issued pursuant thereto.
- (4) The employer shall assure that food or beverages are not present or consumed, tobacco products are not present or used, and cosmetics are not applied in the regulated area.
- (g) Methods of compliance—(1) Engineering and work practice controls. (i) By November 2, 1980, the employer shall institute engineering and work practice controls to reduce and maintain employee exposures to AN, to or below the permissible exposure limits, except to the extent that the employer establishes that such controls are not feasible.
- (ii) Wherever the engineering and work practice controls which can be instituted are not sufficient to reduce employee exposures to or below the permissible exposure limits, the employer shall nonetheless use them to reduce exposures to the lowest levels achievable by these controls, and shall supplement them by the use of respiratory protection which complies with the requirements of paragraph (h) of this section.
- (2) Compliance program. (i) The employer shall establish and implement a written program to reduce employee exposures to or below the permissible exposure limits solely by means of engineering and work practice controls,

- as required by paragraph (g)(1) of this section.
- (ii) Written plans for these compliance programs shall include at least the following:
- (A) A description of each operation or process resulting in employee exposure to AN above the permissible exposure limits;
- (B) An outline of the nature of the engineering controls and work practices to be applied to the operation or process in question;
- (C) A report of the technology considered in meeting the permissible exposure limits;
- (D) A schedule for implementation of engineering and work practice controls for the operation or process, which shall project completion no later than November 2, 1980; and
 - (E) Other relevant information.
- (iii) The employer shall complete the steps set forth in the compliance program by the dates in the schedule.
- (iv) Written plans shall be submitted upon request to the Assistant Secretary and the Director, and shall be available at the worksite for examination and copying by the Assistant Secretary, the Director, or any affected employee or representative.
- (v) The plans required by this paragraph shall be revised and updated at least every six (6) months to reflect the current status of the program.
- (h) Respiratory protection—(1) General. For employees who use respirators required by this section, the employer must provide respirators that comply with the requirements of this paragraph. Respirators must be used during:
- (i) Periods necessary to install or implement feasible engineering and work-practice controls.
- (ii) Work operations, such as maintenance and repair activities or reactor cleaning, for which the employer establishes that engineering and work-practice controls are not feasible.
- (iii) Work operations for which feasible engineering and work-practice controls are not yet sufficient to reduce employee exposure to or below the permissible exposure limits.
 - (iv) Emergencies.
- (2) Respirator program. (i) The employer must implement a respiratory

protection program in accordance with 29 CFR 1910.134 (b) through (d) (except (d)(1)(iii), (d)(3)(iii)(B)(1), and (2)), and (f) through (m).

(ii) If air-purifying respirators (chemical-cartridge or chemical-canister types) are used:

(A) The air-purifying canister or cartridge must be replaced prior to the expiration of its service life or at the

completion of each shift, whichever occurs first.

- (B) A label must be attached to the cartridge or canister to indicate the date and time at which it is first installed on the respirator.
- (3) Respirator selection. The employer must select the appropriate respirator from Table I of this section.

TABLE I—RESPIRATORY PROTECTION FOR ACRYLONITRILE (AN)

Concentration of AN or condition of use	Respirator type
(a) Less than or equal to 20 ppm	(1) Chemical cartridge respirator with organic vapor cartridge(s) and half-mask facepiece; or
(b) Less than or equal to 100 ppm or max- imum use concentration (MUC) of car- tridges or canisters, whichever is lower.	(2) Supplied air respirator with half-mask facepiece. (1) Full facepiece respirator with (A) organic vapor cartridges, (B) organic vapor gas mask chin-style, or (C) organic vapor gas mask canister, front-or back-mounted;
	Supplied air respirator with full facepiece; or Self-contained breathing apparatus with full facepiece.
(c) Less than or equal to 4,000 ppm	(1) Supplied air respirator operated in the positive pressure mode with full face- piece, helmet, suit, or hood.
(d) Greater than 4,000 ppm or unknown concentration.	(1) Supplied air and auxiliary self-contained breathing apparatus with full facepiece in positive pressure mode; or
(e) Firefighting(f) Escape	 (2) Self-contained breathing apparatus with full facepiece in positive pressure mode. Self-contained breathing apparatus with full facepiece in positive pressure mode. (1) Any organic vapor respirator, or (2) Any self-contained breathing apparatus.

- (i) Emergency situations—(1) Written plans. (i) A written plan for emergency situations shall be developed for each workplace where liquid AN is present. Appropriate portions of the plan shall be implemented in the event of an emergency.
- (ii) The plan shall specifically provide that employees engaged in correcting emergency conditions shall be equipped as required in paragraph (h) of this section until the emergency is abated.
- (iii) Employees not engaged in correcting the emergency shall be evacuated from the area and shall not be permitted to return until the emergency is abated.
- (2) Alerting employees. Where there is the possibility of employee exposure to AN in excess of the ceiling limit, a general alarm shall be installed and used to promptly alert employees of such occurrences.
- (j) Protective clothing and equipment— (1) Provision and use. Where eye or skin contact with liquid AN may occur, the employer shall provide at no cost to the employee, and assure that employees wear, impermeable protective

- clothing or other equipment to protect any area of the body which may come in contact with liquid AN. The provision of §§ 1910.132 and 1910.133 shall be complied with.
- (2) Cleaning and replacement. (i) The employer shall clean, launder, maintain, or replace protective clothing and equipment required by this section as needed to maintain their effectiveness.
- (ii) The employer shall assure that impermeable protective clothing which contacts or is likely to have contacted liquid AN shall be decontaminated before being removed by the employee.
- (iii) The employer shall assure that an employee whose nonimpermeable clothing becomes wetted with liquid AN shall immediately remove that clothing and proceed to shower. The clothing shall be decontaminated before it is removed from the regulated area.
- (iv) The employer shall assure that no employee removes protective clothing or equipment from the change room, except for those employees authorized to do so for the purpose of laundering, maintenance, or disposal.

- (v) The employer shall inform any person who launders or cleans protective clothing or equipment of the potentially harmful effects of exposure to AN.
- (k) *Housekeeping.* (1) All surfaces shall be maintained free of visible accumulations of liquid AN.
- (2) For operations involving liquid AN, the employer shall institute a program for detecting leaks and spills of liquid AN, including regular visual inspections.
- (3) Where spills of liquid AN are detected, the employer shall assure that surfaces contacted by the liquid AN are decontaminated. Employees not engaged in decontamination activities shall leave the area of the spill, and shall not be permitted in the area until decontamination is completed.
- (l) Waste disposal. AN waste, scrap, debris, bags, containers, or equipment shall be decontaminated before being incorporated in the general waste disposal system.
- (m) Hygiene facilities and practices. (1) Where employees are exposed to airborne concentrations of AN above the permissible exposure limits, or where employees are required to wear protective clothing or equipment pursuant to paragraph (j) of this section, the facilities required by 29 CFR 1910.141, including clean change rooms and shower facilities, shall be provided by the employer for the use of those employees, and the employer shall assure that the employees use the facilities provided.
- (2) The employer shall assure that employees wearing protective clothing or equipment for protection from skin contact with liquid AN shall shower at the end of the work shift.
- (3) The employer shall assure that, in the event of skin or eye exposure to liquid AN, the affected employee shall shower immediately to minimize the danger of skin absorption.
- (4) The employer shall assure that employees working in the regulated area wash their hands and faces prior to eating.
- (n) Medical surveillance—(1) General. (i) The employer shall institute a program of medical surveillance for each employee who is or will be exposed to AN at or above the action level, without regard to the use of respirators.

- The employer shall provide each such employee with an opportunity for medical examinations and tests in accordance with this paragraph.
- (ii) The employer shall assure that all medical examinations and procedures are performed by or under the supervision of a licensed physician, and that they shall be provided without cost to the employee.
- (2) Initial examinations. At the time of initial assignment, or upon institution of the medical surveillance program, the employer shall provide each affected employee an opportunity for a medical examination, including at least the following elements:
- (i) A work history and medical history with special attention to skin, respiratory, and gastrointestinal systems, and those nonspecific symptoms, such as headache, nausea, vomiting, dizziness, weakness, or other central nervous system dysfunctions that may be associated with acute or with chronic exposure to AN;
- (ii) A complete physical examination giving particular attention to the peripheral and central nervous system, gastrointestinal system, respiratory system, skin, and thyroid;
- (iii) A 14- by 17-inch posteroanterior chest X-ray; and
- (iv) Further tests of the intestinal tract, including fecal occult blood screening, for all workers 40 years of age or older, and for any other affected employees for whom, in the opinion of the physician, such testing is appropriate.
- (3) *Periodic examinations*. (i) The employer shall provide the examinations specified in paragraph (n)(2) of this section at least annually for all employees specified in paragraph (n)(1) of this section.
- (ii) If an employee has not had the examination specified in paragraph (n)(2) of this section within 6 months preceding termination of employment, the employer shall make such examination available to the employee prior to such termination.
- (4) Additional examinations. If the employee for any reason develops signs or symptoms which may be associated with exposure to AN, the employer

shall provide an appropriate examination and emergency medical treatment.

- (5) Information provided to the physician. The employer shall provide the following information to the examining physician:
- (i) A copy of this standard and its appendixes;
- (ii) A description of the affected employee's duties as they relate to the employee's exposure;
- (iii) The employee's representative exposure level;
- (iv) The employee's anticipated or estimated exposure level (for preplacement examinations or in cases of exposure due to an emergency);
- (v) A description of any personal protective equipment used or to be used;
- (vi) Information from previous medical examinations of the affected employee, which is not otherwise available to the examining physician.
- (6) Physician's written opinion. (i) The employer shall obtain a written opinion from the examining physician which shall include:
- (A) The results of the medical examination and test performed;
- (B) The physician's opinion as to whether the employee has any detected medical condition(s) which would place the employee at an increased risk of material impairment of the employee's health from exposure to AN;
- (C) Any recommended limitations upon the employee's exposure to AN or upon the use of protective clothing and equipment such as respirators; and
- (D) A statement that the employee has been informed by the physician of the results of the medical examination and any medical conditions which require further examination or treatment.
- (ii) The employer shall instruct the physician not to reveal in the written opinion specific findings or diagnoses unrelated to occupational exposure to AN.
- (iii) The employer shall provide a copy of the written opinion to the affected employee.
- (o) Employee information and training—(1) Training program. (i) By January 2, 1979, the employer shall institute a training program for and assure the

participation of all employees exposed to AN above the action level, all employees whose exposures are maintained below the action level by engineering and work practice controls, and all employees subject to potential skin or eye contact with liquid AN.

(ii) Training shall be provided at the time of initial assignment, or upon institution of the training program, and at least annually thereafter, and the employer shall assure that each employee is informed of the following:

(Å) The information contained in appendixes A and B;

- (B) The quantity, location, manner of use, release, or storage of AN, and the specific nature of operations which could result in exposure to AN, as well as any necessary protective steps;
- (C) The purpose, proper use, and limitations of respirators and protective clothing;
- (D) The purpose and a description of the medical surveillance program required by paragraph (n) of this section;
- (E) The emergency procedures developed, as required by paragraph (i) of this section;
- (F) Engineering and work practice controls, their function, and the employee's relationship to these controls; and
 - (G) A review of this standard.
- (2) Access to training materials. (i) The employer shall make a copy of this standard and its appendixes readily available to all affected employees.
- (ii) The employer shall provide, upon request, all materials relating to the employee information and training program to the Assistant Secretary and the Director.
- (p) Signs and labels—(1) General. (i) The employer may use labels or signs required by other statutes, regulations, or ordinances in addition to, or in combination with, signs and labels required by this paragraph.
- (ii) The employer shall assure that no statement appears on or near any sign or label required by this paragraph which contradicts or detracts from the required sign or label.
- (2) Signs. (i) The employer shall post signs to clearly indicate all workplaces where AN concentrations exceed the permissable exposure limits. The signs shall bear the following legend:

DANGER

ACRYLONITRILE (AN)

CANCER HAZARD

AUTHORIZED PERSONNEL ONLY

RESPIRATORS MAY BE

REQUIRED

- (ii) The employer shall assure that signs required by this paragraph are illuminated and cleaned as necessary so that the legend is readily visible.
- (3) Labels. (i) The employer shall assure that precautionary labels are affixed to all containers of liquid AN and AN-based materials not exempted under paragraph (a)(2) of this standard. The employer shall assure that the lables remain affixed when the materials are sold, distributed, or otherwise leave the employer's workplace.
- (ii) The employer shall assure that the precautionary labels required by this paragraph are readily visible and legible. The labels shall bear the following legend:

DANGER

CONTAINS ACRYLONITRILE (AN)

CANCER HAZARD

- (q) Recordkeeping—(1) Objective data for exempted operations. (i) Where the processing, use, and handling of materials made from or containing AN are exempted pursuant to paragraph (a)(2)(ii) of this section, the employer shall establish and maintain an accurate record of objective data reasonably relied upon in support of the exemption.
- (ii) This record shall include at least the following information:
- (A) The material qualifying for exemption:
 - (B) The source of the objective data;
- (C) The testing protocol, results of testing, and/or analysis of the material for the release of AN;
- (D) A description of the operation exempted and how the data supports the exemption; and
- (E) Other data relevant to the operations, materials, and processing covered by the exemption.

- (iii) The employer shall maintain this record for the duration of the employer's reliance upon such objective data.
- (2) Exposure monitoring. (i) The employer shall establish and maintain an accurate record of all monitoring required by paragraph (e) of this section.
 - (ii) This record shall include:
- (A) The dates, number, duration, and results of each of the samples taken, including a description of the sampling procedure used to determine representative employee exposure;
- (B) A description of the sampling and analytical methods used and the data relied upon to establish that the methods used meet the accuracy and precision requirements of paragraph (e)(6) of this section;
- (C) Type of respiratory protective devices worn, if any; and
- (D) Name, social security number, and job classification of the employee monitored and of all other employees whose exposure the measurement is intended to represent.
- (iii) The employer shall maintain this record for at least forty (40) years, or for the duration of employment plus twenty (20) years, whichever is longer.
- (3) Medical surveillance. (i) The employer shall establish and maintain an accurate record for each employee subject to medical surveillance as required by paragraph (n) of this section.
 - (ii) This record shall include:
- (A) A copy of the physician's written opinions;
- (B) Any employee medical complaints related to exposure to AN;
- (C) A copy of the information provided to the physician as required by paragraph (n)(5) of this section; and
- (D) A copy of the employee's medical and work history.
- (iii) The employer shall assure that this record be maintained for at least forty (40) years, or for the duration of employment plus twenty (20) years, whichever is longer.
- (4) Availability. (i) The employer shall make all records required to be maintained by this section available, upon request, to the Assistant Secretary and the Director for examination and copying.
- (ii) Records required by paragraphs (q)(1) through (q)(3) of this section

shall be provided upon request to employees, designated representatives, and the Assistant Secretary in accordance with 29 CFR 1910.20 (a) through (e) and (q) through (i). Records required by paragraph (q)(1) shall be provided in the same manner as exposure monitoring records.

- (5) Transfer of records. (i) Whenever the employer ceases to do business, the successor employer shall receive and retain all records required to be maintained by this section for the prescribed period.
- (ii) Whenever the employer ceases to do business and there is no successor employer to receive and retain the records for the prescribed period, these records shall be transmitted to the Director
- (iii) At the expiration of the retention period for the records required to be maintained pursuant to this section, the employer shall notify the Director at least 3 months prior to the disposal of the records, and shall transmit them to the Director upon request.
- (iv) The employer shall also comply with any additional requirements involving transfer of records set forth in 29 CFR 1910.20(h).
- (r) Observation of monitoring—(1) Employee observation. The employer shall provide affected employees, or their designated representatives, an opportunity to observe any monitoring of employee exposure to AN conducted pursuant to paragraph (e) of this section.
- (2) Observation procedures. (i) Whenever observation of the monitoring of employee exposure to AN requires entry into an area where the use of protective clothing or equipment is required, the employer shall provide the observer with personal protective clothing and equipment required to be worn by employees working in the area, assure the use of such clothing and equipment, and require the observer to comply with all other applicable safety and health procedures.
- (ii) Without interfering with the monitoring, observers shall be entitled:
- (A) To receive an explanation of the measurement procedures;
- (B) To observe all steps related to the measurement of airborne concentra-

tions of AN performed at the place of exposure; and

- (C) To record the results obtained.
- (s) Effective date: (1) This section shall become effective November 2, 1978.
- (2) Monitoring and medical surveillance conducted since January 17, 1978, under the provisions of the emergency temporary standard may be relied upon by the employer to meet the initial monitoring and initial medical surveillance requirements of this section.
- (3) Training programs must be implemented by January 2, 1979.
- (4) Engineering and work practice controls required by paragraph (g) of this section shall be implemented no later than November 2, 1980.
- (t) Appendixes. The information contained in the appendixes is not intended, by itself, to create any additional obligation not otherwise imposed, or to detract from any obligation.

APPENDIX A TO \$1910.1045—SUBSTANCE SAFETY DATA SHEET FOR ACRYLONITRILE

I. SUBSTANCE IDENTIFICATION

- A. Substance: Acrylonitrile (CH₂ CHCN).
- B. Synonyms: Propenenitrile; vinyl cyanide; cyanoethylene; AN; VCN; acylon; carbacryl; fumigrian; ventox.
- C. Acrylonitrile can be found as a liquid or vapor, and can also be found in polymer resins, rubbers, plastics, polyols, and other polymers having acrylonitrile as a raw or intermediate material.
- D. AN is used in the manufacture of acrylic and modiacrylic fibers, acrylic plastics and resins, speciality polymers, nitrile rubbers, and other organic chemicals. It has also been used as a fumigant.
- E. Appearance and odor: Colorless to pale yellow liquid with a pungent odor which can only be detected at concentrations above the permissible exposure level, in a range of 13-19 parts AN per million parts of air (13-19 ppm).
- F. Permissible exposure: Exposure may not exceed either:
- 1. Two parts AN per million parts of air (2 ppm) averaged over the 8-hour workday; or
- 2. Ten parts AN per million parts of air (10 ppm) averaged over any 15-minute period in the workday.
- 3. In addition, skin and eye contact with liquid $\ensuremath{\mathsf{AN}}$ is prohibited.

II. HEALTH HAZARD DATA

- A. Acrylonitrile can affect your body if you inhale the vapor (breathing), if it comes in contact with your eyes or skin, or if you swallow it. It may enter your body through your skin.
- B. Effects of overexposure: 1. Short-term exposure: Acrylonitrile can cause eye irritation, nausea, vomiting, headache, sneezing, weakness, and light-headedness. At high concentrations, the effects of exposure may go on to loss of consciousness and death. When acrylonitrile is held in contact with the skin after being absorbed into shoe leather or clothing, it may produce blisters following several hours of no apparent effect. Unless the shoes or clothing are removed immediately and the area washed, blistering will occur. Usually there is no pain or inflammation associated with blister formation.
- 2. Long-term exposure: Acrylonitrile has been shown to cause cancer in laboratory animals and has been associated with higher incidences of cancer in humans. Repeated or prolonged exposure of the skin to acrylonitrile may produce irritation and dermatitis.
- 3. Reporting signs and symptoms: You should inform your employer if you develop any signs or symptoms and suspect they are caused by exposure to acrylonitrile.

III. EMERGENCY FIRST AID PROCEDURES

- A. Eye exposure: If acrylonitrile gets into your eyes, wash your eyes immediately with large amounts of water, lifting the lower and upper lids occasionally. Get medical attention immediately. Contact lenses should not be worn when working with this chemical.
- B. Skin exposure: If acrylonitrile gets on your skin, immediately wash the contaminated skin with water. If acrylonitrile soaks through your clothing, especially your shoes, remove the clothing immediately and wash the skin with water. If symptoms occur after washing, get medical attention immediately. Thoroughly wash the clothing before reusing. Contaminated leather shoes or other leather articles should be discarded.
- C. Inhalation: If you or any other person breathes in large amounts of acrylonitrile, move the exposed person to fresh air at once. If breathing has stopped, perform artificial respiration. Keep the affected person warm and at rest. Get medical attention as soon as possible.
- D. Swallowing: When acrylonitrile has been swallowed, give the person large quantities of water immediately. After the water has been swallowed, try to get the person to vomit by having him touch the back of his throat with his finger. Do not make an unconscious person vomit. Get medical attention immediately.
- E. Rescue: Move the affected person from the hazardous exposure. If the exposed per-

- son has been overcome, notify someone else and put into effect the established emergency procedures. Do not become a casualty yourself. Understand your emergency rescue procedures and know the location of the emergency equipment before the need arises.
- F. Special first aid procedures: First aid kits containing an adequate supply (at least two dozen) of amyl nitrite pearls, each containing 0.3 ml. should be maintained at each site where acrylonitrile is used. When a person is suspected of receiving an overexposure to acrylonitrile, immediately remove that person from the contaminated area using established rescue procedures. Contaminated clothing must be removed and the acrylonitrile washed from the skin immediately. Artificial respiration should be started at once if breathing has stopped. If the person is unconscious, amyl nitrite may be used as an antidote by a properly trained individual in accordance with established emergency procedures. Medical aid should be obtained immediately.

IV. RESPIRATORS AND PROTECTIVE CLOTHING

A. Respirators. You may be required to wear a respirator for nonroutine activities, in emergencies, while your employer is in the process of reducing acrylonitrile exposures through engineering controls, and in areas where engineering controls are not feasible. If respirators are worn, they must have a label issued by the National Institute for Occupational Safety and Health under the provisions of 42 CFR part 84 stating that the respirators have been approved for use with organic vapors. For effective protection, respirators must fit your face and head snugly. Respirators must not be loosened or removed in work situations where their use is required.

Acrylonitrile does not have a detectable odor except at levels above the permissible exposure limits. Do not depend on odor to warn you when a respirator cartridge or canister is exhausted. Cartridges or canisters must be changed daily or before the end-of-service-life, whichever comes first. Reuse of these may allow acrylonitrille to gradually filter through the cartridge and cause exposures which you cannot detect by odor. If you can smell acrylonitrile while wearing a respirator, proceed immediately to fresh air. If you experience difficulty breathing while wearing a respirator, tell your employer.

- B. Supplied-air suits: In some work situations, the wearing of supplied-air suits may be necessary. Your employer must instruct you in their proper use and operation.
- C. Protective clothing: You must wear impervious clothing, gloves, face shield, or other appropriate protective clothing to prevent skin contact with liquid acrylonitrile. Where protective clothing is required, your

employer is required to provide clean garments to you as necessary to assume that the clothing protects you adequately.

Replace or repair impervious clothing that has developed leaks.

Acrylonitrile should never be allowed to remain on the skin. Clothing and shoes which are not impervious to acrylonitrile should not be allowed to become contaminated with acrylonitrile, and if they do the clothing and shoes should be promptly removed and decontaminated. The clothing should be laundered or discarded after the AN is removed. Once acrylonitrile penetrates shoes or other leather articles, they should not be worn again.

D. Eye protection: You must wear splashproof safety goggles in areas where liquid acrylonitrile may contact your eyes. In addition, contact lenses should not be worn in areas where eye contact with acrylonitrile can occur.

V. PRECAUTIONS FOR SAFE USE, HANDLING, AND STORAGE

A. Acrylonitrile is a flammable liquid, and its vapors can easily form explosive mixtures in air.

B. Acrylonitrile must be stored in tightly closed containers in a cool, well-ventilated area, away from heat, sparks, flames, strong oxidizers (especially bromine), strong bases, copper, copper alloys, ammonia, and amines.

C. Sources of ignition such as smoking and open flames are prohibited wherever acrylonitrile is handled, used, or stored in a manner that could create a potential fire or explosion hazard.

D. You should use non-sparking tools when opening or closing metal containers of acrylonitrile, and containers must be bonded and grounded when pouring or transferring liquid acrylonitrile.

E. You must immediately remove any nonimpervious clothing that becomes wetted with acrylonitrile, and this clothing must not be reworn until the acrylonitrile is removed from the clothing.

F. Impervious clothing wet with liquid acrylonitrile can be easily ignited. This clothing must be washed down with water before you remove it.

G. If your skin becomes wet with liquid acrylonitrile, you must promptly and thoroughly wash or shower with soap or mild detergent to remove any acrylonitrile from your skin.

H. You must not keep food, beverages, or smoking materials, nor are you permitted to eat or smoke in regulated areas where acrylonitrile concentrations are above the permissible exposure limits.

I. If you contact liquid acrylonitrile, you must wash your hands thoroughly with soap or mild detergent and water before eating, smoking, or using toilet facilities.

J. Fire extinguishers and quick drenching facilities must be readily available, and you should know where they are and how to operate them.

K. Ask your supervisor where acrylonitrile is used in your work area and for any additional plant safety and health rules.

VI. ACCESS TO INFORMATION

A. Each year, your employer is required to inform you of the information contained in this Substance Safety Data Sheet for acrylonitrile. In addition, you employer must instruct you in the proper work practices for using acrylonitrile, emergency procedures, and the correct use of protective equipment.

B. Your employer is required to determine whether you are being exposed to acrylonitrile. You or your representative has the right to observe employee measurements and to record the results obtained. Your employer is required to inform you of your exposure. If your employer determines that you are being overexposed, he or she is required to inform you of the actions which are being taken to reduce your exposure to within permissible exposure limits.

C. Your employer is required to keep records of your exposures and medical examinations. These records must be kept by the employer for at least forty (40) years or for the period of your employment plus twenty (20) years, whichever is longer.

D. Your employer is required to release your exposure and medical records to you or your representative upon your request.

APPENDIX B TO \$1910.1045—SUBSTANCE TECHNICAL GUIDELINES FOR ACRYLO-NITRILE

I. PHYSICAL AND CHEMICAL DATA

A. Substance identification: 1. Synonyms: AN; VCN; vinyl cyanide; propenenitrile; cyanoethylene; Acrylon; Carbacryl; Fumigrain; Ventox.

2. Formula: CH2=CHCN.

- 3. Molecular weight: 53.1.
- B. Physical data: 1. Boiling point (760 mm Hg): 77.3 $^{\circ}$ C (171 $^{\circ}$ F);
- 2. Specific gravity (water=1): 0.81 (at 20 $^{\circ}$ C or 68 $^{\circ}$ F);
- 3. Vapor density (air=1 at boiling point of acrylonitrile): 1.83;
 - 4. Melting point: −83 °C (−117 °F);
 - 5. Vapor pressure (@20 °F): 83 mm Hg;
- 6. Solubility in water, percent by weight @20 °C (68 °F): 7.35;
- 7. Evaporation rate (Butyl Acetate=1): 4.54; and
- 8. Appearance and odor: Colorless to pale yellow liquid with a pungent odor at concentrations above the permissible exposure level. Any detectable odor of acrylonitrile may indicate overexposure.

- II. FIRE, EXPLOSION, AND REACTIVITY HAZARD DATA
- A. Fire: 1. Flash point: -1 °C (30 °F) (closed cup).
- $^{\circ}\text{C}$. Autoignition temperature: 481 $^{\circ}\text{C}$ (898 $^{\circ}\text{F}).$
- 3. Flammable limits air, percent by volume: Lower: 3, Upper: 17.
- 4. Extinguishing media: Alcohol foam, carbon dioxide, and dry chemical.
- 5. Special fire-fighting procedures: Do not use a solid stream of water, since the stream will scatter and spread the fire. Use water to cool containers exposed to a fire.
- 6. Unusual fire and explosion hazards: Acrylonitrile is a flammable liquid. Its vapors can easily form explosive mixtures with air. All ignition sources must be controlled where acrylonitrile is handled, used, or stored in a manner that could create a potential fire or explosion hazard. Acrylonitrile vapors are heavier than air and may travel along the ground and be ignited by open flames or sparks at locations remote from the site at which acrylonitrile is being handled.
- 7. For purposes of compliance with the requirements of 29 CFR 1910.106, acrylonitrile is classified as a class IB flammable liquid. For example, 7,500 ppm, approximately one-fourth of the lower flammable limit, would be considered to pose a potential fire and explosion hazard.
- 8. For purposes of compliance with 29 CFR 1910.157, acrylonitrile is classified as a Class B fire hazard.
- 9. For purpose of compliance with 29 CFR 1919.309, locations classified as hazardous due to the presence of acrylonitrile shall be Class I, Group D.
 - B. Reactivity:
- 1. Conditions contributing to instability: Acrylonitrile will polymerize when hot, and the additional heat liberated by the polymerization may cause containers to explode. Pure AN may self-polymerize, with a rapid build-up of pressure, resulting in an explosion hazard. Inhibitors are added to the commercial product to prevent self-polymerization.
- 2. Incompatibilities: Contact with strong oxidizers (especially bromine) and strong bases may cause fires and explosions. Contact with copper, copper alloys, ammonia, and amines may start serious decomposition.
- 3. Hazardous decompostion products: Toxic gases and vapors (such as hydrogen cyanide, oxides of nitrogen, and carbon monoxide) may be released in a fire involving acrylonitrile and certain polymers made from acrylonitrile.
- 4. Special precautions: Liquid acrylonitrile will attack some forms of plastics, rubbers, and coatings.

- III. SPILL. LEAK, AND DISPOSAL PROCEDURES
- A. If acrylonitrile is spilled or leaked, the following steps should be taken:
- 1. Remove all ignition sources.
- 2. The area should be evacuated at once and re-entered only after the area has been thoroughly ventilated and washed down with water.
- 3. If liquid acrylonitrile or polymer intermediate, collect for reclamation or absorb in paper, vermiculite, dry sand, earth, or similar material, or wash down with water into process sewer system.
- B. Persons not wearing protective equipment should be restricted from areas of spills or leaks until clean-up has been completed.
- C. Waste disposal methods: Waste material shall be disposed of in a manner that is not hazardous to employees or to the general population. Spills of acrylonitrile and flushing of such spills shall be channeled for appropriate treatment or collection for disposal. They shall not be channeled directly into the sanitary sewer system. In selecting the method of waste disposal, applicable local, State, and Federal regulations should be consulted.

IV. MONITORING AND MEASUREMENT PROCEDURES

- A. Exposure above the Permissible Exposure Limit:
- 1. Eight-hour exposure evaluation: Measurements taken for the purpose of determining employee exposure under this section are best taken so that the average 8-hour exposure may be determined from a single 8-hour sample or two (2) 4-hour samples. Air samples should be taken in the employee's breathing zone (air that would most nearly represent that inhaled by the employee.)
- 2. Ceiling evaluation: Measurements taken for the purpose of determining employee exposure under this section must be taken during periods of maximum expected airborne concentrations of acrylonitrile in the employee's breathing zone. A minimum of three (3) measurements should be taken on one work shift. The average of all measurements taken is an estimate of the employee's ceiling exposure.
- 3. Monitoring techniques: The sampling and analysis under this section may be performed by collecting the acrylonitrile vapor on charcoal adsorption tubes or other composition adsorption tubes, with subsequent chemical analysis. Sampling and analysis may also be performed by instruments such as real-time continuous monitoring systems, portable direct-reading instruments, or passive dosimeters. Analysis of resultant samples should be by gas chromatograph.

Appendix D lists methods of sampling and analysis which have been tested by NIOSH and OSHA for use with acrylonitrile. NIOSH and OSHA have validated modifications of

NIOSH Method S-156 (See Appendix D) under laboratory conditions for concentrations below 1 ppm. The employer has the obligation of selecting a monitoring method which meets the accuracy and precision requirements of the standard under his unique field conditions. The standard requires that methods of monitoring must be accurate, to a 95percent confidence level, to ±35-percent for concentrations of AN at or above 2 ppm, and to \pm -50-percent for concentrations below 2 ppm. In addition to the methods described in Appendix D, there are numerous other methods available for monitoring for AN in the workplace. Details on these other methods have been submitted by various companies to the rulemaking record, and are available at the OSHA Docket Office.

B. Since many of the duties relating to employee exposure are dependent on the results of monitoring and measuring procedures, employers shall assure that the evaluation of employee exposures is performed by a competent industrial hygienist or other technically qualified person.

V. PROTECTIVE CLOTHING

Employees shall be provided with and required to wear appropriate protective clothing to prevent any possibility of skin contact with liquid AN. Because acrylonitrile is absorbed through the skin, it is important to prevent skin contact with liquid AN. Protective clothing shall include impermeable coveralls or similar full-body work clothing, gloves, head-coverings, as appropriate to protect areas of the body which may come in contact with liquid AN.

Employers should ascertain that the protective garmets are impermeable to acrylonitrile. Non-impermeable clothing and shoes should not be allowed to become contaminated with liquid AN. If permeable clothing does become contaminated, it should be promptly removed, placed in a regulated area for removal of the AN, and not worn again until the AN is removed. If leather footwear or other leather garments become wet from acrylonitrile, they should be replaced and not worn again, due to the ability of leather to absorb acrylonitrile and hold it against the skin. Since there is no pain associated with the blistering which may result from skin contact with liquid AN, it is essential that the employee be informed of this hazard so that he or she can be protected.

Any protective clothing which has developed leaks or is otherwise found to be defective shall be repaired or replaced. Clean protective clothing shall be provided to the employee as necessary to assure its protectiveness. Whenever impervious clothing becomes wet with liquid AN, it shall be washed down with water before being removed by the employee. Employees are also required to wear splash-proof safety goggles where there is

any possibility of acrylonitrile contacting the eyes.

VI. HOUSEKEEPING AND HYGIENE FACILITIES

For purposes of complying with 29 CFR 1910.141, the following items should be emphasized:

- A. The workplace should be kept clean, orderly, and in a sanitary condition. The employer is required to institute a leak and spill detection program for operations involving liquid AN in order to detect sources of fugitive AN emissions.
- B. Dry sweeping and the use of compressed air is unsafe for the cleaning of floors and other surfaces where liquid AN may be found
- C. Adequate washing facilities with hot and cold water are to be provided, and maintained in a sanitary condition. Suitable cleansing agents are also to be provided to assure the effective removal of acrylonitrile from the skin.
- D. Change or dressing rooms with individual clothes storage facilities must be provided to prevent the contamination of street clothes with acrylonitrile. Because of the hazardous nature of acrylonitrile, contaminated protective clothing should be placed in a regulated area designated by the employer for removal of the AN before the clothing is laundered or disposed of.

VII. MISCELLANEOUS PRECAUTIONS

- A. Store acrylonitrile in tightly-closed containers in a cool, well-ventilated area and take necessary precautions to avoid any explosion hazard.
- B. High exposures to acrylonitrile can occur when transferring the liquid from one container to another.
- C. Non-sparking tools must be used to open and close metal acrylonitrile containers. These containers must be effectively grounded and bonded prior to pouring.
 - D. Never store uninhibited acrylonitrile.
- E. Acrylonitrile vapors are not inhibited. They may form polymers and clog vents of storage tanks.
- F. Use of supplied-air suits or other impervious coverings may be necessary to prevent skin contact with and provide respiratory protection from acrylonitrile where the concentration of acrylonitrile is unknown or is above the ceiling limit. Supplied-air suits should be selected, used, and maintained under the immediate supervision of persons knowledgeable in the limitations and potential life-endangering characteristics of supplied-air suits.
- G. Employers shall advise employees of all areas and operations where exposure to acrylonitrile could occur.

VIII COMMON OPERATIONS

Common operations in which exposure to acrylonitrile is likely to occur include the following: Manufacture of the acrylonitrile monomer; synthesis of acrylic fibers, ABS, SAN, and nitrile barrier plastics and resins, nitrile rubber, surface coatings, specialty chemicals, use as a chemical intermediate, use as a fumigant and in the cyanoethylation of cotton.

APPENDIX C TO \$1910.1045—MEDICAL SURVEILLANCE GUIDELINES FOR ACRYLONITRILE

I. ROUTE OF ENTRY

Inhalation; skin absorption; ingestion.

II. TOXICOLOGY

Acrylonitrile vapor is an asphyxiant due to inhibitory action on metabolic enzyme systems. Animals exposed to 75 or 100 ppm for 7 hours have shown signs of anoxia; in some animals which died at the higher level, cyanomethemoglobin was found in the blood. Two human fatalities from accidental poisioning have been reported; one was caused by inhalation of an unknown concentration of the vapor, and the other was thought to be caused by skin absorption or inhalation. Most cases of intoxication from industrial exposure have been mild, with rapid onset of eye irritation, headache, sneezing, and nausea. Weakness, lightheadedness, and vomiting may also occur. Exposure to high concentrations may produce profound weakness, asphyxia, and death. The vapor is a severe eye irritant. Prolonged skin contract with the liquid may result in absorption with systemic effects, and in the formation of large blisters after a latent period of several hours. Although there is usually little or no pain or inflammation, the affected skin resembles a second-degree thermal burn. Solutions spilled on exposed skin, or on areas covered only by a light layer of clothing, evaporate rapidly leaving no irritation, or, at the most, mild transient redness. Repeated spills on exposed skin may result in dermatitis due to solvent effects.

Results after 1 year of a planned 2-year animal study on the effects of exposure to acrylonitrile have indicated that rats ingesting as little as 35 ppm in their drinking water develop tumors of the central nervous system. The interim results of this study have been supported by a similar study being conducted by the same laboratory, involving exposure of rats by inhalation of acrylonitrile vapor, which has shown similar types of tumors in animals exposed to 80 ppm.

In addition, the preliminary results of an epidemiological study being performed by duPont on a cohort of workers in their Camden, S.C. acrylic fiber plant indicate a statis-

tically significant increase in the incidence of colon and lung cancers among employees exposed to acrylonitrile.

III. SIGNS AND SYMPTOMS OF ACUTE OVEREXPOSURE

Asphyxia and death can occur from exposure to high concentrations of acrylonitrile. Symptoms of overexposure include eye irritation, headache, sneezing, nausea and vomiting, weakness, and light-headedness. Prolonged skin contact can cause blisters on the skin with appearance of a second-degree burn, but with little or no pain. Repeated skin contact may produce scaling dermatits.

IV. TREATMENT OF ACUTE OVEREXPOSURE

Remove employee from exposure. Immediately flush eyes with water and wash skin with soap or mild detergent and water. If AN has been swallowed, and person is conscious, induce vomiting. Give artificial resuscitation if indicated. More severe cases, such as those associated with loss of consciousness, may be treated by the intravenous administration of sodium nitrite, followed by sodium thiosulfate, although this is not as effective for acrylonitrile poisoning as for inorganic cyanide poisoning.

V. SURVEILLANCE AND PREVENTIVE CONSIDERATIONS

A. As noted above, exposure to acrylonitrile has been linked to increased incidence of cancers of the colon and lung in employees of the duPont acrylic fiber plant in Camden, S.C. In addition, the animal testing of acrylonitrile has resulted in the development of cancers of the central nervous system in rats exposed by either inhalation or ingestion. The physician should be aware of the findings of these studies in evaluating the health of employees exposed to acrylonitrile.

Most reported acute effects of occupational exposure to acrylonitrile are due to its ability to cause tissue anoxia and asphyxia. The effects are similar to those caused by hydrogen cyanide. Liquid acrylonitrile can be absorbed through the skin upon prolonged contact. The liquid readily penetrates leather, and will produce burns of the feet if footwear contaminated with acrylonitrile is not removed.

It is important for the physician to become familiar with the operating conditions in which exposure to acrylonitrile may occur. Those employees with skin diseases may not tolerate the wearing of whatever protective clothing may be necessary to protect them from exposure. In addition, those with chronic respiratory disease may not tolerate the wearing of negative-pressure respirators.

B. Surveillance and screening. Medical histories and laboratory examinations are required for each employee subject to exposure

to acrylonitrile above the action level. The employer must screen employees for history of certain medical conditions which might place the employee at increased risk from exposure.

I. Central nervous system dysfunction. Acute effects of exposure to acrylonitrile generally involve the central nervous system. Symptoms of acrylonitrile exposure include headache, nausea, dizziness, and general weakness. The animal studies cited above suggest possible carcinogenic effects of acrylonitrile on the central nervous system, since rats exposed by either inhalation or ingestion have developed similar CNS tumors.

2. Respiratory disease. The du Pont data indicate an increased risk of lung cancer among employees exposed to acrylonitrile.

3. Gastrointestinal disease. The du Pont data indicate an increased risk of cancer of the colon among employees exposed to acrylonitrile. In addition, the animal studies show possible tumor production in the stomachs of the rats in the ingestion study.

4. Skin disease. Acrylonitrile can cause skin burns when prolonged skin contact with the liquid occurs. In addition, repeated skin contact with the liquid can cause dermatitis.

5. General. The purpose of the medical procedures outlined in the standard is to establish a baseline for future health monitoring. Persons unusually susceptible to the effects of anoxia or those with anemia would be expected to be at increased risk. In addition to emphasis on the CNS, respiratory and gastro-intestinal systems, the cardiovascular system, liver, and kidney function should also be stressed.

APPENDIX D TO \$1910.1045—SAMPLING AND ANALYTICAL METHODS FOR AC-RYLONITRILE

There are many methods available for monitoring employee exposures to acrylonitrile. Most of these involve the use of charcoal tubes and sampling pumps, with analysis by gas chromatograph. The essential differences between the charcoal tube methods include, among others, the use of different desorbing solvents, the use of different lots of charcoal, and the use of different equipment for analysis of the samples.

Besides charcoal, considerable work has been performed on methods using porous polymer sampling tubes and passive dosimeters. In addition, there are several portable gas analyzers and monitoring units available on the open market.

This appendix contains details for the methods which have been tested at OSHA Analytical Laboratory in Salt Lake City, and NIOSH in Cincinnati. Each is a variation on NIOSH Method S-156, which is also included for reference. This does not indicate that these methods are the only ones which will be satisfactory. There also may be work-

place situations in which these methods are not adequate, due to such factors as high humidity. Copies of the other methods available to OSHA are available in the rulemaking record, and may be obtained from the OSHA Docket Office. These include, the Union Carbide, Monsanto, Dow Chemical and Dow Badische methods, as well as NISOH Method P & CAM 127.

Employers who note problems with sample breakthrough should try larger charcoal tubes. Tubes of larger capacity are available, and are often used for sampling vinyl chloride. In addition, lower flow rates and shorter sampling times should be beneficial in minimizing breakthrough problems.

Whatever method the employer chooses, he must assure himself of the method's accuracy and precision under the unique conditions present in his workplace.

NIOSH METHOD S-156 (UNMODIFIED)

Analyte: Acrylonitrile.

Matrix: Air.

Procedure: Absorption on charcoal, desorption with methanol, GC.

- 1. Principle of the method (Reference 11.1).
- 1.1 A known volume of air is drawn through a charcoal tube to trap the organic vapors present.
- 1.2 The charcoal in the tube is transferred to a small, stoppered sample container, and the analyte is desorbed with methanol.
- 1.3 An aliquot of the desorbed sample is injected into a gas chromatograph.
- 1.4 The area of the resulting peak is determined and compared with areas obtained for standards.
- 2. Range and sensitivity.
- 2.1 This method was validated over the range of 17.5-70.0 mg/cu m at an atmospheric temperature and pressure of 22 °C and 760 MM Hg, using a 20-liter sample. Under the conditions of sample size (20-liters) the probable useful range of this method is 4.5-135 mg-cu m. The method is capable of measuring much smaller amounts if the desorption efficiency is adequate. Desorption efficiency must be determined over the range used
- 2.2 The upper limit of the range of the method is dependent on the adsorptive capacity of the charcoal tube. This capacity varies with the concentrations of acrylonitrile and other substances in the air. The first section of the charcoal tube was found to hold at least 3.97 mg of acrylonitrile when a test atmosphere containing 92.0 mg/cu m of acrylonitrile in air was sampled 0.18 liter per minute for 240 minutes; at that time the concentration of acrylonitrile in the effluent was less than 5 percent of that in the influent. (The charcoal tube consists of two sections of activated charcoal separated by a section of urethane foam. See section 6.2.) If

a particular atmosphere is suspected of containing a large amount of contaminant, a smaller sampling volume should be taken.

- 3. Interference.
- 3.1 When the amount of water in the air is so great that condensation actually occurs in the tube, organic vapors will not be trapped efficiently. Preliminary experiments using toluene indicate that high humidity severely decreases the breakthrough volume.
- 3.2 When interfering compounds are known or suspected to be present in the air, such information, including their suspected identities, should be transmitted with the sample.
- 3.3 It must be emphasized that any compound which has the same retention time as the analyte at the operating conditions described in this method is an interference. Retention time data on a single column cannot be considered proof of chemical identity.
- 3.4 If the possibility of interference exists, separation conditions (column packing, temperature, etc.) must be changed to circumvent the problem.
 - 4. Precision and accuracy.
- 4.1 The Coefficient of Variation (CV $_{\rm T}$) for the total analytical and sampling method in the range of 17.5–70.0 mg/cu m was 0.073. This value corresponds to a 3.3 mg/cu m standard deviation at the (previous) OSHA standard level (20 ppm). Statistical information and details of the validation and experimental test procedures can be found in Reference 11.2.
- 4.2 On the average the concentrations obtained at the 20 ppm level using the overall sampling and analytical method were 6.0 percent lower than the "true" concentrations for a limited number of laboratory experiments. Any difference between the "found" and "true" concentrations may not represent a bias in the sampling and analytical method, but rather a random variation from the experimentally determined "true" concentration. Therefore, no recovery correction should be applied to the final result in section 10.5.
- 5. Advantages and disadvantages of the method.
- 5.1 The sampling device is small, portable, and involves no liquids. Interferences are minimal, and most of those which do occur can be eliminated by altering chromatographic conditions. The tubes are analyzed by means of a quick, instrumental method.

The method can also be used for the simultaneous analysis of two or more substances suspected to be present in the same sample by simply changing gas chromatographic conditions.

5.2 One disadvantage of the method is that the amount of sample which can be taken is limited by the number of milligrams that the tube will hold before overloading. When the sample value obtained for

the backup section of the charcoal tube exceeds 25 percent of that found on the front section, the possibility of sample loss exists.

5.3 Furthermore, the precision of the method is limited by the reproducibility of the pressure drop across the tubes. This drop will affect the flow rate and cause the volume to be imprecise, because the pump is usually calibrated for one tube only.

6. Apparatus.

6.1 'À calibrated personal sampling pump whose flow can be determined within ±5 percent at the recommended flow rate. (Reference 11.3).

- 6.2 Charcoal tubes: Glass tubes with both ends flame sealed, 7 cm long with a 6-mm O.D. and a 4-mm I.D., containing 2 sections of 20/40 mesh activated charcoal separated by a 2-mm portion of urethane foam. The activated charcoals prepared from coconut shells and is fired at $600\ ^{\circ}\text{C}$ prior to packing. The adsorbing section contains 100 mg of charcoal, the backup section 50 mg. A 3-mm portion of urethane foam is placed between the outlet end of the tube and the backup section. A plug of silicated glass wool is placed in front of the adsorbing section. The pressure drop across the tube must be less than 1 inch of mercury at a flow rate of 1 liter per minute.
- 6.3 Gas chromatograph equipped with a flame ionization detector.
- 6.4 Column (4-ft×¼-in stainless steel) packed with 50/80 mesh Poropak, type Q.
- 6.5 An electronic integrator or some other suitable method for measuring peak areas.
- 6.6 Two-milliliter sample containers with glass stoppers or Teflon-lined caps. If an automatic sample injector is used, the associated vials may be used.
- 6.7 Microliter syringes: 10-microliter and other convenient sizes for making standards.
 - 6.8 Pipets: 1.0-ml delivery pipets
- 6.9 Volumetric flask: 10-ml or convenient sizes for making standard solutions.
 - 7. Reagents.
 - 7.1 Chromatographic quality methanol. 7.2 Acrylonitrile reagent grade
 - 7.2 Acrylonitrile, reagent grade.
 - 7.3 Hexane, reagent grade.
 - 7.4 Purified nitrogen.
- 7.5 Prepurified hydrogen.
- 7.6 Filtered compressed air.
- 8. Procedure.
- 8.1 Cleaning of equipment. All glassware used for the laboratory analysis should be detergent washed and thoroughly rinsed with tap water and distilled water.
- \$.2 Calibration of personal pumps. Each personal pump must be calibrated with a representative charcoal tube in the line. This will minimize errors associated with uncertainties in the sample volume collected.
 - 8.3 Collection and shipping of samples.
- 8.3.1 Immediately before sampling, break the ends of the tube to provide an opening at least one-half the internal diameter of the tube (2 mm).

8.3.2 The smaller section of charcoal is used as a backup and should be positioned nearest the sampling pump.

8.3.3 The charcoal tube should be placed in a vertical direction during sampling to minimize channeling through the charcoal.

8.3.4 Air being sampled should not be passed through any hose or tubing before entering the charcoal tube.

 $8.3.\bar{5}$ A maximum sample size of 20 liters is recommended. Sample at a flow of 0.20 liter per minute or less. The flow rate should be known with an accuracy of at least ±5 percent.

8.3.6 The temperature and pressure of the atmosphere being sampled should be recorded. If pressure reading is not available, record the elevation.

8.3.7 The charcoal tubes should be capped with the supplied plastic caps immediately after sampling. Under no circumstances should rubber caps be used.

8.3.8 With each batch of 10 samples submit one tube from the same lot of tubes which was used for sample collection and which is subjected to exactly the same handling as the samples except that no air is drawn through it. Label this as a blank.

8.3.9 Capped tubes should be packed tightly and padded before they are shipped to

minimize tube breakage during shipping. 8.3.10 A sample of the bulk material should be submitted to the laboratory in a glass container with a Teflon-lined cap. This sample should not be transported in the same container as the charcoal tubes.

8.4 Analysis of samples.8.4.1 Preparation of samples. In preparation for analysis, each charcoal tube is scored with a file in front of the first section of charcoal and broken open. The glass wool is removed and discarded. The charcoal in the first (larger) section is transferred to a 2ml stoppered sample container. The separating section of foam is removed and discarded; the second section is transferred to another stoppered container. These two sections are analyzed separately.

8.4.2 Desorption of samples. Prior to analysis, 1.0 ml of methanol is pipetted into each sample container. Desorption should be done for 30 minutes. Tests indicate that this is adequate if the sample is agitated occasionally during this period. If an automatic sample injector is used, the sample vials should be capped as soon as the solvent is added to minimize volatilization.

8.4.3 GC conditions. The typical operating conditions for the gas chromatograph are: 1. 50 ml/min (60 psig) nitrogen carrier gas

- flow. 2. 65 ml/min (24 psig) hydrogen gas flow to detector.
- 3. 500 ml/min (50 psig) air flow to detector.
- 4. 235 °C injector temperature.
- 5. 255 °C manifold temperature (detector).
- 6. 155 °C column temperature.

8.4.4 Injection. The first step in the analysis is the injection of the sample into the gas chromatograph. To eliminate difficulties arising from blowback or distillation within the syringe needle, one should employ the solvent flush injection technique. The 10microliter syringe is first flushed with solvent several times to wet the barrel and plunger. Three microliters of solvent are drawn into the syringe to increase the accuracy and reproducibility of the injected sample volume. The needle is removed from the solvent, and the plunger is pulled back about 0.2 microliter to separate the solvent flush from the sample with a pocket of air to be used as a marker. The needle is then immersed in the sample, and a 5-microliter aliquot is withdrawn, taking into consideration the volume of the needle, since the sample in the needle will be completely injected. After the needle is removed from the sample and prior to injection, the plunger is pulled back 1.2 microliters to minimize evaporation of the sample from the tip of the needle. Observe that the sample occupies 4.9-5.0 microliters in the barrel of the syringe. Duplicate injections of each sample and standard should be made. No more than a 3 percent difference in area is to be expected. An automatic sample injector can be used if it is shown to give reproducibility at least as good as the solvent flush method.

8.4.5 Measurement of area. The area of the sample peak is measured by an electronic integrator or some other suitable form of area measurement, and preliminary results are read from a standard curve prepared as discussed below.

8.5 Determination of desorption efficiency.

8.5.1 Importance of determination. The desorption efficiency of a particular compound can vary from one laboratory to another and also from one batch of charcoal to another. Thus, it is necessary to determine at least once the percentage of the specific compound that is removed in the desorption process, provided the same batch of charcoal is used

8.5.2 Procedure for determining desorption efficiency. Activated charcoal equivalent to the amount in the first section of the sampling tube (100 mg) is measured into a 2.5 in, 4-mm I.D. glass tube, flame sealed at one end. This charcoal must be from the same batch as that used in obtaining the samples and can be obtained from unused charcoal tubes. The open end is capped with Parafilm. A known amount of hexane solution of acrylonitrile containing 0.239 g/ml is injected directly into the activated charcoal with a microliter syringe, and tube is capped with more Parafilm. When using an automatic sample injector, the sample injector vials, capped with Teflon-faced septa, may be used in place of the glass tube.

The amount injected is equivalent to that present in a 20-liter air sample at the selected level.

Six tubes at each of three levels (0.5X, 1X, and 2X of the standard) are prepared in this manner and allowed to stand for at least overnight to assure complete adsorption of the analyte onto the charcoal. These tubes are referred to as the sample. A parallel blank tube should be treated in the same manner except that no sample is added to it. The sample and blank tubes are desorbed and analyzed in exactly the same manner as the sampling tube described in section 8.4.

Two or three standards are prepared by injecting the same volume of compound into 1.0 ml of methanol with the same syringe used in the preparation of the samples. These are analyzed with the samples.

The desorption efficiency (D.E.) equals the average weight in mg recovered from the tube divided by the weight in mg added to the tube, or

D.E.=
$$\frac{\text{Average weight recovered (mg)}}{\text{weight added (mg)}}$$

The desorption efficiency is dependent on the amount of analyte collected on the charcoal. Plot the desorption efficiency versus weight of analyte found. This curve is used in section 10.4 to correct for adsorption losses.

9. Calibration and standards.

It is convenient to express concentration of standards in terms of mg/1.0 ml methanol, because samples are desorbed in this amount of methanol. The density of the analyte is used to convert mg into microliters for easy measurement with a microliter syringe. A series of standards, varying in concentration over the range of interest, is prepared and

analyzed under the same GC conditions and during the same time period as the unknown samples. Curves are established by plotting concentration in mg/1.0 ml versus peak area.

NOTE: Since no internal standard is used in the method, standard solutions must be analyzed at the same time that the sample analysis is done. This will minimize the effect of known day-to-day variations and variations during the same day of the FID response.

10. Calculations.

10.1 Read the weight, in mg, corresponding to each peak area from the standard curve. No volume corrections are needed, because the standard curve is based on mg/1.0 ml methanol and the volume of sample injected is identical to the volume of the standards injected.

10.2 Corrections for the bank must be made for each sample.

Where:

mg sample = mg found in front section of sample tube.

mg sample = mg found in front section of blank tube.

A similar procedure is followed for the backup sections.

10.3 Add the weights found in the front and backup sections to get the total weight in the sample.

10.4 Read the desorption efficiency from the curve (see sec. 8.5.2) for the amount found in the front section. Divide the total weight by this desorption efficiency to obtain the corrected mg/sample.

$$Corrected mg/sample = \frac{Total weight}{D. E.}$$

10.5 The concentration of the analyte in the air sampled can be expressed in mg/cu m.

mg/cu m = Corrected mg (section 10.4)
$$\times \frac{1,000 \text{ (liter/cu m)}}{\text{air volume sampled (liter)}}$$

10.6 Another method of expressing concentration is ppm.

$$ppm = m \ mg/cu \times 24.45/M.W. \times 760/P \times T. + 273/298$$

Where:

P = Pressure (mm Hg) of air sampled.

T = Temperature (°C) of air sampled.

24.45 = Molar volume (liter/mole) at 25 °C and 760 mm Hg.

M.W. = Molecular weight (g/mole) of analyte.

760 = Standard pressure (mm Hg).

298 = Standard temperature (°K).

 $11.\ References.$

11.1 White, L. D. et al., "A Convenient Optimized Method for the Analysis of Selected Solvent Vapors in the Industrial Atmosphere," *Amer. Ind. Hyg. Assoc. J., 31:225* (1970).

11.2 Documentation of NIOSH Validation Tests, NIOSH Contract No. CDC-99-74-45.

11.3 Final Report, NIOSH Contract HSM-99-71-31, "Personal Sampler Pump for Charcoal Tubes," September 15, 1972.

NIOSH Modification of NIOSH Method S-156

The NIOSH recommended method for low levels for acrylonitrile is a modification of method S-156. It differs in the following respects:

- (1) Samples are desorbed using 1 ml of 1 percent acetone in CS_2 rather than methanol.
- $\ensuremath{\text{(2)}}$ The analytical column and conditions are:

Column: 20 percent SP-1000 on 80/100 Supelcoport 10 feet x $\frac{1}{6}$ inch S.S.

Conditions:

Injector temperature: 200 °C. Detector temperature: 100 °C. Column temperature: 85 °C. Helium flow: 25 ml/min. Air flow: 450 ml/min. Hydrogen flow: 55 ml/min.

- (3) A 2 μl injection of the desorbed analyte is used.
- (4) A sampling rate of 100 ml/min is recommended.

OSHA Laboratory Modification of NIOSH Method S-156

Analyte: Acrylonitrile.

Matrix: Air.

Procedure: Adsorption on charcoal desorption with methanol, GC.

- 1. Principle of the Method (Reference 1).
- 1.1 A known volume of air is drawn through a charcoal tube to trap the organic vapors present.
- 1.2 The charcoal in the tube is transferred to a small, stoppered sample vial, and the analyte is desorbed with methanol.
- 1.3 An aliquot of the desorbed sample is injected into a gas chromatograph.
- 1.4 The area of the resulting peak is determined and compared with areas obtained for standards.
- 2. Advantages and disadvantages of the method.
- 2.1 The sampling device is small, portable, and involves no liquids. Interferences are minimal, and most of those which do occur can be eliminated by altering chromatographic conditions. The tubes are analyzed by means of a quick, instrumental method.
- $2.2\,$ This method may not be adequate for the simultaneous analysis of two or more substances.
- 2.3 The amount of sample which can be taken is limited by the number of milligrams that the tube will hold before overloading. When the sample value obtained for the backup section of the charcoal tube exceeds 25 percent of that found on the front section, the possibility of sample loss exists.

- 2.4 The precision of the method is limited by the reproducibility of the pressure drop across the tubes. This drop will affect the flow rate and cause the volume to be imprecise, because the pump is usually calibrated for one tube only.
 - 3. Apparatus.
- 3.1 A calibrated personal sampling pump whose flow can be determined within \pm^5 percent at the recommended flow rate.
- 3.2 Charcoal tubes: Glass tube with both ends flame sealed, 7 cm long with a 6-mm O.D. and a 4-mm I.D., containing 2 sections of 20/40 mesh activated charcoal separated by a 2-mm portion of urethane foam. The activated charcoal is prepared from coconut shells and is fired at 600 °C prior to packing. The adsorbing section contains 100 mg of charcoal, the back-up section 50 mg. A 3-mm portion of urethane foam is placed between the outlet end of the tube and the back-up section. A plug of sililated glass wool is placed in front of the adsorbing section. The pressure drop across the tube must be less than one inch of mercury at a flow rate of 1 liter per minute.
- 3.3 Gas chromatograph equipped with a nitrogen phosphorus detector.
- 3.4 Column (10-ft \times 1/8"-in stainless steel) packed with 100/120 Supelcoport coated with 10 percent SP 1000.
- 3.5 An electronic integrator or some other suitable method for measuring peak area.
- 3.6 Two-milliliter sample vials with Teflonlined caps
- 3.7 Microliter syringes: 10-microliter, and other convenient sizes for making standards.
- 3.8 Pipets: 1.0-ml delivery pipets.
- 3.9 Volumetric flasks: convenient sizes for making standard solutions.
 - 4. Reagents.
 - 4.1 Chromatographic quality methanol.
- 4.2 Acrylonitrile, reagent grade.
- 4.3 Filtered compressed air
- 4.4 Purified hydrogen.
- 4.4 Purified hydroge
- 5. Procedure.
- 5.1 Cleaning of equipment. All glassware used for the laboratory analysis should be properly cleaned and free of organics which could interfere in the analysis.
- 5.2 Calibration of personal pumps. Each pump must be calibrated with a representative charcoal tube in the line.
- 5.3 Collection and shipping of samples.
- 5.3.1 Immediately before sampling, break the ends of the tube to provide an opening at least one-half the internal diameter of the tube (2 mm).
- 5.3.2 The smaller section of the charcoal is used as the backup and should be placed nearest the sampling pump.
- 5.3.3 The charcoal should be placed in a vertical position during sampling to minimize channeling through the charcoal.

- 5.3.4 Air being sampled should not be passed through any hose or tubing before entering the charcoal tube.
- 5.3.5 A sample size of 20 liters is recommended. Sample at a flow rate of approximately 0.2 liters per minute. The flow rate should be known with an accuracy of at least ±5 percent.
- 5.3.6 The temperature and pressure of the atmosphere being sampled should be recorded.
- 5.3.7 The charcoal tubes should be capped with the supplied plastic caps immediately after sampling. Rubber caps should not be used.
- 5.3.8 Submit at least one blank tube (a charcoal tube subjected to the same handling procedures, without having any air drawn through it) with each set of samples.

5.3.9 Take necessary shipping and packing precautions to minimize breakage of samples.

5.4 Analysis of samples.

5.4.1 Preparation of samples. In preparation for analysis, each charcoal tube is scored with a file in front of the first section of charcoal and broken open. The glass wool is removed and discarded. The charcoal in the first (larger) section is transferred to a 2-ml vial. The separating section of foam is removed and discarded; the section is transferred to another capped vial. These two sections are analyzed separately.

5.4.2 Desorption of samples. Prior to analysis, 1.0 ml of methanol is pipetted into each sample container. Desorption should be done for 30 minutes in an ultrasonic bath. The sample vials are recapped as soon as the solvent is added.

- $5.4.3~{\rm GC}$ conditions. The typical operating conditions for the gas chromatograph are:
- 1. 30 ml/min (60 psig) helium carrier gas flow.
- $2.\ 3.0\ ml/min$ (30 psig) hydrogen gas flow to detector.
 - 3. 50 ml/min (60 psig) air flow to detector.
 - 4. 200 °C injector temperature.
 - 5. 200 °C dejector temperature.
 - 6. 100 °C column temperature.
- 5.4.4 Injection. Solvent flush technique or equivalent.
- 5.4.5 Measurement of area. The area of the sample peak is measured by an electronic integator or some other suitable form of area measurement, and preliminary results are read from a standard curve prepared as discussed below.
- 5.5 Determination of desorption efficiency.
 5.5.1 Importance of determination. The desorption efficiency of a particular compound can vary from one laboratory to another and also from one batch of charcoal to another. Thus, it is necessary to determine, at least once, the percentage of the specific compound that is removed in the desorption process, provided the same batch of charcoal is used.

5.5.2 Procedure for determining desorption efficiency. The reference portion of the charcoal tube is removed. To the remaining portion, amounts representing 0.5X, 1X, and 2X (X represents TLV) based on a 20 l air sample are injected onto several tubes at each level. Dilutions of acrylonitrile with methanol are made to allow injection of measurable quantities. These tubes are then allowed to equilibrate at least overnight. Following equilibration they are analyzed following the same procedure as the samples A curve of the desorption efficiency amt recovered/amt added is plotted versus amount of analyte found. This curve is used to correct for adsorption losses

6. Calibration and standards.

A series of standards, varying in concentration over the range of interest, is prepared and analyzed under the same GC conditions and during the same time period as the unknown samples. Curves are prepared by plotting concentration versus peak area.

Note: Since no internal standard is used in the method, standard solutions must be analyzed at the same time that the sample analysis is done. This will minimize the effect of known day-to-day variations and variations during the same day of the NPD response. Multiple injections are necessary.

7. Calculations.

Read the weight, corresponding to each peak area from the standard curve, correct for the blank, correct for the desorption efficiency, and make necessary air volume corrections.

8. Reference. NIOSH Method S-156.

[43 FR 45809, Oct. 3, 1978, as amended at 45 FR 35283, May 23, 1980; 54 FR 24334, June 7, 1989; 58 FR 35310, June 30, 1993; 61 FR 5508, Feb. 13, 1996; 63 FR 1291, Jan. 8, 1998; 63 FR 20099, Apr. 23, 1998]

§1910.1047 Ethylene oxide.

- (a) Scope and application. (1) This section applies to all occupational exposures to ethylene oxide (EtO), Chemical Abstracts Service Registry No. 75-21-8, except as provided in paragraph (a) (2) of this section.
- (2) This section does not apply to the processing, use, or handling of products containing EtO where objective data are reasonably relied upon that demonstrate that the product is not capable of releasing EtO in airborne concentrations at or above the action level, and may not reasonably be foreseen to release EtO in excess of the excursion limit, under the expected conditions of processing, use, or handling

that will cause the greatest possible release.

(3) Where products containing EtO are exempted under paragraph (a)(2) of this section, the employer shall maintain records of the objective data supporting that exemption and the basis for the employer's reliance on the data, as provided in paragraph (k)(1) of this section.

(b) *Definitions:* For the purpose of this section, the following definitions shall apply:

Action level means a concentration of airborne EtO of 0.5 ppm calculated as an eight (8)-hour time-weighted average.

Assistant Secretary means the Assistant Secretary of Labor for Occupational Safety and Health, U.S. Department of Labor, or designee.

Authorized person means any person specifically authorized by the employer whose duties require the person to enter a regulated area, or any person entering such an area as a designated representative of employees for the purpose of exercising the right to observe monitoring and measuring procedures under paragraph (l) of this section, or any other person authorized by the Act or regulations issued under the

Director means the Director of the National Institute for Occupational Safety and Health, U.S. Department of Health and Human Services, or designee.

Emergency means any occurrence such as, but not limited to, equipment failure, rupture of containers, or failure of control equipment that is likely to or does result in an unexpected significant release of EtO.

Employee exposure means exposure to airborne EtO which would occur if the employee were not using respiratory protective equipment.

Ethylene oxide or EtO means the three-membered ring organic compound with chemical formula C_2 H_4 O.

(c) Permissible exposure limits—(1) 8-hour time weighted average (TWA). The employer shall ensure that no employee is exposed to an airborne concentration of EtO in excess of one (1) part EtO per million parts of air (1 ppm) as an 8-hour time-weighted average (8-hour TWA).

(2) Excursion limit. The employer shall ensure that no employee is exposed to an airborne concentration of EtO in excess of 5 parts of EtO per million parts of air (5 ppm) as averaged over a sampling period of fifteen (15) minutes.

(d) Exposure monitoring—(1) General. (i) Determinations of employee exposure shall be made from breathing zone air samples that are representative of the 8-hour TWA and 15-minute short-term exposures of each employee.

(ii) Representative 8-hour TWA employee exposure shall be determined on the basis of one or more samples representing full-shift exposure for each shift for each job classification in each work area. Representative 15-minute short-term employee exposures shall be determined on the basis of one or more samples representing 15-minute exposures associated with operations that are most likely to produce exposures above the excursion limit for each shift for each job classification in each work area.

(iii) Where the employer can document that exposure levels are equivalent for similar operations in different work shifts, the employer need only determine representative employee exposure for that operation during one shift.

(2) Initial monitoring. (i) Each employer who has a workplace or work operation covered by this standard, except as provided for in paragraph (a)(2) or (d)(2)(ii) of this section, shall perform initial monitoring to determine accurately the airborne concentrations of EtO to which employees may be exposed.

(ii) Where the employer has monitored after June 15, 1983 and the monitoring satisfies all other requirements of this section, the employer may rely on such earlier monitoring results to satisfy the requirements of paragraph (d)(2)(i) of this section.

(iii) Where the employer has previously monitored for the excursion limit and the monitoring satisfies all other requirements of this sections, the employer may rely on such earlier monitoring results to satisfy the requirements of paragraph (d)(2)(i) of this section.

(3) Monitoring frequency (periodic monitoring). (i) If the monitoring required

by paragraph (d)(2) of this section reveals employee exposure at or above the action level but at or below the 8-hour TWA, the employer shall repeat such monitoring for each such employee at least every 6 months.

(ii) If the monitoring required by paragraph (d)(2)(i) of this section reveals employee exposure above the 8-hour TWA, the employer shall repeat such monitoring for each such em-

ployee at least every 3 months.

(iii) The employer may alter the monitoring schedule from quarterly to semiannually for any employee for whom two consecutive measurements taken at least 7 days apart indicate that the employee's exposure has decreased to or below the 8-hour TWA.

- (iv) If the monitoring required by paragraph (d)(2)(i) of this section reveals employee exposure above the 15 minute excursion limit, the employer shall repeat such monitoring for each such employee at least every 3 months, and more often as necessary to evaluate exposure the employee's short-term exposures.
- (4) Termination of monitoring. (i) If the initial monitoring required by paragraph (d)(2)(i) of this section reveals employee exposure to be below the action level, the employer may discontinue TWA monitoring for those employees whose exposures are represented by the initial monitoring.
- (ii) If the periodic monitoring required by paragraph (d)(3) of this section reveals that employee exposures, as indicated by at least two consecutive measurements taken at least 7 days apart, are below the action level, the employer may discontinue TWA monitoring for those employees whose exposures are represented by such monitoring.
- (iii) If the initial monitoring required by paragraph (d)(2)(1) of this section reveals employee exposure to be at or below the excursion limit, the employer may discontinue excursion limit monitoring for those employees whose exposures are represented by the initial monitoring.
- (iv) If the periodic monitoring required by paragraph (d)(3) of this section reveals that employee exposures, as indicated by at least two consecutive measurements taken at least 7

- days apart, are at or below the excursion limit, the employer may discontinue excursion limit monitoring for those employees whose exposures are represented by such monitoring.
- (5) Additional monitoring. Notwithstanding the provisions of paragraph (d)(4) of this section, the employer shall institute the exposure monitoring required under paragraphs (d)(2)(i) and (d)(3) of this section whenever there has been a change in the production, process, control equipment, personnel or work practices that may result in new or additional exposures to EtO or when the employer has any reason to suspect that a change may result in new or additional exposures.
- (6) Accuracy of monitoring. (i) Monitoring shall be accurate, to a confidence level of 95 percent, to within plus or minus 25 percent for airborne concentrations of EtO at the 1 ppm TWA and to within plus or minus 35 percent for airborne concentrations of EtO at the action level of 0.5 ppm.
- (ii) Monitoring shall be accurate, to a confidence level of 95 percent, to within plus or minus 35 percent for airborne concentrations of EtO at the excursion limit
- (7) Employee notification of monitoring results. (i) The employer shall, within 15 working days after the receipt of the results of any monitoring performed under this standard, notify the affected employee of these results in writing either individually or by posting of results in an appropriate location that is accessible to affected employees.
- (ii) The written notification required by paragraph (d)(7)(i) of this section shall contain the corrective action being taken by the employer to reduce employee exposure to or below the TWA and/or excursion limit, wherever monitoring results indicated that the TWA and/or excursion limit has been exceeded.
- (e) Regulated areas. (1) The employer shall establish a regulated area wherever occupational exposure to airborne concentrations of EtO may exceed the TWA or wherever the EtO concentration exceeds or can reasonably be expected to exceed the excursion limit.
- (2) Access to regulated areas shall be limited to authorized persons.

- (3) Regulated areas shall be demarcated in any manner that minimizes the number of employees within the regulated area.
- (f) Methods of compliance. (1) Engineering controls and work practices. (i) The employer shall institute engineering controls and work practices to reduce and maintain employee exposure to or below the TWA and to or below the excursion limit, except to the extent that such controls are not feasible.
- (ii) Wherever the feasible engineering controls and work practices that can be instituted are not sufficient to reduce employee exposure to or below the TWA and to or below the excursion limit, the employer shall use them to reduce employee exposure to the lowest levels achievable by these controls and shall supplement them by the use of respiratory protection that complies with the requirements of paragraph (g) of this section.
- (iii) Engineering controls are generally infeasible for the following operations: collection of quality assurance sampling from sterilized materials removal of biological indicators from sterilized materials: loading and unloading of tank cars; changing of ethylene oxide tanks on sterilizers; and vessel cleaning. For these operations, engineering controls are required only where the Assistant Secretary demonstrates that such controls are feasible.
- (2) Compliance program. (i) Where the TWA or excursion limit is exceeded, the employer shall establish and implement a written program to reduce exposure to or below the TWA and to or below the excursion limit by means of engineering and work practice controls, as required by paragraph (f)(1) of this section, and by the use of respiratory protection where required or permitted under this section.

(ii) The compliance program shall include a schedule for periodic leak detection surveys and a written plan for emergency situations, as specified in paragraph (h)(i) of this section.

(iii) Written plans for a program required in paragraph (f)(2) shall be developed and furnished upon request for examination and copying to the Assistant Secretary, the Director, affected employees and designated employee representatives. Such plans shall be reviewed at least every 12 months, and shall be updated as necessary to reflect significant changes in the status of the employer's compliance program.

(iv) The employer shall not implement a schedule of employee rotation as a means of compliance with the TWA or excursion limit.

- (g) Respiratory protection and personal protective equipment—(1) General. For employees who use respirators required by this section, the employer must provide respirators that comply with the requirements of this paragraph. Respirators must be used during:
- (i) Periods necessary to install or implement feasible engineering and work-practice controls.
- (ii) Work operations, such as maintenance and repair activities and vessel cleaning, for which engineering and work-practice controls are not feasible.
- (iii) Work operations for which feasible engineering and work-practice controls are not yet sufficient to reduce employee exposure to or below the TWA.
 - (iv) Emergencies.
- (2) Respirator program. The employer must implement a respiratory protection program in accordance with 29 CFR 1910.134 (b) through (d) (except (d)(1)(iii)), and (f) through (m).
- (3) Respirator selection. The employer must select the appropriate respirator from Table 1 of this section.

TABLE 1—MINIMUM REQUIREMENTS FOR RESPIRATORY PROTECTION FOR AIRBORNE ETO

Condition of use or concentration of air- borne EtO (ppm)	Minimum required respirator
Equal to or less than 50	(a) Full facepiece respirator with EtO approved canister, front-or back-mounted. (a) Positive-pressure supplied air respirator, equipped with full facepiece, hood, or helmet, or
	(b) Continuous-flow supplied air respirator (positive pressure) equipped with hood, helmet or suit.
Concentration above 2,000 or unknown concentration (such as in emergencies).	(a) Positive-pressure self-contained breathing apparatus (SCBA), equipped with full facepiece, or

Table 1—MINIMUM REQUIREMENTS FOR RESPIRATORY PROTECTION FOR AIRBORNE ETO— Continued

Condition of use or concentration of air- borne EtO (ppm)	Minimum required respirator
	(b) Positive-pressure full facepiece supplied air respirator equipped with an auxiliary positive-pressure self-contained breathing apparatus.
Firefighting	(a) Positive pressure self-contained breathing apparatus equipped with full face- piece.
Escape	(a) Any respirator described above.

Note. Respirators approved for use in higher concentrations are permitted to be used in lower concentrations.

- (4) Protective clothing and equipment. When employees could have eye or skin contact with EtO or EtO solutions, the employer must select and provide, at no cost to the employee, appropriate protective clothing or other equipment in accordance with 29 CFR 1910.132 and 1910.133 to protect any area of the employee's body that may come in contact with the EtO or EtO solution, and must ensure that the employee wears the protective clothing and equipment provided.
- (h) Emergency situations—(1) Written plan. (i) A written plan for emergency situations shall be developed for each workplace where there is a possibility of an emergency. Appropriate portions of the plan shall be implemented in the event of an emergency.
- (ii) The plan shall specifically provide that employees engaged in correcting emergency conditions shall be equipped with respiratory protection as required by paragraph (g) of this section until the emergency is abated.
- (iii) The plan shall include the elements prescribed in 29 CFR 1910.38, "Employee emergency plans and fire prevention plans."
- (2) Alerting employees. Where there is the possibility of employee exposure to EtO due to an emergency, means shall be developed to alert potentially affected employees of such occurrences promptly. Affected employees shall be immediately evacuated from the area in the event that an emergency occurs.
- (i) Medical Surveillance—(1) General— (i) Employees covered. (A) The employer shall institute a medical surveillance program for all employees who are or may be exposed to EtO at or above the action level, without regard to the use of respirators, for at least 30 days a year.

- (B) The employer shall make available medical examinations and consultations to all employees who have been exposed to EtO in an emergency situation.
- (ii) Examination by a physician. The employer shall ensure that all medical examinations and procedures are performed by or under the supervision of a licensed physician, and are provided without cost to the employee, without loss of pay, and at a reasonable time and place.
- (2) Medical examinations and consultations—(i) Frequency. The employer shall make available medical examinations and consultations to each employee covered under paragraph (i)(1)(i) of this section on the following schedules:
- (A) Prior to assignment of the employee to an area where exposure may be at or above the action level for at least 30 days a year.
- (B) At least annually each employee exposed at or above the action level for at least 30 days in the past year.
- (C) At termination of employment or reassignment to an area where exposure to EtO is not at or above the action level for at least 30 days a year.
- (D) As medically appropriate for any employee exposed during an emergency.
- (E) As soon as possible, upon notification by an employee either (1) that the employee has developed signs or symptoms indicating possible over-exposure to EtO, or (2) that the employee desires medical advice concerning the effects of current or past exposure to EtO on the employee's ability to produce a healthy child.
- (F) If the examining physician determines that any of the examinations should be provided more frequently

than specified, the employer shall provide such examinations to affected employees at the frequencies recommended by the physician.

(ii) Content. (A) Medical examinations made available pursuant to paragraphs (i)(2)(i)(A)–(D) of this section shall include:

(I) A medical and work history with special emphasis directed to symptoms related to the pulmonary, hematologic, neurologic, and reproductive systems and to the eyes and skin.

(2) A physical examination with particular emphasis given to the pulmonary, hematologic, neurologic, and reproductive systems and to the eyes and skin.

(3) A complete blood count to include at least a white cell count (including differential cell count), red cell count, hematocrit, and hemoglobin.

(4) Any laboratory or other test which the examining physician deems necessary by sound medical practice.

(B) The content of medical examinations or consultation made available pursuant to paragraph (i)(2)(i)(E) of this section shall be determined by the examining physician, and shall include pregnancy testing or laboratory evaluation of fertility, if requested by the employee and deemed appropriate by the physician.

(3) *Information provided to the physician.* The employer shall provide the following information to the examining physician:

(i) A copy of this standard and Appendices A, B, and C.

(ii) A description of the affected employee's duties as they relate to the employee's exposure.

(iii) The employee's representative exposure level or anticipated exposure level.

(iv) A description of any personal protective and respiratory equipment used or to be used.

(v) Information from previous medical examinations of the affected employee that is not otherwise available to the examining physician.

(4) Physician's written opinion. (i) The employer shall obtain a written opinion from the examining physician. This written opinion shall contain the results of the medical examination and shall include:

- (A) The physician's opinion as to whether the employee has any detected medical conditions that would place the employee at an increased risk of material health impairment from exposure to EtO:
- (B) Any recommended limitations on the employee or upon the use of personal protective equipment such as clothing or respirators; and
- (C) A statement that the employee has been informed by the physician of the results of the medical examination and of any medical conditions resulting from EtO exposure that require further explanation or treatment.

(ii) The employer shall instruct the physician not to reveal in the written opinion given to the employer specific findings or diagnoses unrelated to occupational exposure to EtO.

(iii) The employer shall provide a copy of the physician's written opinion to the affected employee within 15 days from its receipt.

(j) Communication of EtO hazards to employees—(1) Signs and labels. (i) The employer shall post and maintain legible signs demarcating regulated areas and entrances or accessways to regulated areas that bear the following legend:

DANGER

ETHYLENE OXIDE

CANCER HAZARD AND REPRODUCTIVE HAZARD

AUTHORIZED PERSONNEL ONLY RESPIRATORS AND PROTECTIVE CLOTHING MAY BE REQUIRED TO BE WORN IN THIS AREA

(ii) The employer shall ensure that precautionary labels are affixed to all containers of EtO whose contents are capable of causing employee exposure at or above the action level or whose contents may reasonably be foreseen to cause employee exposure above the excursion limit, and that the labels remain affixed when the containers of EtO leave the workplace. For the purpose of this paragraph, reaction vessels, storage tanks, and pipes or piping systems are not considered to be containers. The labels shall comply with the requirements of 29 CFR 1910.1200(f) OSHA's Hazard Communication

standard, and shall include the following legend:

(A) DANGER

CONTAINS ETHYLENE OXIDE CANCER HAZARD AND REPRODUC-TIVE HAZARD;

and

- (B) A warning statement against breathing airborne concentrations of EtO.
- (iii) The labeling requirements under this section do not apply where EtO is used as a pesticide, as such term is defined in the Federal Insecticide. Fungicide, and Rodenticide Act (7 U.S.C. 136 et seq.), when it is labeled pursuant to that Act and regulations issued under that Act by the Environmental Protection Agency.
- (2) Material safety data sheets. Employers who are manufacturers or importers of EtO shall comply with the requirements regarding development of material safety data sheets as specified in 29 CFR 1910.1200(g) of OSHA's Hazard Communication standard.
- (3) Information and training. (i) The employer shall provide employees who are potentially exposed to EtO at or above the action level or above the excursion limit with information and training on EtO at the time of initial assignment and at least annually thereafter.
- (ii) Employees shall be informed of the following:
- (A) The requirements of this section with an explanation of its contents, including Appendices A and B;
- (B) Any operations in their work area where EtO is present;
- (C) The location and availability of the written EtO final rule; and
- (D) The medical surveillance program required by paragraph (i) of this section with an explanation of the information in Appendix C.
- (iii) Employee training shall include at least:
- (A) Methods and observations that may be used to detect the presence or release of EtO in the work area (such as monitoring conducted by the employer, continuous monitoring devices, etc.);
- (B) The physical and health hazards of EtO;

- (C) The measures employees can take to protect themselves from hazards associated with EtO exposure, including specific procedures the employer has implemented to protect employees from exposure to EtO, such as work practices, emergency procedures, and personal protective equipment to be used; and
- (D) The details of the hazard communication program developed by the employer, including an explanation of the labeling system and how employees can obtain and use the appropriate hazard information.
- (k) Recordkeeping—(1) Objective data for exempted operations. (i) Where the processing, use, or handling of products made from or containing EtO are exempted from other requirements of this section under paragraph (a)(2) of this section, or where objective data have been relied on in lieu of initial monitoring under paragraph (d)(2)(ii) of this section, the employer shall establish and maintain an accurate record of objective data reasonably relied upon in support of the exemption.
- (ii) This record shall include at least the following information:
- (A) The product qualifying for exemption:
- (B) The source of the objective data; (C) The testing protocol, results of testing, and/or analysis of the material for the release of EtO;
- (D) A description of the operation exempted and how the data support the exemption; and
- (E) Other data relevant to the operations, materials, processing, or employee exposures covered by the exemption.
- (iii) The employer shall maintain this record for the duration of the employer's reliance upon such objective data.
- (2) Exposure measurements. (i) The employer shall keep an accurate record of all measurements taken to monitor employee exposure to EtO as prescribed in paragraph (d) of this section.
- (ii) This record shall include at least the following information:
 - (A) The date of measurement;
- (B) The operation involving exposure to EtO which is being monitored;
- (C) Sampling and analytical methods used and evidence of their accuracy;

- (D) Number, duration, and results of samples taken;
- (E) Type of protective devices worn, if any; and
- (F) Name, social security number and exposure of the employees whose exposures are represented.
- (iii) The employer shall maintain this record for at least thirty (30) years, in accordance with 29 CFR 1910 20
- (3) Medical surveillance. (i) The employer shall establish and maintain an accurate record for each employee subject to medical surveillance by paragraph (i)(1)(i) of this section, in accordance with 29 CFR 1910.20.
- (ii) The record shall include at least the following information:
- (A) The name and social security number of the employee;
 - (B) Physicians' written opinions;
- (C) Any employee medical complaints related to exposure to EtO; and
- (D) A copy of the information provided to the physician as required by paragraph (i)(3) of this section.
- (iii) The employer shall ensure that this record is maintained for the duration of employment plus thirty (30) years, in accordance with 29 CFR 1910.20.
- (4) Availability. (i) The employer, upon written request, shall make all records required to be maintained by this section available to the Assistant Secretary and the Director for examination and copying.
- (ii) The employer, upon request, shall make any exemption and exposure records required by paragraphs (k) (1) and (2) of this section available for examination and copying to affected employees, former employees, designated representatives and the Assistant Secretary, in accordance with 29 CFR 1910.20 (a) through (e) and (g) through (i)
- (iii) The employer, upon request, shall make employee medical records required by paragraph (k)(3) of this section available for examination and copying to the subject employee, anyone having the specific written consent of the subject employee, and the Assistant Secretary, in accordance with 29 CFR 1910.20.
- (5) Transfer of records. (i) The employer shall comply with the require-

ments concerning transfer of records set forth in 29 CFR 1910.20(h).

- (ii) Whenever the employer ceases to do business and there is no successor employer to receive and retain the records for the prescribed period, the employer shall notify the Director at least 90 days prior to disposal and transmit them to the Director.
- (l) Observation of monitoring—(1) Employee observation. The employer shall provide affected employees or their designated representatives an opportunity to observe any monitoring of employee exposure to EtO conducted in accordance with paragraph (d) of this section.
- (2) Observation procedures. When observation of the monitoring of employee exposure to EtO requires entry into an area where the use of protective clothing or equipment is required, the observer shall be provided with and be required to use such clothing and equipment and shall comply with all other applicable safety and health procedures.
- (m) *Dates*—(1)(i) *Effective date.* The paragraphs contained in this section shall become effective August 21, 1984, except for paragraphs (a)(2), (d), (e), (f)(2), (g)(3), (h), (i), and (j) which shall become effective on March 12, 1985.
- (ii) The requirements in this section which pertain only to or are triggered by the excursion limit shall become effective June 6, 1988, except for the excursion limit provisions in paragraphs (a)(2), (d), (f)(2), (g)(3) and (j) of this section which shall become effective August 25, 1988.
- (2) Start-up dates. (i) The start-up date for the requirements in those paragraphs that were effective on August 21, 1984, including institution of work practice controls specified in paragraph (f)(1), shall be February 19, 1985, except as provided for in paragraph (m)(2)(ii), and the start-up date for paragraphs (a)(2), (d), (e), (f)(2), (g)(3), (h), (i), and (j) of this section shall be September 9, 1985.
- (ii) Engineering controls specified by paragraph (f)(1) of this section shall be implemented by August 21, 1985.
- (iii) Compliance with the requirements in this section which pertain only to or are triggered by the excursion limit shall be by September 6,

1988, except for compliance with the excursion limit provisions of paragraphs (a)(2), (d), (f)(2), (g)(3), and (j) of this section, which shall be by October 6, 1988, and implementation of engineering controls specified for compliance with the excursion limit, which shall be by December 6, 1988.

- (3) Labeling. (i) Paragraph (j)(1)(ii)(A) of this section as amended is effective January 9, 1986.
- (ii) Paragraph (j)(1)(iii) of this is effective October 11, 1985.
- (n) Appendices. The information contained in the appendices is not intended by itself to create any additional obligations not otherwise imposed or to detract from any existing obligation.

APPENDIX A TO \$1910.1047—SUBSTANCE SAFETY DATA SHEET FOR ETHYLENE OXIDE (NON-MANDATORY)

I. SUBSTANCE IDENTIFICATION

A. Substance: Ethylene oxide (C2 H4 O).

- B. Synonyms: dihydrooxirene, dimethylene oxide, EO, 1,2-epoxyethane, EtO, ETO, oxacyclopropane, oxane, oxidoethane, alpha/beta-oxidoethane, oxiran, oxirane.
- C. Ethylene oxide can be found as a liquid or vapor.
- D. EtO is used in the manufacture of ethylene glycol, surfactants, ethanolamines, glycol ethers, and other organic chemicals. EtO is also used as a sterilant and fumigant.
- E. Appearance and odor: Colorless liquid below $10.7 \,^{\circ}$ C ($51.3 \,^{\circ}$ F) or colorless gas with ether-like odor detected at approximately 700 parts EtO per million parts of air (700 parts)
- F. Permissible Exposure: Exposure may not exceed 1 part EtO per million parts of air averaged over the 8-hour workday.

II. HEALTH HAZARD DATA

- A. Ethylene oxide can cause bodily harm if you inhale the vapor, if it comes into contact with your eyes or skin, or if you swallow it.
 - B. Effects of overexposure:
- 1. Ethylene oxide in liquid form can cause eye irritation and injury to the cornea, frostbite, and severe irritation and blistering of the skin upon prolonged or confined contact. Ingestion of EtO can cause gastric irritation and liver injury. Acute effects from inhalation of EtO vapors include respiratory irritation and lung injury, headache, nausea, vomiting, diarrhea, shortness of breath, and cyaonosis (blue or purple coloring of skin). Exposure has also been associated with the occurrence of cancer, reproductive effects,

mutagenic changes, neurotoxicity, and sensitization.

- 1. EtO has been shown to cause cancer in laboratory animals and has been associated with higher incidences of cancer in humans. Adverse reproductive effects and chromosome damage may also occur from EtO exposure.
- a. Reporting signs and symptoms: You should inform your employer if you develop any signs or symptoms and suspect that they are caused by exposure to EtO.

III. EMERGENCY FIRST AID PROCEDURES

- A. Eye exposure: If EtO gets into your eyes, wash your eyes immediately with large amounts of water, lifting the lower and upper eyelids. Get medical attention immediately. Contact lenses should not be worn when working with this chemical.
- B. Skin exposure: If EtO gets on your skin, immediately wash the contaminated skin with water. If EtO soaks through your clothing, especially your shoes, remove the clothing immediately and wash the skin with water using an emergency deluge shower. Get medical attention immediately. Thoroughly wash contaminated clothing before reusing. Contaminated leather shoes or other leather articles should not be reused and should be discarded.
- C. Inhalation: If large amounts of EtO are inhaled, the exposed person must be moved to fresh air at once. If breathing has stopped, perform cardiopulmonary resuscitation. Keep the affected person warm and at rest. Get medical attention immediately.
- D. Swallowing: When EtO has been swallowed, give the person large quantities of water immediately. After the water has been swallowed, try to get the person to vomit by having him or her touch the back of the throat with his or her finger. Do not make an unconscious person vomit. Get medical attention immediately.
- E. Rescue: Move the affected person from the hazardous exposure. If the exposed person has been overcome, attempt rescue only after notifying at least one other person of the emergency and putting into effect established emergency procedures. Do not become a casualty yourself. Understand your emergency rescue procedures and know the location of the emergency equipment before the need arises.

IV. RESPIRATORS AND PROTECTIVE CLOTHING

A. Respirators. You may be required to wear a respirator for nonroutine activities, the process of reducing EtO exposures through engineering controls, and in areas where engineering controls are not feasible. As of the effective date of this standard, only air-supplied, positive-pressure, full-facepiece respirators are approved for protection

against EtO. If air-purifying respirators are worn in the future, they must have a label issued by the National Institute for Occupational Safety and Health under the provisions of 42 CFR part 84 stating that the respirators have been approved for use with ethylene oxide. For effective protection, respirators must fit your face and head snugly. Respirators must not be loosened or removed in work situations where their use is required.

EtO does not have a detectable odor except at levels well above the permissible exposure limits. If you can smell EtO while wearing a respirator, proceed immediately to fresh air. If you experience difficulty breathing while wearing a respirator, tell your employer.

B. Protective clothing: You may be re-

B. Protective clothing: You may be required to wear impermeable clothing, gloves, a face shield, or other appropriate protective clothing to prevent skin contact with liquid EtO or EtO-containing solutions. Where protective clothing is required, your employer must provide clean garments to you as necessary to assure that the clothing protects you adequately.

Replace or repair protective clothing that has become torn or otherwise damaged.

EtO must never be allowed to remain on the skin. Clothing and shoes which are not impermeable to EtO should not be allowed to become contaminated with EtO, and if they do, the clothing should be promptly removed and decontaminated. Contaminated leather shoes should be discarded. Once EtO penetrates shoes or other leather articles, they should not be worn again.

C. Eye protection: You must wear splashproof safety goggles in areas where liquid EtO or EtO-containing solutions may contact your eyes. In addition, contact lenses should not be worn in areas where eye contact with EtO can occur.

V. PRECAUTIONS FOR SAFE USE, HANDLING, AND STORAGE

A. EtO is a flammable liquid, and its vapors can easily form explosive mixtures in air.

B. EtO must be stored in tighly closed containers in a cool, well-ventilated area, away from heat, sparks, flames, strong oxidizers, alkalines, and acids, strong bases, acetylideforming metals such as cooper, silver, mercury and their alloys.

C. Sources of ignition such as smoking material, open flames and some electrical devices are prohibited wherever EtO is handled, used, or stored in a manner that could create a potential fire or explosion hazard.

D. You should use non-sparking tools when opening or closing metal containers of EtO, and containers must be bonded and grounded in the rare instances in which liquid EtO is poured or transferred.

E. Impermeable clothing wet with liquid EtO or EtO-containing solutions may be easily ignited. If your are wearing impermeable clothing and are splashed with liquid EtO or EtO-containing solution, you should immediately remove the clothing while under an emergency deluge shower.

F. If your skin comes into contact with liquid EtO or EtO-containing solutions, you should immediately remove the EtO using an

emergency deluge shower.

G. You should not keep food, beverages, or smoking materials in regulated areas where employee exposures are above the permissible exposure limits.

- H. Fire extinguishers and emergency deluge showers for quick drenching should be readily available, and you should know where they are and how to operate them.
- I. Ask your supervisor where EtO is used in your work area and for any additional plant safety and health rules.

VI. ACCESS TO INFORMATION

A. Each year, your employer is required to inform you of the information contained in this standard and appendices for EtO. In addition, your employer must instruct you in the proper work practices for using EtO emergency procedures, and the correct use of protective equipment.

B. Your employer is required to determine whether you are being exposed to EtO. You or your representative has the right to observe employee measurements and to record the results obtained. Your employer is required to inform you of your exposure. If your employer determine that you are being overexposed, he or she is required to inform you of the actions which are being taken to reduce your exposure to within permissible exposure limits.

Č. Your employer is required to keep records of your exposures and medical examinations. These exposure records must be kept by the employer for at least thirty (30) years. Medical records must be kept for the period of your employment plus thirty (30) years.

D. Your employer is required to release your exposure and medical records to your physician or designated representative upon your written request.

VII. STERILANT USE OF ETO IN HOSPITALS AND HEALTH CARE FACILITIES

This section of Appendix A, for informational purposes, sets forth EPA's recommendations for modifications in workplace design and practice in hospitals and health care facilities for which the Environmental Protection Agency has registered EtO for uses as a sterilant or fumigant under the Federal Insecticide, Funigicide, and Rodenticide Act, 7 U.S.C. 136 et seq. These new recommendations, published in the FEDERAL REGISTER by EPA at 49 FR 15268, as modified in today's REGISTER, are intended

to help reduce the exposure of hospital and health care workers to EtO to 1 ppm. EPA's recommended workplace design and workplace practice are as follows:

1. Workplace Design

a. Installation of gas line hand valves. Hand valves must be installed on the gas supply line at the connection to the supply cylinders to minimize leakage during cylinder change.

b. Installation of capture boxes. Sterilizer operations result in a gas/water discharge at the completion of the process. This discharge is routinely piped to a floor drain which is generally located in an equipment or an adjacent room. When the floor drain is not in the same room as the sterilizer and workers are not normally present, all that is necessary is that the room be well ventilated.

The installation of a "capture box" will be required for those work place layouts where the floor drain is located in the same room as the sterilizer or in a room where workers are normally present. A "capture box" is a piece of equipment that totally encloses the floor drain where the discharge from the sterilizer is pumped. The "capture box" is to be vented directly to a non-recirculating or dedicated ventilation system. Sufficient air intake should be allowed at the bottom of the box to handle the volume of air that is ventilated from the top of the box. The "capcan be made of metal, plastic, ture box" wood or other equivalent material. The box is intended to reduce levels of EtO discharged into the work room atmosphere. The use of a "capture box" is not required if: (1) The vacuum pump discharge floor drain is located in a well ventilated equipment or other room where workers are not normally present or (2) the water sealed vacuum pump discharges directly to a closed sealed sewer line (check local plumbing codes).

If it is impractical to install a vented "capture box" and a well ventilated equipment or other room is not feasible, a box that can be sealed over the floor drain may be used if: (1) The floor drain is located in a room where workers are not normally present and EtO cannot leak into an occupied area, and (2) the sterilizer in use is less than 12 cubic feet in capacity (check local plumbing codes).

c. Ventilation of aeration units i. Existing aeration units. Existing units must be vented to a non-recirculating or dedicated system or vented to an equipment or other room where workers are not normally present and which is well ventilated. Aerator units must be positioned as close as possible to the sterilizer to minimize the exposure from the off-gassing of sterilized items.

ii. Installation of new aerator units (where none exist). New aerator units must be vented as described above for existing aerators. Aerators must be in place by July 1, 1986.

d. Ventilation during cylinder change. Workers may be exposed to short but relatively high levels of EtO during the change of gas cylinders. To reduce exposure from this route, users must select one of three alternatives designed to draw off gas that may be released when the line from the sterilizer to the cylinder is disconnected:

i. Location of cylinders in a well ventilated equipment room or other room where work-

ers are not normally present.

ii. Installation of a flexible hose (at least 4" in diameter) to a non-recirculating or dedicated ventilation system and located in the area of cylinder change in such a way that the hose can be positioned at the point where the sterilizer gas line is disconnected from the cylinder.

iii. Installation of a hood that is part of a non-recirculating or dedicated system and positioned no more than one foot above the point where the change of cylinders takes

e. Ventilation of sterilizer door area. One of the major sources of exposure to EtO occurs when the sterilizer door is opened following the completion of the sterilization process. In order to reduce this avenue of exposure, a hood or metal canopy closed on each end must be installed over the sterilizer door. The hood or metal canopy must be connected to a non-recirculating or dedicated ventilation system or one that exhausts gases to a well ventilated equipment or other room where workers are not normally present. A hood or canopy over the sterilizer door is required for use even with those sterilizers that have a purge cycle and must be in place by July 1, 1986.

f. Ventilation of sterilizer relief valve. Sterilizers are typically equipped with a safety relief device to release gas in case of increased pressure in the sterilizer. Generally, such relief devices are used on pressure vessels. Although these pressure relief devices are rarely opened for hospital and health care sterilizers, it is suggested that they be designed to exhaust vapor from the sterilizer by one

of the following methods:

i. Through \bar{a} pipe connected to the outlet of the relief valve ventilated directly outdoors at a point high enough to be away from passers by, and not near any windows that open, or near any air conditioning or ventilation air intakes.

ii. Through a connection to an existing or new non-recirculating or dedicated ventilation system.

iii. Through a connection to a well ventilated equipment or other room where workers are not normally present.

g. Ventilation systems. Each hospital and health care facility affected by this notice that uses EtO for the sterilization of equipment and supplies must have a ventilation system which enables compliance with the requirements of section (b) through (f) in the

manner described in these sections and within the timeframes allowed. Thus, each affected hospital and health care facility must have or install a non-recirculating or dedicated ventilation equipment or other room where workers are not normally present in which to vent EtO.

h. *Installation of alarm systems*. An audible and visual indicator alarm system must be installed to alert personnel of ventilation system failures, i.e., when the ventilation fan motor is not working.

2. Workplace Practices

All the workplace practices discussed in this unit must be permanently posted near the door of each sterilizer prior to use by any operator.

- a. Changing of supply line filters. Filters in the sterilizer liquid line must be changed when necessary, by the following procedure:
- i. Close the cylinder valve and the hose valve.
- ii. Disconnect the cylinder hose (piping) from the cylinder.
- iii. Open the hose valve and bleed slowly into a proper ventilating system at or near the in-use supply cylinders.
 - iv. Vacate the area until the line is empty. v. Change the filter.
- vi. Reconnect the lines and reverse the value position.
- vii. Check hoses, filters, and valves for leaks with a fluorocarbon leak detector (for those sterilizers using the 88 percent chlorofluorocarbon, 12 percent ethylene oxide mixture (12/88)).
- b. Restricted access area. i. Areas involving use of EtO must be designated as restricted access areas. They must be identified with signs or floor marks near the sterilizer door, aerator, vacuum pump floor drain discharge, and in-use cylinder storage.
- ii. All personnel must be excluded from the restricted area when certain operations are in progress, such as discharging a vacuum pump, emptying a sterilizer liquid line, or venting a non-purge sterilizer with the door ajar or other operations where EtO might be released directly into the face of workers.
- c. Door opening procedures. i. Sterilizers with purge cycles. A load treated in a sterilizer equipped with a purge cycle should be removed immediately upon completion of the cycle (provided no time is lost opening the door after cycle is completed). If this is not done, the purge cycle should be repeated before opening door.
- ii. Sterilizers without purge cycles. For a load treated in a sterilizer not equipped with a purge cycle, the sterilizer door must be ajar 6" for 15 minutes, and then fully opened for at least another 15 minutes before removing the treated load. The length of time of the second period should be established by peak monitoring for one hour after the two 15-minute periods suggested. If the level is

above 10 ppm time-weighted average for 8 hours, more time should be added to the second waiting period (door wide open). However, in no case may the second period be shortened to less than 15 minutes.

- d. Chamber unloading procedures. i. Procedures for unloading the chamber must include the use of baskets or rolling carts, or baskets and rolling tables to transfer treated loads quickly, thus avoiding excessive contact with treated articles, and reducing the duration of exposures.
- ii. If rolling carts are used, they should be pulled not pushed by the sterilizer operators to avoid offgassing exposure.
- e. Maintenance. A written log should be instituted and maintained documenting the date of each leak detection and any maintenance procedures undertaken. This is a suggested use practice and is not required.
- i. Leak detection. Sterilizer door gaskets, cylinder and vacuum piping, hoses, filters, and valves must be checked for leaks under full pressure with a Fluorocarbon leak detector (for 12/88 systems only) every two weeks by maintenance personnel. Also, the cylinder piping connections must be checked after changing cylinders. Particular attention in leak detection should be given to the automatic solenoid valves that control the flow of EtO to the sterilizer. Specifically, a check should be made at the EtO gasline entrance port to the sterilizer, while the sterilizer door is open and the solenoid valves are in a closed position.
- ii. Maintenance procedures. Sterilizer/ areator door gaskets, valves, and fittings must be replaced when necessary as determined by maintenance personnel in their biweekly checks; in addition, visual inspection of the door gaskets for cracks, debris, and other foreign substances should be conducted daily by the operator.

APPENDIX B TO \$1910.1047—SUBSTANCE TECHNICAL GUIDELINES FOR ETHYL-ENE OXIDE (NON-MANDATORY)

I. PHYSICAL AND CHEMICAL DATA

A. Substance identification:

- 1. Synonyms: dihydrooxirene, dimethylene oxide, EO, 1,2-epoxyethane, EtO ETO oxacyclopropane, oxane, oxidoethane, alpha/beta-oxidoethane, oxiran, oxirane.
- 2. Formula: (C₂ H₄ O).
- 3. Molecular weight: 44.06
- B. Physical data:
- 1. Boiling point (760 mm Hg): 10.70° C (51.3° F);
- 2. Specific gravity (water = 1): 0.87 (at 20° C or 68° F)
 - 3. Vapor density (air = 1): 1.49;
 - 4. Vapor pressure (at 20° C); 1,095 mm Hg;
 - ${\it 5. Solubility in water: complete;}\\$

- 6. Appearance and odor: colorless liquid; gas at temperature above 10.7° F or 51.3° C with ether-like odor above 700 ppm.
- II. FIRE, EXPLOSION, AND REACTIVITY HAZARD DATA

A. Fire:

- 1. Flash point: less than O° F (open cup);
- 2. Stability: decomposes violently at temperatures above 800° F;
- 3. Flammable limits in air, percent by volume: Lower: 3, Upper: 100;
- 4. Extinguishing media: Carbon dioxide for small fires, polymer or alcohol foams for large fires;
- 5. Special fire fighting procedures: Dilution of ethylene oxide with 23 volumes of water renders it non-flammable;
- 6. Unusual fire and explosion hazards: Vapors of EtO will burn without the presence of air or other oxidizers. EtO vapors are heavier than air and may travel along the ground and be ignited by open flames or sparks at locations remote from the site at which EtO is being used.
- 7. For purposes of compliance with the requirements of 29 CFR 1910.106, EtO is classified as a flammable gas. For example, 7,500 ppm, approximately one-fourth of the lower flammable limit, would be considered to pose a potential fire and explosion hazard.
- 8. For purposes of compliance with 29 CFR 1910.155, EtO is classified as a Class B fire hazard
- 9. For purpose of compliance with 29 CFR 1919.307, locations classified as hazardous due to the presence of EtO shall be Class I.

B. Reactivity:

- 1. Conditions contributing to instability: EtO will polymerize violently if contaminated with aqueous alkalies, amines, mineral acids, metal chlorides, or metal oxides. Violent decomposition will also occur at temperatures above 800 $^{\circ}$ F;
- 2. Incompatabilities: Alkalines and acids;
- 3. Hazardous decomposition products: Carbon monoxide and carbon dioxide.
- III. SPILL, LEAK, AND DISPOSAL PROCEDURES
- A. If EtO is spilled or leaked, the following steps should be taken:

1. Remove all ignition sources.

- 2. The area should be evacuated at once and re-entered only after the area has been thoroughly ventilated and washed down with water.
- B. Persons not wearing appropriate protective equipment should be restricted from areas of spills or leaks until cleanup has been completed.
- C. Waste disposal methods: Waste material should be disposed of in a manner that is not hazardous to employees or to the general population. In selecting the method of waste disposal, applicable local, State, and Federal regulations should be consulted.

IV. MONITORING AND MEASUREMENT PROCEDURES

- A. Exposure above the Permissible Exposure Limit:
- 1. Eight-hour exposure evaluation: Measurements taken for the purpose of determining employee exposure under this section are best taken with consecutive samples covering the full shift. Air samples should be taken in the employee's breathing zone (air that would most nearly represent that inhaled by the employee.)
- 2. Monitoring techniques: The sampling and analysis under this section may be performed by collection of the EtO vapor on charcoal adsorption tubes or other composition adsorption tubes, with subsequent chemical analysis. Sampling and analysis may also be performed by instruments such as real-time continuous monitoring systems, portable direct reading instruments, or passive dosimeters as long as measurements taken using these methods accurately evaluate the concentration of EtO in employees' breathing zones.

Appendix D describes the validated method of sampling and analysis which has been tested by OSHA for use with EtO. Other available methods are also described in Appendix D. The employer has the obligation of selecting a monitoring method which meets the accuracy and precision requirements of the standard under his unique field conditions. The standard requires that the method of monitoring should be accurate, to a 95 percent confidence level, to plus or minus 25 percent for concentrations of EtO at 1 ppm, and to plus or minus 35 percent for concentrations at 0.5 ppm. In addition to the method described in Appendix D, there are numerous other methods available for monitoring for EtO in the workplace. Details on these other methods have been submitted by various companies to the rulemaking record. and are available at the OSHA Docket Office.

B. Since many of the duties relating to employee exposure are dependent on the results of measurement procedures, employers should assure that the evaluation of employee exposures is performed by a technically qualified person.

V. PROTECTIVE CLOTHING AND EQUIPMENT

Employees should be provided with and be required to wear appropriate protective clothing wherever there is significant potential for skin contact with liquid EtO or EtO-containing solutions. Protective clothing shall include impermeable coveralls or similar full-body work clothing, gloves, and head coverings, as appropriate to protect areas of the body which may come in contact with liquid EtO or EtO-containing solutions.

Employers should ascertain that the protective garments are impermeable to EtO. Permeable clothing, including items made of

rubber, and leather shoes should not be allowed to become contaminated with liquid EtO. If permeable clothing does become contaminated, it should be immediately removed, while the employer is under an emergency deluge shower. If leather footwear or other leather garments become wet from EtO they should be discarded and not be worn again, because leather absorbs EtO and holds it against the skin.

Any protective clothing that has been damaged or is otherwise found to be defective should be repaired or replaced. Clean protective clothing should be provided to the employee as necessary to assure employee protection. Whenever impermeable clothing becomes wet with liquid EtO, it should be washed down with water before being removed by the employee. Employees are also required to wear splash-proof safety goggles where there is any possibility of EtO contacting the eyes.

VI. MISCELLANEOUS PRECAUTIONS

A. Store EtO in tightly closed containers in a cool, well-ventilated area and take all necessary precautions to avoid any explosion hazard.

- B. Non-sparking tools must be used to open and close metal containers. These containers must be effectively grounded and bonded.
- C. Do not incinerate EtO cartridges, tanks or other containers.
- D. Employers should advise employees of all areas and operations where exposure to EtO occur.

VII. COMMON OPERATIONS

Common operations in which exposure to EtO is likely to occur include the following: Manufacture of EtO, surfactants, ethanolamines, glycol ethers, and specialty chemicals, and use as a sterilant in the hospital, health product and spice industries.

APPENDIX C TO \$1910.1047—MEDICAL SURVEILLANCE GUIDELINES FOR ETHYLENE OXIDE (NON-MANDATORY)

I. ROUTE OF ENTRY

Inhalation.

II. TOXICOLOGY

Clinical evidence of adverse effects associated with the exposure to EtO is present in the form of increased incidence of cancer in laboratory animals (leukemia, stomach, brain), mutation in offspring in animals, and resorptions and spontaneous abortions in animals and human populations respectively. Findings in humans and experimental animals exposed to airborne concentrations of EtO also indicate damage to the genetic material (DNA). These include hemoglobin alkylation, unsecheduled DNA synthesis, sis-

ter chromatid exchange chromosomal aberration, and functional sperm abnormalities.

Ethylene oxide in liquid form can cause eye irritation and injury to the cornea, frostbite, severe irritation, and blistering of the skin upon prolonged or confined contact. Ingestion of EtO can cause gastric irritation and liver injury. Other effects from inhalation of EtO vapors include respiratory irritation and lung injury, headache, nausea, vomiting, diarrhea, dyspnea and cyanosis.

III. SIGNS AND SYMPTOMS OF ACUTE OVEREXPOSURE

The early effects of acute overexposure to EtO are nausea and vomiting, headache, and irritation of the eyes and respiratory passages. The patient may notice a "peculiar taste" in the mouth. Delayed effects can include pulmonary edema, drowsiness, weakness, and incoordination. Studies suggest that blood cell changes, an increase in chromosomal aberrations, and spontaneous abortion may also be causally related to acute overexposure to EtO.

Skin contact with liquid or gaseous EtO causes characteristic burns and possibly even an allergic-type sensitization. The edema and erythema occurring from skin contact with EtO progress to vesiculation with a tendency to coalesce into blebs with desquamation. Healing occurs within three weeks, but there may be a residual brown pigmentation. A 40-80% solution is extremely dangerous, causing extensive blistering after only brief contact. Pure liquid EtO causes frostbite because of rapid evaporation. In contrast, the eye is relatively insensitive to EtO, but there may be some irritation of the cornea.

Most reported acute effects of occupational exposure to EtO are due to contact with EtO in liquid phase. The liquid readily penetrates rubber and leather, and will produce blistering if clothing or footwear contaminated with EtO are not removed.

IV. SURVEILLANCE AND PREVENTIVE CONSIDERATIONS

As noted above, exposure to EtO has been linked to an increased risk of cancer and reproductive effects including decreased male fertility, fetotoxicity, and spontaneous abortion. EtO workers are more likely to have chromosomal damage than similar groups not exposed to EtO. At the present, limited studies of chronic effects in humans resulting from exposure to EtO suggest a causal association with leukemia. Animal studies indicate leukemia and cancers at other sites (brain, stomach) as well. The physician should be aware of the findings of these studies in evaluating the health of employees exposed to EtO.

Adequate screening tests to determine an employee's potential for developing serious

chronic diseases, such as cancer, from exposure to EtO do not presently exist. Laboratory tests may, however, give evidence to suggest that an employee is potentially overexposed to EtO. It is important for the physician to become familiar with the operating conditions in which exposure to EtO is likely to occur. The physician also must become familiar with the signs and symptoms that indicate a worker is receiving otherwise unrecognized and unacceptable exposure to EtO. These elements are especially important in evaluating the medical and work histories and in conducting the physical exam. When an unacceptable exposure in an active employee is identified by the physician, measures taken by the employer to lower exposure should also lower the risk of serious long-term consequences.

The employer is required to institute a medical surveillance program for all employees who are or will be exposed to EtO at or above the action level (0.5 ppm) for at least 30 days per year, without regard to respirator use. All examinations and procedures must be performed by or under the supervision of a licensed physician at a reasonable time and place for the employee and at no cost to the employee.

Although broad latitude in prescribing specific tests to be included in the medical surveillance program is extended to the examining physician, OSHA requires inclusion of the following elements in the routine examination:

- (i) Medical and work histories with special emphasis directed to symptoms related to the pulmonary, hematologic, neurologic, and reproductive systems and to the eyes and skin.
- (ii) Physical examination with particular emphasis given to the pulmonary, hematologic, neurologic, and reproductive systems and to the eyes and skin.
- (iii) Complete blood count to include at least a white cell count (including differential cell count), red cell count, hematocrit, and hemoglobin.
- (iv) Any laboratory or other test which the examining physician deems necessary by sound medical practice.

 If requested by the employee, the medical

If requested by the employee, the medical examinations shall include pregnancy testing or laboratory evaluation of fertility as deemed appropriate by the physician.

In certain cases, to provide sound medical advice to the employer and the employee, the physician must evaluate situations not directly related to EtO. For example, employees with skin diseases may be unable to tolerate wearing protective clothing. In addition those with chronic respiratory diseases may not tolerate the wearing of negative pressure (air purifying) respirators. Additional tests and procedures that will help the physician determine which employees are medically unable to wear such res-

pirators should include: An evaluation of cardiovascular function, a baseline chest x-ray to be repeated at five year intervals, and a pulmonary function test to be repeated every three years. The pulmonary function test should include measurement of the employee's forced vital capacity (FVC), forced expiratory volume at one second (FEV1), as well as calculation of the ratios of FEV1 to FVC, and measured FVC and measured FEV1 to expected values corrected for variation due to age, sex, race, and height.

The employer is required to make the prescribed tests available at least annually to employees who are or will be exposed at or above the action level, for 30 or more days per year; more often than specified if recommended by the examining physician; and upon the employee's termination of employment or reassignment to another work area. While little is known about the long term consequences of high short-term exposures, it appears prudent to monitor such affected employees closely in light of existing health data. The employer shall provide physician recommended examinations to any employee exposed to EtO in emergency conditions. Likewise, the employer shall make available medical consultations including physician recommended exams to employees who believe they are suffering signs or symptoms of exposure to EtO.

The employer is required to provide the physician with the following informatin: a copy of this standard and its appendices; a description of the affected employee's duties as they relate to the employee exposure level; and information from the employee's previous medical examinations which is not readily available to the examining physician. Making this information available to the physician will aid in the evaluation of the employee's health in relation to assigned duties and fitness to wear personal protective equipment, when required.

The employer is required to obtain a written opinion from the examining physician containing the results of the medical examinations; the physician's opinion as to whether the employee has any detected medical conditions which would place the employee at increased risk of material impairment of his or her health from exposure to EtO; any recommended restrictions upon the employee's exposure to EtO, or upon the use of protective clothing or equipment such as respirators: and a statement that the employee has been informed by the physician of the results of the medical examination and of any medical conditions which require further explanation or treatment. This written opinion must not reveal specific findings or diagnoses unrelated to occupational exposure to EtO, and a copy of the opinion must be provided to the affected employee.

The purpose in requiring the examining physician to supply the employer with a

written opinion is to provide the employer with a medical basis to aid in the determination of initial placement of employees and to assess the employee's ability to use protective clothing and equipment.

APPENDIX D TO \$1910.1047—SAMPLING AND ANALYTICAL METHODS FOR ETHYLENE OXIDE (NON-MANDATORY)

A number of methods are available for monitoring employee exposures to EtO. Most of these involve the use of charcoal tubes and sampling pumps, followed by analysis of the samples by gas chromatograph. The essential differences between the charcoal tube methods include, among others, the use of different desorbing solvents, the use of different lots of charcoal, and the use of different equipment for analysis of the samples.

Besides charcoal, methods using passive dosimeters, gas sampling bags, impingers, and detector tubes have been utilized for determination of EtO exposure. In addition, there are several commercially available portable gas analyzers and monitoring units.

This appendix contains details for the method which has been tested at the OSHA Analytical Laboratory in Salt Lake City. Inclusion of this method in the appendix does not mean that this method is the only one which will be satisfactory. Copies of descriptions of other methods available are available in the rulemaking record, and may be obtained from the OSHA Docket Office. These include the Union Carbide, Dow Chemical, 3M, and DuPont methods, as well as NIOSH Method S-286. These methods are briefly described at the end of this appendix.

Employers who note problems with sample breakthrough using the OSHA or other charcoal methods should try larger charcoal tubes. Tubes of larger capacity are available. In addition, lower flow rates and shorter sampling times should be beneficial in minimizing breakthrough problems. Whatever method the employer chooses, he must assure himself of the method's accuracy and precision under the unique conditions present in his workplace.

ETHYLENE OXIDE

Method No.: 30.

Matrix: Air.

Target Concentration: 1.0 ppm (1.8 mg/m³). Procedure: Samples are collected on two charcoal tubes in series and desorbed with 1% CS $_2$ in benzene. The samples are derivatized with HBr and treated with so-dium carbonate. Analysis is done by gas chromatography with an electron capture detector.

Recommended Air Volume and Sampling Rate: 1 liter and 0.05 Lpm.

Detection Limit of the Overall Procedure: $13.3~ppb~(0.024~mg/m^3)$ (Based on 1.0~liter air sample).

Reliable Quantitation Limit: 52.2 ppb (0.094 mg/m^3) (Based on 1.0 liter air sample).

Standard Error of Estimate: 6.59% (See Backup Section 4.6).

Special Requirements: Samples must be analyzed within 15 days of sampling date.

Status of Method: The sampling and analytical method has been subjected to the established evaluation procedures of the Organic Method Evaluations Branch.

Date: August 1981.

Chemist: Wayne D. Potter.

ORGANIC SOLVENTS BRANCH, OSHA ANALYTICAL LABORATORY, SALT LAKE CITY, UTAH

1. General Discussion.

1.1 Background.

1.1.1 History of Procedure.

Ethylene oxide samples analyzed at the OSHA Laboratory have normally been collected on activated charcoal and desorbed with carbon disulfide. The analysis is performed with a gas chromatograph equipped with a FID (Flame ionization detector) as described in NIOSH Method S286 (Ref. 5.1). This method is based on a PEL of 50 ppm and has a detection limit of about 1 ppm.

Recent studies have prompted the need for a method to analyze and detect ethylene

oxide at very low concentrations.

Several attempts were made to form an ultraviolet (UV) sensitive derivative with ethylene oxide for analysis with HPLC. Among those tested that gave no detectable product were: p-anisidine, methylimidazole, aniline, and 2,3,6-trichlorobenzoic acid. Each was tested with catalysts such as triethylamine, aluminum chloride, methylene chloride and sulfuric acid but no detectable derivative was produced.

The next derivatization attempt was to react ethylene oxide with HBr to form 2bromoethanol. This reaction was successful. An ECD (electron capture detector) gave a very good response for 2-bromoethanol due to the presence of bromine. The use of carbon disulfide as the desorbing solvent gave too large a response and masked the 2bromoethanol. Several other solvents were tested for both their response on the ECD and their ability to desorb ethylene oxide from the charcoal. Among those tested were toluene, xylene, ethyl benzene, hexane, cyclohexane and benzene. Benzene was the only solvent tested that gave a suitable response on the ECD and a high desorption. It was found that the desorption efficiency was improved by using 1% CS₂ with the benzene. The carbon disulfide did not significantly improve the recovery with the other solvents. SKC Lot 120 was used in all tests done with activated charcoal.

1.1.2 Physical Properties (Ref. 5.2–5.4). Synonyms: Oxirane; dimethylene oxide, 1,2-epoxy-ethane; oxane; C_2 H₄ O; ETO; Molecular Weight: 44.06

Boiling Point: 10.7° C (51.3°)

Melting Point: −111° C

Description: Colorless, flammable gas Vapor Pressure: 1095 mm. at 20 ° C

Odor: Ether-like odor

Lower Explosive Limits: 3.0% (by volume) Flash Point (TOC): Below 0° F

Molecular Structure: CH2-CH2

1.2 Limit Defining Parameters. 1.2.1 Detection Limit of the Analytical Procedure.

The detection limit of the analytical procedure is 12.0 picograms of ethylene oxide per injection. This is the amount of analyte which will give a peak whose height is five times the height of the baseline noise. (See Backup Data Šection 4.1).

1.2.2 Detection Limit of the Overall Procedure.

The detection limit of the overall procedure is 24.0 ng of ethylene oxide per sample.

This is the amount of analyte spiked on the sampling device which allows recovery of an amount of analyte equivalent to the detection limit of the analytical procedure. (See Backup Data Section 4.2).

1.2.3 Reliable Quantitation Limit. The reliable quantitation limit is 94.0 nanograms of ethylene oxide per sample. This is the smallest amount of analyte which can be quantitated within the requirements of 75% recovery and 95% confidence limits. (See Backup Data Section 4.2).

It must be recognized that the reliable quantitation limit and detection limits reported in the method are based upon optimization of the instrument for the smallest possible amount of analyte. When the target concentration of an analyte is exceptionally higher than these limits, they may not be attainable at the routine operating parameters. In this case, the limits reported on analysis reports will be based on the operating parameters used during the analysis of the samples.

124 Sensitivity

The sensitivity of the analytical procedure over a concentration range representing $0.5\,$ to 2 times the target concentration based on the recommended air volume is 34105 area units per $\mu g/mL$. The sensitivity is determined by the slope of the calibration curve (See Backup Data Section 4.3).

The sensitivity will vary somewhat with the particular instrument used in the analysis.

1.2.5 Recovery.

The recovery of analyte from the collection medium must be 75% or greater. The average recovery from spiked samples over the range of 0.5 to 2 times the target concentration is 88.0% (See Backup Section 4.4). At lower concentrations the recovery appears to be non-linear.

1.2.6 Precision (Analytical Method Only). The pooled coefficient of variation obtained from replicate determination of analytical standards at 0.5X, 1X and 2X the target concentration is 0.036 (See Backup Data Section 4.5)

1.2.7 Precision (Overall Procedure).

The overall procedure must provide results at the target concentration that are 25% of better at the 95% confidence level. The precision at the 95% confidence level for the 15 day storage test is plus or minus 12.9% (See Backup Data Section 4.6).

This includes an additional plus or minus 5% for sampling error.

1.3 Advantages

1.3.1 The sampling procedure is convenient.

1.3.2 The analytical procedure is very sensitive and reproducible.

1.3.3 Reanalysis of samples is possible.

1.3.4 Samples are stable for at least 15 days at room temperature.

1.3.5 Interferences are reduced by the longer GC retention time of the new deriva-

1.4 Disadvantages.

1.4.1 Two tubes in series must be used because of possible breakthrough and migra-

1.4.2 The precision of the sampling rate may be limited by the reproducibility of the pressure drop across the tubes. The pumps are usually calibrated for one tube only.

1.4.3 The use of benzene as the desorption solvent increases the hazards of analysis because of the potential carcinogenic effects of benzene.

1.4.4 After repeated injections there can be a buildup of residue formed on the electron capture detector which decreases sensitivity

1.4.5 Recovery from the charcoal tubes appears to be nonlinear at low concentrations.

2. Sampling Procedure.

2.1 Apparatus.2.1.1 A calibrated personal sampling pump whose flow can be determined within plus or minus 5% of the recommended flow

2.1.2 SKC Lot 120 Charcoal tubes: glass tube with both ends flame sealed, 7 cm long with a 6 mm O.D. and a 4-mm I.D., containing 2 sections of coconut shell charcoal separated by a 2-mm portion of urethane foam. The adsorbing section contains 100 mg of charcoal, the backup section 50 mg. A 3mm portion of urethane foam is placed between the outlet end of the tube and the backup section. A plug of silylated glass wool is placed in front of the adsorbing section.

2.2 Reagents.

2.2.1 None required.

2.3 Sampling Technique.

2.3.1 Immediately before sampling, break the ends of the charcoal tubes. All tubes must be from the same lot.

2.3.2 Connect two tubes in series to the sampling pump with a short section of flexible tubing. A minimum amount of tubing is

used to connect the two sampling tubes together. The tube closer to the pump is used as a backup. This tube should be identified as the backup tube.

- 2.3.3 The tubes should be placed in a vertical position during sampling to minimize channeling.
- 2.3.4 Air being sampled should not pass through any hose or tubing before entering the charcoal tubes.
- 2.3.5 Seal the charcoal tubes with plastic caps immediately after sampling. Also, seal each sample with OSHA seals lengthwise.
- 2.3.6 With each batch of samples, submit at least one blank tube from the same lot used for samples. This tube should be subjected to exactly the same handling as the samples (break, seal, transport) except that no air is drawn through it.
- 2.3.7 Transport the samples (and corresponding paperwork) to the lab for analysis.
- 2.3.8 If bulk samples are submitted for analysis, they shoud be transported in glass containers with Teflon-lined caps. These samples must be mailed separately from the container used for the charcoal tubes.
 - 2.4 Breakthrough.
- 2.4.1 The breakthrough (5% breakthrough) volume for a 3.0 mg/m ethylene oxide sample stream at approximately 85% relative humidity, 22° C and 633 mm is 2.6 liters sampled at 0.05 liters per minute. This is equivalent to 7.8 μ g of ethylene oxide. Upon saturation of the tube it appeared that the water may be displacing ethylene oxide during sampling.
 - 2.5 Desorption Efficiency.
- 2.5.1 The desorption efficiency, from liquid injection onto charcoal tubes, averaged 88.0% from 0.5 to 2.0 x the target concentration for a 1.0 liter air sample. At lower ranges it appears that the desorption efficiency is non-linear (See Backup Data Section 4.2).
- 2.5.2 The desorption efficiency may vary from one laboratory to another and also from one lot of charcoal to another. Thus, it is necessary to determine the desorption efficiency for a particular lot of charcoal
- 2.6 Recommended Air Volume and Sampling Rate.
- 2.6.1 The recommended air volume is 1.0 liter.
- 2.6.2 The recommended maximum sampling rate is 0.05 Lpm.
- 2.7 Interferences
- 2.7.1 Ethylene glycol and Freon 12 at target concentration levels did not interfere with the collection of ethylene oxide.
- 2.7.2 Suspected interferences should be listed on the sample data sheets.
- 2.7.3 The relative humidity may affect the sampling procedure.
 - 2.8 Safety Precautions.

- 2.8.1 Attach the sampling equipment to the employee so that it does not interfere with work performance.
- 2.8.2 Wear safety glasses when breaking the ends of the sampling tubes.
- 2.8.3 If possible, place the sampling tubes in a holder so the sharp end is not exposed while sampling.
 3. Analytical Method.

 - 3.1 Apparatus.
- 3.1.1 Gas chromatograph equipped with a linearized electron capture detector.
- 3.1.2 GC column capable of separating the derivative of ethvlene oxide bromoethanol) from any interferences and the 1% CS₂ in benzene solvent. The column used for validation studies was: 10 ft x 1/8 inch stainless steel 20% SP-2100, .1% Carbowax 1500 on 100/120 Supelcoport.
- 3.1.3 An electronic integrator or some other suitable method of measuring peak areas.
- 3.1.4 Two milliliter vials with Teflonlined caps.
- 3.1.5 Gas tight syringe—500 μ L or other convenient sizes for preparing standards.
- 3.1.6 Microliter syringes— $10 \mu L$ or other convenient sizes for diluting standards and 1 μ L for sample injections.
- 3.1.7 Pipets for dispensing the 1% CS $_2$ in benzene solvent. The Glenco 1 mL dispenser is adequate and convenient.
- 3.1.8 Volumetric flasks—5 mL and other convenient sizes for preparing standards.
- 3.1.9 Disposable Pasteur pipets.
- 3.2 Reagents.
- 3.2.1 Benzene, reagent grade.
- Carbon Disulfide, reagent grade. 3.2.2
- 3.2.3
- Ethylene oxide, 99.7% pure. Hydrobromic Acid, 48% reagent grade.
- 3.2.5 Sodium Carbonate, anhydrous, reagent grade.
- 3.2.6 Desorbing reagent, 99% Benzene/1% CS₂.
 - 3.3 Sample Preparation.
- 3.3.1 The front and back sections of each sample are transferred to separate 2-mL vials.
- 3.3.2 Each sample is desorbed with 1.0 mL of desorbing reagent.
- 3.3.3 The vials are sealed immediately and allowed to desorb for one hour with occasional shaking.
- 3.3.4 Desorbing reagent is drawn off the charcoal with a disposable pipet and put into clean 2-mL vials.
- 3.3.5 One drop of HBr is added to each vial. Vials are resealed and HBr is mixed well with the desorbing reagent.
- 3.3.6 About 0.15 gram of sodium carbonate is carefully added to each vial. Vials are again resealed and mixed well.
- 3.4 Standard Preparation.
- 3.4.1 Standards are prepared by injecting the pure ethylene oxide gas into the desorbing reagent.

- $3.4.2\,$ A range of standards are prepared to make a calibration curve. A concentration of $1.0\,$ μ L of ethylene oxide gas per 1 mL desorbing reagent is equivalent to $1.0\,$ ppm air concentration (all gas volumes at 25° C and 760 mm) for the recommended 1 liter air sample. This amount is uncorrected for desorption efficiency (See Backup Data Section 4.2. for desorption efficiency corrections).
- 3.4.3 One drop of HBr per mL of standard is added and mixed well.
- 3.4.4 About 0.15 grams of sodium carbonate is carefully added for each drop of HBr (A small reaction will occur).
 - 3.5 Analysis.
- 3.5.1 GC Conditions.

Nitrogen flow rate—10mL/min.

Injector Temperature—250° C

Detector Temperature—300° C

Column Temperature—100° C

Injection size—0.8 μ L

Elution time—3.9 minutes

- $3.5.2\,$ Peak areas are measured by an integrator or other suitable means.
- 3.5.3 The integrator results are in area units and a calibration curve is set up with concentration vs. area units.
 - 3.6 Interferences.
- 3.6.1 Any compound having the same retention time of 2-bromoethanol is a potential interference. Possible interferences should be listed on the sample data sheets.
- 3.6.2 GC parameters may be changed to circumvent interferences.
- 3.6.3 There are usually trace contaminants in benzene. These contaminants, however, posed no problem of interference.
- 3.6.4 Retention time data on a single column is not considered proof of chemical identity. Samples over the 1.0 ppm target level should be confirmed by GC/Mass Spec or other suitable means.
- 3.7 Calculations
- 3.7.1 The concentration in µg/mL for a sample is determined by comparing the area of a particular sample to the calibration curve, which has been prepared from analytical standards.
- 3.7.2 The amount of analyte in each sample is corrected for desorption efficiency by use of a desorption curve.
- 3.7.3 Analytical results (A) from the two tubes that compose a particular air sample are added together.
- 3.7.4 The concentration for a sample is calculated by the following equation:

ETO,
$$mg/m^3 = \frac{AXB}{C}$$

where:

A=μg/mL

B=desorption volume in milliliters

C=air volume in liters.

3.7.5~ To convert mg/m 3 to parts per million (ppm) the following relationship is used:

ETO, ppm =
$$\frac{\text{mg/m}^3 \times 24.45}{44.05}$$

where:

mg/m³=results from 3.7.4

24.45=molar volume at 25 $^{\circ}$ C and 760mm Hg 44.05=molecular weight of ETO.

- 3.8 Safety Precautions
- 3.8.1 Ethylene oxide and benzene are potential carcinogens and care must be exercised when working with these compounds.
 3.8.2 All work done with the solvents
- 3.8.2 All work done with the solvents (preparation of standards, desorption of samples, etc.) should be done in a hood.
- 3.8.3 Avoid any skin contact with all of the solvents.
- 3.8.4 Wear safety glasses at all times.
- 3.8.5 Avoid skin contact with HBr because it is highly toxic and a strong irritant to eyes and skin.
 - 4. Backup Data.
 - 4.1 Detection Limit Data.

The detection limit was determined by injecting 0.8 μ L of a 0.015 μ g/mL standard of ethylene oxide into 1% CS₂ in benzene. The detection limit of the analytical procedure is taken to be $1.20\times10^{-5}\,\mu$ g per injection. This is equivalent to 8.3 ppb (0.015 mg/m³) for the recommended air volume.

4.2 Desorption Efficiency

Ethylene oxide was spiked onto charcoal tubes and the following recovery data was obtained.

Amount spiked (μg)	Amount recovered (μg)	Percent recovery
4.5	4.32	96.0
3.0	2.61	87.0
2.25	2.025	90.0
1.5	1.365	91.0
1.5	1.38	92.0
.75	.6525	87.0
.375	.315	84.0
.375	.312	83.2
.1875	.151	80.5
.094	.070	74.5

At lower amounts the recovery appears to be non-linear.

4.3 Sensitivity Data.

The following data was used to determine the calibration curve

Injectio	n	0.5×.75 μg/mL	1×1.5 μg/mL	2×3.0 μg/mL
1		30904	59567	111778
2		30987	62914	106016
3		32555	58578	106122
4		32242	57173	109716
Χ		31672	59558	108408

Slope=34.105.

4.4 Recovery.

The recovery was determined by spiking ethylene oxide onto lot 120 charcoal tubes and desorbing with 1% CS₂ in Benzene. Recoveries were done at $0.5,\ 1.0,\$ and $2.0\ X$ the

target concentration (1 ppm) for the recommended air volume.

PERCENT RECOVERY

Sample	0.5x	1.0x	2.0x
1	88.7	95.0	91.7
	83.8	95.0	87.3
3	84.2	91.0	86.0
	88.0	91.0	83.0
5	88.0	86.0	85.0
X	86.5	90.5	87.0

Weighted Average=88.2.

4.5 Precision of the Analytical Procedure. The following data was used to determine the precision of the analytical method:

Concentration	0.5x.75	1X1.5	2X3.0
	μg/mL	μg/mL	μg/mL
Injection	.7421	1.4899	3.1184
	.7441	1.5826	3.0447
Average	.7831	1.4628	2.9149
	.7753	1.4244	2.9185
	.7612	1.4899	2.9991
Standard Deviation	.0211	.0674	.0998

$$CV = \frac{3(.0277)^2 + 3(.0452)^2 + 3(.0333)^2}{3 + 3 + 3}$$

CV+0.036

4.6 Storage Data.

Samples were generated at 1.5 mg/m³ ethylene oxide at 85% relative humidity, 22° C and 633 mm. All samples were taken for 20 minutes at 0.05 Lpm. Six samples were analyzed as soon as possible and fifteen samples were stored at refrigerated temperature (5° C) and fifteen samples were stored at ambient temperature (23° C). These stored samples were analyzed over a period of nineteen days.

PERCENT RECOVERY

Day analyzed	Refrig- erated	Ambient
1	87.0	87.0
1	93.0	93.0
1	94.0	94.0
1	92.0	92.0
4	92.0	91.0
4	93.0	88.0
4	91.0	89.0
6	92.0	
6	92.0	
8		92.0
8		86.0
10	91.7	
10	95.5	
10	95.7	
11		90.0
11		82.0
13	78.0	
13	81.4	
13	82.4	
14		78.5
14	l	72.1
18	66.0	l

PERCENT RECOVERY—Continued

Day analyzed	Refrig- erated	Ambient
18	68.0	64.0 77.0

4.7 Breakthrough Data.

Breakthrough studies were done at 2 ppm $(3.6~\text{mg/m}^3)$ at approximately 85% relative humidity at 22° C (ambient temperature). Two charcoal tubes were used in series. The backup tube was changed every 10 minutes and analyzed for breakthrough. The flow rate was 0.050~Lpm.

Tube No.	Time (minutes)	Percent break- through
1	10 20	(1)
3	30	(1)
4	40	1.23
5	50	3.46
6	60	18.71
7	70	39.2
8	80	53.3
9	90	72.0
10	100	96.0
11	110	113.0
12	120	133.9

¹ None.

The 5% breakthrough volume was reached when 2.6 liters of test atmosphere were drawn through the charcoal tubes.

- 5. References.
- 5.1 "NIOSH Manual of Analytical Methods," 2nd ed. NIOSH: Cincinnati, 1977; Method S286.
- 5.2 "IARC Monographs on the Evaluation of Carcinogenic Risk of Chemicals to Man," International Agency for Research on Cancer: Lyon, 1976; Vol. II, p. 157.

 5.3 Sax., N.I. "Dangerous Properties of In-
- 5.3 Sax., N.I. "Dangerous Properties of Industrial Materials," 4th ed.; Van Nostrand Reinhold Company. New York, 1975; p. 741.
- 5.4 "The Condensed Chemical Dictionary", 9th ed.; Hawley, G.G., ed.; Van Nostrand Reinhold Company, New York, 1977; p. 361.

Summary of Other Sampling Procedures

OSHA believes that served other types of monitoring equipment and techniques exist for monitoring time-weighted averages. Considerable research and method development is currently being performed, which will lead to improvements and a wider variety of monitoring techniques. A combination of monitoring procedures can be used. There probably is no one best method for monitoring personal exposure to ethylene oxide in all cases. There are advantages, disadvantages, and limitations to each method. The method of choice will depend on the need and requirements. Some commonly used methods

include the use of charcoal tubes, passive dosimeters, Tedler gas sampling bags, detector tubes, photoionization detection units, infrared detection units and gas chromatographs. A number of these methods are described below.

A. CHARCOAL TUBE SAMPLING PROCEDURES

Qazi-Ketcham method (Ex. 11–133)—This method consists of collecting EtO on Columbia JXC activated carbon, desorbing the EtO with carbon disulfide and analyzing by gas chromatography with flame ionization detection. Union Carbide has recently updated and revalidated this monitoring procedures. This method is capable of determining both eight-hour time-weighted average exposures and short-term exposures. The method was validated to 0.5 ppm. Like other charcoal collecting procedures, the method requires considerable analytical expertise.

ASTM-proposed method— The Ethylene Oxide Industry Council (EOIC) has contracted with Clayton Environmental Consultants, Inc. to conduct a collaborative study for the proposed method. The ASTM-Proposed method is similar to the method published by Qazi and Ketcham is the November 1977 American Industrial Hygiene Association Journal, and to the method of Pilney and Coyne, presented at the 1979 American Industrial Hygiene Conference. After the air to be sampled is drawn through an activated charcoal tube, the ethylene oxide is desorbed from the tube using carbon disulfide and is quantitated by gas chromatography utilizing a flame ionization detector. The ASTM-proposed method specifies a large two-section charcoal tube, shipment in dry ice, storage at less

than -5° C, and analysis within three weeks to prevent migration and sample loss. Two types of charcoal tubes are being tested—Pittsburgh Coconut-Based (PCB) and Columbia JXC charcoal. This collaborative study will give an indication of the inter- and intralaboratory precision and accuracy of the ASTM-proposed method. Several laboratories have considerable expertise using the Qazi-Ketcham and Dow methods.

B. Passive Monitors—Ethylene oxide diffuses into the monitor and is collected in the sampling media. The DuPont Pro-Tek badge collects EtO in an absorbing solution, which is analyzed colorimetrically to determine the amount of EtO present. The 3M 350 badge collects the EtO on chemically treated charcoal. Other passive monitors are currently being developed and tested. Both 3M and DuPont have submitted data indicating their dosimeters meet the precision and accuracy requirements of the proposed ethylene oxide standard. Both presented laboratory validation data to 0.2 ppm (Exs. 11–65, 4–20, 108, 109, 130)

C. Tedlar Gas Sampling Bags-Samples are collected by drawing a known volume of air

into a Tedlar gas sampling bag. The ethylene oxide concentration is often determined onsite using a portable gas chromatograph or portable infrared spectometer.

D. Detector tubes—A known volume of air is drawn through a detector tube using a small hand pump. The concentration of EtO is related to the length of stain developed in the tube. Detector tubes are economical, easy to use, and give an immediate readout. Unfortunately, partly because they are nonspecific, their accuracy is often questionable. Since the sample is taken over a short period of time, they may be useful for determining the source of leaks.

E. Direct Reading Instruments—There are numerous types of direct reading instruments, each having its own strengths and weaknesses (Exs. 135B, 135C, 107, 11–78, 11–153). Many are relatively new, offering greater sensitivity and specificity. Popular ethylene oxide direct reading instruments include infrared detection units, photoionization detection units, and gas chromatographs.

Portable infrared analyzers provide an immediate, continuous indication of a concentration value; making them particularly useful for locating high concentration pockets, in leak detection and in ambient air monitoring. In infrared detection units, the amount of infrared light absorbed by the gas being analyzed at selected infrared wavelengths is related to the concentration of a particular component. Various models have either fixed or variable infrared filters, differing cell pathlengths, and microcomputer controls for greater sensitivity, automation, and interference elimination.

A fairly recent detection system is photoionization detection. The molecules are ionized by high energy ultraviolet light. The resulting current is measured. Since different substances have different ionization potentials, other organic compounds may be ionized. The lower the lamp energy, the better the selectivity. As a continuous monitor, photoionization detection can be useful for locating high concentration pockets, in leak detection, and continuous ambient air monitoring. Both portable and stationary gas chromatographs are available with various types of detectors, including photoionization detectors. A gas chromatograph with a photoionization detector retains the photionization sensitivity, but minimizes or eliminates interferences. For several GC/PID units, the sensitivity is in the 0.1-0.2 ppm EtO range. The GC/PID with microprocessors can sample up to 20 sample points sequentially, calculate and record data, and activate alarms or ventilation systems. Many are quite flexible and can be configured to meet the specific analysis needs for the workplace

DuPont presented their laboratory validation data of the accuracy of the Qazi-Ketcham charcoal tube, the PCB charcoal

tube, Miran 103 IR analyzer, 3M #3550 monitor and the Du Pont C-70 badge. Quoting Elbert V. Kring:

We also believe that OSHA's proposed accuracy in this standard is appropriate. At plus or minus 25 percent at one part per million, and plus or minus 35 percent below that. And, our data indicates there's only one monitoring method, right now, that we've tested thoroughly, that meets that accuracy requirements. That is the Du Pont Pro-Tek badge* * *. We also believe that this kind of data should be confirmed by another independent laboratory, using the same type dynamic chamber testing (Tr. 1470)

Additional data by an independent laboratory following their exact protocol was not submitted. However, information was submitted on comparisons and precision and accuracy of those monitoring procedures which indicate far better precision and accuracy of those monitoring procedures than that obtained by Du Pont (Ex. 4–20, 130, 11–68, 11–133, 130, 135A).

The accuracy of any method depends to a large degree upon the skills and experience of those who not only collect the samples but also those who analyze the samples. Even for methods that are collaboratively tested, some laboratories are closer to the true values than others. Some laboratories may meet the precision and accuracy requirements of the method; others may consistently far exceed them for the same method

[49 FR 25796, June 22, 1984, as amended at 50 FR 9801, Mar. 12, 1985; 50 FR 41494, Oct. 11, 1985; 51 FR 25053, July 10, 1986; 53 FR 11436, Apr. 6, 1988; 53 FR 27960, July 26, 1988; 54 FR 24334, June 7, 1989; 61 FR 5508, Feb. 13, 1996; 63 FR 1292, Jan. 8, 1998]

§1910.1048 Formaldehyde.

(a) Scope and application. This standard applies to all occupational exposures to formaldehyde, i.e. from formaldehyde gas, its solutions, and materials that release formaldehyde.

(b) *Definitions*. For purposes of this standard, the following definitions shall apply:

Action level means a concentration of 0.5 part formaldehyde per million parts of air (0.5 ppm) calculated as an eight (8)-hour time-weighted average (TWA) concentration.

Assistant Secretary means the Assistant Secretary of Labor for the Occupational Safety and Health Administration, U.S. Department of Labor, or designee.

Authorized person means any person required by work duties to be present

in regulated areas, or authorized to do so by the employer, by this section, or by the OSH Act of 1970.

Director means the Director of the National Institute for Occupational Safety and Health, U.S. Department of Health and Human Services, or designee.

Emergency is any occurrence, such as but not limited to equipment failure, rupture of containers, or failure of control equipment that results in an uncontrolled release of a significant amount of formaldehyde.

Employee exposure means the exposure to airborne formaldehyde which would occur without corrections for protection provided by any respirator that is in use.

Formaldehyde means the chemical substance, HCHO, Chemical Abstracts Service Registry No. 50–00–0.

- (c) Permissible Exposure Limit (PEL)—(1) TWA: The employer shall assure that no employee is exposed to an airborne concentration of formaldehyde which exceeds 0.75 parts formaldehyde per million parts of air (0.75 ppm) as an 8-hour TWA.
- (2) Short Term Exposure Limit (STEL): The employer shall assure that no employee is exposed to an airborne concentration of formaldehyde which exceeds two parts formaldehyde per million parts of air (2 ppm) as a 15-minute STEL
- (d) Exposure monitoring—(1) General. (i) Each employer who has a workplace covered by this standard shall monitor employees to determine their exposure to formaldehyde.
- (ii) Exception. Where the employer documents, using objective data, that the presence of formaldehyde or formaldehyde-releasing products in the workplace cannot result in airborne concentrations of formaldehyde that would cause any employee to be exposed at or above the action level or the STEL under foreseeable conditions of use, the employer will not be required to measure employee exposure to formaldehyde.
- (iii) When an employee's exposure is determined from representative sampling, the measurements used shall be representative of the employee's full shift or short-term exposure to formaldehyde, as appropriate.

- (iv) Representative samples for each job classification in each work area shall be taken for each shift unless the employer can document with objective data that exposure levels for a given job classification are equivalent for different work shifts.
- (2) *Initial monitoring.* The employer shall identify all employees who may be exposed at or above the action level or at or above the STEL and accurately determine the exposure of each employee so identified.
- (i) Unless the employer chooses to measure the exposure of each employee potentially exposed to formaldehyde, the employer shall develop a representative sampling strategy and measure sufficient exposures within each job classification for each workshift to correctly characterize and not underestimate the exposure of any employee within each exposure group.
- (ii) The initial monitoring process shall be repeated each time there is a change in production, equipment, process, personnel, or control measures which may result in new or additional exposure to formaldehyde.
- (iii) If the employer receives reports of signs or symptoms of respiratory or dermal conditions associated with formaldehyde exposure, the employer shall promptly monitor the affected employee's exposure.
- (3) Periodic monitoring. (i) The employer shall periodically measure and accurately determine exposure to formaldehyde for employees shown by the initial monitoring to be exposed at or above the action level or at or above the STEL.
- (ii) If the last monitoring results reveal employee exposure at or above the action level, the employer shall repeat monitoring of the employees at least every 6 months.
- (iii) If the last monitoring results reveal employee exposure at or above the STEL, the employer shall repeat monitoring of the employees at least once a year under worst conditions.
- (4) Termination of monitoring. The employer may discontinue periodic monitoring for employees if results from two consecutive sampling periods taken at least 7 days apart show that employee exposure is below the action level and the STEL. The results must

- be statistically representative and consistent with the employer's knowledge of the job and work operation.
- (5) Accuracy of monitoring. Monitoring shall be accurate, at the 95 percent confidence level, to within plus or minus 25 percent for airborne concentrations of formaldehyde at the TWA and the STEL and to within plus or minus 35 percent for airborne concentrations of formaldehyde at the action level.
- (6) Employee notification of monitoring results. Within 15 days of receiving the results of exposure monitoring conducted under this standard, the employer shall notify the affected employees of these results. Notification shall be in writing, either by distributing copies of the results to the employees or by posting the results. If the employee exposure is over either PEL, the employer shall develop and implement a written plan to reduce employee exposure to or below both PELs, and give written notice to employees. The written notice shall contain a description of the corrective action being taken by the employer to decrease exposure.
- (7) Observation of monitoring. (i) The employer shall provide affected employees or their designated representatives an opportunity to observe any monitoring of employee exposure to formaldehyde required by this standard.
- (ii) When observation of the monitoring of employee exposure to formaldehyde requires entry into an area where the use of protective clothing or equipment is required, the employer shall provide the clothing and equipment to the observer, require the observer to use such clothing and equipment, and assure that the observer complies with all other applicable safety and health procedures.
- (e) Regulated areas. (1) The employer shall establish regulated areas where the concentration of airborne formaldehyde exceeds either the TWA or the STEL and post all entrances and accessways with signs bearing the following information:

DANGER

FORMALDEHYDE

IRRITANT AND POTENTIAL CANCER **HAZARD**

AUTHORIZED PERSONNEL ONLY

- (2) The employer shall limit access to regulated areas to authorized persons who have been trained to recognize the hazards of formaldehyde.
- (3) An employer at a multiemployer worksite who establishes a regulated area shall communicate the access restrictions and locations of these areas to other employers with work operations at that worksite.
- (f) Methods of compliance—(1) Engineering controls and work practices. The employer shall institute engineering and work practice controls to reduce and maintain employee exposures to formaldehyde at or below the TWA and the STEL.
- (2) Exception. Whenever the employer has established that feasible engineering and work practice controls cannot reduce employee exposure to or below either of the PELs, the employer shall apply these controls to reduce employee exposures to the extent feasible and shall supplement them with respirators which satisfy this standard.
- (g) Respiratory protection—(1) General. For employees who use respirators required by this section, the employer must provide respirators that comply with the requirements of this paragraph. Respirators must be used during:

- (i) Periods necessary to install or implement feasible engineering and workpractice controls.
- (ii) Work operations, such as maintenance and repair activities or vessel cleaning, for which the employer establishes that engineering and work-practice controls are not feasible.
- (iii) Work operations for which feasible engineering and work-practice controls are not yet sufficient to reduce employee exposure to or below the PELs.
 - (iv) Emergencies.
- (2) Respirator program. (i) The employer must implement a respiratory protection program in accordance with 29 CFR 1910.134 (b) through (d) (except (d)(1)(iii), (d)(3)(iii)(B)(1), and (2)), and(f) through (m).
- (ii) If air-purifying chemical-cartridge respirators are used, the employer must:
- (A) Replace the cartridge after three (3) hours of use or at the end of the workshift, whichever occurs first, unless the cartridge contains a NIOSH-approved end-of-service-life indicator (ESLI) to show when breakthrough oc-
- (B) Unless the canister contains a NIOSH-approved ESLI to show when breakthrough occurs, replace canisters used in atmospheres up to 7.5 ppm (10xPEL) every four (4) hours and industrial-sized canisters used in atmospheres up to 75 ppm (100xPEL) every two (2) hours, or at the end of the workshift, whichever occurs first.
- (3) Respirator selection. (i) The employer must select appropriate respirators from Table 1 in this section.

TABLE 1—MINIMUM REQUIREMENTS FOR RESPIRATORY PROTECTION AGAINST FORMALDEHYDE

Condition of use or formaldehyde con- centration (ppm)	Minimum respirator required ¹
Up to 7.5 ppm. (10 x PEL)	Full facepiece with cartridges or canisters specifically approved for protection against formaldehyde. ²
Up to 75 ppm. (100 x PEL)	Full-face mask with chin style or chest or back mounted type, with industrial size canister specifically approved for protection against formaldehyde. Type C supplied air respirator, demand type, or continuous flow type, with full facepiece, hood, or helmet.
Above 75 ppm or unknown. (emergencies). (100 x PEL).	Self-contained breathing apparatus (SCBA) with positive pressure full facepiece. Combination supplied-air, full facepiece positive pressure respirator with auxiliary self-contained air supply.
Firefighting	SCBA with positive pressure in full face-piece.
Escape	SCBA in demand or pressure demand mode. Full-face mask with chin style or front or back mounted type industrial size canister specifically approved for protection against formaldehyde.

¹ Respirators specified for use at higher concentrations may be used at lower concentrations.
2 A half-mask respirator with cartridges specifically approved for protection against formaldehyde can be substituted for the full facepiece respirator providing that effective gas-proof goggles are provided and used in combination with the half-mask

- (ii) The employer must provide a powered air-purifying respirator adequate to protect against formaldehyde exposure to any employee who has difficulty using a negative-pressure respirator.
- (h) Protective equipment and clothing. Employers shall comply with the provisions of 29 CFR 1910.132 and 29 CFR 1910.133. When protective equipment or clothing is provided under these provisions, the employer shall provide these protective devices at no cost to the employee and assure that the employee wears them.
- (1) Selection. The employer shall select protective clothing and equipment based upon the form of formaldehyde to be encountered, the conditions of use, and the hazard to be prevented.
- (i) All contact of the eyes and skin with liquids containing 1 percent or more formaldehyde shall be prevented by the use of chemical protective clothing made of material impervious to formaldehyde and the use of other personal protective equipment, such as goggles and face shields, as appropriate to the operation.
- (ii) Contact with irritating or sensitizing materials shall be prevented to the extent necessary to eliminate the hazard.
- (iii) Where a face shield is worn, chemical safety goggles are also required if there is a danger of formaldehyde reaching the area of the eye.
- (iv) Full body protection shall be worn for entry into areas where concentrations exceed 100 ppm and for emergency reentry into areas of unknown concentration.
- (2) Maintenance of protective equipment and clothing. (i) The employer shall assure that protective equipment and clothing that has become contaminated with formaldehyde is cleaned or laundered before its reuse.
- (ii) When ventilating formaldehydecontaminated clothing and equipment, the employer shall establish a storage area so that employee exposure is minimized. Containers for contaminated clothing and equipment and stor-

age areas shall have labels and signs containing the following information:

DANGER

FORMALDEHYDE-CONTAMINATED [CLOTHING] EQUIPMENT

AVOID INHALATION AND SKIN CONTACT

- (iii) The employer shall assure that only persons trained to recognize the hazards of formaldehyde remove the contaminated material from the storage area for purposes of cleaning, laundering, or disposal.
- (iv) The employer shall assure that no employee takes home equipment or clothing that is contaminated with formaldehyde.
- (v) The employer shall repair or replace all required protective clothing and equipment for each affected employee as necessary to assure its effectiveness.
- (vi) The employer shall inform any person who launders, cleans, or repairs such clothing or equipment of formaldehyde's potentially harmful effects and of procedures to safely handle the clothing and equipment.
- (i) Hygiene protection. (1) The employer shall provide change rooms, as described in 29 CFR 1910.141 for employees who are required to change from work clothing into protective clothing to prevent skin contact with formaldehyde.
- (2) If employees' skin may become spashed with solutions containing 1 percent or greater formaldehyde, for example, because of equipment failure or improper work practices, the employer shall provide conveniently located quick drench showers and assure that affected employees use these facilities immediately.
- (3) If there is any possibility that an employee's eyes may be splashed with solutions containing 0.1 percent or greater formaldehyde, the employer shall provide acceptable eyewash facilities within the immediate work area for emergency use.
- (j) Housekeeping. For operations involving formaldehyde liquids or gas,

the employer shall conduct a program to detect leaks and spills, including regular visual inspections.

- (1) Preventative maintenance of equipment, including surveys for leaks, shall be undertaken at regular intervals.
- (2) In work areas where spillage may occur, the employer shall make provisions to contain the spill, to decontaminate the work area, and to dispose of the waste.
- (3) The employer shall assure that all leaks are repaired and spills are cleaned promptly by employees wearing suitable protective equipment and trained in proper methods for cleanup and decontamination.
- (4) Formaldehyde-contaminated waste and debris resulting from leaks or spills shall be placed for disposal in sealed containers bearing a label warning of formaldehyde's presence and of the hazards associated with formaldehyde.
- (k) *Emergencies*. For each workplace where there is the possibility of an emergency involving formaldehyde, the employer shall assure appropriate procedures are adopted to minimize injury and loss of life. Appropriate procedures shall be implemented in the event of an emergency.
- (l) Medical surveillance—(1) Employees covered. (i) The employer shall institute medical surveillance programs for all employees exposed to formaldehyde at concentrations at or exceeding the action level or exceeding the STEL.
- (ii) The employer shall make medical surveillance available for employees who develop signs and symptoms of overexposure to formaldehyde and for all employees exposed to formaldehyde in emergencies. When determining whether an employee may be experiencing signs and symptoms of possible overexposure to formaldehyde, the employer may rely on the evidence that signs and symptoms associated with formaldehyde exposure will occur only in exceptional circumstances when airborne exposure is less than 0.1 ppm and when formaldehyde is present in material in concentrations less than 0.1 percent.
- (2) Examination by a physician. All medical procedures, including administration of medical disease question-

- naires, shall be performed by or under the supervision of a licensed physician and shall be provided without cost to the employee, without loss of pay, and at a reasonable time and place.
- (3) Medical disease questionnaire. The employer shall make the following medical surveillance available to employees prior to assignment to a job where formaldehyde exposure is at or above the action level or above the STEL and annually thereafter. The employer shall also make the following medical surveillance available promptly upon determining that an employee is experiencing signs and symptoms indicative of possible overexposure to formaldehyde.
- (i) Administration of a medical disease questionnaire, such as in appendix D, which is designed to elicit information on work history, smoking history, any evidence of eye, nose, or throat irritation; chronic airway problems or hyperreactive airway disease: allergic skin conditions or dermatitis; and upper or lower respiratory problems.
- (ii) A determination by the physician, based on evaluation of the medical disease questionnaire, of whether a medical examination is necessary for employees not required to wear respirators to reduce exposure to formaldehyde.
- (4) Medical examinations. Medical examinations shall be given to any employee who the physician feels, based on information in the medical disease questionnaire, may be at increased risk from exposure to formaldehyde and at the time of initial assignment and at least annually thereafter to all employees required to wear a respirator to reduce exposure to formaldehyde. The medical examination shall include:
- (i) A physical examination with emphasis on evidence of irritation or sensitization of the skin and respiratory system, shortness of breath, or irritation of the eyes.
- (ii) Laboratory examinations for respirator wearers consisting of baseline and annual pulmonary function tests. As a minimum, these tests shall consist of forced vital capacity (FVC), forced expiratory volume in one second (FEV₁), and forced expiratory flow (FEF).

- (iii) Any other test which the examining physician deems necessary to complete the written opinion.
- (iv) Counseling of employees having medical conditions that would be directly or indirectly aggravated by exposure to formaldehyde on the increased risk of impairment of their health.
- (5) Examinations for employees exposed in an emergency. The employer shall make medical examinations available as soon as possible to all employees who have been exposed to formaldehyde in an emergency.
- (i) The examination shall include a medical and work history with emphasis on any evidence of upper or lower respiratory problems, allergic conditions, skin reaction or hypersensitivity, and any evidence of eye, nose, or throat irritation.
- (ii) Other examinations shall consist of those elements considered appropriate by the examining physician.
- (6) Information provided to the physician. The employer shall provide the following information to the examining physician:
- (i) A copy of this standard and appendix A, C, D, and E;
- (ii) A description of the affected employee's job duties as they relate to the employee's exposure to formaldehyde;
- (iii) The representative exposure level for the employee's job assignment;
- (iv) Information concerning any personal protective equipment and respiratory protection used or to be used by the employee; and
- (v) Information from previous medical examinations of the affected employee within the control of the employer.
- (vi) In the event of a nonroutine examination because of an emergency, the employer shall provide to the physician as soon as possible: A description of how the emergency occurred and the exposure the victim may have received.
- (7) Physician's written opinion. (i) For each examination required under this standard, the employer shall obtain a written opinion from the examining physician. This written opinion shall contain the results of the medical examination except that it shall not re-

- veal specific findings or diagnoses unrelated to occupational exposure to formaldehyde. The written opinion shall include:
- (A) The physician's opinion as to whether the employee has any medical condition that would place the employee at an increased risk of material impairment of health from exposure to formaldehyde;
- (B) Any recommended limitations on the employee's exposure or changes in the use of personal protective equipment, including respirators;
- (C) A statement that the employee has been informed by the physician of any medical conditions which would be aggravated by exposure to formaldehyde, whether these conditions may have resulted from past formaldehyde exposure or from exposure in an emergency, and whether there is a need for further examination or treatment.
- (ii) The employer shall provide for retention of the results of the medical examination and tests conducted by the physician.
- (iii) The employer shall provide a copy of the physician's written opinion to the affected employee within 15 days of its receipt.
- (8) Medical removal. (i) The provisions of paragraph (1)(8) apply when an employee reports significant irritation of the mucosa of the eyes or the upper airways, respiratory sensitization, dermal irritation, or dermal sensitization attributed to workplace formaldehyde exposure. Medical removal provisions do not apply in the case of dermal irritation or dermal sensitization when the product suspected of causing the dermal condition contains less than 0.05% formaldehyde.
- (ii) An employee's report of signs or symptoms of possible overexposure to formaldehyde shall be evaluated by a physician selected by the employer pursuant to paragraph (l)(3). If the physician determines that a medical examination is not necessary under paragraph (l)(3)(ii), there shall be a two-week evaluation and remediation period to permit the employer to ascertain whether the signs or symptoms subside untreated or with the use of creams, gloves, first aid treatment or personal protective equipment. Industrial hygiene measures that limit the

employee's exposure to formaldehyde may also be implemented during this period. The employee shall be referred immediately to a physician prior to expiration of the two-week period if the signs or symptoms worsen. Earnings, seniority and benefits may not be altered during the two-week period by virtue of the report.

(iii) If the signs or symptoms have not subsided or been remedied by the end of the two-week period, or earlier if signs or symptoms warrant, the employee shall be examined by a physician selected by the employer. The physician shall presume, absent contrary evidence, that observed dermal irritation or dermal sensitization are not attributable to formaldehyde when products to which the affected employee is exposed contain less than 0.1% formaldehyde.

(iv) Medical examinations shall be conducted in compliance with the requirements of paragraph (l)(5) (i) and (ii). Additional guidelines for conducting medical exams are contained in appendix C.

(v) If the physician finds that significant irritation of the mucosa of the eyes or of the upper airways, respiratory sensitization, dermal irritation, or dermal sensitization result from workplace formaldehyde exposure and recommends restrictions or removal, the employer shall promptly comply with the restrictions or recommendation of removal. In the event of a recommendation of removal, the employer shall remove the effected employee from the current formaldehyde exposure and if possible, transfer the employee to work having no or significantly less exposure to formaldehyde.

(vi) When an employee is removed pursuant to paragraph (l)(8)(v), the employer shall transfer the employee to comparable work for which the employee is qualified or can be trained in a short period (up to 6 months), where the formaldehyde exposures are as low as possible, but not higher than the action level. The employeer shall maintain the employee's current earnings, seniority, and other benefits. If there is no such work available, the employer shall maintain the employee's current earnings, seniority and other benefits until such work becomes available,

until the employee is determined to be unable to return to workplace formaldehyde exposure, until the employee is determined to be able to return to the original job status, or for six months, whichever comes first.

(vii) The employer shall arrange for a follow-up medical examination to take place within six months after the employee is removed pursuant to this paragraph. This examination shall determine if the employee can return to the original job status, or if the removal is to be permanent. The physician shall make a decision within six months of the date the employee was removed as to whether the employee can be returned to the original job status, or if the removal is to be permanent.

(viii) An employer's obligation to provide earnings, seniority and other benefits to a removed employee may be reduced to the extent that the employee receives compensation for earnings lost during the period of removal either from a publicly or employer-funded compensation program or from employment with another employer made possible by virtue of the employee's removal.

(ix) In making determinations of the formaldehyde content of materials under this paragraph the employer may rely on objective data.

(9) Multiple physician review. (i) After the employer selects the initial physician who conducts any medical examination or consultation to determine whether medical removal or restriction is appropriate, the employee may designate a second physician to review any findings, determinations or recommendations of the initial physician and to conduct such examinations, consultations, and laboratory tests as the second physician deems necessary and appropriate to evaluate the effects of formaldehyde exposure and to facilitate this review.

(ii) The employer shall promptly notify an employee of the right to seek a second medical opinion after each occasion that an initial physician conducts a medical examination or consultation for the purpose of medical removal or restriction.

(iii) The employer may condition its participation in, and payment for, the multiple physician review mechanism upon the employee doing the following within fifteen (15) days after receipt of the notification of the right to seek a second medical opinion, or receipt of the initial physician's written opinion, whichever is later:

(A) The employee informs the employer of the intention to seek a second medical opinion, and

(B) The employee initiates steps to make an appointment with a second

physician.

- (iv) If the findings, determinations or recommendations of the second physician differ from those of the initial physician, then the employer and the employee shall assure that efforts are made for the two physicians to resolve the disagreement. If the two physicians are unable to quickly resolve their disagreement, then the employer and the employee through their respective physicians shall designate a third physician who shall be a specialist in the field at issue:
- $\left(A\right)$ To review the findings, determinations or recommendations of the prior physicians; and
- (B) To conduct such examinations, consultations, laboratory tests and discussions with the prior physicians as the third physician deems necessary to resolve the disagreement of the prior physicians.

(v) In the alternative, the employer and the employee or authorized employee representative may jointly des-

ignate such third physician.

(vi) The employer shall act consistent with the findings, determinations and recommendations of the third physician, unless the employer and the employee reach an agreement which is otherwise consistent with the recommendations of at least one of the three physicians.

(m) Hazard communication—(1) General. Communication of the hazards associated with formaldehyde in the workplace shall be governed by the requirements of paragraph (m). The definitions of 29 CFR 1910.1200(c) shall

apply under this paragraph.

(i) The following shall be subject to the hazard communication requirements of this paragraph: Formaldehyde gas, all mixtures or solutions composed of greater than 0.1 percent formaldehyde, and materials capable of releasing formaldehyde into the air, under reasonably foreseeable conditions of use, at concentrations reaching or exceeding 0.1 ppm.

- (ii) As a minimum, specific health hazards that the employer shall address are: Cancer, irritation and sensitization of the skin and respiratory system, eye and throat irritation, and acute toxicity.
- (2) Manufacturers and importers who produce or import formaldehyde or formaldehyde-containing products shall provide downstream employers using or handling these products with an objective determination through the required labels and MSDSs if these items may constitute a health hazard within the meaning of 29 CFR 1910.1200(d) under normal conditions of
- (3) Labels. (i) The employer shall assure that hazard warning labels complying with the requirements of 29 CFR 1910.1200(f) are affixed to all containers of materials listed in paragraph (m)(1)(i), except to the extent that 29 CFR 1910.1200(f) is inconsistent with this paragraph.
- (ii) Information on labels. As a minimum, for all materials listed in paragraph (m)(1)(i) capable of releasing formaldehyde at levels of 0.1 ppm to 0.5 ppm, labels shall identify that the product contains formaldehyde; list the name and address of the responsible party; and state that physical and health hazard information is readily available from the employer and from material safety data sheets.
- (iii) For materials listed in paragraph (m)(1)(i) capable of releasing formaldehyde at levels above 0.5 ppm, labels shall appropriately address all hazards as defined in 29 CFR 1910.1200(d) and 29 CFR 1910.1200 appendices A and B, including respiratory sensitization, and shall contain the words "Potential Cancer Hazard."
- (iv) In making the determinations of anticipated levels of formaldehyde release, the employer may rely on objective data indicating the extent of potential formaldehyde release under reasonably foreseeable conditions of use.
- (v) Substitute warning labels. The employer may use warning labels required

by other statutes, regulations, or ordinances which impart the same information as the warning statements required by this paragraph.

- (4) Material safety data sheets. (i) Any employer who uses formaldehyde-containing materials listed in paragraph (m)(1)(i) shall comply with the requirements of 29 CFR 1910.1200(g) with regard to the development and updating of material safety data sheets.
- (ii) Manufacturers, importers, and distributors of formaldehyde-containing materials listed in paragraph (m)(1)(i) shall assure that material safety data sheets and updated information are provided to all employers purchasing such materials at the time of the initial shipment and at the time of the first shipment after a material safety data sheet is updated.
- (5) Written hazard communication program. The employer shall develop, implement, and maintain at the workplace, a written hazard communication program for formaldehyde exposures in the workplace, which at a minimum describes how the requirements specified in this paragraph for labels and other forms of warning and material safety data sheets, and paragraph (n) for employee information and training, will be met. Employers in multi-employer workplaces shall comply with the requirements of 29 **CFR** 1910.1200(e)(2).
- (n) Employee information and training—(1) Participation. The employer shall assure that all employees who are assigned to workplaces where there is exposure to formaldehyde participate in a training program, except that where the employer can show, using objective data, that employees are not exposed to formaldehyde at or above 0.1 ppm, the employer is not required to provide training.
- (2) Frequency. Employers shall provide such information and training to employees at the time of initial assignment, and whenever a new exposure to formaldehyde is introduced into the work area. The training shall be repeated at least annually.
- (3) Training program. The training program shall be conducted in a manner which the employee is able to understand and shall include:

- (i) A discussion of the contents of this regulation and the contents of the Material Safety Data Sheet.
- (ii) The purpose for and a description of the medical surveillance program required by this standard, including:
- (A) A description of the potential health hazards associated with exposure to formaldehyde and a description of the signs and symptoms of exposure to formaldehyde.
- (B) Instructions to immediately report to the employer the development of any adverse signs or symptoms that the employee suspects is attributable to formaldehyde exposure.
- (iii) Description of operations in the work area where formaldehyde is present and an explanation of the safe work practices appropriate for limiting exposure to formaldehyde in each job;
- (iv) The purpose for, proper use of, and limitations of personal protective clothing and equipment;
- (v) Instructions for the handling of spills, emergencies, and clean-up procedures:
- (vi) An explanation of the importance of engineering and work practice controls for employee protection and any necessary instruction in the use of these controls; and
- (vii) A review of emergency procedures including the specific duties or assignments of each employee in the event of an emergency.
- (4) Access to training materials. (i) The employer shall inform all affected employees of the location of written training materials and shall make these materials readily available, without cost, to the affected employees.
- (ii) The employer shall provide, upon request, all training materials relating to the employee training program to the Assistant Secretary and the Director
- (o) Recordkeeping—(1) Exposure measurements. The employer shall establish and maintain an accurate record of all measurements taken to monitor employee exposure to formaldehyde. This record shall include:
 - (i) The date of measurement;
 - (ii) The operation being monitored;
- (iii) The methods of sampling and analysis and evidence of their accuracy and precision;

- (iv) The number, durations, time, and results of samples taken;
- (v) The types of protective devices worn; and
- (vi) The names, job classifications, social security numbers, and exposure estimates of the employees whose exposures are represented by the actual monitoring results.
- (2) Exposure determinations. Where the employer has determined that no monitoring is required under this standard, the employer shall maintain a record of the objective data relied upon to support the determination that no employee is exposed to formaldehyde at or above the action level.
- (3) Medical surveillance. The employer shall establish and maintain an accurate record for each employee subject to medical surveillance under this standard. This record shall include:
- (i) The name and social security number of the employee;
 - (ii) The physician's written opinion;
- (iii) A list of any employee health complaints that may be related to exposure to formaldehyde; and
- (iv) A copy of the medical examination results, including medical disease questionnaires and results of any medical tests required by the standard or mandated by the examining physician.
- (4) Respirator fit testing. (i) The employer shall establish and maintain accurate records for employees subject to negative pressure respirator fit testing required by this standard.
 - (ii) This record shall include:
- (A) A copy of the protocol selected for respirator fit testing.
- (B) A copy of the results of any fit testing performed.
- (C) The size and manufacturer of the types of respirators available for selection.
- (D) The date of the most recent fit testing, the name and social security number of each tested employee, and the respirator type and facepiece selected.
- (5) Record retention. The employer shall retain records required by this standard for at least the following periods:
- (i) Exposure records and determinations shall be kept for at least 30 years.

- (ii) Medical records shall be kept for the duration of employment plus 30 years.
- (iii) Respirator fit testing records shall be kept until replaced by a more recent record.
- (6) Availability of records. (i) Upon request, the employer shall make all records maintained as a requirement of this standard available for examination and copying to the Assistant Secretary and the Director.
- (ii) The employer shall make employee exposure records, including estimates made from representative monitoring and available upon request for examination, and copying to the subject employee, or former employee, and employee representatives in accordance with 29 CFR 1910.20 (a)–(e) and (g)–(i).
- (iii) Employee medical records required by this standard shall be provided upon request for examination and coying, to the subject employee or former employee or to anyone having the specific written consent of the subject employee or former employee in accordance with 29 CFR 1910.20 (a)-(e) and (g)-(i).
- (p) Dates—(1) Effective dates—(i) General. This section shall become effective February 2, 1988, except as noted below.
- (ii) Laboratories. This standard shall become effective for anatomy, histology, and pathology laboratories February 2, 1988, except as noted in the start-up date section. For all other laboratories, paragraphs (a) and (c) of this standard shall become effective February 2, 1988, and paragraphs (b) and (d)-(o) of this standard shall become effective on September 1, 1988 except as noted in the start-up date section.
- (2) Start-up dates—(i) Exposure determinations. Initial monitoring or objective determinations that no monitoring is required by the standard shall be completed by 6 months after the effective date of the standard.
- (ii) Medical surveillance. The initial medical surveillance of all eligible employees shall be completed by 6 months after the effective date of the standard.
- (iii) *Emergencies*. The emergency procedures required by this standard shall be implemented by 6 months after the effective date of the standard.

- (iv) Respiratory protection. Respiratory protection as required in this standard shall be provided as soon as possible and no later than 9 months after the effective date of the standard.
- (v) Engineering and work practice controls. Engineering and work practice controls required by this standard shall be implemented as soon as possible, but no later than one year after the effective date of the standard.
- (vi) *Employee training*. Written materials for employee training shall be updated as soon as possible, but no later than 2 months after the effective date of the standard.
- (3) Start-up dates of amended paragraphs—(i) Respiratory protection. Respiratory protection required to meet the amended PEL of 0.75 ppm TWA shall be provided as soon as possible but no later than September 24, 1992.
- (ii) Engineering and work practice controls. Engineering and work practice controls required to meet the amended PEL of 0.75 ppm TWA shall be implemented as soon as possible, but no later than June 26, 1993.
- (iii) Medical removal protection. The medical removal protection provisions including the multiple physician review mechanism shall be implemented no later than December 28, 1992.
- (iv) Hazard communication. The labeling provisions contained in amended paragraph (m) of this standard shall be implemented no later than December 28, 1992. Labeling of containers of formaldehyde products shall continue to comply with the provisions of 29 CFR 1910.1200 (e)–(j) until that time.
- (v) *Training*. The periodic training mandated for all employees exposed to formaldehyde between 0.1 ppm and 0.5 ppm shall begin no later than August 25, 1992.

APPENDIX A TO §1910.1048—SUBSTANCE TECHNICAL GUIDELINES FOR FORMALIN

The following Substance Technical Guideline for Formalin provides information on uninhibited formalin solution (37% formaldehyde, no methanol stabilizer). It is designed to inform employees at the production level of their rights and duties under the formaldehyde standard whether their job title defines them as workers or supervisors. Much of the information provided is general; however, some information is specific for formalin. When employee exposure to formalde-

hyde is from resins capable of releasing formaldehyde, the resin itself and other impurities or decomposition products may also be toxic, and employers should include this information as well when informing employees of the hazards associated with the materials they handle. The precise hazards associated with exposure to formaldehyde depend both on the form (solid, liquid, or gas) of the material and the concentration of formaldehyde present. For example, 37-50 percent solutions of formaldehyde present a much greater hazard to the skin and eyes from spills or splashes than solutions containing less than 1 percent formaldehyde. Individual Substance Technical Guidelines used by the employer for training employees should be modified to properly give information on the material actually being used.

Substance Identification

Chemical Name: Formaldehyde Chemical Family: Aldehyde Chemical Formula: HCHO Molecular Weight: 30.03

Chemical Abstracts Service Number (CAS Number): 50-00-0

Synonyms: Formalin; Formic Aldehyde; Paraform; Formol; Formalin (Methanolfree); Fyde; Formalith; Methanal; Methyl Aldehyde; Methylene Glycol; Methylene Oxide; Tetraoxymethalene; Oxomethane; Oxymethylene

Components and Contaminants

Percent: 37.0 Formaldehyde

Percent: 63.0 Water

(Note— Inhibited solutions contain methanol.)

 $\begin{array}{lll} \textit{Other Contaminants:} & \text{Formic acid (alcohol} \\ & \text{free)} \end{array}$

Exposure Limits:

OSHA TWA—0.75 ppm OSHA STEL—2 ppm

Physical Data

Description: Colorless liquid, pungent odor Boiling point: 214 °F (101 °C) Specific Gravity: 1.08 (H $_2$ O=1 @ 20 °C)

pH: 2.8-4.0

. Solubility in Water: Miscible

Solvent Solubility: Soluble in alcohol and acetone

Vapor Density: 1.04 (Air=1 @ 20 °C) Odor Threshold: 0.8–1 ppm

Fire and Explosion Hazard

Moderate fire and explosion hazard when exposed to heat or flame.

The flash point of 37% formaldehyde solutions is above normal room temperature, but the explosion range is very wide, from 7 to 73% by volume in air.

Reaction of formaldehyde with nitrogen dioxide, nitromethane, perchloric acid and aniline, or peroxyformic acid yields explosive compounds.

Flash Point: 185 °F (85 °C) closed cup Lower Explosion Limit: 7% Upper Explosion Limit: 73% Autoignition Temperature: 806 °F (430 °C) Flammability Class (OSHA): 111 A

Extinguishing Media: Use dry chemical, "alcohol foam", carbon dioxide, or water in flooding amounts as fog. Solid streams may not be effective. Cool fire-exposed containers with water from side until well after fire is out.

Use of water spray to flush spills can also dilute the spill to produce nonflammable mixtures. Water runoff, however, should be contained for treatment.

National Fire Protection Association Section 325M Designation:

Health: 2—Materials hazardous to health, but areas may be entered with full-faced mask self-contained breathing apparatus which provides eye protection.

Flammability: 2—Materials which must be moderately heated before ignition will occur. Water spray may be used to extinguish the fire because the material can be cooled below its flash point.

Reactivity: D—Materials which (in themselves) are normally stable even under fire exposure conditions and which are not reactive with water. Normal fire fighting procedures may be used.

Reactivity

 ${\it Stability:} Formal dehyde solutions may self-polymerize to form paraformal dehyde which precipitates.$

Incompatibility (Materials to Avoid): Strong oxidizing agents, caustics, strong alkalies, isocyanates, anhydrides, oxides, and inorganic acids. Formaldehyde reacts with hydrochloric acid to form the potent carcinogen, bis-chloromethyl ether. Formaldehyde reacts with nitrogen dioxide, nitromethane, perchloric acid and aniline, or peroxyformic acid to yield explosive compounds. A violent reaction occurs when formaldehyde is mixed with strong oxidizers.

Hazardous Combustion or Decomposition Products: Oxygen from the air can oxidize formaldehyde to formic acid, especially when heated. Formic acid is corrosive.

Health Hazard Data

Acute Effects of Exposure

Ingestion (Swallowing): Liquids containing 10 to 40% formaldehyde cause severe irritation and inflammation of the mouth, throat, and stomach. Severe stomach pains will follow ingestion with possible loss of consciousness and death. Ingestion of dilute formalde-

hyde solutions (0.03-0.04%) may cause discomfort in the stomach and pharynx.

Inhalation (Breathing): Formaldehyde is highly irritating to the upper respiratory tract and eyes. Concentrations of 0.5 to 2.0 ppm may irritate the eyes, nose, and throat of some individuals. Concentrations of 3 to 5 ppm also cause tearing of the eyes and are intolerable to some persons. Concentrations of 10 to 20 ppm cause difficulty in breathing, burning of the nose and throat, cough, and heavy tearing of the eyes, and 25 to 30 ppm causes severe respiratory tract injury leading to pulmonary edema and pneumonitis. A concentration of 100 ppm is immediately dangerous to life and health. Deaths from accidental exposure to high concentrations of formaldehyde have been reported.

Skin (Dermal): Formalin is a severe skin irritant and a sensitizer. Contact with formalin causes white discoloration, smarting, drying, cracking, and scaling. Prolonged and repeated contact can cause numbness and a hardening or tanning of the skin. Previously exposed persons may react to future exposure with an allergic eczematous dermatitis or hives.

Eye Contact: Formaldehyde solutions splashed in the eye can cause injuries ranging from transient discomfort to severe, permanent corneal clouding and loss of vision. The severity of the effect depends on the concentration of formaldehyde in the solution and whether or not the eyes are flushed with water immediately after the accident.

NOTE.— The perception of formaldehyde by odor and eye irritation becomes less sensitive with time as one adapts to formaldehyde. This can lead to overexposure if a worker is relying on formaldehyde's warning properties to alert him or her to the potential for exposure.

Acute Animal Toxicity:
Oral, rats: LD50=800 mg/kg
Oral, mouse: LD50=42 mg/kg
Inhalation, rats: LCLo=250 mg/kg
Inhalation, mouse: LCLo=900 mg/kg
Inhalation, rats: LC50=590 mg/kg

Chronic Effects of Exposure

Carcinogenicity: Formaldehyde has the potential to cause cancer in humans. Repeated and prolonged exposure increases the risk. Various animal experiments have conclusively shown formaldehyde to be a carcinogen in rats. In humans, formaldehyde exposure has been associated with cancers of the lung, nasopharynx and oropharynx, and nasal passages.

Mutagenicity: Formaldehyde is genotoxic in several *in vitro* test systems showing properties of both an initiator and a promoter.

Toxicity: Prolonged or repeated exposure to formaldehyde may result in respiratory impairment. Rats exposed to formaldehyde at 2 ppm developed benign nasal tumors and

changes of the cell structure in the nose as well as inflamed mucous membranes of the nose. Structural changes in the epithelial cells in the human nose have also been observed. Some persons have developed asthma or bronchitis following exposure to formaldehyde, most often as the result of an accidental spill involving a single exposure to a high concentration of formaldehyde.

Emergency and First Aid Procedures

Ingestion (Swallowing): If the victim is conscious, dilute, inactivate, or absorb the ingested formaldehyde by giving milk, activated charcoal, or water. Any organic material will inactivate formaldehyde. Keep affected person warm and at rest. Get medical attention immediately. If vomiting occurs, keep head lower than hips.

Inhalation (Breathing): Remove the victim from the exposure area to fresh air immediately. Where the formaldehyde concentration may be very high, each rescuer must put on a self-contained breathing apparatus before attempting to remove the victim, and medical personnel should be informed of the formaldehyde exposure immediately. If breathing has stopped, give artificial respiration. Keep the affected person warm and at rest. Qualified first-aid or medical personnel should administer oxygen, if available, and maintain the patient's airways and blood pressure until the victim can be transported to a medical facility. If exposure results in a highly irritated upper respiratory tract and coughing continues for more than 10 minutes, the worker should be hospitalized for observation and treatment.

Skin Contact: Remove contaminated clothing (including shoes) immediately. Wash the affected area of your body with soap or mild detergent and large amounts of water until no evidence of the chemical remains (at least 15 to 20 minutes). If there are chemical burns, get first aid to cover the area with sterile, dry dressing, and bandages. Get medical attention if you experience appreciable eye or respiratory irritation.

Eye Contact: Wash the eyes immediately with large amounts of water occasionally lifting lower and upper lids, until no evidence of chemical remains (at least 15 to 20 minutes). In case of burns, apply sterile bandages loosely without medication. Get medical attention immediately. If you have experienced appreciable eye irritation from a splash or excessive exposure, you should be referred promptly to an opthamologist for evaluation.

Emergency Procedures

Emergencies: If you work in an area where a large amount of formaldehyde could be released in an accident or from equipment failure, your employer must develop procedures to be followed in event of an emergency. You should be trained in your specific duties in the event of an emergency, and it is important that you clearly understand these duties. Emergency equipment must be accessible and you should be trained to use any equipment that you might need. Formaldehyde contaminated equipment must be cleaned before reuse.

If a spill of appreciable quantity occurs, leave the area quickly unless you have specific emergency duties. Do not touch spilled material. Designated persons may stop the leak and shut off ignition sources if these procedures can be done without risk. Designated persons should isolate the hazard area and deny entry except for necessary people protected by suitable protective clothing and respirators adequate for the exposure. Use water spray to reduce vapors. Do not smoke, and prohibit all flames or flares in the hazard area.

Special Firefighting Procedures: Learn procedures and responsibilities in the event of a fire in your workplace. Become familiar with the appropriate equipment and supplies and their location. In firefighting, withdraw immediately in case of rising sound from venting safety device or any discoloration of storage tank due to fire.

Spill, Leak, and Disposal Procedures

Occupational Spill: For small containers, place the leaking container in a well ventilated area. Take up small spills with absorbent material and place the waste into properly labeled containers for later disposal. For larger spills, dike the spill to minimize contamination and facilitate salvage or disposal. You may be able to neutralize the spill with sodium hydroxide or sodium sulfite. Your employer must comply with EPA rules regarding the clean-up of toxic waste and notify state and local authorities, if required. If the spill is greater than 1,000 lb/day, it is reportable under EPA's Superfund legislation.

Waste Disposal: Your employer must dispose of waste containing formaldehyde in accordance with applicable local, state, and Federal law and in a manner that minimizes exposure of employees at the site and of the clean-up crew.

Monitoring and Measurement Procedures

Monitoring Requirements: If your exposure to formaldehyde exceeds the 0.5 ppm action level or the 2 ppm STEL, your employer must monitor your exposure. Your employer need not measure every exposure if a "high exposure" employee can be identified. This person usually spends the greatest amount of time nearest the process equipment. If you are a "representative employee", you will be asked to wear a sampling device to collect formaldehyde. This device may be a passive badge, a sorbent tube attached to a pump, or

an impinger containing liquid. You should perform your work as usual, but inform the person who is conducting the monitoring of any difficulties you are having wearing the device.

Evaluation of 8-hour Exposure: Measurements taken for the purpose of determining time-weighted average (TWA) exposures are best taken with samples covering the full shift. Samples collected must be taken from the employee's breathing zone air.

Short-term Exposure Evaluation: If there are tasks that involve brief but intense exposure to formaldehyde, employee exposure must be measured to assure compliance with the STEL. Sample collections are for brief periods, only 15 minutes, but several samples may be needed to identify the peak exposure.

Monitoring Techniques: OSHA's only requirement for selecting a method for sampling and analysis is that the methods used accurately evaluate the concentration of formaldehyde in employees' breathing zones. Sampling and analysis may be performed by collection of formaldehyde on liquid or solid sorbents with subsequent chemical analysis. Sampling and analysis may also be performed by passive diffusion monitors and short-term exposure may be measured by instruments such as real-time continuous monitoring systems and portable direct reading instruments.

Notification of Results: Your employer must inform you of the results of exposure monitoring representative of your job. You may be informed in writing, but posting the results where you have ready access to them constitutes compliance with the standard.

Protective Equipment and Clothing

[Material impervious to formaldehyde is needed if the employee handles formaldehyde solutions of 1% or more. Other employees may also require protective clothing or equipment to prevent dermatitis.]

Respiratory Protection: Use NIOSH-approved full facepiece negative pressure respirators equipped with approved cartridges or canisters within the use limitations of these devices. (Present restrictions on cartridges and canisters do not permit them to be used for a full workshift.) In all other situations, use positive pressure respirators such as the positive-pressure air purifying respirator or the self-contained breathing apparatus (SCBA). If you use a negative pressure respirator, your employer must provide you with fit testing of the respirator at least once a year in accordance with the procedures outlined in Appendix E.

Protective Gloves: Wear protective (imper-

Protective Gloves: Wear protective (impervious) gloves provided by your employer, at no cost, to prevent contact with formalin. Your employer should select these gloves based on the results of permeation testing and in accordance with the ACGIH Guide-

lines for Selection of Chemical Protective Clothing.

Eye Protection: If you might be splashed in the eyes with formalin, it is essential that you wear goggles or some other type of complete protection for the eye. You may also need a face shield if your face is likely to be splashed with formalin, but you must not substitute face shields for eye protection. (This section pertains to formaldehyde solutions of 1% or more.)

Other Protective Equipment: You must wear protective (impervious) clothing and equipment provided by your employer at no cost to prevent repeated or prolonged contact with formaldehyde liquids. If you are required to change into whole-body chemical protective clothing, your employer must provide a change room for your privacy and for storage of your normal clothing.

If you are splashed with formaldehyde, use the emergency showers and eyewash fountains provided by your employer immediately to prevent serious injury. Report the incident to your supervisor and obtain necessary medical support.

ENTRY INTO AN IDLH ATMOSPHERE

Enter areas where the formaldehyde concentration might be 100 ppm or more only with complete body protection including a self-contained breathing apparatus with a full facepiece operated in a positive pressure mode or a supplied air respirator with full facepiece and operated in a positive pressure mode. This equipment is essential to protect your life and health under such extreme conditions.

Engineering Controls

Ventilation is the most widely applied engineering control method for reducing the concentration of airborne substances in the breathing zones of workers. There are two distinct types of ventilation.

Local Exhaust: Local exhaust ventilation is designed to capture airborne contaminants as near to the point of generation as possible. To protect you, the direction of contaminant flow must always be toward the local exhaust system inlet and away from you.

General (Mechanical): General dilution ventilation involves continuous introduction of fresh air into the workroom to mix with the contaminated air and lower your breathing zone concentration of formaldehyde. Effectiveness depends on the number of air changes per hour. Where devices emitting formaldehyde are spread out over a large area, general dilution ventilation may be the only practical method of control.

Work Practices: Work practices and administrative procedures are an important part of a control system. If you are asked to perform

a task in a certain manner to limit your exposure to formaldehyde, it is extremely important that you follow these procedures.

Medical Surveillance

Medical surveillance helps to protect employees' health. You are encouraged strongly to participate in the medical surveillance program.

Your employer must make a medical surveillance program available at no expense to you and at a reasonable time and place if you are exposed to formaldehyde at concentrations above 0.5 ppm as an 8-hour average or 2 ppm over any 15-minute period. You will be offered medical surveillance at the time of your initial assignment and once a year afterward as long as your exposure is at least 0.5 ppm (TWA) or 2 ppm (STEL). Even if your exposure is below these levels, you should inform your employer if you have signs and symptoms that you suspect, through your training, are related to your formaldehyde exposure because you may need medical surveillance to determine if your health is being impaired by your expo-

The surveillance plan includes:

- (a) A medical disease questionnaire
- (b) A physical examination if the physician determines this is necessary.

If you are required to wear a respirator, your employer must offer you a physical examination and a pulmonary function test every year.

The physician must collect all information needed to determine if you are at increased risk from your exposure to formaldehyde. At the physician's discretion, the medical examination may include other tests, such as a chest x-ray, to make this determination.

After a medical examination the physician will provide your employer with a written opinion which includes any special protective measures recommended and any restrictions on your exposure. The physician must inform you of any medical conditions you have which would be aggravated by exposure to formaldehyde.

All records from your medical examinations, including disease surveys, must be retained at your employer's expense.

EMERGENCIES

If you are exposed to formaldehyde in an emergency and develop signs or symptoms associated with acute toxicity from formaldehyde exposure, your employer must provide you with a medical examination as soon as possible. This medical examination will include all steps necessary to stabilize your health. You may be kept in the hospital for observation if your symptoms are severe to ensure that any delayed effects are recognized and treated.

APPENDIX B TO \$1910.1048—SAMPLING STRATEGY AND ANALYTICAL METH-ODS FOR FORMALDEHYDE

To protect the health of employees, exposure measurements must be unbiased and representative of employee exposure. The proper measurement of employee exposure requires more than a token commitment on the part of the employer, OSHA's mandatory requirements establish a baseline; under the best of circumstances all questions regarding employee exposure will be answered. Many employers, however, will wish to conduct more extensive monitoring before undertaking expensive commitments, such as engineering controls, to assure that the modifications are truly necessary. The following sampling strategy, which was developed at NIOSH by Nelson A. Leidel, Kenneth A. Busch, and Jeremiah R. Lynch and described in NIOSH publication No. 77-173 (Occupational Exposure Sampling Strategy Manual) will assist the employer in developing a strategy for determining the exposure of his or her employees.

There is no one correct way to determine employee exposure. Obviously, measuring the exposure of every employee exposed to formaldehyde will provide the most information on any given day. Where few employees are exposed, this may be a practical solution. For most employers, however, use of the following strategy will give just as much information at less cost.

Exposure data collected on a single day will not automatically guarantee the employer that his or her workplace is always in compliance with the formaldehyde standard. This does not imply, however, that it is impossible for an employer to be sure that his or her worksite is in compliance with the standard. Indeed, a properly designed sampling strategy showing that all employees are exposed below the PELs, at least with a 95 percent certainty, is compelling evidence that the exposure limits are being achieved provided that measurements are conducted using valid sampling strategy and approved analytical methods.

There are two PELs, the TWA concentration and the STEL. Most employers will find that one of these two limits is more critical in the control of their operations, and OSHA expects that the employer will concentrate monitoring efforts on the critical component. If the more difficult exposure is controlled, this information, along with calculations to support the assumptions, should be adequate to show that the other exposure limit is also being achieved.

Sampling Strategy

Determination of the Need for Exposure Measurements

The employer must determine whether employees may be exposed to concentrations in excess of the action level. This determination becomes the first step in an employee exposure monitoring program that minimizes employer sampling burdens while providing adequate employee protection. If employees may be exposed above the action level, the employer must measure exposure. Otherwise, an objective determination that employee exposure is low provides adequate evidence that exposure potential has been examined.

The employer should examine all available relevant information, eg. insurance company and trade association data and information from suppliers or exposure data collected from similar operations. The employer may also use previously-conducted sampling including area monitoring. The employer must make a determination relevant to each operation although this need not be on a separate piece of paper. If the employer can demonstrate conclusively that no employee is exposed above the action level or the STEL through the use of objective data, the employer need proceed no further on employee exposure monitoring until such time that conditions have changed and the determination is no longer valid.

If the employer cannot determine that employee exposure is less than the action level and the STEL, employee exposure monitoring will have to be conducted.

Workplace Material Survey

The primary purpose of a survey of raw material is to determine if formaldehyde is being used in the work environment and if so, the conditions under which formaldehyde is being used.

The first step is to tabulate all situations where formaldehyde is used in a manner such that it may be released into the workplace atmosphere or contaminate the skin. This information should be available through analysis of company records and information on the MSDSs available through provisions of this standard and the Hazard Communication standard.

- If there is an indication from materials handling records and accompanying MSDSs that formaldehyde is being used in the following types of processes or work operations, there may be a potential for releasing formaldehyde into the workplace atmosphere:
- (1) Any operation that involves grinding, sanding, sawing, cutting, crushing, screening, sieving, or any other manipulation of material that generates formaldehyde-bearing dust

- (2) Any processes where there have been employee complaints or symptoms indicative of exposure to formaldehyde
- (3) Any liquid or spray process involving formaldehyde
- (4) Any process that uses formaldehyde in preserved tissue
- (5) Any process that involves the heating of a formaldehyde-bearing resin.

Processes and work operations that use formaldehyde in these manners will probably require further investigation at the worksite to determine the extent of employee monitoring that should be conducted.

Workplace Observations

To this point, the only intention has been to provide an indication as to the existence of potentially exposed employees. With this information, a visit to the workplace is needed to observe work operations, to identify potential health hazards, and to determine whether any employees may be exposed to hazardous concentrations of formaldehyde.

In many circumstances, sources of formaldehyde can be identified through the sense of smell. However, this method of detection should be used with caution because of olfactory fatigue.

Employee location in relation to source of formaldehyde is important in determining if an employee may be significantly exposed to formaldehyde. In most instances, the closer a worker is to the source, the higher the probability that a significant exposure will occur.

Other characteristics should be considered. Certain high temperature operations give rise to higher evaporation rates. Locations of open doors and windows provide natural ventilation that tend to dilute formaldehyde emissions. General room ventilation also provides a measure of control.

Calculation of Potential Exposure Concentrations

By knowing the ventilation rate in a workplace and the quantity of formaldehyde generated, the employer may be able to determine by calculation if the PELs might be exceeded. To account for poor mixing of formaldehyde into the entire room, locations of fans and proximity of employees to the work operation, the employer must include a safety factor. If an employee is relatively close to a source, particularly if he or she is located downwind, a safety factor of 100 may be necessary. For other situations, a factor of 10 may be acceptable. If the employer can demonstrate through such calculations that employee exposure does not exceed the action level or the STEL, the employer may use this information as objective data to demonstrate compliance with the standard.

Sampling Strategy

Once the employer determines that there is a possibility of substantial employee exposure to formaldehyde, the employer is obligated to measure employee exposure.

The next step is selection of a maximum risk employee. When there are different processes where employees may be exposed to formaldehyde, a maximum risk employee should be selected for each work operation.

Selection of the maximum risk employee requires professional judgment. The best procedure for selecting the maximum risk employee is to observe employees and select the person closest to the source of formaldehyde. Employee mobility may affect this selection; eg. if the closest employee is mobile in his tasks, he may not be the maximum risk employee. Air movement patterns and differences in work habits will also affect selection of the maximum risk employee.

When many employees perform essentially the same task, a maximum risk employee cannot be selected. In this circumstance, it is necessary to resort to random sampling of the group of workers. The objective is to select a subgroup of adequate size so that there is a high probability that the random sample will contain at least one worker with high exposure if one exists. The number of persons in the group influences the number that need to be sampled to ensure that at least one individual from the highest 10 percent exposure group is contained in the sample. For example, to have 90 percent confidence in the results, if the group size is 10, nine should be sampled; for 50, only 18 need to be sampled.

If measurement shows exposure to formaldehyde at or above the action level or the STEL, the employer needs to identify all other employees who may be exposed at or above the action level or STEL and measure or otherwise accurately characterize the exposure of these employees.

Whether representative monitoring or random sampling are conducted, the purpose remains the same—to determine if the exposure of any employee is above the action level. If the exposure of the most exposed employee is less than the action level and the STEL, regardless of how the employee is identified, then it is reasonable to assume that measurements of exposure of the other employees in that operation would be below the action level and the STEL.

Exposure Measurements

There is no "best" measurement strategy for all situations. Some elements to consider in developing a strategy are:

- (1) Availability and cost of sampling equipment
- (2) Availability and cost of analytic facilities
- (3) Availability and cost of personnel to take samples

- (4) Location of employees and work operations
- (5) Intraday and interday variations in the process
- (6) Precision and accuracy of sampling and analytic methods, and
 - (7) Number of samples needed.

Samples taken for determining compliance with the STEL differ from those that measure the TWA concentration in important ways. STEL samples are best taken in a nonrandom fashion using all available knowledge relating to the area, the individual, and the process to obtain samples during periods of maximum expected concentrations. At least three measurements on a shift are generally needed to spot gross errors or mistakes; however, only the highest value represents the STEL.

If an operation remains constant throughout the workshift, a much greater number of samples would need to be taken over the 32 discrete nonoverlapping periods in an 8-hour workshift to verify compliance with a STEL. If employee exposure is truly uniform throughout the workshift, however, an employer in compliance with the 1 ppm TWA would be in compliance with the 2 ppm STEL, and this determination can probably be made using objective data.

Need to Repeat the Monitoring Strategy

Interday and intraday fluctuations in employee exposure are mostly influenced by the physical processes that generate formaldehyde and the work habits of the employee. Hence, in-plant process variations influence the employer's determination of whether or not additional controls need to be imposed. Measurements that employee exposure is low on a day that is not representative of worst conditions may not provide sufficient information to determine whether or not additional engineering controls should be installed to achieve the PELs.

The person responsible for conducting sampling must be aware of systematic changes which will negate the validity of the sampling results. Systematic changes in formaldehyde exposure concentration for an employee can occur due to:

- (i) The employee changing patterns of movement in the workplace
 - (2) Closing of plant doors and windows
- (3) Changes in ventilation from season to season
- (4) Decreases in ventilation efficiency or abrupt failure of engineering control equipment
- (5) Changes in the production process or work habits of the employee.

Any of these changes, if they may result in additional exposure that reaches the next level of action (*i.e.* 0.5 or 1.0 ppm as an 8-hr average or 2 ppm over 15 minutes) require

the employer to perform additional monitoring to reassess employee exposure.

A number of methods are suitable for measuring employee exposure to formaldehyde or for characterizing emissions within the worksite. The preamble to this standard describes some methods that have been widely used or subjected to validation testing. A detailed analytical procedure derived from the OSHA Method 52 for acrolein and formaldehyde is presented below for informational purposes.

Inclusion of OSHA's method in this appendix in no way implies that it is the only acceptable way to measure employee exposure to formaldehyde. Other methods that are free from significant interferences and that can determine formaldehyde at the permissible exposure limits within ±25 percent of the "true" value at the 95 percent confidence level are also acceptable. Where applicable, the method should also be capable of measuring formaldehyde at the action level to ±35 percent of the "true" value with a 95 percent confidence level. OSHA encourages employers to choose methods that will be best for their individual needs. The employer must exercise caution, however, in choosing an appropriate method since some techniques suffer from interferences that are likely to be present in workplaces of certain industry sectors where formaldehyde is used.

OSHA's Analytical Laboratory Method

Method No: 52

Matrix: Air

Target Concentration: 1 ppm (1.2 mg/m³)

Procedures: Air samples are collected by drawing known volumes of air through sampling tubes containing XAD-2 adsorbent which have been coated with 2-(hydroxymethyl) piperidine. The samples are desorbed with toluene and then analyzed by gas chromatography using a nitrogen selective detector.

Recommended Sampling Rate and Air Volumes: 0.1 L/min and 24 L

Reliable Quantitation Limit:16 ppb (20 µg/m³)
Standard Error of Estimate at the Target Concentration: 7.3%

Status of the Method: A sampling and analytical method that has been subjected to the established evaluation procedures of the Organic Methods Evaluation Branch.

Date: March 1985

1. General Discussion

1.1 Background: The current OSHA method for collecting acrolein vapor recommends the use of activated 13X molecular sieves. The samples must be stored in an ice bath during and after sampling and also they must be analyzed within 48 hours of collection. The current OSHA method for collecting formaldehyde vapor recommends the

use of bubblers containing 10% methanol in water as the trapping solution.

This work was undertaken to resolve the sample stability problems associated with acrolein and also to eliminate the need to use bubblers to sample formaldehyde. A goal of this work was to develop and/or to evaluate a common sampling and analytical procedure for acrolein and formaldehyde.

NIOSH has developed independent methodologies for acrolein and formaldehyde which recommend the use of reagent-coated adsorbent tubes to collect the aldehydes as stable derivatives. The formaldehyde sampling tubes contain Chromosorb 102 adsorbent coated with N-benzylethanolamine (BEA) which reacts with formaldehyde vapor to form a stable oxazolidine compound. The acrolein sampling tubes contain XAD-2 adsorbent coated with (hydroxymethyl)piperidine (2-HMP) which reacts with acrolein vapor to form a different, stable oxazolidine derivative. Acrolein does not appear to react with BEA to give a suitable reaction product. Therefore, the formaldehyde procedure cannot provide a common method for both aldehydes. However, formaldehyde does react with 2-HMP to form a very suitable reaction product. It is the quantitative reaction of acrolein and formaldehyde with 2-HMP that provides the basis for this evaluation.

This sampling and analytical procedure is very similar to the method recommended by NIOSH for acrolein. Some changes in the NIOSH methodology were necessary to permit the simultaneous determination of both aldehydes and also to accommodate OSHA laboratory equipment and analytical techniques.

- 1.2 Limit-defining parameters: The analyte air concentrations reported in this method are based on the recommended air volume for each analyte collected separately and a desorption volume of 1 mL. The amounts are presented as acrolein and/or formaldehyde, even though the derivatives are the actual species analyzed.
- 1.2.1 Detection limits of the analytical procedure: The detection limit of the analytical procedure was 386 pg per injection for formaldehyde. This was the amount of analyte which gave a peak whose height was about five times the height of the peak given by the residual formaldehyde derivative in a typical blank front section of the recommended sampling tube.
- 1.2.2 Detection limits of the overall procedure: The detection limits of the overall procedure were 482 ng per sample (16 ppb or 20 μ g/m³ for formaldehyde). This was the amount of analyte spiked on the sampling device which allowed recoveries approximately equal to the detection limit of the analytical procedure.

1.2.3 Reliable quantitation limits: The reliable quantitation limit was 482 ng per sample (16 ppb or 20 $\mu g/m^3$) for formaldehyde. These were the smallest amounts of analyte which could be quantitated within the limits of a recovery of at least 75% and a precision (±1.96 SD) of ±25% or better.

The reliable quantitation limit and detection limits reported in the method are based upon optimization of the instrument for the smallest possible amount of analyte. When the target concentration of an analyte is exceptionally higher than these limits, they may not be attainable at the routine operating parameters.

- 1.2.4 Sensitivity: The sensitivity of the analytical procedure over concentration ranges representing 0.4 to 2 times the target concentration, based on the recommended air volumes, was 7,589 area units per μ g/mL for formaldehyde. This value was determined from the slope of the calibration curve. The sensitivity may vary with the particular instrument used in the analysis.
- 1.2.5 Recovery: The recovery of formaldehyde from samples used in an 18-day storage test remained above 92% when the samples were stored at ambient temperature. These values were determined from regression lines which were calculated from the storage data. The recovery of the analyte from the collection device must be at least 75% following storage.
- 1.2.6 Precision (analytical method only): The pooled coefficient of variation obtained from replicate determinations of analytical standards over the range of 0.4 to 2 times the target concentration was 0.0052 for formaldehyde (Section 4.3).
- 1.2.7 Precision (overall procedure): The precision at the 95% confidence level for the ambient temperature storage tests was $\pm 14.3\%$ for formaldehyde. These values each include an additional $\pm 5\%$ for sampling error. The overall procedure must provide results at the target concentrations that are $\pm 25\%$ at the 95% confidence level.
- 1.2.8 Reproducibility: Samples collected from controlled test atmospheres and a draft copy of this procedure were given to a chemist unassociated with this evaluation. The formaldehyde samples were analyzed following 15 days storage. The average recovery was 96.3% and the standard deviation was 1.7%.
 - 1.3 Advantages:
- 1.3.1 The sampling and analytical procedures permit the simultaneous determination of acrolein and formaldehyde.
- 1.3.2 Samples are stable following storage at ambient temperature for at least 18 days.
 - 1.4 Disadvantages: None.

2. Sampling Procedure

2.1 Apparatus:

- 2.1.1 Samples are collected by use of a personal sampling pump that can be calibrated to within $\pm 5\%$ of the recommended 0.1 L/min sampling rate with the sampling tube in line
- 2.1.2 Samples are collected with laboratory prepared sampling tubes. The sampling tube is constructed of silane treated glass and is about 8-cm long. The ID is 4 mm and the OD is 6 mm. One end of the tube is tapered so that a glass wool end plug will hold the contents of the tube in place during sampling. The other end of the sampling tube is open to its full 4-mm ID to facilitate packing of the tube. Both ends of the tube are firepolished for safety. The tube is packed with a 75-mg backup section, located nearest the tapered end and a 150-mg sampling section of pretreated XAD-2 adsorbent which has been coated with 2-HMP. The two sections of coated adsorbent are separated and retained with small plugs of silanized glass wool. Following packing, the sampling tubes are sealed with two $\frac{7}{32}$ inch OD plastic end caps. Instructions for the pretreatment and the coating of XAD-2 adsorbent are presented in Section 4 of this method.
- 2.1.3 Sampling tubes, similar to those recommended in this method, are marketed by Supelco, Inc. These tubes were not available when this work was initiated; therefore, they were not evaluated.
- 2.2 Reagents: None required.
- 2.3 Technique:
- 2.3.1 Properly label the sampling tube before sampling and then remove the plastic end caps.
- 2.3.2 Attach the sampling tube to the pump using a section of flexible plastic tubing such that the large, front section of the sampling tube is exposed directly to the atmosphere. Do not place any tubing ahead of the sampling tube. The sampling tube should be attached in the worker's breathing zone in a vertical manner such that it does not impede work performance.
- 2.3.3 After sampling for the appropriate time, remove the sampling tube from the pump and then seal the tube with plastic end caps.
- 2.3.4 Include at least one blank for each sampling set. The blank should be handled in the same manner as the samples with the exception that air is not drawn through it.
- 2.3.5 List any potential interferences on the sample data sheet.
- 2.4 Breakthrough:
- 2.4.1 Breakthrough was defined as the relative amount of analyte found on a backup sample in relation to the total amount of analyte collected on the sampling train.
- 2.4.2 For formaldehyde collected from test atmospheres containing 6 times the PEL, the average 5% breakthrough air volume was 41

- L. The sampling rate was $0.1\ L/min$ and the average mass of formaldehyde collected was 250 μg.
- 2.5 Desorption Efficiency: No desorption efficiency corrections are necessary to compute air sample results because analytical standards are prepared using coated adsorbent. Desorption efficiencies were determined, however, to investigate the recoveries of the analytes from the sampling device. The average recovery over the range of 0.4 to 2 times the target concentration, based on the recommended air volumes, was 96.2% for formaldehyde. Desorption efficiencies were essentially constant over the ranges studied
- Recommended Air Volume and Sampling Rate:
- The recommended air volume for formaldehyde is 24 L.
- 2.6.2 The recommended sampling rate is 0.1 L/min.
 - 2.7 Interferences:
- 2.7.1 Any collected substance that is capable of reacting 2-HMP and thereby depleting the derivatizing agent is a potential interference. Chemicals which contain a carbonyl group, such as acetone, may be capable or re-
- acting with 2-HMP.
 2.7.2 There are no other known interferences to the sampling method.
 - 2.8 Safety Precautions:
- 2.8.1 Attach the sampling equipment to the worker in such a manner that it well not interfere with work performance or safety
- 2.8.2 Follow all safety practices that apply to the work area being sampled.

3. Analytical Procedure

- 3.1 Apparatus:
- 3.1.1 A gas chromatograph (GC), equipped with a nitrogen selective detector. A Hewlett-Packard Model 5840A GC fitted with a nitrogen-phosphorus flame ionization detector (NPD) was used for this evaluation. Injections were performed using a Hewlett-Packard Model 7671A automatic sampler.
- 3.1.2 A GC column capable of resolving the analytes from any interference. A 6 ft x ¼ in OD (2mm ID) glass GC column containing 10% UCON 50-HB-5100 + 2% KOH on 80/100 mesh Chromosorb W-AW was used for the evaluation. Injections were performed on-column.
- 3.1.3 Vials, glass 2-mL with Teflon-lined caps.
- 3.1.4 Volumetric flasks, pipets, and syringes for preparing standards, making dilutions, and performing injections.
 - 3.2 Reagents:
- and dimethylformamide. 3.2.1 Toluene Burdick and Jackson solvents were used in this evaluation.
- 3.2.2 Helium, hydrogen, and air, GC grade. 3.2.3 Formaldehyde, 37%, by weight, in water. Aldrich Chemical, ACS Reagent Grade formaldehyde was used in this evaluation.

- 3.2.4 Amberlite XAD-2 adsorbent coated with 2-(hydroxymethyl—piperidine (2-HMP), 10% by weight (Section 4).
- 3.2.5 Desorbing solution with internal standard. This solution was prepared by adding 20 μL of dimethylformamide to 100 mL of toluene.
- 3.3 Standard preparation:
- 3.3.1 Formaldehyde: Prepare stock standards by diluting known volumes of 37% formaldehyde solution with methanol. A procedure to determine the formaldehyde content. of these standards is presented in Section 4. A standard containing 7.7 mg/mL formaldehyde was prepared by diluting 1 mL of the 37% reagent to 50 mL with methanol.
- 3.3.2 It is recommended that analytical standards be prepared about 16 hours before the air samples are to be analyzed in order to ensure the complete reaction of the analytes with 2-HMP. However, rate studies have shown the reaction to be greater than 95% complete after 4 hours. Therefore, one or two standards can be analyzed after this reduced time if sample results are outside the con-
- centration range of the prepared standards.
 3.3.3 Place 150-mg portions of coated
 XAD-2 adsorbent, from the same lot number as used to collect the air samples, into each of several glass 2-mL vials. Seal each vial with a Teflon-lined cap.
- 3.3.4 Prepare fresh analytical standards each day by injecting appropriate amounts of the diluted analyte directly onto 150-mg portions of coated adsorbent. It is permissible to inject both acrolein and formaldehyde on the same adsorbent portion. Allow the standards to stand at room temperature. A standard, approximately the target levels, was prepared by injecting 11 μL of the acrolein and 12 μL of the formaldehyde stock standards onto a single coated XAD-2 adsorbent portion.
- 3.3.5 Prepare a sufficient number of standards to generate the calibration curves. Analytical standard concentrations should bracket sample concentrations. Thus, if samples are not in the concentration range of the prepared standards, additional standards must be prepared to determine detector response.
- 3.3.7 Desorb the standards in the same manner as the samples following the 16-hour reaction time.
- 3.4 Sample preparation:
 3.4.1 Transfer the 150-mg section of the sampling tube to a 2-mL vial. Place the 75mg section in a separate vial. If the glass wool plugs contain a significant number of adsorbent beads, place them with the appropriate sampling tube section. Discard the glass wool plugs if they do not contain a significant number of adsorbent beads
- 3.4.2 Add 1 mL of desorbing solution to each vial.
- 3.4.3 Seal the vials with Teflon-lined caps and then allow them to desorb for one hour.

Shake the vials by hand with vigorous force several times during the desorption time.

3.4.4 Save the used sampling tubes to be cleaned and recycled.

3.5 Analysis: 3.5.1 GC Conditions

Column Temperature:

Bi-level temperature program—First level: 100 to 140 ° C at 4 ° C/min following completion of the first level.

Second level: 140 to 180 ° C at 20 ° C/min following completion of the first level.

Isothermal period: Hold column at 180 ° C until the recorder pen returns to baseline (usually about 25 min after injection).

Injector temperature: 180 ° C

Helium flow rate: 30 mL/min (detector response will be reduced if nitrogen is substituted for helium carrier gas).

Injection volume: 0.8 μL

GC column: Six-ft x 1/4-in OD (2 mm ID) glass GC column containing 10% UCON 50-HB-5100 + 2% KOH on 80/100 Chromosorb W-AW. NPD conditions:

Hydrogen flow rate: 3 mL/min Air flow rate: 50 mL/min

Detector temperature: 275 ° C

- 3.5.2 Chromatogram: For an example of a typical chromatogram, see Figure 4.11 in OSHA Method 52.
- 3.5.3 Use a suitable method, such as electronic integration, to measure detector response.
- 3.5.4 Use an internal standard method to prepare the calibration curve with several standard solutions of different concentrations. Prepare the calibration curve daily. Program the integrator to report results in $\mu g/mL$.
- 3.5.5 Bracket sample concentrations with standards.

3.6 Interferences (Analytical)

- 3.6.1 Any compound with the same general retention time as the analytes and which also gives a detector response is a potential interference. Possible interferences should be reported to the laboratory with submitted samples by the industrial hygien-
- 3.6.2 GC parameters (temperature, column, etc.) may be changed to circumvent interferences.
- 3.6.3 A useful means of structure designation is GC/MS. It is recommended this procedure be used to confirm samples whenever possible.
- 3.6.4 The coated adsorbent usually contains a very small amount of residual formaldehyde derivative (Section 4.8).

3.7 Calculations:

3.7.1 Results are obtained by use of calibration curves. Calibration curves are prepared by plotting detector response against concentration for each standard. The best line through the data points is determined by curve fitting.

3.7.2 The concentration, in $\mu g/mL$, for a particular sample is determined by comparing its detector response to the calibration curve. If either of the analytes is found on the backup section, it is added to the amount found on the front section. Blank corrections should be performed before adding the results together.

3.7.3 The acrolein and/or formaldehyde air concentration can be expressed using the fol-

lowing equation:

 $mg/m^3=(A)(B)/C$ where A=µg/mL from 3.7.2, B=desorption volume, and C=L of air sampled.

No desorption efficiency corrections are required.

3.7.4 The following equation can be used to convert results in mg/m3 to ppm.

 $ppm = (mg/m^3)(24.45)/MW$

where mg/m³=result from 3.7.3, 24.45=molar volume of an ideal gas at 760 mm Hg and 25 ° C, MW=molecular weight (30.0).

4. Backup Data

- 4.1 Backup data on detection limits, reliable quantitation limits, sensitivity and precision of the analytical method, breakthrough, desorption efficiency, storage, reproducibility, and generation of atmospheres are available in OSHA Method 52, developed by the Organics Methods Evaluation Branch, OSHA Analytical Laboratory, Salt Lake City, Utah.
- Procedure to Coat XAD-2 Adsorbent with 2-HMP:
- 4.2.1 Apparatus: Soxhlet extraction apparatus, rotary evaporation apparatus, vacuum dessicator, 1-L vacuum flask, 1-L round-bottomed evaporative flask, 1-L Erlenmeyer flask, 250-mL Buchner funnel with a coarse fritted disc, etc.

4.2.2 Reagents:

4.2.2.1 Methanol, isooctane, and toluene.

4.2.2.2 2-(Hydroxymethyl)piperidine.

4.2.2.3 Amberlite XAD-2 non-ionic polymeric adsorbent, 20 to 60 mesh, Aldrich Chemical XAD-2 was used in this evaluation.

4.2.3 Procedure: Weigh 125 g of crude XAD-2 adsorbent into a 1-L Erlenmeyer flask. Add about 200 mL of water to the flask and then swirl the mixture to wash the adsorbent. Discard any adsorbent that floats to the top of the water and then filter the mixture using a fritted Buchner funnel. Air dry the adsorbent for 2 minutes. Transfer the adsorbent back to the Erlenmeyer flask and then add about 200 mL of methanol to the flask. Swirl and then filter the mixture as before. Transfer the washed adsorbent back to the Erlenmeyer flask and then add about 200 mL. of methanol to the flask. Swirl and then filter the mixture as before. Transfer the washed adsorbent to a 1-L round-bottomed evaporative flask, add 13 g of 2-HMP and then 200 mL of methanol, swirl the mixture

and then allow it to stand for one hour. Remove the methanol at about 40 ° C and reduced pressure using a rotary evaporation apparatus. Transfer the coated adsorbent to a suitable container and store it in a vacuum desiccator at room temperature overnight. Transfer the coated adsorbent to a Soxhlet extractor and then extract the material with toluene for about 24 hours. Discard the contaminated toluene, add methanol in its place and then continue the Soxhlet extraction for an additional 4 hours. Transfer the adsorbent to a weighted 1-L round-bottom evaporative flask and remove the methanol using the rotary evaporation apparatus. Determine the weight of the adsorbent and then add an amount of 2-HMP, which is 10% by weight of the adsorbent. Add 200 mL of methanol and then swirl the mixture. Allow the mixture to stand for one hour. Remove the methanol by rotary evaporation. Transfer the coated adsorbent to a suitable container and store it in a vacuum desiccator until all traces of solvents are gone. Typically, this will take 2-3 days. The coated adsorbent should be protected from contamination. XAD-2 adsorbent treated in this manner will probably not contain residual acrolein derivative. However. this adsorbent will often contain residual formaldehyde derivative levels of about 0.1 μg per 150 mg of adsorbent. If the blank values for a batch of coated adsorbent are too

high, then the batch should be returned to the Soxhlet extractor, extracted with toluene again and then recoated. This process can be repeated until the desired blank levels are attained.

The coated adsorbent is now ready to be packed into sampling tubes. The sampling tubes should be stored in a sealed container to prevent contamination. Sampling tubes should be stored in the dark at room temperature. The sampling tubes should be segregated by coated adsorbent lot number. A sufficient amount of each lot number of coated adsorbent should be retained to prepare analytical standards for use with air samples from that lot number.

4.3 A Procedure to Determine Formaldehyde by Acid Titration: Standardize the 0.1 N HCl solution using sodium carbonate and methyl orange indicator.

Place 50 mL of 0.1 M sodium sulfite and three drops of thymophthalein indicator into a 250-mL Erlenmeyer flask. Titrate the contents of the flask to a colorless endpoint with 0.1 N HCl (usually one or two drops is sufficient). Transfer 10 mL of the formaldehyde/methanol solution (prepared in 3.3.1) into the same flask and titrate the mixture with 0.1 N HCl, again, to a colorless endpoint. The formaldehyde concentration of the standard may be calculated by the following equation:

Formaldehyde, mg/mL = $\frac{\text{acid titer} \times \text{acid normality} \times 30.0}{\text{mL of sample}}$

This method is based on the quantitative liberation of sodium hydroxide when formaldehyde reacts with sodium sulfite to form the formaldehyde-bisulfite addition product. The volume of sample may be varied depending on the formaldehyde content but the solution to be titrated must contain excess sodium sulfite. Formaldehyde solutions containing substantial amounts of acid or base must be neutralized before analysis.

APPENDIX C TO \$1910.1048—MEDICAL SURVEILLANCE—FORMALDEHYDE

I. Health Hazards

The occupational health hazards of formaldehyde are primarily due to its toxic effects after inhalation, after direct contact with the skin or eyes by formaldehyde in liquid or vapor form, and after ingestion.

II. Toxicology

A. Acute Effects of Exposure

1. Inhalation (breathing): Formaldehyde is highly irritating to the upper airways. The concentration of formaldehyde that is immediately dangerous to life and health is 100 ppm. Concentrations above 50 ppm can cause severe pulmonary reactions within minutes. These include pulmonary edema, pneumonia, and bronchial irritation which can result in death. Concentrations above 5 ppm readily cause lower airway irritation characterized by cough, chest tightness and wheezing. There is some controversy regarding whether formaldehyde gas is a pulmonary sensitizer which can cause occupational asthma in a previously normal individual. Formaldehyde can produce symptoms of bronchial asthma in humans. The mechanism may be either sensitization of the individual by exposure to formaldehyde or direct irritation by formaldehyde in persons with pre-existing asthma. Upper airway irritation is the most common respiratory effect reported by workers

and can occur over a wide range of concentrations, most frequently above 1 ppm. However, airway irritation has occurred in some workers with exposures to formaldehyde as low as 0.1 ppm. Symptoms of upper airway irritation include dry or sore throat, itching and burning sensations of the nose, and nasal congestion. Tolerance to this level of exposure may develop within 1-2 hours. This tolerance can permit workers remaining in an environment of gradually increasing formaldehyde concentrations to be unaware of their increasingly hazardous exposure.

2. Eve contact: Concentrations of formaldehyde between 0.05 ppm and 0.5 ppm produce a sensation of irritation in the eyes with burning, itching, redness, and tearing. Increased rate of blinking and eye closure generally protects the eye from damage at these low levels, but these protective mechanisms may interfere with some workers' work abilities. Tolerance can occur in workers continuously exposed to concentrations of formaldehyde in this range. Accidental splash injuries of human eyes to aqueous solutions of formaldehyde (formalin) have resulted in a wide range of ocular injuries including corneal opacities and blindness. The severity of the reactions have been directly dependent on the concentration of formaldehyde in solution and the amount of time lapsed before emergency and medical intervention.

3. Skin contact: Exposure to formaldehyde solutions can cause irritation of the skin and allergic contact dermatitis. These skin diseases and disorders can occur at levels well below those encountered by many formaldehyde workers. Symptoms include erythema, edema, and vesiculation or hives. Exposure to liquid formalin or formaldehyde vapor can provoke skin reactions in sensitized individuals even when airborne concentrations of formaldehyde are well below 1 ppm.

4. Ingestion: Ingestion of as little as 30 ml of a 37 percent solution of formaldehyde (formalin) can result in death. Gastrointestinal toxicity after ingestion is most severe in the stomach and results in symptoms which can include nausea, vomiting, and servere abdominal pain. Diverse damage to other organ systems including the liver, kidney, spleen, pancreas, brain, and central nervous systems can occur from the acute response to ingestion of formaldehyde.

B. Chronic Effects of Exposure

Long term exposure to formaldehyde has been shown to be associated with an increased risk of cancer of the nose and accessory sinuses, nasopharyngeal and oropharyngeal cancer, and lung cancer in humans. Animal experiments provide conclusive evidence of a causal relationship between nasal cancer in rats and formaldehyde exposure. Concordant evidence of carcinogenicity includes DNA binding, genotoxicity

in short-term tests, and cytotoxic changes in the cells of the target organ suggesting both preneoplastic changes and a dose-rate effect. Formaldehyde is a complete carcinogen and appears to exert an effect on at least two stages of the carcinogenic process.

III. Surveillance considerations

A. History

1. Medical and occupational history: Along with its acute irritative effects, formaldehyde can cause allergic sensitization and cancer. One of the goals of the work history should be to elicit information on any prior or additional exposure to formaldehyde in either the occupational or the non-occupational setting.

tional setting.

2. Respiratory history: As noted above, formaldehyde has recognized properties as an airway irritant and has been reported by some authors as a cause of occupational asthma. In addition, formaldehyde has been associated with cancer of the entire respiratory system of humans. For these reasons, it is appropriate to include a comprehensive review of the respiratory system in the medical history. Components of this history might include questions regarding dyspnea on exertion, shortness of breath, chronic airway complaints, hyperreactive airway disease, rhinitis, bronchitis, bronchiolitis, asthma, emphysema, respiratory allergic reaction, or other preexisting pulmonary disease.

In addition, generalized airway hypersensitivity can result from exposures to a single sensitizing agent. The examiner should, therefore, elicit any prior history of exposure to pulmonary irritants, and any short- or long-term effects of that exposure.

Smoking is known to decrease mucociliary clearance of materials deposited during respiration in the nose and upper airways. This may increase a worker's exposure to inhaled materials such as formaldehyde vapor. In addition, smoking is a potential confounding factor in the investigation of any chronic respiratory disease, including cancer. For these reasons, a complete smoking history should be obtained.

- 3. Skin Disorders: Because of the dermal irritant and sensitizing effects of formaldehyde, a history of skin disorders should be obtained. Such a history might include the existence of skin irritation, previously documented skin sensitivity, and other dermatologic disorders. Previous exposure to formaldehyde and other dermal sensitizers should be recorded.
- 4. History of atopic or allergic diseases: Since formaldehyde can cause allergic sensitization of the skin and airways, it might be useful to identify individuals with prior allergen sensitization. A history of atopic disease and allergies to formaldehyde or any other substances should also be obtained. It is not definitely known at this time whether atopic

diseases and allergies to formaldehyde or any other substances should also be obtained. Also it is not definitely known at this time whether atopic individuals have a greater propensity to develop formaldehyde sensitivity than the general population, but identification of these individuals may be useful for ongoing surveillance.

5. Use of disease questionnaires: Comparison of the results from previous years with present results provides the best method for detecting a general deterioration in health when toxic signs and symptoms are measured subjectively. In this way recall bias does not affect the results of the analysis. Consequently, OSHA has determined that the findings of the medical and work histories should be kept in a standardized form for comparison of the year-to-year results.

B. Physical Examination

1. Mucosa of eyes and airways: Because of the irritant effects of formaldehyde, the examining physician should be alert to evidence of this irritation. A speculum examination of the nasal mucosa may be helpful in assessing possible irritation and cytotoxic changes, as may be indirect inspection of the posterior pharynx by mirror.

2. Pulmonary system: A conventional respiratory examination, including inspection of the thorax and auscultation and percussion of the lung fields should be performed as part of the periodic medical examination. Although routine pulmonary function testing is only required by the standard once every year for persons who are exposed over the TWA concentration limit, these tests have an obvious value in investigating possible respiratory dysfunction and should be used wherever deemed appropriate by the physician. In cases of alleged formaldehyde-induced airway disease, other possible causes of pulmonary disfunction (including exposures to other substances) should be ruled out. A chest radiograph may be useful in these circumstances. In cases of suspected airway hypersensitivity or allergy, it may be appropriate to use bronchial challenge testing with formaldehyde or methacholine to determine the nature of the disorder. Such testing should be performed by or under the supervision of a physician experienced in the procedures involved.

3. Skin: The physician should be alert to evidence of dermal irritation of sensitization, including reddening and inflammation, urticaria, blistering, scaling, formation of skin fissures, or other symptoms. Since the integrity of the skin barrier is compromised by other dermal diseases, the presence of such disease should be noted. Skin sensitivity testing carries with it some risk of inducing sensitivity, and therefore, skin testing for formaldehyde sensitivity should not be used as a routine screening test. Sensitivity testing may be indicated in the inves-

tigation of a suspected existing sensitivity. Guidelines for such testing have been prepared by the North American Contact Dermatitis Group.

C. Additional Examinations or Tests

The physician may deem it necessary to perform other medical examinations or tests as indicated. The standard provides a mechanism whereby these additional investigations are covered under the standard for occupational exposure to formaldehyde.

D. Emergencies

The examination of workers exposed in an emergency should be directed at the organ systems most likely to be affected. Much of the content of the examination will be similar to the periodic examination unless the patient has received a severe acute exposure requiring immediate attention to prevent serious consequences. If a severe overexposure requiring medical intervention or hospitalization has occurred, the physician must be alert to the possibility of delayed symptoms. Followup nonroutine examinations may be necessary to assure the patient's well-being.

E. Employer Obligations

The employer is required to provide the physician with the following information: A copy of this standard and appendices A, C, D, and E; a description of the affected employee's duties as they relate to his or her exposure concentration; an estimate of the employee's exposure including duration (e.g. 15 hr'wk, three 8-hour shifts, full-time); a description of any personal protective equipment, including respirators, used by the employee; and the results of any previous medical determinations for the affected employee related to formaldehyde exposure to the extent that this information is within the employer's control.

F. Physician's Obligations

The standard requires the employer to obtain a written statement from the physician. This statement must contain the physician's opinion as to whether the employee has any medical condition which would place him or her at increased risk of impaired health from exposure to formaldehyde or use of respirators, as appropriate. The physician must also state his opinion regarding any restrictions that should be placed on the employee's exposure to formaldehyde or upon the use of protective clothing or equipment such as respirators. If the employee wears a respirator as a result of his or her exposure to formaldehyde, the physician's opinion must also contain a statement regarding the suitability of the employee to wear the type of respirator assigned. Finally, the physician must inform the employer that the employee

29 CFR Ch. XVII (7-1-99 Edition)

7. Have you ever been told you had hepatitis?

8. Have you ever been told that you had cir-

9. Have you ever been told that you had can-

10. Have you ever had arthritis or joint pain?

11. Have you ever been told that you had

12. Have you ever had a heart attack or heart

B-1. Medical History Update

1. Have you been in the hospital as a patient

2. Have you been under the care of a physi-

3. Is there any change in your breathing

any time within the past year?

cian during the past year?

Yes \square No \square

cer? Yes □ No □

trouble?

high blood pressure?

If so, for what condition?

If so, for what condition?

rhosis? Yes □ No □

§ 1910.1048

has been told the results of the medical examination and of any medical conditions which require further explanation or treatment. This written opinion is not to contain any information on specific findings or diagnoses unrelated to occupational exposure to formaldehyde.

The purpose in requiring the examining physician to supply the employer with a written opinion is to provide the employer with a medical basis to assist the employer in placing employees initially, in assuring that their health is not being inpaired by formaldehyde, and to assess the employee's ability to use any required protective equipment.

APPENDIX D TO \$1910.1048—NONMANDA-TORY MEDICAL DISEASE QUESTION-NAIRE

A. Identification

Plant Name
Date
Employee Name
S.S. #
Job Title
Birthdate:
Age:
Sex:
Height:
Weight:
B. Medical History
1. Have you ever been in the hospital as a pa-
tient?
Yes No I
If yes, what kind of problem were you having?
2. Have you ever had any kind of operation?
Yes 🗆 No 🗆
If yes, what kind?
3. Do you take any kind of medicine regularly?
Yes □ No □
If yes, what kind?
4. Are you allergic to any drugs, foods, or chemicals?

5. Have you ever been told that you have asthma, hayfever, or sinusitis? Yes \square No \square

If yes, what kind of allergy is it?

What causes the allergy?

Yes □ No □

6. Have you ever been told that you have emphysema, bronchitis, or any other respiratory problems?
Yes □ No □

since last year?
Yes □ No □
Better?
Worse?
No change?
If change, do you know why? _____

4. Is your general health different this year from last year?Yes □ No □If different, in what way? _____

5. Have you in the past year or are you now

taking any medication on a regular basis?
Yes □ No □
Name Rx
Condition being treated _____

C. Occupational History

- 1. How long have you worked for your present employer?
- What jobs have you held with this employer? Include job title and length of time in each job.
- 3. In each of these jobs, how many hours a day were you exposed to chemicals?
- 4. What chemicals have you worked with most of the time?
- 5. Have you ever noticed any type of skin rash you feel was related to your work?

378

Yes □ No □ 6. Have you ever noticed that any kind of chemical makes you cough? Yes □ No □ Wheeze? Yes □ No □ Become short of breath or cause your chest to become tight? Yes □ No □ 7. Are you exposed to any dust or chemicals at home? Yes □ No □ If yes, explain:	 3. Do you wear glasses or contact lenses? Yes □ No □ 4. Do you get any physical exercise other than that required to do your job? Yes □ No □ If so, explain: □ 5. Do you have any hobbies or "side jobs' that require you to use chemicals, such as furniture stripping, sand blasting, in sulation or manufacture of urethand foam, furniture, etc? Yes □ No □
8. In other jobs, have you ever had exposure to: Wood dust?	If so, please describe, giving type of business or hobby, chemicals used and length of exposures.
Yes □ No □ Nickel or chromium? Yes □ No □ Silica (foundry, sand blasting)? Yes □ No □ Arsenic or asbestos? Yes □ No □ Organic solvents? Yes □ No □ Urethane foams?	E. Symptoms Questionnaire 1. Do you ever have any shortness of breath? Yes □ No □ If yes, do you have to rest after climbing several flights of stairs? Yes □ No □ If yes, if you walk on the level with people your own age, do you walk slower than they do?
Yes □ No □ C-I. Occupational History Update 1. Are you working on the same job this year as you were last year? Yes □ No □ If not, how has your job changed?	Yes □ No □ If yes, if you walk slower than a norma pace, do you have to limit the distance that you walk? Yes □ No □ If yes, do you have to stop and rest while bathing or dressing?
2. What chemicals are you exposed to on your job?	Yes □ No □ 2. Do you cough as much as three months out of the year?
3. How many hours a day are you exposed to chemicals?	Yes □ No □ If yes, have you had this cough for more thar two years? Yes □ No □
4. Have you noticed any skin rash within the past year you feel was related to your work? Yes □ No □	If yes, do you ever cough anything up from chest? Yes □ No □ 3. Do you ever have a feeling of smothering
If so, explain circumstances: 5. Have you noticed that any chemical makes you cough, be short of breath, or	unable to take a deep breath, or tight ness in your chest? Yes □ No □ If yes, do you notice that this on any par
wheeze? Yes □ No □ If so, can you identify it?	ticular day of the week? Yes □ No □ If yes, what day or the week? Yes □ No □
D. Miscellaneous	If yes, do you notice that this occurs at any particular place?
1. Do you smoke? Yes □ No □ If so, how much and for how long? □ □ □ □ □	Yes □ No □ If yes, do you notice that this is worse after you have returned to work after being of for several days? Yes □ No □
Pipe Cigars Cigarettes 2. Do you drink alcohol in any form?	 4. Have you ever noticed any wheezing ir your chest? Yes □ No □
Yes □ No □ If so, how much, how long, and how often?	If yes, is this only with colds or other infections? Yes \(\text{No} \) \\ \end{No} \(\text{No} \(\text{No} \(\text{No} \(\text{No} \(\text{No} \(\text{No} \) \\ \end{No} \(\text{No} \(\text{No} \(\text{No} \(\text{No} \(\text{No} \) \\ \end{No} \(\text{No} \(\text{No} \(\text{No} \) \\ \end{No} \(\text{No} \(\text{No} \(\text{No} \) \\ \end{No} \(

§ 1910.1050	29 CFR Ch. XVII (7-1-99 Edition)
Is this caused by exposure to any kind of dust or other material? Yes □ No □ If yes, what kind?	Yes □ No □ 22. Do you ever have cracking or bleeding of the skin on your hands? Yes □ No □ 23. Are you under a physician's care? Yes □ No □ If yes, for what are you being treated? 24. Do you have any shyrical complaints
6. Have you noticed any sore or burning throat or itchy or burning nose when you are at work?	24. Do you have any physical complaints today? Yes □ No □ If yes, explain?
Yes 🗆 No 🗆 If so, explain circumstances:	25. Do you have other health conditions not covered by these questions? Yes □ No □
7. Have you noticed any stuffiness or dryness of your nose? Yes □ No □	If yes, explain:
 B. Do you ever have swelling of the eyelids or face? Yes □ No □ D. Have you ever been jaundiced? 	[57 FR 22310, May 27, 1992; 57 FR 27161, June 18, 1992; 61 FR 5508, Feb. 13, 1996; 63 FR 1292, Jan. 8, 1998; 63 FR 20099, Apr. 23, 1998]
Yes □ No □ If yes, was this accompanied by any pain?	§ 1910.1050 Methylenedianiline.
ryes □ No □ 10. Have you ever had a tendency to bruise easily or bleed excessively? Yes □ No □	(a) Scope and application. (1) This section applies to all occupational exposures to MDA, Chemical Abstracts

12. Do you have frequent episodes of nervousness or irritability?

11. Do you have frequent headaches that are

If yes, do they occur at any particular time

not relieved by aspirin or tylenol?

Yes □ No □

Yes \square No \square

Yes □ No □

of the day or week?

If yes, when do they occur?

13. Do you tend to have trouble concentrating or remembering?

Yes \square No \square

14. Do you ever feel dizzy, light-headed, excessively drowsy or like you have been drugged?

Yes \square No \square

15. Does your vision ever become blurred? Yes 🗆 No 🗆

- 16. Do you have numbness or tingling of the hands or feet or other parts of your body? Yes □ No □
- 17. Have you ever had chronic weakness or fatigue?

Yes □ No □

18. Have you ever had any swelling of your feet or ankles to the point where you could not wear your shoes?

Yes \square No \square

19. Are you bothered by heartburn or indigestion?

Yes □ No □

- 20. Do you ever have itching, dryness, or peeling and scaling of the hands? Yes \square No \square
- 21. Do you ever have a burning sensation in the hands, or reddening of the skin?

the skin on your hands?
'es □ No □
3. Are you under a physician's care?
'es □ Ño □
f yes, for what are you being treated?
4. Do you have any physical complaints
today?

3 FR 20099, Apr. 23, 1998] Methylenedianiline.

- and application. (1) This secs to all occupational expo-MDA, Chemical Abstracts Service Registry No. 101-77-9, except as provided in paragraphs (a)(2) through (a) (7) of this section.
- (2) Except as provided in paragraphs (a)(8) and (e)(5) of this section, this section does not apply to the processing, use, and handling of products containing MDA where initial monitoring indicates that the product is not capable of releasing MDA in excess of the action level under the expected conditions of processing, use, and handling which will cause the greatest possible release; and where no "dermal exposure to MDA" can occur.
- (3) Except as provided in paragraph (a)(8) of this section, this section does not apply to the processing, use, and handling of products containing MDA where objective data are reasonably relied upon which demonstrate the product is not capable of releasing MDA under the expected conditions of processing, use, and handling which will cause the greatest possible release; and where no "'dermal exposure to MDA" can occur.
- (4) This section does not apply to the storage, transportation, distribution or sale of MDA in intact containers sealed in such a manner as to contain the MDA dusts, vapors, or liquids, except for the provisions of 29 CFR 1910.1200 and paragraph (d) of this section.

- (5) This section does not apply to the construction industry as defined in 29 CFR 1910.12(b). (Exposure to MDA in the construction industry is covered by 29 CFR 1926 60)
- (6) Except as provided in paragraph (a)(8) of this section, this section does not apply to materials in any form which contain less than 0.1% MDA by weight or volume.
- (7) Except as provided in paragraph (a)(8) of this section, this section does not apply to "finished articles containing MDA."
- (8) Where products containing MDA are exempted under paragraphs (a)(2) through (a)(7) of this section, the employer shall maintain records of the initial monitoring results or objective data supporting that exemption and the basis for the employer's reliance on the data, as provided in the record-keeping provision of paragraph (n) of this section.
- (b) *Definitions*. For the purpose of this section, the following definitions shall apply:

Action level means a concentration of airborne MDA of 5 ppb as an eight (8)-hour time-weighted average.

Assistant Secretary means the Assistant Secretary of Labor for Occupational Safety and Health, U.S. Department of Labor, or designee.

Authorized person means any person specifically authorized by the employer whose duties require the person to enter a regulated area, or any person entering such an area as a designated representative of employees, for the purpose of exercising the right to observe monitoring and measuring procedures under paragraph (o) of this section, or any other person authorized by the Act or regulations issued under the Act.

Container means any barrel, bottle, can, cylinder, drum, reaction vessel, storage tank, commercial packaging or the like, but does not include piping systems.

Dermal exposure to MDA occurs where employees are engaged in the handling, application or use of mixtures or materials containing MDA, with any of the following non-airborne forms of MDA:

(i) Liquid, powdered, granular, or flaked mixtures containing MDA in

concentrations greater than 0.1% by weight or volume; and

(ii) Materials other than "finished articles" containing MDA in concentrations greater than 0.1% by weight or volume.

Director means the Director of the National Institute for Occupational Safety and Health, U.S. Department of Health and Human Services, or designee.

Emergency means any occurrence such as, but not limited to, equipment failure, rupture of containers, or failure of control equipment which results in an unexpected and potentially hazardous release of MDA.

Employee exposure means exposure to MDA which would occur if the employee were not using respirators or protective work clothing and equipment.

Finished article containing MDA is defined as a manufactured item:

- (i) Which is formed to a specific shape or design during manufacture;
- (ii) Which has end use function(s) dependent in whole or part upon its shape or design during end use; and
- (iii) Where applicable, is an item which is fully cured by virtue of having been subjected to the conditions (temperature, time) necessary to complete the desired chemical reaction.
- 4.4 Methylenedianiline or MDA means the chemical, 4,4'-diaminodiphenylmethane, Chemical Abstract Service Registry number 101–77–9, in the form of a vapor, liquid, or solid. The definition also includes the salts of MDA.

Regulated areas means areas where airborne concentrations of MDA exceed or can reasonably be expected to exceed, the permissible exposure limits, or where dermal exposure to MDA can occur.

STEL means short term exposure limit as determined by any 15 minute sample period.

- (c) Permissible exposure limits (PEL). The employer shall assure that no employee is exposed to an airborne concentration of MDA in excess of ten parts per billion (10 ppb) as an 8-hour time-weighted average or a STEL of 100 ppb.
- (d) *Emergency situations*—(1) *Written plan.* (i) A written plan for emergency

situations shall be developed for each workplace where there is a possibility of an emergency. Appropriate portions of the plan shall be implemented in the event of an emergency.

- (ii) The plan shall specifically provide that employees engaged in correcting emergency conditions shall be equipped with the appropriate personal protective equipment and clothing as required in paragraphs (h) and (i) of this section until the emergency is abated.
- (iii) The plan shall specifically include provisions for alerting and evacuating affected employees as well as the elements prescribed in 29 CFR 1910.38, "Employee emergency plans and fire prevention plans."
- (2) Alerting employees. Where there is the possibility of employee exposure to MDA due to an emergency, means shall be developed to alert promptly those employees who have the potential to be directly exposed. Affected employees not engaged in correcting emergency conditions shall be evacuated immediately in the event that an emergency occurs. Means shall also be developed and implemented for alerting other employees who may be exposed as a result of the emergency.
- (e) Exposure monitoring—(1) General. (i) Determinations of employee exposure shall be made from breathing zone air samples that are representative of each employee's exposure to airborne MDA over an eight (8) hour period. Determination of employee exposure to the STEL shall be made from breathing zone air samples collected over a 15 minute sampling period.
- (ii) Representative employee exposure shall be determined on the basis of one or more samples representing full shift exposure for each shift for each job classification in each work area where exposure to MDA may occur.
- (iii) Where the employer can document that exposure levels are equivalent for similar operations in different work shifts, the employer shall only be required to determine representative employee exposure for that operation during one shift.
- (2) *Initial monitoring.* Each employer who has a workplace or work operation covered by this standard shall perform initial monitoring to determine accu-

rately the airborne concentrations of MDA to which employees may be exposed.

- (3) Periodic monitoring and monitoring frequency. (i) If the monitoring required by paragraph (e)(2) of this section reveals employee exposure at or above the action level, but at or below the PELs, the employer shall repeat such representative monitoring for each such employee at least every six (6) months.
- (ii) If the monitoring required by paragraph (e)(2) of this section reveals employee exposure above the PELs, the employer shall repeat such monitoring for each such employee at least every three (3) months.
- (iii) The employer may alter the monitoring schedule from every three months to every six months for any employee for whom two consecutive measurements taken at least 7 days apart indicate that the employee exposure has decreased to below the TWA but above the action level.
- (4) Termination of monitoring. (i) If the initial monitoring required by paragraph (e)(2) of this section reveals employee exposure to be below the action level, the employer may discontinue the monitoring for that employee, except as otherwise required by paragraph (e)(5) of this section.
- (ii) If the periodic monitoring required by paragraph (e)(3) of this section reveals that employee exposures, as indicated by at least two consecutive measurements taken at least 7 days apart, are below the action level the employer may discontinue the monitoring for that employee, except as otherwise required by paragraph (e)(5) of this section.
- (5) Additional monitoring. The employer shall institute the exposure monitoring required under paragraphs (e)(2) and (e)(3) of this section when there has been a change in production process, chemicals present, control equipment, personnel, or work practices which may result in new or additional exposures to MDA, or when the employer has any reason to suspect a change which may result in new or additional exposures.
- (6) Accuracy of monitoring. Monitoring shall be accurate, to a confidence level of 95 percent, to within plus or minus

25 percent for airborne concentrations of MDA.

- (7) Employee notification of monitoring results. (i) The employer shall, within 15 working days after the receipt of the results of any monitoring performed under this standard, notify each employee of these results, in writing, either individually or by posting of results in an appropriate location that is accessible to affected employees.
- (ii) The written notification required by paragraph (e)(7)(i) of this section shall contain the corrective action being taken by the employer to reduce the employee exposure to or below the PELs, wherever the PELs are exceeded.
- (8) Visual monitoring. The employer shall make routine inspections of employee hands, face and forearms potentially exposed to MDA. Other potential dermal exposures reported by the employee must be referred to the appropriate medical personnel for observation. If the employer determines that the employee has been exposed to MDA the employer shall:
- (i) Determine the source of exposure; (ii) Implement protective measures
- to correct the hazard; and (iii) Maintain records of the corrective actions in accordance with para-
- graph (n) of this section.
- (f) Regulated areas—(1) Establishment— (i) Airborne exposures. The employer shall establish regulated areas where airborne concentrations of MDA exceed or can reasonably be expected to exceed, the permissible exposure limits.
- (ii) Dermal exposures. Where employees are subject to dermal exposure to MDA the employer shall establish those work areas as regulated areas.
- (2) Demarcation. Regulated areas shall be demarcated from the rest of the workplace in a manner that minimizes the number of persons potentially ex-
- (3) Access. Access to regulated areas shall be limited to authorized persons.
- (4) Personal protective equipment and clothing. Each person entering a regulated area shall be supplied with, and required to use, the appropriate personal protective clothing and equipment in accordance with paragraphs (h) and (i) of this section.
- (5) Prohibited activities. The employer shall ensure that employees do not eat,

- drink, smoke, chew tobacco or gum, or apply cosmetics in regulated areas.
- (g) Methods of compliance—(1) Engineering controls and work practices. (i) The employer shall institute engineering controls and work practices to reduce and maintain employee exposure to MDA at or below the PELs except to the extent that the employer can establish that these controls are not feasible or where the provisions of paragraph (g)(1)(ii) or (h)(1) (i) through (iv)of this section apply.
- (ii) Wherever the feasible engineering controls and work practices which can be instituted are not sufficient to reduce employee exposure to or below the PELs, the employer shall use them to reduce employee exposure to the lowest levels achievable by these controls and shall supplement them by the use of respiratory protective devices which comply with the requirements of paragraph (h) of this section.
- (2) Compliance program. (i) The employer shall establish and implement a written program to reduce employee exposure to or below the PELs by means of engineering and work practice controls, as required by paragraph (g)(1) of this section, and by use of respiratory protection where permitted under this section. The program shall include a schedule for periodic maintenance (e.g., leak detection) and shall include the written plan for emergency situations as specified in paragraph (d) of this section.
- (ii) Upon request this written program shall be furnished for examination and copying to the Assistant Secretary, the Director, affected employees, and designated employee representatives. The employer shall review and, as necessary, update such plans at least once every 12 months to make certain they reflect the current status of the program.
- (3) Employee rotation. Employee rotation shall not be permitted as a means of reducing exposure.
- (h) Respiratory protection—(1) General. For employees who use respirators required by this section, the employer must provide respirators that comply with the requirements of this paragraph. Respirators must be used during:

- (i) Periods necessary to install or implement feasible engineering and work-practice controls.
- (ii) Work operations for which the employer establishes that engineering and work-practice controls are not feasible.
- (iii) Work operations for which feasible engineering and work-practice controls are not yet sufficient to reduce employee exposure to or below the PEL.
- (iv) Emergencies.
- (2) Respirator program. The employer must implement a respiratory protection program in accordance with 29 CFR 1910.134 (b) through (d) (except (d)(1)(iii)), and (f) through (m).
- (3) Respirator selection. (i) The employer must select, and ensure that employees use, the appropriate respirator from Table 1 in this section.

TABLE 1—RESPIRATORY PROTECTION FOR MDA

Airborne concentration of MDA or condition of use	Respirator type
a. Less than or equal to 10 × PEL	(1) Half-Mask Respirator with HEPA¹ Cartridge.² (1) Full facepiece Respirator with HEPA¹ Cartridge or Canister.² (1) Full facepiece powered air-purifying respirator with HEPA¹ cartridges.² (1) Self-contained breathing apparatus with full facepiece in positive pressure mode.
e. Escape	 (2) Full facepiece positive pressure demand supplied-air respirator with auxiliary self-contained air supply. (1) Any full facepiece air-purifying respirator with HEPA¹ cartridges;² (2) Any positive pressure or continuous flow self-contained breathing apparatus
f. Firefighting	with full facepiece or hood. Full facepiece self-contained breathing apparatus in positive pressure demand mode.

Note: Respirators assigned for higher environmental concentrations may be used at lower concentrations.

1 High Efficiency Particulate in Air filter (HEPA) means a filter that is at least 99.97 percent efficient against mono-dispersed particles of 0.3 micrometers or larger.

²Combination HEPA/Organic Vapor Cartridges shall be used whenever MDA in liquid form or a process requiring heat is used.

- (ii) Any employee who cannot use a negative-pressure respirator must be given the option of using a positive-pressure respirator, or a supplied-air respirator operated in the continuous-flow or pressure-demand mode.
- (i) Protective work clothing and equipment—(1) Provision and use. Where employees are subject to dermal exposure to MDA, where liquids containing MDA can be splashed into the eyes, or where airborne concentrations of MDA are in excess of the PEL, the employer shall provide, at no cost to the employee, and ensure that the employee uses, appropriate protective work clothing and equipment which prevent contact with MDA such as, but not limited to:
- (i) Aprons, coveralls or other full-body work clothing;
- (ii) Gloves, head coverings, and foot coverings; and
- (iii) Face shields, chemical goggles; or
- (iv) Other appropriate protective equipment which comply with §1910.133.

- (2) Removal and storage. (i) The employer shall ensure that, at the end of their work shift, employees remove MDA-contaminated protective work clothing and equipment that is not routinely removed throughout the day in change rooms provided in accordance with the provisions established for change rooms.
- (ii) The employer shall ensure that, during their work shift, employees remove all other MDA-contaminated protective work clothing or equipment before leaving a regulated area.
- (iii) The employer shall ensure that no employee takes MDA-contaminated work clothing or equipment out of the change room, except those employees authorized to do so for the purpose of laundering, maintenance, or disposal.
- (iv) MDA-contaminated work clothing or equipment shall be placed and stored in closed containers which prevent dispersion of the MDA outside the container.
- (v) Containers of MDA-contaminated protective work clothing or equipment which are to be taken out of change

rooms or the workplace for cleaning, maintenance, or disposal, shall bear labels warning of the hazards of MDA.

- (3) Cleaning and replacement. (i) The employer shall provide the employee with clean protective clothing and equipment. The employer shall ensure that protective work clothing or equipment required by this paragraph is cleaned, laundered, repaired, or replaced at intervals appropriate to maintain its effectiveness.
- (ii) The employer shall prohibit the removal of MDA from protective work clothing or equipment by blowing, shaking, or any methods which allow MDA to re-enter the workplace.
- (iii) The employer shall ensure that laundering of MDA-contaminated clothing shall be done so as to prevent the release of MDA in the workplace.
- (iv) Any employer who gives MDA-contaminated clothing to another person for laundering shall inform such person of the requirement to prevent the release of MDA.
- (v) The employer shall inform any person who launders or cleans protective clothing or equipment contaminated with MDA of the potentially harmful effects of exposure.
- (vi) MDA-contaminated clothing shall be transported in properly labeled, sealed, impermeable bags or containers.
- (j) Hygiene facilities and practices—(1) Change rooms. (i) The employer shall provide clean change rooms for employees, who must wear protective clothing, or who must use protective equipment because of their exposure to MDA.
- (ii) Change rooms must be equipped with separate storage for protective clothing and equipment and for street clothes which prevents MDA contamination of street clothes.
- (2) Showers. (i) The employer shall ensure that employees, who work in areas where there is the potential for exposure resulting from airborne MDA (e.g., particulates or vapors) above the action level, shower at the end of the work shift.
- (A) Shower facilities required by this paragraph shall comply with §1910.141(d)(3).
- (B) The employer shall ensure that employees who are required to shower

pursuant to the provisions contained herein do not leave the workplace wearing any protective clothing or equipment worn during the work shift.

- (ii) Where dermal exposure to MDA occurs, the employer shall ensure that materials spilled or deposited on the skin are removed as soon as possible by methods which do not facilitate the dermal absorption of MDA.
- (3) Lunch facilities—(i) Availability and construction. (A) Whenever food or beverages are consumed at the worksite and employees are exposed to MDA at or above the PEL or are subject to dermal exposure to MDA the employer shall provide readily accessible lunch areas.
- (B) Lunch areas located within the workplace and in areas where there is the potential for airborne exposure to MDA at or above the PEL shall have a positive pressure, temperature controlled, filtered air supply.
- (C) Lunch areas may not be located in areas within the workplace where the potential for dermal exposure to MDA exists.
- (ii) The employer shall ensure that employees who have been subjected to dermal exposure to MDA or who have been exposed to MDA above the PEL wash their hands and faces with soap and water prior to eating, drinking, smoking, or applying cosmetics.
- (iii) The employer shall ensure that employees exposed to MDA do not enter lunch facilities with MDA-contaminated protective work clothing or equipment.
- (k) Communication of hazards to employees—(1) Signs and labels. (i) The employer shall post and maintain legible signs demarcating regulated areas and entrances or accessways to regulated areas that bear the following legend:

DANGER

MDA MAY CAUSE CANCER LIVER TOXIN AUTHORIZED PERSONNEL ONLY RESPIRATORS AND PROTECTIVE CLOTHING

MAY BE REQUIRED TO BE WORN IN THIS AREA

(ii) The employer shall ensure that labels or other appropriate forms of warning are provided for containers of MDA within the workplace. The labels shall comply with the requirements of

29 CFR 1910.1200(f) and shall include the following legend:

(A) For Pure MDA

DANGER CONTAINS MDA MAY CAUSE CANCER LIVER TOXIN

(B) For mixtures containing MDA

DANGER CONTAINS MDA CONTAINS MATERIALS WHICH MAY CAUSE CANCER LIVER TOXIN

- (2) Material safety data sheets (MSDS). (i) Employers shall obtain or develop, and shall provide access to their employees, to a material safety data sheet (MSDS) for MDA. In meeting this obligation, employers shall make appropriate use of the information found in Appendices A and B.
- (ii) Employers who are manufacturers or importers shall:
- (A) Comply with paragraph (k) (1) (ii) of this section as appropriate, and
- (B) Comply with the requirement in OSHA's Hazard Communication standard, 29 CFR 1910.1200, that they deliver to downstream employers an MSDS for MDA
- (3) Information and training. (i) The employer shall provide employees with information and training on MDA, in accordance with 29 CFR 1910.1200(h), at the time of initial assignment and at least annually thereafter.
- (ii) In addition to the information required under 29 CFR 1910.1200, the employer shall:
- (Å) Provide an explanation of the contents of this section, including appendices A and B, and indicate to employees where a copy of the standard is available:
- (B) Describe the medical surveillance program required under paragraph (m) of this section, and explain the information contained in Appendix C; and
- (C) Describe the medical removal provision required under paragraph (m) of this section.
- (4) Access to training materials. (i) The employer shall make readily available to all affected employees, without cost, all written materials relating to the employee training program, including a copy of this regulation.

- (ii) The employer shall provide to the Assistant Secretary and the Director, upon request, all information and training materials relating to the employee information and training program.
- (l) *Housekeeping.* (1) All surfaces shall be maintained as free as practicable of visible accumulations of MDA.
- (2) The employer shall institute a program for detecting MDA leaks, spills, and discharges, including regular visual inspections of operations involving liquid or solid MDA.
- (3) All leaks shall be repaired and liquid or dust spills cleaned up promptly.
- (4) Surfaces contaminated with MDA may not be cleaned by the use of compressed air.
- (5) Shoveling, dry sweeping, and other methods of dry clean-up of MDA may be used where HEPA-filtered vacuuming and/or wet cleaning are not feasible or practical.
- (6) Waste, scrap, debris, bags, containers, equipment, and clothing contaminated with MDA shall be collected and disposed of in a manner to prevent the re-entry of MDA into the workplace.
- (m) Medical surveillance—(1) General. (i) The employer shall make available a medical surveillance program for employees exposed to MDA:
- (A) Employees exposed at or above the action level for 30 or more days per year;
- (B) Employees who are subject to dermal exposure to MDA for 15 or more days per year;
- (C) Employees who have been exposed in an emergency situation;
- (D) Employees whom the employer, based on results from compliance with paragraph (e)(8) of this section, has reason to believe are being dermally exposed; and
- (E) Employees who show signs or symptoms of MDA exposure.
- (ii) The employer shall ensure that all medical examinations and procedures are performed by, or under the supervision of, a licensed physician, at a reasonable time and place, and provided without cost to the employee.
- (2) Initial examinations. (i) Within 150 days of the effective date of this standard, or before the time of initial assignment, the employer shall provide each

employee covered by paragraph (m)(1)(i) of this section with a medical examination including the following elements:

- (A) A detailed history which includes:
- (1) Past work exposure to MDA or any other toxic substances;
- (2) A history of drugs, alcohol, tobacco, and medication routinely taken (duration and quantity); and
- (3) A history of dermatitis, chemical skin sensitization, or previous hepatic disease.
- (B) A physical examination which includes all routine physical examination parameters, skin examination, and signs of liver disease.
 - (C) Laboratory tests including:
 - (1) Liver function tests and
 - (2) Urinalysis.
- (D) Additional tests as necessary in the opinion of the physician.
- (ii) No initial medical examination is required if adequate records show that the employee has been examined in accordance with the requirements of this section within the previous six months prior to the effective date of this standard or prior to the date of initial assignment.
- (3) Periodic examinations. (i) The employer shall provide each employee covered by this section with a medical examination at least annually following the initial examination. These periodic examinations shall include at least the following elements:
- (A) A brief history regarding any new exposure to potential liver toxins, changes in drug, tobacco, and alcohol intake, and the appearance of physical signs relating to the liver, and the skin;
- (B) The appropriate tests and examinations including liver function tests and skin examinations; and
- (C) Appropriate additional tests or examinations as deemed necessary by the physician.
- (ii) If in the physicians' opinion the results of liver function tests indicate an abnormality, the employee shall be removed from further MDA exposure in accordance with paragraph (m)(9) of this section. Repeat liver function tests shall be conducted on advice of the physician.

- (4) Emergency examinations. If the employer determines that the employee has been exposed to a potentially hazardous amount of MDA in an emergency situation as addressed in paragraph (d) of this section, the employer shall provide medical examinations in accordance with paragraphs (m)(3)(i) and (ii) of this section. If the results of liver function testing indicate an abnormality, the employee shall be removed in accordance with paragraph (m)(9) of this section. Repeat liver function tests shall be conducted on the advice of the physician. If the results of the tests are normal, tests must be repeated two to three weeks from the initial testing. If the results of the second set of tests are normal and, on the advice of the physician, no additional testing is required.
- (5) Additional examinations. Where the employee develops signs and symptoms associated with exposure to MDA, the employer shall provide the employee with an additional medical examination including a liver function test. Repeat liver function tests shall be conducted on the advice of the physician. If the results of the tests are normal, tests must be repeated two to three weeks from the initial testing. If the results of the second set of tests are normal and, on the advice of the physician, no additional testing is required.
- (6) Multiple physician review mechanism. (i) If the employer selects the initial physician who conducts any medical examination or consultation provided to an employee under this section, and the employee has signs or symptoms of occupational exposure to MDA (which could include an abnormal liver function test), and the employee disagrees with the opinion of the examining physician, and this opinion could affect the employee's job status, the employee may designate an appropriate, mutually acceptable second physician:
- (A) To review any findings, determinations, or recommendations of the initial physician; and
- (B) To conduct such examinations, consultations, and laboratory tests as the second physician deems necessary to facilitate this review.
- (ii) The employer shall promptly notify an employee of the right to seek a

second medical opinion after each occasion that an initial physician conducts a medical examination or consultation pursuant to this section. The employer may condition its participation in, and payment for, the multiple physician review mechanism upon the employee doing the following within fifteen (15) days after receipt of the foregoing notification, or receipt of the initial physician's written opinion, whichever is later:

- (A) The employee informing the employer that he or she intends to seek a second medical opinion, and
- (B) The employee initiating steps to make an appointment with a second physician.
- (iii) If the findings, determinations, or recommendations of the second physician differ from those of the initial physician, then the employer and the employee shall assure that efforts are made for the two physicians to resolve any disagreement.
- (iv) If the two physicians have been unable to resolve quickly their disagreement, then the employer and the employee through their respective physicians shall designate a third physician;
- (A) To review any findings, determinations, or recommendations of the prior physicians; and
- (B) To conduct such examinations, consultations, laboratory tests, and discussions with the prior physicians as the third physician deems necessary to resolve the disagreement of the prior physicians.
- (v) The employer shall act consistent with the findings, determinations, and recommendations of the third physician, unless the employer and the employee reach an agreement which is otherwise consistent with the recommendations of at least one of the three physicians.
- (7) Information provided to the examining and consulting physicians. (i) The employer shall provide the following information to the examining physician:
- (A) A copy of this regulation and its appendices;
- (B) A description of the affected employee's duties as they relate to the employee's potential exposure to MDA;

- (C) The employee's current actual or representative MDA exposure level;
- (D) A description of any personal protective equipment used or to be used; and
- (E) Information from previous employment-related medical examinations of the affected employee.
- (ii) The employer shall provide the foregoing information to a second physician under this section upon request either by the second physician, or by the employee.
- (8) Physician's written opinion. (i) For each examination under this section, the employer shall obtain, and provide the employee with a copy of, the examining physician's written opinion within 15 days of its receipt. The written opinion shall include the following:
- (A) The occupationally-pertinent results of the medical examination and tests:
- (B) The physician's opinion concerning whether the employee has any detected medical conditions which would place the employee at increased risk of material impairment of health from exposure to MDA;
- (C) The physician's recommended limitations upon the employee's exposure to MDA or upon the employee's use of protective clothing or equipment and respirators; and
- (D) A statement that the employee has been informed by the physician of the results of the medical examination and any medical conditions resulting from MDA exposure which require further explanation or treatment.
- (ii) The written opinion obtained by the employer shall not reveal specific findings or diagnoses unrelated to occupational exposures.
- (9) Medical removal—(i) Temporary medical removal of an employee—(A) Temporary removal resulting from occupational exposure. The employee shall be removed from work environments in which exposure to MDA is at or above the action level or where dermal exposure to MDA may occur, following an initial examination (paragraph (m)(2) of this section), periodic examinations (paragraph (m)(3) of this section), an emergency situation paragraph (m)(4) of this section, or an additional examination (paragraph (m)(5) of this section) in the following circumstances:

- (1) When the employee exhibits signs and/or symptoms indicative of acute exposure to MDA; or
- (2) When the examining physician determines that an employee's abnormal liver function tests are not associated with MDA exposure but that the abnormalities may be exacerbated as a result of occupational exposure to MDA.
- (B) Temporary removal due to a final medical determination. (1) The employer shall remove an employee from work environments in which exposure to MDA is at or above the action level or where dermal exposure to MDA may occur, on each occasion that there is a final medical determination or opinion that the employee has a detected medical condition which places the employee at increased risk of material impairment to health from exposure to MDA.
- (2) For the purposes of this section, the phrase "final medical determination" shall mean the outcome of the physician review mechanism used pursuant to the medical surveillance provisions of this section.
- (3) Where a final medical determination results in any recommended special protective measures for an employee, or limitations on an employee's exposure to MDA, the employer shall implement and act consistent with the recommendation.
- (ii) Return of the employee to former job status. (A) The employer shall return an employee to his or her former job status:
- (1) When the employee no longer shows signs or symptoms of exposure to MDA, or upon the advice of the physician
- (2) When a subsequent final medical determination results in a medical finding, determination, or opinion that the employee no longer has a detected medical condition which places the employee at increased risk of material impairment to health from exposure to MDA.
- (B) For the purposes of this section, the requirement that an employer return an employee to his or her former job status is not intended to expand upon or restrict any rights an employee has or would have had, absent temporary medical removal, to a specific job classification or position

- under the terms of a collective bargaining agreement.
- (iii) Removal of other employee special protective measure or limitations. The employer shall remove any limitations placed on an employee, or end any special protective measures provided to an employee, pursuant to a final medical determination, when a subsequent final medical determination indicates that the limitations or special protective measures are no longer necessary.
- (iv) Employer options pending a final medical determination. Where the physician review mechanism used pursuant to the medical surveillance provisions of this section, has not yet resulted in a final medical determination with respect to an employee, the employer shall act as follows:
- (A) Removal. The employer may remove the employee from exposure to MDA, provide special protective measures to the employee, or place limitations upon the employee, consistent with the medical findings, determinations, or recommendations of any of the physicians who have reviewed the employee's health status.
- (B) Return. The employer may return the employee to his or her former job status, and end any special protective measures provided to the employee, consistent with the medical findings, determinations, or recommendations of any of the physicians who have reviewed the employee's health status, with two exceptions.
- (1) If the initial removal, special protection, or limitation of the employee resulted from a final medical determination which differed from the findings, determinations, or recommendations of the initial physician; or
- (2) If the employee has been on removal status for the preceding six months as a result of exposure to MDA, then the employer shall await a final medical determination.
- (v) Medical removal protection benefits—(A) Provisions of medical removal protection benefits. The employer shall provide to an employee up to six (6) months of medical removal protection benefits on each occasion that an employee is removed from exposure to MDA or otherwise limited pursuant to this section.

- (B) Definition of medical removal protection benefits. For the purposes of this section, the requirement that an employer provide medical removal protection benefits means that the employer shall maintain the earnings, seniority, and other employment rights and benefits of an employee as though the employee had not been removed from normal exposure to MDA or otherwise limited.
- (C) Follow-up medical surveillance during the period of employee removal or limitations. During the period of time that an employee is removed from normal exposure to MDA or otherwise limited, the employer may condition the provision of medical removal protection benefits upon the employee's participation in follow-up medical surveillance made available pursuant to this section.
- (D) Workers' compensation claims. If a removed employee files a claim for workers' compensation payments for a MDA-related disability, then the employer shall continue to provide medical removal protection benefits pending disposition of the claim. To the extent that an award is made to the employee for earnings lost during the period of removal, the employer's medical removal protection obligation shall be reduced by such amount. The employer shall receive no credit for workers' compensation payments received by the employee for treatmentrelated expenses.
- (E) Other credits. The employer's obligation to provide medical removal protection benefits to a removed employee shall be reduced to the extent that the employee receives compensation for earnings lost during the period of removal either from a publicly or employer-funded compensation program, or receives income from non-MDA-related employment with any employer made possible by virtue of the employee's removal.
- (F) Employees who do not recover within the 6 months of removal. The employer shall take the following measures with respect to any employee removed from exposure to MDA:
- (1) The employer shall make available to the employee a medical examination pursuant to this section to ob-

tain a final medical determination with respect to the employee;

(2) The employer shall assure that the final medical determination obtained indicates whether or not the employee may be returned to his or her former job status, and, if not, what steps should be taken to protect the employee's health;

- (3) Where the final medical determination has not yet been obtained, or, once obtained indicates that the employee may not yet be returned to his or her former job status, the employer shall continue to provide medical removal protection benefits to the employee until either the employee is returned to former job status, or a final medical determination is made that the employee is incapable of ever safely returning to his or her former job status; and
- (4) Where the employer acts pursuant to a final medical determination which permits the return of the employee to his or her former job status, despite what would otherwise be an abnormal liver function test, later questions concerning removing the employee again shall be decided by a final medical determination. The employer need not automatically remove such an employee pursuant to the MDA removal criteria provided by this section.
- (vi) Voluntary removal or restriction of an employee. Where an employer, although not required by this section to do so, removes an employee from exposure to MDA or otherwise places limitations on an employee due to the effects of MDA exposure on the employee's medical condition, the employer shall provide medical removal protection benefits to the employee equal to that required by paragraph (m)(9)(v) of this section.
- (n) Recordkeeping—(1) Monitoring data for exempted employers. (i) Where as a result of the initial monitoring the processing, use, or handling of products made from or containing MDA are exempted from other requirements of this section under paragraph (a)(2) of this section, the employer shall establish and maintain an accurate record of monitoring relied on in support of the exemption.
- (ii) This record shall include at least the following information:

- (A) The product qualifying for exemption:
- (B) The source of the monitoring data (e.g., was monitoring performed by the employer or a private contractor):
- (C) The testing protocol, results of testing, and/or analysis of the material for the release of MDA;
- (D) A description of the operation exempted and how the data support the exemption (e.g., are the monitoring data representative of the conditions at the affected facility); and
- (E) Other data relevant to the operations, materials, processing, or employee exposures covered by the examplion
- (iii) The employer shall maintain this record for the duration of the employer's reliance upon such objective data.
- (2) Objective data for exempted employers. (i) Where the processing, use, or handling of products made from or containing MDA are exempted from other requirements of this section under paragraph (a) of this section, the employer shall establish and maintain an accurate record of objective data relied upon in support of the exemption.
- (ii) This record shall include at least the following information:
- (A) The product qualifying for exemption;
- (B) The source of the objective data;
- (C) The testing protocol, results of testing, and/or analysis of the material for the release of MDA;
- (D) A description of the operation exempted and how the data support the exemption; and
- (E) Other data relevant to the operations, materials, processing, or employee exposures covered by the exemption.
- (iii) The employer shall maintain this record for the duration of the employer's reliance upon such objective data.
- (3) Exposure measurements. (i) The employer shall establish and maintain an accurate record of all measurements required by paragraph (e) of this section, in accordance with 29 CFR 1910.20.
- (ii) This record shall include:
- (A) The dates, number, duration, and results of each of the samples taken, including a description of the proce-

- dure used to determine representative employee exposures;
- (B) Identification of the sampling and analytical methods used;
- (C) A description of the type of respiratory protective devices worn, if any; and
- (D) The name, social security number, job classification and exposure levels of the employee monitored and all other employees whose exposure the measurement is intended to represent.
- (iii) The employer shall maintain this record for at least 30 years, in accordance with 29 CFR 1910.20.
- (4) Medical surveillance. (i) The employer shall establish and maintain an accurate record for each employee subject to medical surveillance required by paragraph (m) of this section, in accordance with 29 CFR 1910.20.
 - (ii) This record shall include:
- (A) The name, social security number and description of the duties of the employee;
- (B) The employer's copy of the physician's written opinion on the initial, periodic, and any special examinations, including results of medical examination and all tests, opinions, and recommendations;
- (C) Results of any airborne exposure monitoring done for that employee and the representative exposure levels supplied to the physician; and
- (D) Any employee medical complaints related to exposure to MDA;
- (iii) The employer shall keep, or assure that the examining physician keeps, the following medical records:
- (Å) A copy of this standard and its appendices, except that the employer may keep one copy of the standard and its appendices for all employees provided the employer references the standard and its appendices in the medical surveillance record of each employee;
- (B) A copy of the information provided to the physician as required by any paragraphs in the regulatory text;
- (C) A description of the laboratory procedures and a copy of any standards or guidelines used to interpret the test results or references to the information:
- (D) A copy of the employee's medical and work history related to exposure to MDA; and

- (iv) The employer shall maintain this record for at least the duration of employment plus 30 years, in accordance with 29 CFR 1910.20.
- (5) Medical removals. (i) The employer shall establish and maintain an accurate record for each employee removed from current exposure to MDA pursuant to paragraph (m) of this section.
 - (ii) Each record shall include:
- (A) The name and social security number of the employee;
- (B) The date of each occasion that the employee was removed from current exposure to MDA as well as the corresponding date on which the employee was returned to his or her former job status;
- (C) A brief explanation of how each removal was or is being accomplished; and
- (D) A statement with respect to each removal indicating the reason for the removal.
- (iii) The employer shall maintain each medical removal record for at least the duration of an employee's employment plus 30 years.
- (6) Availability. (i) The employer shall assure that records required to be maintained by this section shall be made available, upon request, to the Assistant Secretary and the Director for examination and copying.
- (ii) Employee exposure monitoring records required by this section shall be provided upon request for examination and copying to employees, employee representatives, and the Assistant Secretary in accordance with 29 CFR 1910.20 (a)–(e) and (g)–(i).
- (iii) Employee medical records required by this section shall be provided upon request for examination and copying, to the subject employee, to anyone having the specific written consent of the subject employee, and to the Assistant Secretary in accordance with 29 CFR 1910.20.
- (7) Transfer of records. (i) The employer shall comply with the requirements involving transfer of records set forth in 29 CFR 1910.20(h).
- (ii) If the employer ceases to do business and there is no successor employer to receive and retain the records for the prescribed period, the employer shall notify the Director, at least 90 days prior to disposal, and transmit

the records to the Director if so requested by the Director within that period.

- (o) Observation of monitoring—(1) Employee observation. The employer shall provide affected employees, or their designated representatives, an opportunity to observe the measuring or monitoring of employee exposure to MDA conducted pursuant to paragraph (e) of this section.
- (2) Observation procedures. When observation of the measuring or monitoring of employee exposure to MDA requires entry into areas where the use of protective clothing and equipment or respirators is required, the employer shall provide the observer with personal protective clothing and equipment or respirators required to be worn by employees working in the area, assure the use of such clothing and equipment or respirators, and require the observer to comply with all other applicable safety and health procedures.
- (p) Effective date. This standard shall become effective September 9, 1992.
- (q) Appendices. The information contained in appendices A, B, C and D of this section is not intended by itself, to create any additional obligations not otherwise imposed by this standard nor detract from any existing obligation. The protocols for respiratory fit testing in appendix E of this section are mandatory.
- (r) Startup dates. Compliance with all obligations of this standard commence on the effective date except as follows:
- (1) Initial monitoring under paragraph (e)(2) of this section shall be completed as soon as possible but no later than December 8, 1992.
- (2) Medical examinations under paragraph (m) of this section shall be completed as soon as possible but no later than February 8, 1993.
- (3) Emergency plans required by paragraph (d) of this section shall be provided and available for inspection and copying as soon as possible but no later than January 7, 1993.
- (4) Initial training and education shall be completed as soon as possible but no later than January 7, 1993.
- (5) Hygiene and lunchroom facilities under paragraph (j) shall be in operation as soon as possible but no later than September 9, 1993.

- (6) Respiratory Protection required by paragraph (h) of this section shall be provided as soon as possible but no later than January 7, 1993.
- (7) Written compliance plans required by paragraph (g)(2) of this section shall be completed and available for inspection and copying as soon as possible but no later than January 7, 1993.
- (8) OSHA shall enforce the permissible exposure limits in paragraph (c) of this section no earlier than January 7, 1993.
- (9) Engineering controls needed to achieve the PELs must be in place September 9, 1993.
- (10) Personal protective clothing required by paragraph (i) of this section shall be available January 7, 1993.

APPENDIX A TO \$1910.1050—SUBSTANCE
DATA SHEET, FOR 4,4'METHYLENEDIANILINE

I. Substance Identification

- A. Substance: Methylenedianiline (MDA)
- B. Permissible Exposure:
- 1. Airborne: Ten parts per billion parts of air (10 ppb), time-weighted average (TWA) for an 8-hour workday and an action level of five parts per billion parts of air (5 ppb).
- 2. Dermal: Eye contact and skin contact with MDA are not permitted.
- C. Appearance and odor: White to tan solid; amine odor

II. Health Hazard Data

- A. Ways in which MDA affects your health. MDA can affect your health if you inhale it, or if it comes in contact with your skin or eyes. MDA is also harmful if you happen to swallow it. Do not get MDA in eyes, on skin, or on clothing.
- B. Effects of overexposure. 1. Short-term (acute) overexposure: Overexposure to MDA may produce fever, chills, loss of appetite, vomiting, jaundice. Contact may irritate skin, eyes and mucous membranes. Sensitization may occur.
- 2. Long-term (chronic) exposure. Repeated or prolonged exposure to MDA, even at relatively low concentrations, may cause cancer. In addition, damage to the liver, kidneys, blood, and spleen may occur with long term exposure.
- 3. Reporting signs and symptoms. You should inform your employer if you develop any signs or symptoms which you suspect are caused by exposure to MDA including yellow staining of the skin.

III. Protective Clothing and Equipment

A. Respirators. Respirators are required for those operations in which engineering controls or work-practice controls are not adequate or feasible to reduce exposure to the permissible limit. If respirators are worn, they must have a label issued by the National Institute for Occupational Safety and Health under the provisions of 42 CFR part 84 stating that the respirators have been approved for this purpose, and cartridges and canisters must be replaced in accordance with the requirements of 29 CFR 1910.134. If you experience difficulty breathing while wearing a respirator, you can request a positive-pressure respirator from your employer. You must be thoroughly trained to use the assigned respirator, and the training must be provided by your employer.

MDA does not have a detectable odor except at levels well above the permissible exposure limits. Do not depend on odor to warn you when a respirator canister is exhausted. If you can smell MDA while wearing a respirator, proceed immediately to fresh air. If you experience difficulty breathing while wearing a respirator tell your employer.

wearing a respirator, tell your employer.

B. Protective Clothing. You may be required to wear coveralls, aprons, gloves, face shields, or other appropriate protective clothing to prevent skin contact with MDA. Where protective clothing is required, your employer is required to provide clean garments to you, as necessary, to assure that the clothing protects you adequately. Replace or repair impervious clothing that has developed leaks.

MDA should never be allowed to remain on the skin. Clothing and shoes which are not impervious to MDA should not be allowed to become contaminated with MDA, and if they do, the clothing and shoes should be promptly removed and decontaminated. The clothing should be laundered to remove MDA or discarded. Once MDA penetrates shoes or other leather articles, they should not be worn again.

C. Eye protection. You must wear splashproof safety goggles in areas where liquid MDA may contact your eyes. Contact lenses should not be worn in areas where eye contact with MDA can occur. In addition, you must wear a face shield if your face could be splashed with MDA liquid.

IV. Emergency and First Aid Procedures

- A. Eye and face exposure. If MDA is splashed into the eyes, wash the eyes for at least 15 minutes. See a doctor as soon as possible.
- B. Skin exposure. If MDA is spilled on your clothing or skin, remove the contaminated clothing and wash the exposed skin with large amounts of soap and water immediately. Wash contaminated clothing before you wear it again.

C. Breathing. If you or any other person breathes in large amounts of MDA, get the exposed person to fresh air at once. Apply artificial respiration if breathing has stopped. Call for medical assistance or a doctor as soon as possible. Never enter any vessel or confined space where the MDA concentration might be high without proper safety equipment and at least one other person present who will stay outside. A life line should be used.

D. *Swallowing.* If MDA has been swallowed and the patient is conscious, do not induce vomiting. Call for medical assistance or a doctor immediately.

V. Medical Requirements

If you are exposed to MDA at a concentration at or above the action level for more than 30 days per year, or exposed to liquid mixtures more than 15 days per year, your employer is required to provide a medical examination, including a medical history and laboratory tests, within 60 days of the effective date of this standard and annually thereafter. These tests shall be provided without cost to you. In addition, if you are accidentally exposed to MDA (either by ingestion, inhalation, or skin/eye contact) under conditions known or suspected to constitute toxic exposure to MDA, your employer is required to make special examinations and tests available to you.

VI. Observation of Monitoring

Your employer is required to perform measurements that are representative of your exposure to MDA and you or your designated representative are entitled to observe the monitoring procedure. You are entitled to observe the steps taken in the measurement procedure and to record the results obtained. When the monitoring procedure is taking place in an area where respirators or personal protective clothing and equipment are required to be worn, you and your representative must also be provided with, and must wear, the protective clothing and equipment.

VII. Access to Records

You or your representative are entitled to see the records of measurements of your exposure to MDA upon written request to your employer. Your medical examination records can be furnished to your physician or designated representative upon request by you to your employer.

VIII. Precautions for Safe Use, Handling and Storage

A. *Material is combustible*. Avoid strong acids and their anhydrides. Avoid strong oxidants. Consult supervisor for disposal requirements.

B. *Emergency clean-up*. Wear self-contained breathing apparatus and fully clothe the body in the appropriate personal protective clothing and equipment.

APPENDIX B TO §1910.1050—SUBSTANCE TECHNICAL GUIDELINES, MDA

I. Identification

A. Substance identification.

- 1. Synonyms: CAS No. 101-77-9. 4,4'-methylenedianiline; methylenedianiline; dianilinomethane.
 - 2. Formula: $C_{13} H_{14} N_2$

II. Physical Data

- 1. Appearance and Odor: White to tan solid; amine odor
- 2. Molecular Weight: 198.26
- 3. Boiling Point: 398-399 degrees C at 760 mm Hg
- 4. Melting Point: 88–93 degrees C (190–100 degrees F)
- 5. Vapor Pressure: 9 mmHg at 232 degrees C
- 6. Evaporation Rate (n-butyl acetate = 1): Negligible
- 7. Vapor Density (Air=1): Not Applicable
- 8. Volatile Fraction by Weight: Negligible
- 9. Specific Gravity (Water=1): Slight
- 10. Heat of Combustion: -8.40 kcal/g
- 11. Solubility in Water: Slightly soluble in cold water, very soluble in alcohol, benzene, ether, and many organic solvents.

III. Fire, Explosion, and Reactivity Hazard Data

- 1. Flash Point: 190 degrees C (374 degrees F) Setaflash closed cup
- 2. Flash Point: 226 degrees C (439 degrees F) Cleveland open cup
- 3. Extinguishing Media: Water spray; Dry Chemical; Carbon dioxide.
- 4. Special Fire Fighting Procedures: Wear self-contained breathing apparatus and protective clothing to prevent contact with skin and eyes.
- 5. Unusual Fire and Explosion Hazards: Fire or excessive heat may cause production of hazardous decomposition products.

IV. Reactivity Data

- 1. Stability: Stable
- 2. Incompatibility: Strong oxidizers
- 3. Hazardous Decomposition Products: As with any other organic material, combustion may produce carbon monoxide. Oxides of nitrogen may also be present.
- 4. Hazardous Polymerization: Will not occur.

V. Spill and Leak Procedures

1. Sweep material onto paper and place in fiber carton.

- 2. Package appropriately for safe feed to an incinerator or dissolve in compatible waste solvents prior to incineration.
- 3. Dispose of in an approved incinerator equipped with afterburner and scrubber or contract with licensed chemical waste disposal service.
- 4. Discharge treatment or disposal may be subject to federal, state, or local laws.
- 5. Wear appropriate personal protective equipment.

VI. Special Storage and Handling Precautions

- A. High exposure to MDA can occur when transferring the substance from one container to another. Such operations should be well ventilated and good work practices must be established to avoid spills.
- B. Pure MDA is a solid with a low vapor pressure. Grinding or heating operations increase the potential for exposure.
- C. Store away from oxidizing materials.
- D. Employers shall advise employees of all areas and operations where exposure to MDA could occur.

VII. Housekeeping and Hygiene Facilities

A. The workplace should be kept clean, orderly, and in a sanitary condition.

The employer should institute a leak and spill detection program for operations involving MDA in order to detect sources of fugitive MDA emissions.

B. Adequate washing facilities with hot and cold water are to be provided and maintained in a sanitary condition. Suitable cleansing agents should also be provided to assure the effective removal of MDA from the skin.

VIII. Common Operations

Common operations in which exposure to MDA is likely to occur include the following: Manufacture of MDA; Manufacture of Methylene diisocyanate; Curing agent for epoxy resin structures; Wire coating operations; and filament winding.

APPENDIX C TO §1910.1050—MEDICAL SURVEILLANCE GUIDELINES FOR MDA

I. Route of Entry

Inhalation; skin absorption; ingestion. MDA can be inhaled, absorbed through the skin, or ingested.

II. Toxicology

MDA is a suspect carcinogen in humans. There are several reports of liver disease in humans and animals resulting from acute exposure to MDA. A well documented case of an acute cardiomyopathy secondary to exposure to MDA is on record. Numerous human cases of hepatitis secondary to MDA are known. Upon direct contact MDA may also

cause damage to the eyes. Dermatitis and skin sensitization have been observed. Almost all forms of acute environmental hepatic injury in humans involve the hepatic parenchyma and produce hepatocellular jaundice. This agent produces intrahepatic cholestasis. The clinical picture consists of cholestatic jaundice, preceded or accompanied by abdominal pain, fever, and chills. Onset in about 60% of all observed cases is abrupt with severe abdominal pain. In about 30% of observed cases, the illness presented and evolved more slowly and less dramatically, with only slight abdominal pain. In about 10% of the cases only jaundice was evident. The cholestatic nature of the jaundice is evident in the prominence of itching, the histologic predominance of bile stasis, and portal inflammatory infiltration, accompanied by only slight parenchymal injury in most cases, and by the moderately elevated transaminase values. Acute, high doses, however, have been known hepatocellular damage resulting in elevated SGPT, SGOT, alkaline phosphatase and bilirubin.

Absorption through the skin is rapid. MDA is metabolized and excreted over a 48-hour period. Direct contact may be irritating to the skin, causing dermatitis. Also MDA which is deposited on the skin is not thoroughly removed through washing.

MDA may cause bladder cancer in humans. Animal data supporting this assumption is not available nor is conclusive human data. However, human data collected on workers at a helicopter manufacturing facility where MDA is used suggests a higher incidence of bladder cancer among exposed workers.

III. Signs and Symptoms

Skin may become yellow from contact with MDA.

Repeated or prolonged contact with MDA may result in recurring dermatitis (reditchy, cracked skin) and eye irritation. Inhalation, ingestion or absorption through the skin at high concentrations may result in hepatitis, causing symptoms such as fever and chills, nausea and vomiting, dark urine, anorexia, rash, right upper quadrant pain and jaundice. Corneal burns may occur when MDA is splashed in the eyes.

IV. Treatment of Acute Toxic Effects/Emergency Situation

If MDA gets into the eyes, immediately wash eyes with large amounts of water. If MDA is splashed on the skin, immediately wash contaminated skin with mild soap or detergent. Employee should be removed from exposure and given proper medical treatment. Medical tests required under the emergency section of the medical surveillance section (M)(4) must be conducted.

If the chemical is swallowed do not induce vomiting but remove by gastric lavage.

APPENDIX D TO \$1910.1050—SAMPLING AND ANALYTICAL METHODS FOR MDA MONITORING AND MEASURE-MENT PROCEDURES

Measurements taken for the purpose of determining employee exposure to MDA are best taken so that the representative average 8-hour exposure may be determined from a single 8-hour sample or two (2) 4-hour samples. Short-time interval samples (or grab samples) may also be used to determine average exposure level if a minimum of five measurements are taken in a random manner over the 8-hour work shift. Random sampling means that any portion of the work shift has the same chance of being sampled as any other. The arithmetic average of all such random samples taken on one work shift is an estimate of an employee's average level of exposure for that work shift. Air samples should be taken in the employee's breathing zone (air that would most nearly represent that inhaled by the employee)

There are a number of methods available for monitoring employee exposures to MDA. The method OSHA currently uses is included below.

The employer, however, has the obligation of selecting any monitoring method which meets the accuracy and precision requirements of the standard under his unique field conditions. The standard requires that the method of monitoring must have an accuracy, to a 95 percent confidence level, of not less than plus or minus 25 percent for the select PEL.

OSHA Methodology

Sampling Procedure

Apparatus

Samples are collected by use of a personal sampling pump that can be calibrated within $\pm 5\%$ of the recommended flow rate with the sampling filter in line.

Samples are collected on 37 mm Gelman type A/E glass fiber filters treated with sulfuric acid. The filters are prepared by soaking each filter with 0.5 mL of 0.26N $\rm H_2$ SO₄. (0.26 N $\rm H_2$ SO₄ can be prepared by diluting 1.5 mL of 36N $\rm H_2$ SO₄ to 200 mL with deionized water.) The filters are dried in an oven at 100 degrees C for one hour and then assembled into two-piece 37 mm polystyrene cassettes with backup pads. The cassettes are sealed with shrink bands and the ends are plugged with plastic plugs.

After sampling, the filters are carefully removed from the cassettes and individually transferred to small vials containing approximately 2 mL deionized water. The vials must be tightly sealed. The water can be

added before or after the filters are transferred. The vials must be sealable and capable of holding at least 7 mL of liquid. Small glass scintillation vials with caps containing Teflon liners are recommended.

Reagents

Deionized water is needed for addition to the vials.

Sampling Technique

Immediately before sampling, remove the plastic plugs from the filter cassettes.

Attach the cassette to the sampling pump with flexible tubing and place the cassette in the employee's breathing zone.

the employee's breathing zone.

After sampling, seal the cassettes with plastic plugs until the filters are transferred to the vials containing deionized water.

At some convenient time within 10 hours of sampling, transfer the sample filters to vials.

Seal the small vials lengthwise.

Submit at least one blank filter with each sample set. Blanks should be handled in the same manner as samples, but no air is drawn through them.

Record sample volumes (in L of air) for each sample, along with any potential interferences.

Retention Efficiency

A retention efficiency study was performed by drawing 100 L of air (80% relative humidity) at 1 L/min through sample filters that had been spiked with 0.814 μg MDA. Instead of using backup pads, blank acid-treated filters were used as backups in each cassette. Upon analysis, the top filters were found to have an average of 91.8% of the spiked amount. There was no MDA found on the bottom filters, so the amount lost was probably due to the slight instability of the MDA salt.

Extraction Efficiency

The average extraction efficiency for six filters spiked at the target concentration is 99.6%.

The stability of extracted and derivatized samples was verified by reanalyzing the above six samples the next day using fresh standards. The average extraction efficiency for the reanalyzed samples is 98.7%.

Recommended Air Volume and Sampling Rate

The recommended air volume is 100 L. The recommended sampling rate is 1 L/ $^{\rm min}$

Interferences (Sampling)

MDI appears to be a positive interference. It was found that when MDI was spiked onto

an acid-treated filter, the MDI converted to MDA after air was drawn through it.

Suspected interferences should be reported to the laboratory with submitted samples.

Safety Precautions (Sampling)

Attach the sampling equipment to the employees so that it will not interfere with work performance or safety.

Follow all safety procedures that apply to the work area being sampled.

Analytical Procedure

Apparatus: The following are required for

A GC equipped with an electron capture detector. For this evaluation a Tracor 222 Gas Chromatograph equipped with a Nickel 63 High Temperature Electron Capture Detector and a Linearizer was used.

A GC column capable of separating the MDA derivative from the solvent and interferences. A 6 ft X 2 mm ID glass column packed with 3% OV-101 coated on 100/120 Gas . Chrom Q was used in this evaluation.

A electronic integrator or some other suitable means of measuring peak areas or heights.

Small resealable vials with Teflon-lined caps capable of holding 4 mL.

A dispenser or pipet for toluene capable of delivering 2.0 mL.

Pipets (or repipets with plastic or Teflon tips) capable of delivering 1 mL for the sodium hydroxide and buffer solutions.

A repipet capable of delivering 25 μL HFAA.

Syringes for preparation of standards and injection of standards and samples into a GC. Volumetric flasks and pipets to dilute the

pure MDA in preparation of standards. Disposable pipets to transfer the toluene layers after the samples are extracted.

Reagents

0.5 NaOH prepared from reagent grade NaOH.

Toluene, pesticide grade. Burdick and Jackson distilled in glass toluene was used.

Heptafluorobutyric acid anhydride (HFAA). HFAA from Pierce Chemical Company was used.

pH 7.0 phosphate buffer, prepared from 136 g potassium dihydrogen phosphate and 1 L deionized water. The pH is adjusted to 7.0 with saturated sodium hydroxide solution.

4,4' -Methylenedianiline (MDA), reagent grade.

Standard Preparation

Concentrated stock standards are prepared by diluting pure MDA with toluene. Analytical standards are prepared by injecting uL amounts of diluted stock standards into vials that contain 2.0 mL toluene.

25 uL HEAA are added to each vial and the vials are capped and shaken for 10 seconds.

After 10 min, 1 mL of buffer is added to each vial.

The vials are recapped and shaken for 10 seconds.

After allowing the layers to separate, aliquots of the toluene (upper) layers are removed with a syringe and analyzed by GC.

Analytical standard concentrations should bracket sample concentrations. Thus, if samples fall out of the range of prepared standards, additional standards must be prepared to ascertain detector response.

Sample Preparation

The sample filters are received in vials containing deionized water.

1 mL of 0.5N NaOH and 2.0 mL toluene are added to each vial.

The vials are recapped and shaken for 10 min.

After allowing the layers to separate, approximately 1 mL aliquots of the toluene (upper) layers are transferred to separate vials with clean disposable pipets.

The toluene layers are treated and analyzed.

Analysis

GC conditions

Zone temperatures:

Column—220 degrees C Injector—235 degrees C

Detector—335 degrees C Gas flows, Ar/CH₄ Column—28 mL/min

(95/5)Purge-40 mL/min

Injection volume: 5.0 uL

Column: 6 ft X 1/8 in ID glass, 3% OV-101 on

100/120 Gas Chrom Q

Retention time of MDA derivative: 3.5 min

Chromatogram

Peak areas or heights are measured by an integrator or other suitable means.

A calibration curve is constructed by plotting response (peak areas or heights) of standard injections versus ug of MDA per sample. Sample concentrations must be bracketed by standards.

Interferences (Analytical)

Any compound that gives an electron capture detector response and has the same general retention time as the HFAA derivative of MDA is a potential interference. Suspected interferences reported to the laboratory with submitted samples by the indus-trial hygienist must be considered before samples are derivatized.

GC parameters may be changed to possibly circumvent interferences.

Retention time on a single column is not considered proof of chemical identity.

Analyte identity should be confirmed by GC/MS if possible.

Calculations

The analyte concentration for samples is obtained from the calibration curve in terms of ug MDA per sample. The extraction efficiency is 100%. If any MDA is found on the blank, that amount is subtracted from the sample amounts. The air concentrations are calculated using the following formulae.

 $\mu g/m^3 = (\mu g \ MDA \ per \ sample)^- (1000)/(L \ of \ air \ sampled)$

Safety Precautions (Analytical)

Avoid skin contact and inhalation of all chemicals.

Restrict the use of all chemicals to a fume hood if possible.

Wear safety glasses and a lab coat at all times while in the lab area.

[57 FR 35666, Aug. 10, 1992, as amended at 57 FR 49649, Nov. 3, 1992; 61 FR 5508, Feb. 13, 1996; 63 FR 1293, Jan. 8, 1998]

§1910.1051 1,3-Butadiene.

- (a) Scope and application. (1) This section applies to all occupational exposures to 1,3-Butadiene (BD), Chemical Abstracts Service Registry No. 106-99-0, except as provided in paragraph (a)(2) of this section.
- (2)(i) Except for the recordkeeping provisions in paragraph (m)(1) of this section, this section does not apply to the processing, use, or handling of products containing BD or to other work operations and streams in which BD is present where objective data are reasonably relied upon that demonstrate the work operation or the product or the group of products or operations to which it belongs may not reasonably be foreseen to release BD in airborne concentrations at or above the action level or in excess of the STEL under the expected conditions of processing, use, or handling that will cause the greatest possible release or in any plausible accident.
- (ii) This section also does not apply to work operations, products or streams where the only exposure to BD is from liquid mixtures containing 0.1% or less of BD by volume or the vapors released from such liquids, unless objective data become available that show that airborne concentrations gen-

erated by such mixtures can exceed the action level or STEL under reasonably predictable conditions of processing, use or handling that will cause the greatest possible release.

- (iii) Except for labeling requirements and requirements for emergency response, this section does not apply to the storage, transportation, distribution or sale of BD or liquid mixtures in intact containers or in transportation pipelines sealed in such a manner as to fully contain BD vapors or liquid.
- (3) Where products or processes containing BD are exempted under paragraph (a)(2) of this section, the employer shall maintain records of the objective data supporting that exemption and the basis for the employer's reliance on the data, as provided in paragraph (m)(1) of this section.
- (b) *Definitions:* For the purpose of this section, the following definitions shall apply:

Action level means a concentration of airborne BD of 0.5 ppm calculated as an eight (8)-hour time-weighted average.

Assistant Secretary means the Assistant Secretary of Labor for Occupational Safety and Health, U.S. Department of Labor, or designee.

Authorized person means any person specifically designated by the employer, whose duties require entrance into a regulated area, or a person entering such an area as a designated representative of employees to exercise the right to observe monitoring and measuring procedures under paragraph (d)(8) of this section, or a person designated under the Act or regulations issued under the Act to enter a regulated area.

 $\it 1,3 ext{-}Butadiene$ means an organic compound with chemical formula $\it CH_2=CH-CH=CH_2$ that has a molecular weight of approximately 54.15 gm/mole.

Business day means any Monday through Friday, except those days designated as federal, state, local or company specific holidays.

Complete Blood Count (CBC) means laboratory tests performed on whole blood specimens and includes the following: White blood cell count (WBC), hematocrit (Hct), red blood cell count (RBC), hemoglobin (Hgb), differential count of white blood cells, red blood

cell morphology, red blood cell indices, and platelet count.

Day means any part of a calendar day.

Director means the Director of the National Institute for Occupational Safety and Health (NIOSH), U.S. Department of Health and Human Services, or designee.

Emergency situation means any occurrence such as, but not limited to, equipment failure, rupture of containers, or failure of control equipment that may or does result in an uncontrolled significant release of BD.

Employee exposure means exposure of a worker to airborne concentrations of BD which would occur if the employee were not using respiratory protective equipment.

Objective data means monitoring data, or mathematical modelling or calculations based on composition, chemical and physical properties of a material, stream or product.

Permissible Exposure Limits, PELs means either the 8 hour Time Weighted Average (8-hr TWA) exposure or the Short-Term Exposure Limit (STEL).

Physician or other licensed health care professional is an individual whose legally permitted scope of practice (i.e., license, registration, or certification) allows him or her to independently provide or be delegated the responsibility to provide one or more of the specific health care services required by paragraph (k) of this section.

Regulated area means any area where airborne concentrations of BD exceed or can reasonably be expected to exceed the 8-hour time weighted average (8-hr TWA) exposure of 1 ppm or the short-term exposure limit (STEL) of 5 ppm for 15 minutes.

This section means this 1,3-butadiene standard.

(c) Permissible exposure limits (PELs)—(1) Time-weighted average (TWA) limit. The employer shall ensure that no employee is exposed to an airborne concentration of BD in excess of one (1) part BD per million parts of air (ppm) measured as an eight (8)-hour time-weighted average.

(2) Short-term exposure limit (STEL). The employer shall ensure that no employee is exposed to an airborne concentration of BD in excess of five parts

of BD per million parts of air (5 ppm) as determined over a sampling period of fifteen (15) minutes.

- (d) Exposure monitoring—(1) General. (i) Determinations of employee exposure shall be made from breathing zone air samples that are representative of the 8-hour TWA and 15-minute short-term exposures of each employee.
- (ii) Representative 8-hour TWA employee exposure shall be determined on the basis of one or more samples representing full-shift exposure for each shift and for each job classification in each work area.
- (iii) Representative 15-minute short-term employee exposures shall be determined on the basis of one or more samples representing 15-minute exposures associated with operations that are most likely to produce exposures above the STEL for each shift and for each job classification in each work area.
- (iv) Except for the initial monitoring required under paragraph (d)(2) of this section, where the employer can document that exposure levels are equivalent for similar operations on different work shifts, the employer need only determine representative employee exposure for that operation from the shift during which the highest exposure is expected.
- (2) Initial monitoring. (i) Each employer who has a workplace or work operation covered by this section, shall perform initial monitoring to determine accurately the airborne concentrations of BD to which employees may be exposed, or shall rely on objective data pursuant to paragraph (a)(2)(i) of this section to fulfill this requirement.
- (ii) Where the employer has monitored within two years prior to the effective date of this section and the monitoring satisfies all other requirements of this section, the employer may rely on such earlier monitoring results to satisfy the requirements of paragraph (d)(2)(i) of this section, provided that the conditions under which the initial monitoring was conducted have not changed in a manner that may result in new or additional exposures.

- (3) Periodic monitoring and its frequency. (i) If the initial monitoring required by paragraph (d)(2) of this section reveals employee exposure to be at or above the action level but at or below both the 8-hour TWA limit and the STEL, the employer shall repeat the representative monitoring required by paragraph (d)(1) of this section every twelve months.
- (ii) If the initial monitoring required by paragraph (d)(2) of this section reveals employee exposure to be above the 8-hour TWA limit, the employer shall repeat the representative monitoring required by paragraph (d)(1)(ii) of this section at least every three months until the employer has collected two samples per quarter (each at least 7 days apart) within a two-year period, after which such monitoring must occur at least every six months.
- (iii) If the initial monitoring required by paragraph (d)(2) of this section reveals employee exposure to be above the STEL, the employer shall repeat the representative monitoring required by paragraph (d)(1)(iii) of this section at least every three months until the employer has collected two samples per quarter (each at least 7 days apart) within a two-year period, after which such monitoring must occur at least every six months.
- (iv) The employer may alter the monitoring schedule from every six months to annually for any required representative monitoring for which two consecutive measurements taken at least 7 days apart indicate that employee exposure has decreased to or below the 8-hour TWA, but is at or above the action level.
- (4) Termination of monitoring. (i) If the initial monitoring required by paragraph (d)(2) of this section reveals employee exposure to be below the action level and at or below the STEL, the employer may discontinue the monitoring for employees whose exposures are represented by the initial monitoring.
- (ii) If the periodic monitoring required by paragraph (d)(3) of this section reveals that employee exposures, as indicated by at least two consecutive measurements taken at least 7 days apart, are below the action level and at or below the STEL, the em-

- ployer may discontinue the monitoring for those employees who are represented by such monitoring.
- (5) Additional monitoring. (i) The employer shall institute the exposure monitoring required under paragraph (d) of this section whenever there has been a change in the production, process, control equipment, personnel or work practices that may result in new or additional exposures to BD or when the employer has any reason to suspect that a change may result in new or additional exposures.
- (ii) Whenever spills, leaks, ruptures or other breakdowns occur that may lead to employee exposure above the 8-hr TWA limit or above the STEL, the employer shall monitor [using leak source, such as direct reading instruments, area or personal monitoring], after the cleanup of the spill or repair of the leak, rupture or other breakdown, to ensure that exposures have returned to the level that existed prior to the incident.
- (6) Accuracy of monitoring. Monitoring shall be accurate, at a confidence level of 95 percent, to within plus or minus 25 percent for airborne concentrations of BD at or above the 1 ppm TWA limit and to within plus or minus 35 percent for airborne concentrations of BD at or above the action level of 0.5 ppm and below the 1 ppm TWA limit.
- (7) Employee notification of monitoring results. (i) The employer shall, within 5 business days after the receipt of the results of any monitoring performed under this section, notify the affected employees of these results in writing either individually or by posting of results in an appropriate location that is accessible to affected employees.
- (ii) The employer shall, within 15 business days after receipt of any monitoring performed under this section indicating the 8-hour TWA or STEL has been exceeded, provide the affected employees, in writing, with information on the corrective action being taken by the employer to reduce employee exposure to or below the 8-hour TWA or STEL and the schedule for completion of this action.
- (8) Observation of monitoring—(i) Employee observation. The employer shall provide affected employees or their

designated representatives an opportunity to observe any monitoring of employee exposure to BD conducted in accordance with paragraph (d) of this section

- (ii) Observation procedures. When observation of the monitoring of employee exposure to BD requires entry into an area where the use of protective clothing or equipment is required, the employer shall provide the observer at no cost with protective clothing and equipment, and shall ensure that the observer uses this equipment and complies with all other applicable safety and health procedures.
- (e) Regulated areas. (1) The employer shall establish a regulated area wherever occupational exposures to airborne concentrations of BD exceed or can reasonably be expected to exceed the permissible exposure limits, either the 8-hr TWA or the STEL.
- (2) Access to regulated areas shall be limited to authorized persons.
- (3) Regulated areas shall be demarcated from the rest of the workplace in any manner that minimizes the number of employees exposed to BD within the regulated area.
- (4) An employer at a multi-employer worksite who establishes a regulated area shall communicate the access restrictions and locations of these areas to other employers with work operations at that worksite whose employees may have access to these areas.
- (f) Methods of compliance—(1) Engineering controls and work practices. (i) The employer shall institute engineering controls and work practices to reduce and maintain employee exposure to or below the PELs, except to the extent that the employer can establish that these controls are not feasible or where paragraph (h)(1)(i) of this section applies.
- (ii) Wherever the feasible engineering controls and work practices which can be instituted are not sufficient to reduce employee exposure to or below the 8-hour TWA or STEL, the employer shall use them to reduce employee exposure to the lowest levels achievable by these controls and shall supplement them by the use of respiratory protection that complies with the requirements of paragraph (h) of this section.

- (2) Compliance plan. (i) Where any exposures are over the PELs, the employer shall establish and implement a written plan to reduce employee exposure to or below the PELs primarily by means of engineering and work practice controls, as required by paragraph (f)(1) of this section, and by the use of respiratory protection where required or permitted under this section. No compliance plan is required if all exposures are under the PELs.
- (ii) The written compliance plan shall include a schedule for the development and implementation of the engineering controls and work practice controls including periodic leak detection surveys.
- (iii) Copies of the compliance plan required in paragraph (f)(2) of this section shall be furnished upon request for examination and copying to the Assistant Secretary, the Director, affected employees and designated employee representatives. Such plans shall be reviewed at least every 12 months, and shall be updated as necessary to reflect significant changes in the status of the employer's compliance program.
- (iv) The employer shall not implement a schedule of employee rotation as a means of compliance with the PELs.
- (g) Exposure Goal Program. (1) For those operations and job classifications where employee exposures are greater than the action level, in addition to compliance with the PELs, the employer shall have an exposure goal program that is intended to limit employee exposures to below the action level during normal operations.
- (2) Written plans for the exposure goal program shall be furnished upon request for examination and copying to the Assistant Secretary, the Director, affected employees and designated employee representatives.
- (3) Such plans shall be updated as necessary to reflect significant changes in the status of the exposure goal program
- (4) Respirator use is not required in the exposure goal program.
- (5) The exposure goal program shall include the following items unless the employer can demonstrate that the item is not feasible, will have no significant effect in reducing employee

exposures, or is not necessary to achieve exposures below the action level:

- (i) A leak prevention, detection, and repair program.
- (ii) A program for maintaining the effectiveness of local exhaust ventilation systems.
- (iii) The use of pump exposure control technology such as, but not limited to, mechanical double-sealed or seal-less pumps.
- (iv) Gauging devices designed to limit employee exposure, such as magnetic gauges on rail cars.
- (v) Unloading devices designed to limit employee exposure, such as a vapor return system.
- (vi) A program to maintain BD concentration below the action level in control rooms by use of engineering controls.
- (h) Respiratory protection—(1) General. For employees who use respirators required by this section, the employer must provide respirators that comply with the requirements of this paragraph. Respirators must be used during:
- (i) Periods necessary to install or implement feasible engineering and work-practice controls.
- (ii) Non-routine work operations that are performed infrequently and for which employee exposures are limited in duration.
- (iii) Work operations for which feasible engineering and work-practice controls are not yet sufficient to reduce employee exposures to or below the PELs.
 - (iv) Emergencies.
- (2) Respirator program. (i) The employer must implement a respiratory protection program in accordance with 29 CFR 1910.134 (b) through (d) (except (d)(1)(iii), (d)(3)(iii)(B)(1), and (2)), and (f) through (m).

- (ii) If air-purifying respirators are used, the employer must replace the air-purifying filter elements according to the replacement schedule set for the class of respirators listed in Table 1 of this section, and at the beginning of each work shift.
- (iii) Instead of using the replacement schedule listed in Table 1 of this section, the employer may replace cartridges or canisters at 90% of their expiration service life, provided the employer:
- (A) Demonstrates that employees will be adequately protected by this procedure.
- (B) Uses BD breakthrough data for this purpose that have been derived from tests conducted under worst-case conditions of humidity, temperature, and air-flow rate through the filter element, and the employer also describes the data supporting the cartridge-or canister-change schedule, as well as the basis for using the data in the employer's respirator program.
- (iv) A label must be attached to each filter element to indicate the date and time it is first installed on the respirator.
- (v) If NIOSH approves an end-of-service-life indicator (ESLI) for an air-purifying filter element, the element may be used until the ESLI shows no further useful service life or until the element is replaced at the beginning of the next work shift, whichever occurs first.
- (vi) Regardless of the air-purifying element used, if an employee detects the odor of BD, the employer must replace the air-purifying element immediately.
- (3) Respirator selection. (i) The employer must select appropriate respirators from Table 1 of this section.

TABLE 1-MINIMUM REQUIREMENTS FOR RESPIRATORY PROTECTION FOR AIRBORNE BD

Concentration of airborne BD (ppm) or condition of use	Minimum required respirator
Less than or equal to 5 ppm (5 times PEL)	(a) Air-purifying half mask or full facepiece respirator equipped with approved BD or organic vapor cartridges or canisters. Cartridges or canisters shall be replaced every 4 hours.
Less than or equal to 10 ppm (10 times PEL).	(a) Air-purifying half mask or full facepiece respirator equipped with approved BD or organic vapor cartridges or canisters. Cartridges or canisters shall be replaced every 3 hours.
Less than or equal to 25 ppm (25 times PEL).	(a) Air-purifying full facepiece respirator equipped with approved BD or organic vapor cartridges or canisters. Cartridges or canisters shall be replaced every 2 hours.

TABLE 1—MINIMUM REQUIREMENTS FOR RESPIRATORY PROTECTION FOR AIRBORNE BD—Continued

Concentration of airborne BD (ppm) or condition of use	Minimum required respirator
Less than or equal to 50 ppm (50 times PEL).	(b) Any powered air-purifying respirator equipped with approved BD or organic vapor cartridges. PAPR cartridges shall be replaced every 2 hours. (c) Continuous flow supplied air respirator equipped with a hood or helmet. (a) Air-purifying full facepiece respirator equipped with approved BD or organic vapor cartridges or canisters. Cartridges or canisters shall be replaced every (1) hour. (b) Powered air-purifying respirator equipped with a tight-fitting facepiece and an approved BD or organic vapor cartridges. PAPR cartridges shall be replaced
Less than or equal to 1,000 ppm (1,000 times PEL). Greater than 1000 ppm unknown concentration, or firefighting.	every (1) hour. (a) Supplied air respirator equipped with a half mask of full facepiece and operated in a pressure demand or other positive pressure mode. (a) Self-contained breathing apparatus equipped with a full facepiece and operated in a pressure demand or other positive pressure mode. (b) Any supplied air respirator equipped with a full facepiece and operated in a pressure demand or other positive pressure mode in combination with an auxil-
Escape from IDLH conditions	iary self-contained breathing apparatus operated in a pressure demand or other positive pressure mode. (a) Any positive pressure self-contained breathing apparatus with an appropriate service life. (b) A air-purifying full facepiece respirator equipped with a front or back mounted BD or organic vapor canister.

NOTES: Respirators approved for use in higher concentrations are permitted to be used in lower concentrations. Full facepiece is required when eye irritation is anticipated.

- (ii) Air-purifying respirators must have filter elements approved by NIOSH for organic vapors or BD.
- (iii) When an employee whose job requires the use of a respirator cannot use a negative-pressure respirator, the employer must provide the employee with a respirator that has less breathing resistance than the negative-pressure respirator, such as a powered airpurifying respirator or supplied-air respirator, when the employee is able to use it and if it provides the employee adequate protection.
- (i) Protective clothing and equipment. Where appropriate to prevent eye contact and limit dermal exposure to BD, the employer shall provide protective clothing and equipment at no cost to the employee and shall ensure its use. Eye and face protection shall meet the requirements of 29 CFR 1910.133.
- (j) Emergency situations. Written plan. A written plan for emergency situations shall be developed, or an existing plan shall be modified, to contain the applicable elements specified in 29 CFR 1910.38, "Employee Emergency Plans and Fire Prevention Plans," and in 29 CFR 1910.120 "Hazardous Waste Operations and Emergency Responses," for each workplace where there is a possibility of an emergency.
- (k) Medical screening and surveillance—(1) Employees covered. The em-

- ployer shall institute a medical screening and surveillance program as specified in this paragraph for:
- (i) Each employee with exposure to BD at concentrations at or above the action level on 30 or more days or for employees who have or may have exposure to BD at or above the PELs on 10 or more days a year;
- (ii) Employers (including successor owners) shall continue to provide medical screening and surveillance for employees, even after transfer to a non-BD exposed job and regardless of when the employee is transferred, whose work histories suggest exposure to BD:
- (A) At or above the PELs on 30 or more days a year for 10 or more years;
- (B) At or above the action level on 60 or more days a year for 10 or more years; or
- (C) Above 10 ppm on 30 or more days in any past year; and
- (iii) Each employee exposed to BD following an emergency situation.
- (2) Program administration. (i) The employer shall ensure that the health questionnaire, physical examination and medical procedures are provided without cost to the employee, without loss of pay, and at a reasonable time and place.
- (ii) Physical examinations, health questionnaires, and medical procedures shall be performed or administered by

a physician or other licensed health care professional.

- (iii) Laboratory tests shall be conducted by an accredited laboratory.
- (3) Frequency of medical screening activities. The employer shall make medical screening available on the following schedule:
- (i) For each employee covered under paragraphs (j)(1) (i)-(ii) of this section, a health questionnaire and complete blood count with differential and platelet count (CBC) every year, and a physical examination as specified below:
- (A) An initial physical examination that meets the requirements of this rule, if twelve months or more have elapsed since the last physical examination conducted as part of a medical screening program for BD exposure;
- (B) Before assumption of duties by the employee in a job with BD exposure:
- (C) Every 3 years after the initial physical examination;
- (D) At the discretion of the physician or other licensed health care professional reviewing the annual health questionnaire and CBC;
- (E) At the time of employee reassignment to an area where exposure to BD is below the action level, if the employee's past exposure history does not meet the criteria of paragraph (j)(1)(ii) of this section for continued coverage in the screening and surveillance program, and if twelve months or more have elapsed since the last physical examination; and
- (F) At termination of employment if twelve months or more have elapsed since the last physical examination.
- (ii) Following an emergency situation, medical screening shall be conducted as quickly as possible, but not later than 48 hours after the exposure.
- (iii) For each employee who must wear a respirator, physical ability to perform the work and use the respirator must be determined as required by 29 CFR 1910.134.
- (4) Content of medical screening. (i) Medical screening for employees covered by paragraphs (j)(1) (i)-(ii) of this section shall include:
- (A) A baseline health questionnaire that includes a comprehensive occupational and health history and is updated annually. Particular emphasis

shall be placed on the hematopoietic and reticuloendothelial systems, including exposure to chemicals, in addition to BD, that may have an adverse effect on these systems, the presence of signs and symptoms that might be related to disorders of these systems, and any other information determined by the examining physician or other licensed health care professional to be necessary to evaluate whether the employee is at increased risk of material impairment of health from BD exposure. Health questionnaires shall consist of the sample forms in Appendix C to this section, or be equivalent to those samples:

- (B) A complete physical examination, with special emphasis on the liver, spleen, lymph nodes, and skin;
 - (C) A ČBC; and
- (D) Any other test which the examining physician or other licensed health care professional deems necessary to evaluate whether the employee may be at increased risk from exposure to BD.
- (ii) Medical screening for employees exposed to BD in an emergency situation shall focus on the acute effects of BD exposure and at a minimum include: A CBC within 48 hours of the exposure and then monthly for three months; and a physical examination if the employee reports irritation of the eyes, nose throat, lungs, or skin, blurred vision, coughing, drowsiness, nausea, or headache. Continued employee participation in the medical screening and surveillance program, beyond these minimum requirements, shall be at the discretion of the physician or other licensed health care professional.
- (5) Additional medical evaluations and referrals. (i) Where the results of medical screening indicate abnormalities of the hematopoietic or reticuloendothelial systems, for which a non-occupational cause is not readily apparent, the examining physician or other licensed health care professional shall refer the employee to an appropriate specialist for further evaluation and shall make available to the specialist the results of the medical screening.
- (ii) The specialist to whom the employee is referred under this paragraph

shall determine the appropriate content for the medical evaluation, e.g., examinations, diagnostic tests and procedures, etc.

- (6) Information provided to the physician or other licensed health care professional. The employer shall provide the following information to the examining physician or other licensed health care professional involved in the evaluation:
- (i) A copy of this section including its appendices;
- (ii) A description of the affected employee's duties as they relate to the employee's BD exposure;
- (iii) The employee's actual or representative BD exposure level during employment tenure, including exposure incurred in an emergency situation;
- (iv) A description of pertinent personal protective equipment used or to be used; and
- (v) Information, when available, from previous employment-related medical evaluations of the affected employee which is not otherwise available to the physician or other licensed health care professional or the specialist.
- (7) The written medical opinion. (i) For each medical evaluation required by this section, the employer shall ensure that the physician or other licensed health care professional produces a written opinion and provides a copy to the employer and the employee within 15 business days of the evaluation. The written opinion shall be limited to the following information:
- (A) The occupationally pertinent results of the medical evaluation;
- (B) A medical opinion concerning whether the employee has any detected medical conditions which would place the employee's health at increased risk of material impairment from exposure to BD;
- (C) Any recommended limitations upon the employee's exposure to BD; and
- (D) A statement that the employee has been informed of the results of the medical evaluation and any medical conditions resulting from BD exposure that require further explanation or treatment.
- (ii) The written medical opinion provided to the employer shall not reveal

specific records, findings, and diagnoses that have no bearing on the employee's ability to work with BD.

NOTE: However, this provision does not negate the ethical obligation of the physician or other licensed health care professional to transmit any other adverse findings directly to the employee.

(8) Medical surveillance. (i) The employer shall ensure that information obtained from the medical screening program activities is aggregated (with all personal identifiers removed) and periodically reviewed, to ascertain whether the health of the employee population of that employer is adversely affected by exposure to BD.

(ii) Information learned from medical surveillance activities must be disseminated to covered employees, as defined in paragraph (k)(1) of this section, in a manner that ensures the confidentiality of individual medical information.

(l) Communication of BD hazards to employees—(1) Hazard communication. The employer shall communicate the hazards associated with BD exposure in accordance with the requirements of the Hazard Communication Standard, 29 CFR 1910.1200, 29 CFR 1915.1200, and 29 CFR 1926.59.

- (2) Employee information and training.
 (i) The employer shall provide all employees exposed to BD with information and training in accordance with the requirements of the Hazard Communication Standard, 29 CFR 1910.1200, 29 CFR 1915.1200, and 29 CFR 1926.59.
- (ii) The employer shall institute a training program for all employees who are potentially exposed to BD at or above the action level or the STEL, ensure employee participation in the program and maintain a record of the contents of such program.

(iii) Training shall be provided prior to or at the time of initial assignment to a job potentially involving exposure to BD at or above the action level or STEL and at least annually thereafter.

- (iv) The training program shall be conducted in a manner that the employee is able to understand. The employee shall ensure that each employee exposed to BD over the action level or STEL is informed of the following:
- (A) The health hazards associated with BD exposure, and the purpose and a description of the medical screening

and surveillance program required by this section:

- (B) The quantity, location, manner of use, release, and storage of BD and the specific operations that could result in exposure to BD, especially exposures above the PEL or STEL:
- (C) The engineering controls and work practices associated with the employee's job assignment, and emergency procedures and personal protective equipment;
- (D) The measures employees can take to protect themselves from exposure to RD
- (E) The contents of this standard and its appendices, and
- (F) The right of each employee exposed to BD at or above the action level or STEL to obtain:
- (1) medical examinations as required by paragraph (j) of this section at no cost to the employee;
- (2) the employee's medical records required to be maintained by paragraph (m)(4) of this section; and
- (3) all air monitoring results representing the employee's exposure to BD and required to be kept by paragraph (m)(2) of this section.
- (3) Access to information and training materials. (i) The employer shall make a copy of this standard and its appendices readily available without cost to all affected employees and their designated representatives and shall provide a copy if requested.
- (ii) The employer shall provide to the Assistant Secretary or the Director, or the designated employee representatives, upon request, all materials relating to the employee information and the training program.
- (m) Recordkeeping—(1) Objective data for exemption from initial monitoring. (i) Where the processing, use, or handling of products or streams made from or containing BD are exempted from other requirements of this section under paragraph (a)(2) of this section, or where objective data have been relied on in lieu of initial monitoring under paragraph (d)(2)(ii) of this section, the employer shall establish and maintain a record of the objective data reasonably relied upon in support of the exemption.
- (ii) This record shall include at least the following information:

- (A) The product or activity qualifying for exemption;
 - (B) The source of the objective data;
- (C) The testing protocol, results of testing, and analysis of the material for the release of BD;
- (D) A description of the operation exempted and how the data support the exemption; and
- (E) Other data relevant to the operations, materials, processing, or employee exposures covered by the exemption.
- (iii) The employer shall maintain this record for the duration of the employer's reliance upon such objective data.
- (2) Exposure measurements. (i) The employer shall establish and maintain an accurate record of all measurements taken to monitor employee exposure to BD as prescribed in paragraph (d) of this section.
- (ii) The record shall include at least the following information:
 - (A) The date of measurement:
- (B) The operation involving exposure to BD which is being monitored;
- (C) Sampling and analytical methods used and evidence of their accuracy;
- (D) Number, duration, and results of samples taken;
- (E) Type of protective devices worn, if any; and
- (F) Name, social security number and exposure of the employees whose exposures are represented.
- (G) The written corrective action and the schedule for completion of this action required by paragraph (d)(7)(ii) of this section.
- (iii) The employer shall maintain this record for at least 30 years in accordance with 29 CFR 1910.20.
- (3) Respirator Fit-test. (i) The employer shall establish a record of the fit tests administered to an employee including:
 - (A) The name of the employee,
 - (B) Type of respirator,
 - (C) Brand and size of respirator,
 - (D) Date of test, and
- (E) Where QNFT is used, the fit factor, strip chart recording or other recording of the results of the test.
- (ii) Fit test records shall be maintained for respirator users until the next fit test is administered.

- (4) Medical screening and surveillance. (i) The employer shall establish and maintain an accurate record for each employee subject to medical screening and surveillance under this section.
- (ii) The record shall include at least the following information:
- (A) The name and social security number of the employee;
- (B) Physician's or other licensed health care professional's written opinions as described in paragraph (k)(7) of this section:
- (C) A copy of the information provided to the physician or other licensed health care professional as required by paragraphs (k)(7)(ii)-(iv) of this section.
- (iii) Medical screening and surveillance records shall be maintained for each employee for the duration of employment plus 30 years, in accordance with 29 CFR 1910.20.
- (5) Availability. (i) The employer, upon written request, shall make all records required to be maintained by this section available for examination and copying to the Assistant Secretary and the Director.
- (ii) Access to records required to be maintained by paragraphs (l)(1)–(3) of this section shall be granted in accordance with 29 CFR 1910.20(e).
- (6) Transfer of records. (i) Whenever the employer ceases to do business, the employer shall transfer records required by this section to the successor employer. The successor employer shall receive and maintain these records. If there is no successor employer, the employer shall notify the Director, at least three (3) months prior to disposal, and transmit them to the Director if requested by the Director within that period.
- (ii) The employer shall transfer medical and exposure records as set forth in 29 CFR 1910.20(h).
- (n) *Dates*—(1) *Effective date.* This section shall become effective ninety (90) days after the date of publication in the FEDERAL REGISTER.
- (2) Start-up dates. (i) The initial monitoring required under paragraph (d)(2) of this section shall be completed within sixty (60) days of the effective date of this standard or the introduction of BD into the workplace.

- (ii) The requirements of paragraphs (c) through (m) of this section, including feasible work practice controls but not including engineering controls specified in paragraph (f)(1) of this section, shall be complied with within one-hundred and eighty (180) days after the effective date of this section.
- (iii) Engineering controls specified by paragraph (f)(1) of this section shall be implemented within two (2) years after the effective date of this section, and the exposure goal program specified in paragraph (g) of this section shall be implemented within three (3) years after the effective date of this section.
- (o) *Appendices.* (1) Appendix E to this section is mandatory.
- (2) Appendices A, B, C, D, and F to this section are informational and are not intended to create any additional obligations not otherwise imposed or to detract from any existing obligations.

APPENDIX A TO \$1910.1051—SUBSTANCE SAFETY DATA SHEET FOR 1,3-BUTA-DIENE (NON-MANDATORY)

I. SUBSTANCE IDENTIFICATION

- A. Substance: 1,3-Butadiene (CH_2 = CH-CH= CH_2).
- B. Synonyms: 1,3-Butadiene (BD); butadiene; biethylene; bi-vinyl; divinyl; butadiene-1,3; buta-1,3-diene; erythrene; NCI-C50602; CAS-106-99-0.
 - C. BD can be found as a gas or liquid.
- D. BD is used in production of styrene-butadiene rubber and polybutadiene rubber for the tire industry. Other uses include copolymer latexes for carpet backing and paper coating, as well as resins and polymers for pipes and automobile and appliance parts. It is also used as an intermediate in the production of such chemicals as fungicides.
- E. Appearance and odor: BD is a colorless, non-corrosive, flammable gas with a mild aromatic odor at standard ambient temperature and pressure.
- F. Permissible exposure: Exposure may not exceed 1 part BD per million parts of air averaged over the 8-hour workday, nor may short-term exposure exceed 5 parts of BD per million parts of air averaged over any 15-minute period in the 8-hour workday.

II. HEALTH HAZARD DATA

- A. BD can affect the body if the gas is inhaled or if the liquid form, which is very cold (cryogenic), comes in contact with the eyes or skin
- B. Effects of overexposure: Breathing very high levels of BD for a short time can cause

central nervous system effects, blurred vision, nausea, fatigue, headache, decreased blood pressure and pulse rate, and unconsciousness. There are no recorded cases of accidental exposures at high levels that have caused death in humans, but this could occur. Breathing lower levels of BD may cause irritation of the eyes, nose, and throat. Skin contact with liquefied BD can cause irritation and frostbite.

C. Long-term (chronic) exposure: BD has been found to be a potent carcinogen in rodents, inducing neoplastic lesions at multiple target sites in mice and rats. A recent study of BD-exposed workers showed that exposed workers have an increased risk of developing leukemia. The risk of leukemia increases with increased exposure to BD. OSHA has concluded that there is strong evidence that workplace exposure to BD poses an increased risk of death from cancers of the lymphohematopoietic system.

D. Reporting signs and symptoms: You should inform your supervisor if you develop any of these signs or symptoms and suspect that they are caused by exposure to BD.

III. EMERGENCY FIRST AID PROCEDURES

In the event of an emergency, follow the emergency plan and procedures designated for your work area. If you have been trained in first aid procedures, provide the necessary first aid measures. If necessary, call for additional assistance from co-workers and emergency medical personnel.

A. Eye and Skin Exposures: If there is a potential that liquefied BD can come in contact with eye or skin, face shields and skin protective equipment must be provided and used. If liquefied BD comes in contact with the eye, immediately flush the eyes with large amounts of water, occasionally lifting the lower and the upper lids. Flush repeatedly. Get medical attention immediately. Contact lenses should not be worn when working with this chemical. In the event of skin contact, which can cause frostbite, remove any contaminated clothing and flush the affected area repeatedly with large amounts of tepid water.

B. Breathing: If a person breathes in large amounts of BD, move the exposed person to fresh air at once. If breathing has stopped, begin cardiopulmonary resuscitation (CPR) if you have been trained in this procedure. Keep the affected person warm and at rest. Get medical attention immediately.

C. Rescue: Move the affected person from the hazardous exposure. If the exposed person has been overcome, call for help and begin emergency rescue procedures. Use extreme caution so that you do not become acasualty. Understand the plant's emergency rescue procedures and know the locations of rescue equipment before the need arises.

IV. RESPIRATORS AND PROTECTIVE CLOTHING

A. Respirators: Good industrial hygiene practices recommend that engineering and work practice controls be used to reduce environmental concentrations to the permissible exposure level. However, there are some exceptions where respirators may be used to control exposure. Respirators may be used when engineering and work practice controls are not technically feasible, when such controls are in the process of being installed, or when these controls fail and need to be supplemented or during brief, non-routine, intermittent exposure. Respirators may also be used in situations involving non-routine work operations which are performed infrequently and in which exposures are limited in duration, and in emergency situations. In some instances cartridge respirator use is allowed, but only with strict time constraints. For example, at exposure below 5 ppm BD, a cartridge (or canister) respirator, either full or half face, may be used, but the cartridge must be replaced at least every 4 hours, and it must be replaced every 3 hours when the exposure is between 5 and 10 ppm. If the use of respirators is necessary, the only respirators permitted are those that have been approved by the National Institute for Occupational Safety and Health (NIOSH). In addition to respirator selection, a complete respiratory protection program must be instituted which includes regular training, maintenance, fit testing, inspection, cleaning, and evaluation of respirators. If you can smell BD while wearing a respirator, proceed immediately to fresh air, and change cartridge (or canister) before re-entering an area where there is BD exposure. If you experience difficulty in breathing while wearing a

respirator, tell your supervisor.

B. Protective Clothing: Employees should be provided with and required to use impervious clothing, gloves, face shields (eightinch minimum), and other appropriate protective clothing necessary to prevent the skin from becoming frozen by contact with liquefied BD (or a vessel containing liquid

Employees should be provided with and required to use splash-proof safety goggles where liquefied BD may contact the eyes.

V. Precautions for Safe Use, Handling, and Storage

A. Fire and Explosion Hazards: BD is a flammable gas and can easily form explosive mixtures in air. It has a lower explosive limit of 2%, and an upper explosive limit of 11.5%. It has an autoignition temperature of 420 °C (788 °F). Its vapor is heavier than air (vapor density, 1.9) and may travel a considerable distance to a source of ignition and flash back. Usually it contains inhibitors to prevent self-polymerization (which is accompanied by evolution of heat) and to prevent

formation of explosive peroxides. At elevated temperatures, such as in fire conditions, polymerization may take place. If the polymerization takes place in a container, there is a possibility of violent rupture of the container.

B. Hazard: Slightly toxic. Slight respiratory irritant. Direct contact of liquefied BD on skin may cause freeze burns and frostbite.

C. Storage: Protect against physical damage to BD containers. Outside or detached storage of BD containers is preferred. Inside storage should be in a cool, dry, well-ventilated, noncombustible location, away from all possible sources of ignition. Store cylinders vertically and do not stack. Do not store with oxidizing material.

D. Usual Shipping Containers: Liquefied BD is contained in steel pressure apparatus.

- E. Electrical Equipment: Electrical installations in Class I hazardous locations, as defined in Article 500 of the National Electrical Code, should be in accordance with Article 501 of the Code. If explosion-proof electrical equipment is necessary, it shall be suitable for use in Group B. Group D equipment may be used if such equipment is isolated in accordance with Section 501-5(a) by sealing all conduit 1/2- inch size or larger. See Venting of Deflagrations (NFPA No. 68, 1994), National Electrical Code (NFPA No. 70, 1996), Static Electricity (NFPA No. 77, 1993), Lightning Protection Systems (NFPA No. 780, 1995), and Fire Hazard Properties of Flammable Liquids, Gases and Volatile Solids (NFPA No. 325, 1994).
- F. Fire Fighting: Stop flow of gas. Use water to keep fire-exposed containers cool. Fire extinguishers and quick drenching facilities must be readily available, and you should know where they are and how to operate them.
- G. Spill and Leak: Persons not wearing protective equipment and clothing should be restricted from areas of spills or leaks until clean-up has been completed. If BD is spilled or leaked, the following steps should be taken:
 - Eliminate all ignition sources.
- 2. Ventilate area of spill or leak.

3. If in liquid form, for small quantities, allow to evaporate in a safe manner.

4. Stop or control the leak if this can be done without risk. If source of leak is a cylinder and the leak cannot be stopped in place, remove the leaking cylinder to a safe place and repair the leak or allow the cylinder to empty

inder to empty.

H. Disposal: This substance, when discarded or disposed of, is a hazardous waste according to Federal regulations (40 CFR part 261). It is listed as hazardous waste number D001 due to its ignitability. The transportation, storage, treatment, and disposal of this waste material must be conducted in compliance with 40 CFR parts 262,

263, 264, 268 and 270. Disposal can occur only in properly permitted facilities. Check state and local regulation of any additional requirements as these may be more restrictive than federal laws and regulation.

I. You should not keep food, beverages, or smoking materials in areas where there is BD exposure, nor should you eat or drink in such areas.

J. Ask your supervisor where BD is used in your work area and ask for any additional plant safety and health rules.

VI. Medical Requirements

Your employer is required to offer you the opportunity to participate in a medical screening and surveillance program if you are exposed to BD at concentrations exceeding the action level (0.5 ppm BD as an 8-hour TWA) on 30 days or more a year, or at or above the 8 hr TWA (1 ppm) or STEL (5 ppm for 15 minutes) on 10 days or more a year. Exposure for any part of a day counts. If you have had exposure to BD in the past, but have been transferred to another job, you may still be eligible to participate in the medical screening and surveillance program. The OSHA rule specifies the past exposures that would qualify you for participation in the program. These past exposure are work histories that suggest the following: (1) That you have been exposed at or above the PELs on 30 days a year for 10 or more years; (2) that you have been exposed at or above the action level on 60 days a year for 10 or more years; or (3) that you have been exposed above 10 ppm on 30 days in any past year. Additionally, if you are exposed to BD in an emergency situation, you are eligible for a medical examination within 48 hours. The basic medical screening program includes a health questionnaire, physical examination, and blood test. These medical evaluations must be offered to you at a reasonable time and place, and without cost or loss of pay.

VII. Observation of Monitoring

Your employer is required to perform measurements that are representative of your exposure to BD and you or your designated representative are entitled to observe the monitoring procedure. You are entitled to observe the steps taken in the measurement procedure, and to record the results obtained. When the monitoring procedure is taking place in an area where respirators or personal protective clothing and equipment are required to be worn, you or your representative must also be provided with, and must wear, the protective clothing and equipment.

VIII. Access to Information

A. Each year, your employer is required to inform you of the information contained in this appendix. In addition, your employer

must instruct you in the proper work practices for using BD, emergency procedures, and the correct use of protective equipment.

- B. Your employer is required to determine whether you are being exposed to BD. You or your representative has the right to observe employee measurements and to record the results obtained. Your employer is required to inform you of your exposure. If your employer determines that you are being overexposed, he or she is required to inform you of the actions which are being taken to reduce your exposure to within permissible exposure limits and of the schedule to implement these actions.
- C. Your employer is required to keep records of your exposures and medical examinations. These records must be kept by the employer for at least thirty (30) years.
- D. Your employer is required to release your exposure and medical records to you or your representative upon your request

APPENDIX B TO \$1910.1051—SUBSTANCE TECHNICAL GUIDELINES FOR 1,3-BU-TADIENE (NON-MANDATORY)

I. Physical and Chemical Data

A. Substance identification:

- 1. Synonyms: 1,3-Butadiene (BD); butadiene; biethylene; bivinyl; divinyl; buta-diene-1,3; buta-1,3-diene; erythrene; NCI-C50620; CAS-106-99-0.
 - 2. Formula: CH₂= CH-CH= CH₂.
 - 3. Molecular weight: 54.1.
 - B. Physical data:
- 1. Boiling point (760 mm Hg): −4.7 °C (23.5
- 2. Specific gravity (water=1): 0.62 at 20 $^{\circ}\text{C}$ (68 °F).
- 3. Vapor density (air=1 at boiling point of BD): 1.87. 4. Vapor pressure at 20 °C (68 °F): 910 mm
- Hg. 5. Solubility in water, g/100 g water at 20 $^{\circ}\text{C}$
- (68 °F): 0.05.
- 6. Appearance and odor: Colorless, flammable gas with a mildly aromatic odor. Liquefied BD is a colorless liquid with a mildly aromatic odor.

II. Fire, Explosion, and Reactivity Hazard Data

A. Fire:

- 1. Flash point: -76 °C (-105 °F) for take out; liquefied BD; Not applicable to BD gas.
- 2. Stability: A stabilizer is added to the monomer to inhibit formation of polymer during storage. Forms explosive peroxides in air in absence of inhibitor.
- 3. Flammable limits in air, percent by volume: Lower: 2.0; Upper: 11.5.
- 4. Extinguishing media: Carbon dioxide for small fires, polymer or alcohol foams for large fires.
- 5. Special fire fighting procedures: Fight fire from protected location or maximum

possible distance. Stop flow of gas before extinguishing fire. Use water spray to keep fire-exposed cylinders cool.

- 6. Unusual fire and explosion hazards: BD vapors are heavier than air and may travel to a source of ignition and flash back. Closed containers may rupture violently when heated.
- 7. For purposes of compliance with the requirements of 29 CFR 1910.106, BD is classified as a flammable gas. For example, 7,500 ppm, approximately one-fourth of the lower flammable limit, would be considered to pose a potential fire and explosion hazard.
- 8. For purposes of compliance with 29 CFR 1910.155, BD is classified as a Class B fire haz-
- 9. For purposes of compliance with 29 CFR 1910.307. locations classified as hazardous due to the presence of BD shall be Class I.

B. Reactivity:

- 1. Conditions contributing to instability: Heat. Peroxides are formed when inhibitor concentration is not maintained at proper level. At elevated temperatures, such as in fire conditions, polymerization may take place.
- 2. Incompatibilities: Contact with strong oxidizing agents may cause fires and explosions. The contacting of crude BD (not BD monomer) with copper and copper alloys may cause formations of explosive copper compounds.
- 3. Hazardous decomposition products: Toxic gases (such as carbon monoxide) may be released in a fire involving BD.
- ${\it 4. \ Special \ precautions: \ BD \ will \ attack}$ some forms of plastics, rubber, and coatings. BD in storage should be checked for proper inhibitor content, for self-polymerization, and for formation of peroxides when in contact with air and iron. Piping carrying BD may become plugged by formation of rubbery polymer.
 - C. Warning Properties:
- 1. Odor Threshold: An odor threshold of 0.45 ppm has been reported in The American Industrial Hygiene Association (AIHA) Report, Odor Thresholds for Chemicals with Established Occupational Health Standards. (Ex. 32-28C)
- 2. Eye Irritation Level: Workers exposed to vapors of BD (concentration or purity unspecified) have complained of irritation of eyes, nasal passages, throat, and lungs. Dogs and rabbits exposed experimentally to as much as 6700 ppm for 71/2 hours a day for 8 months have developed no histologically demonstrable abnormality of the eyes.
- 3. Evaluation of Warning Properties: Since the mean odor threshold is about half of the 1 ppm PEL, and more than 10-fold below the 5 ppm STEL, most wearers of air purifying respirators should still be able to detect breakthrough before a significant overexposure to BD occurs.

III. Spill, Leak, and Disposal Procedures

- A. Persons not wearing protective equipment and clothing should be restricted from areas of spills or leaks until cleanup has been completed. If BD is spilled or leaked, the following steps should be taken:
 - 1. Eliminate all ignition sources.
 - 2. Ventilate areas of spill or leak.
- 3. If in liquid form, for small quantities, allow to evaporate in a safe manner.
- 4. Stop or control the leak if this can be done without risk. If source of leak is a cylinder and the leak cannot be stopped in place, remove the leaking cylinder to a safe place and repair the leak or allow the cylinder to empty.
- B. Disposal: This substance, when discarded or disposed of, is a hazardous waste according to Federal regulations (40 CFR part 261). It is listed by the EPA as hazardous waste number D001 due to its ignitability. The transportation, storage, treatment, and disposal of this waste material must be conducted in compliance with 40 CFR parts 262, 263, 264, 268 and 270. Disposal can occur only in properly permitted facilities. Check state and local regulations for any additional requirements because these may be more restrictive than federal laws and regulations.

IV. Monitoring and Measurement Procedures

- A. Exposure above the Permissible Exposure Limit (8-hr TWA) or Short-Term Exposure Limit (STEL):
- 1. 8-hr TWA exposure evaluation: Measurements taken for the purpose of determining employee exposure under this standard are best taken with consecutive samples covering the full shift. Air samples must be taken in the employee's breathing zone (air that would most nearly represent that inhaled by the employee).
- 2. STEL exposure evaluation: Measurements must represent 15 minute exposures associated with operations most likely to exceed the STEL in each job and on each shift.
- 3. Monitoring frequencies: Table 1 gives various exposure scenarios and their required monitoring frequencies, as required by the final standard for occupational exposure to butadiene.

TABLE 1—FIVE EXPOSURE SCENARIOS AND THEIR ASSOCIATED MONITORING FREQUENCIES

Action level	8-hr TWA	STEL	Required monitoring activity
-*	-	-	No 8-hr TWA or STEL monitoring required.
+*	-	_	No STEL monitoring required. Monitor 8-hr TWA annually.
+	+	_	No STEL monitoring required. Periodic monitoring 8-hr TWA, in accordance with (d)(3)(ii).**

TABLE 1—FIVE EXPOSURE SCENARIOS AND THEIR ASSOCIATED MONITORING FREQUENCIES—Continued

Action level	8-hr TWA	STEL	Required monitoring activity
+	+	+	Periodic monitoring 8-hr TWA, in accordance with (d)(3)(ii)**. Periodic monitoring STEL, in accordance with (d)(3)(iii). Periodic monitoring STEL, in accordance with (d)(3)(iii). Monitor 8-hr TWA, annually.

*Exposure Scenario, Limit Exceeded: + = Yes, -= No.
**The employer may decrease the frequency of exposure
monitoring to annually when at least 2 consecutive measurements taken at least 7 days apart show exposures to be
below the 8 hr TWA, but at or above the action level.

4. Monitoring techniques: Appendix D describes the validated method of sampling and analysis which has been tested by OSHA for use with BD. The employer has the obligation of selecting a monitoring method which meets the accuracy and precision requirements of the standard under his or her unique field conditions. The standard requires that the method of monitoring must be accurate, to a 95 percent confidence level, to plus or minus 25 percent for concentrations of BD at or above 1 ppm, and to plus or minus 35 percent for concentrations below 1 ppm.

V. Personal Protective Equipment

A. Employees should be provided with and required to use impervious clothing, gloves, face shields (eight-inch minimum), and other appropriate protective clothing necessary to prevent the skin from becoming frozen from contact with liquid BD.

B. Any clothing which becomes wet with liquid BD should be removed immediately and not re-worn until the butadiene has evaporated.

C. Employees should be provided with and required to use splash proof safety goggles where liquid BD may contact the eyes.

VI. Housekeeping and Hygiene Facilities

For purposes of complying with 29 CFR 1910.141, the following items should be emphasized:

A. The workplace should be kept clean, orderly, and in a sanitary condition.

B. Adequate washing facilities with hot and cold water are to be provided and maintained in a sanitary condition.

VII. Additional Precautions

- A. Store BD in tightly closed containers in a cool, well-ventilated area and take all necessary precautions to avoid any explosion hazard.
- B. Non-sparking tools must be used to open and close metal containers. These containers must be effectively grounded.

- C. Do not incinerate BD cartridges, tanks or other containers.
- D. Employers must advise employees of all areas and operations where exposure to BD might occur.

APPENDIX C TO \$1910.1051—MEDICAL SCREENING AND SURVEILLANCE FOR 1,3-BUTADIENE (NON-MANDATORY)

I. Basis for Medical Screening and Surveillance Requirements

A. Route of Entry Inhalation

B. Toxicology

Inhalation of BD has been linked to an increased risk of cancer, damage to the reproductive organs, and fetotoxicity. Butadiene can be converted via oxidation to epoxybutene and diepoxybutane, two genotoxic metabolites that may play a role in the expression of BD's toxic effects.

BD has been tested for carcinogenicity in mice and rats. Both species responded to BD exposure by developing cancer at multiple primary organ sites. Early deaths in mice were caused by malignant lymphomas, primarily lymphocytic type, originating in the thymus.

Mice exposed to BD have developed ovarian or testicular atrophy. Sperm head morphology tests also revealed abnormal sperm in mice exposed to BD; lethal mutations were found in a dominant lethal test. In light of these results in animals, the possibility that BD may adversely affect the reproductive systems of male and female workers must be considered.

Additionally, anemia has been observed in animals exposed to butadiene. In some cases, this anemia appeared to be a primary response to exposure; in other cases, it may have been secondary to a neoplastic response.

C. Epidemiology

Epidemiologic evidence demonstrates that BD exposure poses an increased risk of leukemia. Mild alterations of hematologic parameters have also been observed in synthetic rubber workers exposed to BD.

II. Potential Adverse Health Effects

A. Acute

Skin contact with liquid BD causes characteristic burns or frostbite. BD is gaseous form can irritate the eyes, nasal passages, throat, and lungs. Blurred vision, coughing, and drowsiness may also occur. Effects are mild at 2,000 ppm and pronounced at 8,000 ppm for exposures occurring over the full workshift.

At very high concentrations in air, BD is an anesthetic, causing narcosis, respiratory paralysis, unconsciousness, and death. Such

concentrations are unlikely, however, except in an extreme emergency because BD poses an explosion hazard at these levels.

B. Chronic

The principal adverse health effects of concern are BD-induced lymphoma, leukemia and potential reproductive toxicity. Anemia and other changes in the peripheral blood cells may be indicators of excessive exposure to BD

C. Reproductive

Workers may be concerned about the possibility that their BD exposure may be affecting their ability to procreate a healthy child. For workers with high exposures to BD, especially those who have experienced difficulties in conceiving, miscarriages, or still-births, appropriate medical and laboratory evaluation of fertility may be necessary to determine if BD is having any adverse effect on the reproductive system or on the health of the fetus.

III. Medical Screening Components At-A-Glance

A. Health Questionnaire

The most important goal of the health questionnaire is to elicit information from the worker regarding potential signs or symptoms generally related to leukemia or other blood abnormalities. Therefore, physicians or other licensed health care professionals should be aware of the presenting symptoms and signs of lymphohematopoietic disorders and cancers, as well as the procedures necessary to confirm or exclude such diagnoses. Additionally, the health questionnaire will assist with the identification of workers at greatest risk of developing leukemia or adverse reproductive effects from their exposures to BD.

Workers with a history of reproductive difficulties or a personal or family history of immune deficiency syndromes, blood dyscrasias, lymphoma, or leukemia, and those who are or have been exposed to medicinal drugs or chemicals known to affect the hematopoietic or lymphatic systems may be at higher risk from their exposure to BD. After the initial administration, the health questionnaire must be updated annually.

B. Complete Blood Count (CBC)

The medical screening and surveillance program requires an annual CBC, with differential and platelet count, to be provided for each employee with BD exposure. This test is to be performed on a blood sample obtained by phlebotomy of the venous system or, if technically feasible, from a fingerstick sample of capillary blood. The sample is to be analyzed by an accredited laboratory.

Abnormalities in a CBC may be due to a number of different etiologies. The concern for workers exposed to BD includes, but is not limited to, timely identification of lymphohematopoietic cancers, such as leukemia and non-Hodgkin's lymphoma. Abnormalities of portions of the CBC are identified by comparing an individual's results to those of an established range of normal values for males and females. A substantial change in any individual employee's CBC may also be viewed as "abnormal" for that individual even if all measurements fall within the population-based range of normal values. It is suggested that a flowsheet for laboratory values be included in each employee's medical record so that comparisons and trends in annual CBCs can be easily made.

A determination of the clinical significance of an abnormal CBC shall be the responsibility of the examining physician, other licensed health care professional, or medical specialist to whom the employee is referred. Ideally, an abnormal CBC should be compared to previous CBC measurements for the same employee, when available. Clinical common sense may dictate that a CBC value that is very slightly outside the normal range does not warrant medical concern. A CBC abnormality may also be the result of a temporary physical stressor, such as a transient viral illness, blood donation, or menorrhagia, or laboratory error. In these cases, the CBC should be repeated in a timely fashion, i.e., within 6 weeks, to verify that return to the normal range has occurred. A clinically significant abnormal CBC should result in removal of the employee from further exposure to BD. Transfer of the employee to other work duties in a BD-free environment would be the preferred recommendation.

C. Physical Examination

The medical screening and surveillance program requires an initial physical examination for workers exposed to BD; this examination is repeated once every three years. The initial physical examination should assess each worker's baseline general health and rule out clinical signs of medical conditions that may be caused by or aggravated by occupational BD exposure. The physical examination should be directed at identification of signs lymphohematopoietic disorders, including lymph node enlargement, splenomegaly, and hepatomegaly.

Repeated physical examinations should update objective clinical findings that could be indicative of interim development of a lymphohematopoietic disorder, such as lymphoma, leukemia, or other blood abnormality. Physical examinations may also be provided on an as needed basis in order to follow up on a positive answer on the health questionnaire, or in response to an abnormal CBC. Physical examination of workers who

will no longer be working in jobs with BD exposure are intended to rule out

The need for physical examinations for workers concerned about adverse reproductive effects from their exposure to BD should be identified by the physician or other licensed health care professional and provided accordingly. For these workers, such consultations and examinations may relate to developmental toxicity and reproductive capacity.

Physical examination of workers acutely exposed to significant levels of BD should be especially directed at the respiratory system, eyes, sinuses, skin, nervous system, and any region associated with particular complaints. If the worker has received a severe acute exposure, hospitalization may be required to assure proper medical management. Since this type of exposure may place workers at greater risk of blood abnormalities, a CBC must be obtained within 48 hours and repeated at one, two, and three months.

APPENDIX D TO \$1910.1051—SAMPLING AND ANALYTICAL METHOD FOR 1,3-BUTADIENE (NON-MANDATORY)

OSHA Method No.: 56.

Matrix: Air.

Target concentration: 1 ppm (2.21 mg/m³)

Procedure: Air samples are collected by drawing known volumes of air through sampling tubes containing charcoal adsorbent which has been coated with 4-tert-butylcatechol. The samples are desorbed with carbon disulfide and then analyzed by gas chromatography using a flame ionization detector.

Recommended sampling rate and air volume: 0.05 L/min and 3 L.

Detection limit of the overall procedure: 90 ppb (200 $\mbox{ug/m}^3$) (based on 3 L air volume).

Reliable quantitation limit: 155 ppb (343 ug/m³) (based on 3 L air volume).

Standard error of estimate at the target concentration: 6.5%.

Special requirements: The sampling tubes must be coated with 4-tert-butylcatechol. Collected samples should be stored in a freezer.

Status of method: A sampling and analytical method has been subjected to the established evaluation procedures of the Organic Methods Evaluation Branch, OSHA Analytical Laboratory, Salt Lake City, Utah 84165.

1. Background

This work was undertaken to develop a sampling and analytical procedure for BD at 1 ppm. The current method recommended by OSHA for collecting BD uses activated coconut shell charcoal as the sampling medium (Ref. 5.2). This method was found to be inadequate for use at low BD levels because of sample instability.

The stability of samples has been significantly improved through the use of a specially cleaned charcoal which is coated with 4-tert-butylcatechol (TBC). TBC is a polymerization inhibitor for BD (Ref. 5.3).

1.1.1 Toxic effects

Symptoms of human exposure to BD include irritation of the eyes, nose and throat. It can also cause coughing, drowsiness and fatigue. Dermatitis and frostbite can result from skin exposure to liquid BD. (Ref. 5.1)

NIOSH recommends that BD be handled in the workplace as a potential occupational carcinogen. This recommendation is based on two inhalation studies that resulted in cancers at multiple sites in rats and in mice. BD has also demonstrated mutagenic activity in the presence of a liver microsomal activating system. It has also been reported to have adverse reproductive effects. (Ref. 5.1)

1.1.2. Potential workplace exposure

About 90% of the annual production of BD is used to manufacture styrene-butadiene rubber and Polybutadiene rubber. Other uses include: Polychloroprene rubber, acrylonitrile butadiene-stryene resins, nylon intermediates, styrene-butadiene latexes, butadiene polymers, thermoplastic elastomers, nitrile resins, methyl methacrylate-butadiene styrene resins and chemical intermediates. (Ref. 5.1)

1.1.3. Physical properties (Ref. 5.1)

CAS No.: 106-99-0 Molecular weight: 54.1 Appearance: Colorless gas

Boiling point: -4.41 °C (760 mm Hg)

Freezing point: -108.9 °C

Vapor pressure: 2 atm @ 15.3 °C; 5 atm @ 47 °C

Explosive limits: 2 to 11.5% (by volume in air)

Odor threshold: 0.45 ppm

Structural formula: H2 C:CHCH:CH2

Synonyms: BD; biethylene; bivinyl; butadiene; divinyl; buta-1,3-diene; alpha-gammabutadiene; erythrene; NCI-C50602; pyrrolylene; vinylethylene.

1.2. Limit defining parameters

The analyte air concentrations listed throughout this method are based on an air volume of 3 L and a desorption volume of 1 mL. Air concentrations listed in ppm are referenced to $25\,^{\circ}\text{C}$ and $760\,\text{mm}$ Hg.

1.2.1. Detection limit of the analytical procedure

The detection limit of the analytical procedure was 304 pg per injection. This was the amount of BD which gave a response relative to the interferences present in a standard.

1.2.2. Detection limit of the overall procedure

The detection limit of the overall procedure was 0.60 μg per sample (90 ppb or 200 $\mu g/$ $m^3). This amount was determined graphically. It was the amount of analyte which, when spiked on the sampling device, would allow recovery approximately equal to the detection limit of the analytical procedure.$

1.2.3. Reliable quantitation limit

The reliable quantitation limit was 1.03 μg per sample (155 ppb or 343 $\mu g/m^3$). This was the smallest amount of analyte which could be quantitated within the limits of a recovery of at least 75% and a precision (± 1.96 SD) of $\pm 25\%$ or better.

1.2.4. Sensitivity¹

The sensitivity of the analytical procedure over a concentration range representing 0.6 to 2 times the target concentration, based on the recommended air volume, was 387 area units per $\mu g/mL$. This value was determined from the slope of the calibration curve. The sensitivity may vary with the particular instrument used in the analysis.

1.2.5. Recovery

The recovery of BD from samples used in storage tests remained above 77% when the samples were stored at ambient temperature and above 94% when the samples were stored at refrigerated temperature. These values were determined from regression lines which were calculated from the storage data. The recovery of the analyte from the collection device must be at least 75% following storage.

1.2.6. Precision (analytical method only)

The pooled coefficient of variation obtained from replicate determinations of analytical standards over the range of 0.6 to 2 times the target concentration was 0.011.

1.2.7. Precision (overall procedure)

The precision at the 95% confidence level for the refrigerated temperature storage test was $\pm 12.7\%$. This value includes an additional $\pm 5\%$ for sampling error. The overall procedure must provide results at the target concentrations that are $\pm 25\%$ at the 95% confidence level.

¹The reliable quantitation limit and detection limits reported in the method are based upon optimization of the instrument for the smallest possible amount of analyte. When the target concentration of an analyte is exceptionally higher than these limits, they may not be attainable at the routine operation parameters.

1.2.8. Reproducibility

Samples collected from a controlled test atmosphere and a draft copy of this procedure were given to a chemist unassociated with this evaluation. The average recovery was 97.2% and the standard deviation was

2. Sampling procedure

2.1. Apparatus

- 2.1.1. Samples are collected by use of a personal sampling pump that can be calibrated to within $\pm 5\%$ of the recommended 0.05 L/min sampling rate with the sampling tube in line.
- 2.1.2. Samples are collected with laboratory prepared sampling tubes. The sampling tube is constructed of silane-treated glass and is about 5-cm long. The ID is 4 mm and the OD is 6 mm. One end of the tube is tapered so that a glass wool end plug will hold the contents of the tube in place during sampling. The opening in the tapered end of the sampling tube is at least one-half the ID of the tube (2 mm). The other end of the sampling tube is open to its full 4-mm ID to facilitate packing of the tube. Both ends of the tube are fire-polished for safety. The tube is packed with 2 sections of pretreated charcoal which has been coated with TBC. The tube is packed with a 50-mg backup section, located nearest the tapered end, and with a 100-mg sampling section of charcoal. The two sections of coated adsorbent are separated and retained with small plugs of silanized glass wool. Following packing, the sampling tubes are sealed with two 7/32 inch OD plastic end caps. Instructions for the pretreatment and coating of the charcoal are presented in Section 4.1 of this method.

2.2. Reagents

None required.

2.3. Technique

- *2.3.1.* Properly label the sampling tube before sampling and then remove the plastic end caps.
- 2.3.2. Attach the sampling tube to the pump using a section of flexible plastic tubing such that the larger front section of the sampling tube is exposed directly to the atmosphere. Do not place any tubing ahead of the sampling tube. The sampling tube should be attached in the worker's breathing zone in a vertical manner such that it does not impede work performance.
- 2.3.3. After sampling for the appropriate time, remove the sampling tube from the pump and then seal the tube with plastic end caps. Wrap the tube lengthwise.

- 2.3.4. Include at least one blank for each sampling set. The blank should be handled in the same manner as the samples with the exception that air is not drawn through it.
- 2.3.5. List any potential interferences on the sample data sheet.
- 2.3.6. The samples require no special shipping precautions under normal conditions. The samples should be refrigerated if they are to be exposed to higher than normal ambient temperatures. If the samples are to be stored before they are shipped to the laboratory, they should be kept in a freezer. The samples should be placed in a freezer upon receipt at the laboratory.

2.4. Breakthrough

(Breakthrough was defined as the relative amount of analyte found on the backup section of the tube in relation to the total amount of analyte collected on the sampling tube. Five-percent breakthrough occurred after sampling a test atmosphere containing 2.0 ppm BD for 90 min at 0.05 L/min. At the end of this time 4.5 L of air had been sampled and 20.1 μg of the analyte was collected. The relative humidity of the sampled air was 80% at 23 °C.)

Breakthrough studies have shown that the recommended sampling procedure can be used at air concentrations higher than the target concentration. The sampling time, however, should be reduced to 45 min if both the expected BD level and the relative humidity of the sampled air are high.

2.5. Desorption efficiency

The average desorption efficiency for BD from TBC coated charcoal over the range from 0.6 to 2 times the target concentration was 96.4%. The efficiency was essentially constant over the range studied.

2.6. Recommended air volume and sampling rate

2.6.1. The recommended air volume is 3L. 2.6.2. The recommended sampling rate is 0.05 L/min for 1 hour.

2.7. Interferences

There are no known interferences to the sampling method.

2.8. Safety precautions

- 2.8.1. Attach the sampling equipment to the worker in such a manner that it will not interfere with work performance or safety.
- 2.8.2. Follow all safety practices that apply to the work area being sampled.

3. Analytical procedure

3.1. Apparatus

- gas chromatograph equipped with a flame ionization detector
- 3.1.2. A GC column capable of resolving the analytes from any interference.3
- 3.1.3. Vials, glass 2-mL with Teflon-lined caps.
- 3.1.4. Disposable Pasteur-type pipets, volumetric flasks, pipets and syringes for preparing samples and standards, making dilutions and performing injections.

3.2. Reagents

3.2.1. Carbon disulfide.4

The benzene contaminant that was present in the carbon disulfide was used as an internal standard (ISTD) in this evaluation.

3.2.2. Nitrogen, hydrogen and air, GC grade.

3.2.3. BD of known high purity.5

3.3. Standard preparation

Prepare standards by diluting 331 known volumes of BD gas with carbon disulfide. This can be accomplished by injecting the appropriate volume of BD into the headspace above the 1-mL of carbon disulfide contained in sealed 2-mL vial. Shake the vial after the needle is removed from the septum.6

3.3.2. The mass of BD gas used to prepare standards can be determined by use of the following equations:

MV = (760/BP)(273+t)/(273)(22.41)

MV = ambient molar volume BP = ambient barometric pressure T = ambient temperature $\mu g/\mu L = 54.09/MV$ $\mu g/standard = (\mu g/\mu L)(\mu L)$ BD used to prepare the standard

²A Hewlett-Packard Model 5840A GC was used for this evaluation. Injections were performed using a Hewlett-Packard Model 7671A automatic sampler.

3 A 20-ft x 1/8-inch OD stainless steel GC column containing 20% FFAP on 80/100 mesh Chromabsorb W-AW-DMCS was used for this evaluation.

⁴Fisher Scientific Company A.C.S. Reagent Grade solvent was used in this evaluation.

5 Matheson Gas Products CP Grade 1 3-butadiene was used in this study.

6A standard containing 7.71 μg/mL (at ambient temperature and pressure) was prepared by diluting 4 μL of the gas with 1-mL of carbon disulfide.

3.4. Sample preparation

- Transfer the 100-mg section of the sampling tube to a 2-mL vial. Place the 50mg section in a separate vial. If the glass wool plugs contain a significant amount of charcoal, place them with the appropriate sampling tube section.
- Add 1-mL of carbon disulfide to 3.4.2. each vial.
- 3.4.3. Seal the vials with Teflon-lined caps and then allow them to desorb for one hour. Shake the vials by hand vigorously several times during the desorption period.
- 3.4.4. If it is not possible to analyze the samples within 4 hours, separate the carbon disulfide from the charcoal, using a disposable Pasteur-type pipet, following the one hour. This separation will improve the stability of desorbed samples.

3.4.5. Save the used sampling tubes to be cleaned and repacked with fresh adsorbent.

3.5. Analysis

3.5.1. GC Conditions Column temperature: 95 °C Injector temperature: 180 °C Detector temperature: 275 °C Carrier gas flow rate: 30 mL/min Injection volume: 0.80 μL

GČ column: 20-ft x 1/8-in OD stainless steel GC column containing 20% FFAP on 80/100 Chromabsorb W-AW-

DMCS.

- 3.5.2. Chromatogram. See Section 4.2.
- 3.5.3. Use a suitable method, such as electronic or peak heights, to measure detector response.
- Prepare a calibration curve using several standard solutions of different concentrations. Prepare the calibration curve daily. Program the integrator to report the results in µg/mL.

3.5.5. Bracket sample concentrations with standards

3.6. Interferences (analytical)

- 3.6.1. Any compound with the same general retention time as the analyte and which also gives a detector response is a potential interference. Possible interferences should be reported by the industrial hygienist to the laboratory with submitted samples.
- 3.6.2. GC parameters (temperature, column, etc.) may be changed to circumvent interferences.
- A useful means of structure des-3.6.3. ignation is GC/MS. It is recommended that this procedure be used to confirm samples whenever possible.

3.7. Calculations

3.7.1. Results are obtained by use of calibration curves. Calibration curves are prepared by plotting detector response against concentration for each standard. The best line through the data points is determined by curve fitting. $\,$

3.7.2. The concentration, in ug/mL, for a particular sample is determined by comparing its detector response to the calibration curve. If any analyte is found on the backup section, this amount is added to the amount found on the front section. Blank corrections should be performed before adding the results together.

3.7.3. The BD air concentration can be expressed using the following equation:

 $mg/m^3 = (A)(B)/(C)(D)$

Where:

 $A = \mu g/mL$ from Section 3.7.2

B = volume

C = L of air sampled

D = efficiency

3.7.4. The following equation can be used to convert results in mg/m^3 to ppm: ppm = $(mg/m^3)(24.46)/54.09$

ppin = (mg/m²)(24.46)/3

Where:

 mg/m^3 = result from Section 3.7.3.

 $24.46 = \mbox{molar}$ volume of an ideal gas at 760 mm Hg and 25 °C.

3.8. Safety precautions (analytical)

 $\it 3.8.1.$ Avoid skin contact and inhalation of all chemicals.

3.8.2. Restrict the use of all chemicals to a fume hood whenever possible.

3.8.3. Wear safety glasses and a lab coat in all laboratory areas.

4. Additional Information

4.1. A procedure to prepare specially cleaned charcoal coated with TBC

4.1.1. Apparatus.

4.1.1.1. Magnetic stirrer and stir bar.

4.1.1.2. Tube furnace capable of maintaining a temperature of 700 $^{\circ}\text{C}$ and equipped with a quartz tube that can hold 30 g of charcoal.8

4.1.1.3. A means to purge nitrogen gas through the charcoal inside the quartz tube. 4.1.1.4. Water bath capable of maintain-

ing a temperature of 60 °C.

4.1.1.5. Miscellaneous laboratory equipment: One-liter vacuum flask, 1-L Erlenmeyer flask, 350-M1 Buchner funnel with a coarse fitted disc, 4-oz brown bottle, rubber stopper, Teflon tape etc.

4.1.2. Reagents

4.1.2.1. Phosphoric acid, 10% by weight, in water.9

4.1.2.2. 4-tert-Butylcatechol (TBC).10

4.1.2.3. Specially cleaned coconut shell charcoal, 20/40 mesh. 11

4.1.2.4. Nitrogen gas, GC grade.

4.1.3. Procedure.

Weigh 30g of charcoal into a 500-mL Erlenmeyer flask. Add about 250 mL of 10% phosphoric acid to the flask and then swirl the mixture. Stir the mixture for 1 hour using a magnetic stirrer. Filter the mixture using a fitted Buchner funnel. Wash the charcoal several times with 250-mL portions of deionized water to remove all traces of the acid. Transfer the washed charcoal to the tube furnace quartz tube. Place the quartz tube in the furnace and then connect the nitrogen gas purge to the tube. Fire the charcoal to 700°C. Maintain that temperature for at least 1 hour. After the charcoal has cooled to room temperature, transfer it to a tared beaker. Determine the weight of the charcoal and then add an amount of TBC which is 10% of the charcoal, by weight.

CAUTION-TBC is toxic and should only be handled in a fume hood while wearing gloves.

Carefully mix the contents of the beaker and then transfer the mixture to a 4-oz bottle. Stopper the bottle with a clean rubber stopper which has been wrapped with Teflon tape. Clamp the bottle in a water bath so that the water level is above the charcoal level. Gently heat the bath to 60°C and then maintain that temperature for 1 hour. Cool the charcoal to room temperature and then transfer the coated charcoal to a suitable container.

The coated charcoal is now ready to be packed into sampling tubes. The sampling tubes should be stored in a sealed container to prevent contamination. Sampling tubes should be stored in the dark at room temperature. The sampling tubes should be segregated by coated adsorbent lot number.

4.2 Chromatograms

The chromatograms were obtained using the recommended analytical method. The chart speed was set at 1 cm/min for the first three min and then at 0.2 cm/min for the time remaining in the analysis.

The peak which elutes just before BD is a reaction product between an impurity on the charcoal and TBC. This peak is always present, but it is easily resolved from the analyte. The peak which elutes immediately before benzene is an oxidation product of TBC.

5. References

5.1. "Current Intelligence Bulletin 41, 1,3-Butadiene", U.S. Dept. of Health and Human

 $^{^8\}mbox{A}$ Lindberg Type 55035 Tube furnace was used in this evaluation.

⁹ Baker Analyzed'' Reagent grade was diluted with water for use in this evaluation.

 $^{^{10}\,}$ The Aldrich Chemical Company 99% grade was used in this evaluation.

¹¹ Specially cleaned charcoal was obtained from Supelco, Inc. for use in this evaluation. The cleaning process used by Supelco is proprietary.

29 CFR Ch. XVII (7-1-99 Edition)

§ 1910.1051

Services, Public Health Service, Center for Disease Control, NIOSH.

5.2. "NIOSH Manual of Analytical Meth-

5.2. "NIOSH Manual of Analytical Methods", 2nd ed; U.S. Dept. of Health Education and Welfare, National Institute for Occupational Safety and Health: Cincinnati, OH. 1977, Vol. 2, Method No. S91 DHEW (NIOSH) Publ. (US), No. 77–157–B.

5.3. Hawley, G.C., Ed. "The Condensed Chemical Dictionary", 8th ed.; Van Nostrand Rienhold Company: New York, 1971; 139.5.4. Chem. Eng. News (June 10, 1985), (63), 22-66.

APPENDIX E [RESERVED]

APPENDIX F TO §1910.1051—MEDICAL QUESTIONNAIRES (NON-MANDATORY)

1,3 -Butadiene (BD) Initial Health Questionnaire

DIRECTIONS:

You have been asked to answer the questions on this form because you work with BD (butadiene). These questions are about your work, medical history, and health concerns. Please do your best to answer all of the questions. If you need help, please tell the doctor or health care professional who reviews this form.

This form is a confidential medical record. Only information directly related to your health and safety on the job may be given to your employer. Personal health information will not be given to anyone without your consent.

Date:				
Name:	First	MI	SSN_	
Job Title:				
Company's Name:				
Supervisor's Name:		Supervisor's]	Phone No.:()

Work History

 Please list all jobs you have had in the past, starting with the job you have now and moving back in time to your first job. (For more space, write on the back of this page.)

Main Job Duty	Years	Company Name City, State	Chemicals
1			
2			
3			
4		_	
5			
6			
7			
8		·	

2.	Please describe what you do during a typical work day. Be sure to tell about your work with BD.
3.	Please check any of these chemicals that you work with now or have worked with in the past:
insectic	arsine carbon disulfide
dusts	<u> </u>
4.	Please check the protective clothing or equipment you use at the job you have now:
	gloves coveralls respirator dust mask safety glasses, goggles
Please c	ircle your answer of yes or no.
5.	Does your protective clothing or equipment fit you properly? yes no
6.	Have you ever made changes in your protective clothing or equipment to make it fit better? yes no
7.	Have you been exposed to BD when you were not wearing protective clothing or equipment? yes no
8.	Where do you eat, drink and/or smoke when you are at work? (Please check all that apply.) Cafeteria/restaurant/snack bar Break room/employee lounge Smoking lounge At my work station
Please c	ircle your answer.
9.	Have you been exposed to radiation (like x-rays or nuclear material) at the job you have now or at past jobs? yes no
10.	Do you have any hobbies that expose you to dusts or chemicals (including paints, glues, etc.)? yes no
11.	Do you have any second or side jobs? yes no
	If yes, what are your duties there?

§ 1910	.1051		29 CFR Ch	n. XVII (7-1-99 Editior		
12.	Where you in the military? yes no If yes, what did you do in the military? Family Health History					
	DI	SEASE	FAMIL	Y MEMBER		
Cancer	[
Lymph	ioma					
Sickle	Cell Disease or Tra	it				
Immur	ne Disease					
Leuker	nia					
Anemi	a					
2.	Please fill in the fo	llowing information about famil	ly health:			
	<u>Relative</u>	Alive?	Age at death?	Cause of death?		
Father						
Mothe	г					
Brothe	r/Sister		******			
Brothe	r/Sister					
Brothe	r/Sister	<u></u>				
		Personal Health	History			
Birth Da	ate//	Age Sex	Height	Weight		
Please c	ircle your answer.			•		
1.	Do you smoke any	tobacco products? yes no				
	•	any kind of surgery or operatio				

If yes, what type of surgery:_

3.	Have you ever been in the hospital for any other reasons? yes no		
	If yes, please describe the reason:		
4.	Do you have any on-going or current medical problems or conditions? yes no		
	If yes, please describe:		
5.	Do you now have or have you ever had any of the following? Please check all that apply to you.		
anemia HIV/Al weakne sickle c miscarr skin ras bloody leukemi neck ma wheezir yellowir	kidney problems child with birth defect enlarged lymph nodes autoimmune disease iage liver disease overly tired the cancer lung problems stools infertility rheumatoid arthritis ia/lymphoma drinking problems mononucleosis ("mono") ass/swelling thyroid problems nagging cough		
6.	Do you have any symptoms or health problems that you think may be related to your work with BD? yes no		
	If yes, please describe:		
7.	Have any of your co-workers had similar symptoms or problems? yes no don't know		
	If yes, please describe:		
8.	Do you notice any irritation of your eyes, nose, throat, lungs, or skin when working with BD? yes no		
9.	Do you notice any blurred vision, coughing, drowsiness, nausea or headache when working with BD? yes no		
10.	Do you take any medications (including birth control or over-the-counter)? yes no		
	If yes, please list:		

Are you allergic to any medication, food, or chemicals? yes no
If yes, please list:
Do you have any health conditions not covered by this questionnaire that you think are affected your work with BD? yes no
If yes, please explain:
Did you understand all the questions? yes no
Signature

1,3 -Butadiene (BD) Update Health Questionnaire

DIRECTIONS:

You have been asked to answer the questions on this form because you work with BD (butadiene). These questions ask about changes in your work, medical history, and health concerns since the last time you were evaluated. Please do your best to answer all of the questions. If you need help, please tell the doctor or health care professional who reviews this form.

This form is a confidential medical record. Only information directly related to your health and safety on the job may be given to your employer. Personal health information will not be given to anyone without your consent.

Date:				
Name:_				
	Last	First	MI	
Job title	:			
Compar	ny's Name:			
Supervi	sor's Name:			Supervisor's Phone No.()
			Present Wor	k History
1.	Please describe a	ny NEW duties	that you have	at your job:
2	Please list any ad			
	·		•	
Please c	ircle your answer.			
3.	Are you exposed exposure to BD?		micals in you	r work since the last time you were evaluated for
	If yes, please list	what they are:	- · · · · · · · · · · · · · · · · · · ·	
4.	Does your person	al protective eq	uipment and	clothing fit you properly? yes no
5.	•		•	lothing to make it fit better? yes no

6.	Have you been exposed to BD when you were not wearing protective equipment or clothing? yes no				
7.	Are you exposed to any NEW chemicals at home or while working on hobbies? yes no				
	If yes, please list what they are:				
8.	Since your last BD health evaluation, have you started working any new second or side jobs? yes no				
	If yes, what are your duties there?				
	Personal Health History				
1.	What is your current weight? pounds				
2.	Have you been diagnosed with any new medical conditions or illness since your last evaluation yes no				
	If yes, please tell what they are:				
	Since your last evaluation, have you been in the hospital for any illnesses, injuries, or surgery yes no				
3.					
3.					
3.	yes no				
 4. 	yes no				
4. unexpanem HIV// weak sickle misca skin r blood	yes no If yes, please describe: Do you have any of the following? Please place a check for all that apply to you. plained fever bruising easily still birth lupus eye redness AIDS weight loss lumps you can feel ness kidney problems child with birth defect ecell enlarged lymph nodes autoimmune disease arriage liver disease overly tired				

chest pa	in
Please c	ircle your answer.
5.	Do you have any symptoms or health problems that you think may be related to your work with BD? yes no
	If yes, please describe:
6.	Have any of your co-workers had similar symptoms or problems? yes no don't know
	If yes, please describe:
7.	Do you notice any irritation of your eyes, nose, throat, lungs, or skin when working with BD? yes no
8.	Do you notice any blurred vision, coughing, drowsiness, nausea, or headache when working with BD? yes no
9.	Have you been taking any NEW medications (including birth control or over-the-counter)? yes no
	If yes, please list:
10.	Have you developed any NEW allergies to medications, foods, or chemicals? yes no
	If yes, please list:
11.	Do you have any health conditions not covered by this questionnaire that you think are affected by your work with BD? yes no
	If yes, please explain:
12.	Did you understand all the questions? yes no
Sig	gnature

425

[61 FR 56831, Nov. 4, 1996, as amended at 63 FR 1294, Jan. 8, 1998]

§1910.1052 Methylene Chloride.

This occupational health standard establishes requirements for employers to control occupational exposure to methylene chloride (MC). Employees exposed to MC are at increased risk of developing cancer, adverse effects on the heart, central nervous system and liver, and skin or eye irritation. Exposure may occur through inhalation, by absorption through the skin, through contact with the skin. MC is a solvent which is used in many different types of work activities, such as paint stripping, polyurethane foam manufacturing, and cleaning and degreasing. Under the requirements of paragraph (d) of this section, each covered employer must make an initial determination of each employee's exposure to MC. If the employer determines that employees are exposed below the action level, the only other provisions of this section that apply are that a record must be made of the determination, the employees must receive information and training under paragraph (l) of this section and, where appropriate, employees must be protected from contact with liquid MC under paragraph (h) of this section. The provisions of the MC standard are as follows:

(a) *Scope and application*. This section applies to all occupational exposures to methylene chloride (MC), Chemical Abstracts Service Registry Number 75-09-2, in general industry, construction and shipyard employment.

(b) *Definitions*. For the purposes of this section, the following definitions shall apply:

Action level means a concentration of airborne MC of 12.5 parts per million (ppm) calculated as an eight (8)-hour time-weighted average (TWA).

Assistant Secretary means the Assistant Secretary of Labor for Occupational Safety and Health, U.S. Department of Labor, or designee.

Authorized person means any person specifically authorized by the employer and required by work duties to be present in regulated areas, or any person entering such an area as a designated representative of employees for the purpose of exercising the right to observe monitoring and measuring procedures under paragraph (d) of this sec-

tion, or any other person authorized by the OSH Act or regulations issued under the Act.

Director means the Director of the National Institute for Occupational Safety and Health, U.S. Department of Health and Human Services, or designee.

Emergency means any occurrence, such as, but not limited to, equipment failure, rupture of containers, or failure of control equipment, which results, or is likely to result in an uncontrolled release of MC. If an incidental release of MC can be controlled by employees such as maintenance personnel at the time of release and in accordance with the leak/spill provisions required by paragraph (f) of this section, it is not considered an emergency as defined by this standard.

Employee exposure means exposure to airborne MC which occurs or would occur if the employee were not using respiratory protection.

Methylene chloride (MC) means an organic compound with chemical formula, CH₂ Cl₂. Its Chemical Abstracts Service Registry Number is 75–09–2. Its molecular weight is 84.9 g/mole.

Physician or other licensed health care professional is an individual whose legally permitted scope of practice (i.e., license, registration, or certification) allows him or her to independently provide or be delegated the responsibility to provide some or all of the health care services required by paragraph (j) of this section.

Regulated area means an area, demarcated by the employer, where an employee's exposure to airborne concentrations of MC exceeds or can reasonably be expected to exceed either the 8-hour TWA PEL or the STEL.

Symptom means central nervous system effects such as headaches, disorientation, dizziness, fatigue, and decreased attention span; skin effects such as chapping, erythema, cracked skin, or skin burns; and cardiac effects such as chest pain or shortness of breath.

This section means this methylene chloride standard.

(c) Permissible exposure limits (PELs)— (1) Eight-hour time-weighted average (TWA) PEL. The employer shall ensure that no employee is exposed to an airborne concentration of MC in excess of twenty-five parts of MC per million parts of air (25 ppm) as an 8-hour TWA.

- (2) Short-term exposure limit (STEL). The employer shall ensure that no employee is exposed to an airborne concentration of MC in excess of one hundred and twenty-five parts of MC per million parts of air (125 ppm) as determined over a sampling period of fifteen minutes.
- (d) Exposure monitoring—(1) Characterization of employee exposure. (i) Where MC is present in the workplace, the employer shall determine each employee's exposure by either:
- (A) Taking a personal breathing zone air sample of each employee's exposure or
- (B) Taking personal breathing zone air samples that are representative of each employee's exposure.
- (ii) Representative samples. The employer may consider personal breathing zone air samples to be representative of employee exposures when they are taken as follows:
- (A) 8-hour TWA PEL. The employer has taken one or more personal breathing zone air samples for at least one employee in each job classification in a work area during every work shift, and the employee sampled is expected to have the highest MC exposure.
- (B) Short-term exposure limits. The employer has taken one or more personal breathing zone air samples which indicate the highest likely 15-minute exposures during such operations for at least one employee in each job classification in the work area during everywork shift, and the employee sampled is expected to have the highest MC exposure.
- (C) Exception. Personal breathing zone air samples taken during one work shift may be used to represent employee exposures on other work shifts where the employer can document that the tasks performed and conditions in the workplace are similar across shifts.
- (iii) Accuracy of monitoring. The employer shall ensure that the methods

- used to perform exposure monitoring produce results that are accurate to a confidence level of 95 percent, and are:
- (A) Within plus or minus 25 percent for airborne concentrations of MC above the 8-hour TWA PEL or the STEL; or
- (B) Within plus or minus 35 percent for airborne concentrations of MC at or above the action level but at or below the 8-hour TWA PEL.
- (2) Initial determination. Each employer whose employees are exposed to MC shall perform initial exposure monitoring to determine each affected employee's exposure, except under the following conditions:
- (i) Where objective data demonstrate that MC cannot be released in the workplace in airborne concentrations at or above the action level or above the STEL. The objective data shall represent the highest MC exposures likely to occur under reasonably foreseeable conditions of processing, use, or handling. The employer shall document the objective data exemption as specified in paragraph (m) of this section;
- (ii) Where the employer has performed exposure monitoring within 12 months prior to April 10, 1997 and that exposure monitoring meets all other requirements of this section, and was conducted under conditions substantially equivalent to existing conditions; or
- (iii) Where employees are exposed to MC on fewer than 30 days per year (e.g., on a construction site), and the employer has measurements by directreading instruments which give immediate results (such as a detector tube) and which provide sufficient information regarding employee exposures to determine what control measures are necessary to reduce exposures to acceptable levels.
- (3) Periodic monitoring. Where the initial determination shows employee exposures at or above the action level or above the STEL, the employer shall establish an exposure monitoring program for periodic monitoring of employee exposure to MC in accordance with Table 1:

TABLE 1—INITIAL DETERMINATION EXPOSURE SCENARIOS AND THEIR ASSOCIATED MONITORING FREQUENCIES

T NEGOTIONS				
Exposure scenario	Required monitoring activity			
Below the action level and at or below the STEL.	No 8-hour TWA or STEL monitoring required.			
Below the action level and above the STEL At or above the action level, at or below the TWA, and at or below the STEL.	No 8-hour TWA monitoring required; monitor STEL exposures every three months. Monitor 8-hour TWA exposures every six months.			
At or above the action level, at or below the TWA, and above the STEL. Above the TWA and at or below the STEL	Monitor 8-hour TWA exposures every six months and monitor STEL exposures every three months. Monitor 8-hour TWA exposures every three months. In addition, without regard to the last sentence of the note to paragraph (d)(3), the following employers must monitor STEL exposures every three months until either the date by which they must achieve the 8-hour TWA PEL under paragraph (n) of this section or the			
	date by which they in fact achieve the 8-hour TWA PEL, whichever comes first: employers engaged in polyurethane foam manufacturing; foam fabrication; furniture refinishing; general aviation aircraft stripping; product formulation; use of MC-based adhesives for boat building and repair, recreational vehicle manufacture, van conversion, or upholstery; and use of MC in construction work for restoration and preservation of buildings, painting and paint removal, cabinet making, or floor refinishing and resurfacing.			
Above the TWA and above the STEL	Monitor 8-hour TWA exposures and STEL exposures every three months.			

[NOTE TO PARAGRAPH (d)(3): The employer may decrease the frequency of 8-hour TWA exposure monitoring to every six months when at least two consecutive measurements taken at least seven days apart show exposures to be at or below the 8-hour TWA PEL. The employer may discontinue the periodic 8-hour TWA monitoring for employees where at least two consecutive measurements taken at least seven days apart are below the action level. The employer may discontinue the periodic STEL monitoring for employees where at least two consecutive measurements taken at least 7 days apart are at or below the STEL.]

- (4) Additional monitoring. (i) The employer shall perform exposure monitoring when a change in workplace conditions indicates that employee exposure may have increased. Examples of situations that may require additional monitoring include changes in production, process, control equipment, or work practices, or a leak, rupture, or other breakdown.
- (ii) Where exposure monitoring is performed due to a spill, leak, rupture or equipment breakdown, the employer shall clean-up the MC and perform the appropriate repairs before monitoring.
- (5) Employee notification of monitoring results. (i) The employer shall, within 15 working days after the receipt of the results of any monitoring performed under this section, notify each affected employee of these results in writing, either individually or by posting of results in an appropriate location that is accessible to affected employees.

- (ii) Whenever monitoring results indicate that employee exposure is above the 8-hour TWA PEL or the STEL, the employer shall describe in the written notification the corrective action being taken to reduce employee exposure to or below the 8-hour TWA PEL or STEL and the schedule for completion of this action.
- (6) Observation of monitoring—(i) Employee observation. The employer shall provide affected employees or their designated representatives an opportunity to observe any monitoring of employee exposure to MC conducted in accordance with this section.
- (ii) Observation procedures. When observation of the monitoring of employee exposure to MC requires entry into an area where the use of protective clothing or equipment is required, the employer shall provide, at no cost to the observer(s), and the observer(s) shall be required to use such clothing and equipment and shall comply with all other applicable safety and health procedures.
- (e) Regulated areas. (1) The employer shall establish a regulated area wherever an employee's exposure to airborne concentrations of MC exceeds or can reasonably be expected to exceed either the 8-hour TWA PEL or the STEL.
- (2) The employer shall limit access to regulated areas to authorized persons.
- (3) The employer shall supply a respirator, selected in accordance with

paragraph (h)(3) of this section, to each person who enters a regulated area and shall require each affected employee to use that respirator whenever MC exposures are likely to exceed the 8-hour TWA PEL or STEL.

[NOTE TO PARAGRAPH (e)(3): An employer who has implemented all feasible engineering, work practice and administrative controls (as required in paragraph (f) of this section), and who has established a regulated area (as required by paragraph (e)(1) of this section) where MC exposure can be reliably predicted to exceed the 8-hour TWA PEL or the STEL only on certain days (for example, because of work or process schedule) would need to have affected employees use respirators in that regulated area only on those days.]

- (4) The employer shall ensure that, within a regulated area, employees do not engage in non-work activities which may increase dermal or oral MC exposure.
- (5) The employer shall ensure that while employees are wearing respirators, they do not engage in activities (such as taking medication or chewing gum or tobacco) which interfere with respirator seal or performance.
- (6) The employer shall demarcate regulated areas from the rest of the workplace in any manner that adequately establishes and alerts employees to the boundaries of the area and minimizes the number of authorized employees exposed to MC within the regulated area.
- (7) An employer at a multi-employer worksite who establishes a regulated area shall communicate the access restrictions and locations of these areas to all other employers with work operations at that worksite.
- (f) Methods of compliance—(1) Engineering and work practice controls. The employer shall institute and maintain the effectiveness of engineering controls and work practices to reduce employee exposure to or below the PELs except to the extent that the employer can demonstrate that such controls are not feasible. Wherever the feasible engineering controls and work practices which can be instituted are not sufficient to reduce employee exposure to or below the 8-TWA PEL or STEL, the employer shall use them to reduce employee exposure to the lowest levels achievable by these controls and shall

supplement them by the use of respiratory protection that complies with the requirements of paragraph (g) of this section.

(2) Prohibition of rotation. The employer shall not implement a schedule of employee rotation as a means of compliance with the PELs.

(3) Leak and spill detection. (i) The employer shall implement procedures to detect leaks of MC in the workplace. In work areas where spills may occur, the employer shall make provisions to contain any spills and to safely dispose of any MC-contaminated waste materials.

(ii) The employer shall ensure that all incidental leaks are repaired and that incidental spills are cleaned promptly by employees who use the appropriate personal protective equipment and are trained in proper methods of cleanup.

[NOTE TO PARAGRAPH (f)(3)(ii): See Appendix A of this section for examples of procedures that satisfy this requirement. Employers covered by this standard may also be subject to the hazardous waste and emergency response provisions contained in 29 CFR 1910.120 (q).]

- (g) Respiratory protection—(1) General. For employees who use respirators required by this section, the employer must provide respirators that comply with the requirements of this paragraph. Respirators must be used during:
- (i) Periods when an employee's exposure to MC exceeds the 8-hour TWA PEL, or STEL (for example, when an employee is using MC in a regulated area).
- (ii) Periods necessary to install or implement feasible engineering and work-practice controls.
- (iii) A few work operations, such as some maintenance operations and repair activities, for which the employer demonstrates that engineering and work-practice controls are infeasible.
- (iv) Work operations for which feasible engineering and work-practice controls are not sufficient to reduce employee exposures to or below the PELs.
 - (v) Emergencies.
- (2) Respirator program. (i) The employer must implement a respiratory protection program in accordance with 29 CFR 1910.134 (b) through (m) (except (d)(1)(iii) and (d)(3)(iii)(B) (1) and (2)).

(ii) Employers who provide employees with gas masks with organic-vapor canisters for the purpose of emergency escape must replace the canisters after any emergency use and before the gas masks are returned to service.

(3) Respirator selection. The employer must select appropriate atmosphere-supplying respirators from Table 2 of this section.

TABLE 2—MINIMUM REQUIREMENTS FOR RESPIRATORY PROTECTION FOR AIRBORNE METHYLENE CHLORIDE

Methylene chloride airborne concentration (ppm) or condition of use	Minimum respirator required ¹
Up to 625 ppm (25 X PEL) Up to 1250 ppm (50 X 8–TWA PEL)	(1) Continuous flow supplied-air respirator, hood or helmet. (1) Full facepiece supplied-air respirator operated in negative pressure (demand) mode.
	(2) Full facepiece self-contained breathing apparatus (SCBA) operated in negative pressure (demand) mode.
Up to 5000 ppm (200 X 8-TWA PEL)	(1) Continuous flow supplied-air respirator, full facepiece.
	(2) Pressure demand supplied-air respirator, full facepiece.
	(3) Positive pressure full facepiece SCBA.
Unknown concentration, or above 5000 ppm (Greater than 200 X 8–TWA PEL).	(1) Positive pressure full facepiece SCBA.
,	(2) Full facepiece pressure demand supplied-air respirator with an auxiliary self-contained air supply.
Fire fighting	Positive pressure full facepiece SCBA.
Emergency escape	(1) Any continuous flow or pressure demand SCBA. (2) Gas mask with organic vapor canister.

¹ Respirators assigned for higher airborne concentrations may be used at lower concentrations.

- (4) *Medical evaluation.* Before having an employee use a supplied-air respirator in the negative-pressure mode, or a gas mask with an organic-vapor canister for emergency escape, the employer must:
- (i) Have a physician or other licensed health-care professional (PLHCP) evaluate the employee's ability to use such respiratory protection.
- (ii) Ensure that the PLHCP provides their findings in a written opinion to the employee and the employer.
- (h) Protective Work Clothing and Equipment. (1) Where needed to prevent MC-induced skin or eye irritation, the employer shall provide clean protective clothing and equipment which is resistant to MC, at no cost to the employee, and shall ensure that each affected employee uses it. Eye and face protection shall meet the requirements of 29 CFR 1910.133 or 29 CFR 1915.153, as applicable.
- (2) The employer shall clean, launder, repair and replace all protective clothing and equipment required by this paragraph as needed to maintain their effectiveness.
- (3) The employer shall be responsible for the safe disposal of such clothing and equipment.

- [NOTE TO PARAGRAPH (h)(4): See Appendix A for examples of disposal procedures that will satisfy this requirement.]
- (i) Hygiene facilities. (1) If it is reasonably foreseeable that employees' skin may contact solutions containing 0.1 percent or greater MC (for example, through splashes, spills or improper work practices), the employer shall provide conveniently located washing facilities capable of removing the MC, and shall ensure that affected employees use these facilities as needed.
- (2) If it is reasonably foreseeable that an employee's eyes may contact solutions containing 0.1 percent or greater MC (for example through splashes, spills or improper work practices), the employer shall provide appropriate eyewash facilities within the immediate work area for emergency use, and shall ensure that affected employees use those facilities when necessary.
- (j) Medical surveillance—(1) Affected employees. The employer shall make medical surveillance available for employees who are or may be exposed to MC as follows:
- (i) At or above the action level on 30 or more days per year, or above the 8-hour TWA PEL or the STEL on 10 or more days per year;

- (ii) Above the 8-TWA PEL or STEL for any time period where an employee has been identified by a physician or other licensed health care professional as being at risk from cardiac disease or from some other serious MC-related health condition and such employee requests inclusion in the medical surveil-lance program;
 - (iii) During an emergency.
- (2) Costs. The employer shall provide all required medical surveillance at no cost to affected employees, without loss of pay and at a reasonable time and place.
- (3) Medical personnel. The employer shall ensure that all medical surveillance procedures are performed by a physician or other licensed health care professional, as defined in paragraph (b) of this section.
- (4) Frequency of medical surveillance. The employer shall make medical surveillance available to each affected employee as follows:
- (i) Initial surveillance. The employer shall provide initial medical surveillance under the schedule provided by paragraph (n)(2)(iii) of this section, or before the time of initial assignment of the employee, whichever is later. The employer need not provide the initial surveillance if medical records show that an affected employee has been provided with medical surveillance that complies with this section within 12 months before April 10, 1997.
- (ii) Periodic medical surveillance. The employer shall update the medical and work history for each affected employee annually. The employer shall provide periodic physical examinations, including appropriate laboratory surveillance, as follows:
- (A) For employees 45 years of age or older, within 12 months of the initial surveillance or any subsequent medical surveillance; and
- (B) For employees younger than 45 years of age, within 36 months of the initial surveillance or any subsequent medical surveillance.
- (iii) Termination of employment or reassignment. When an employee leaves the employer's workplace, or is reassigned to an area where exposure to MC is consistently at or below the action level and STEL, medical surveillance shall be made available if six months

- or more have elapsed since the last medical surveillance.
- (iv) Additional surveillance. The employer shall provide additional medical surveillance at frequencies other than those listed above when recommended in the written medical opinion. (For example, the physician or other licensed health care professional may determine an examination is warranted in less than 36 months for employees younger than 45 years of age based upon evaluation of the results of the annual medical and work history.)
- (5) Content of medical surveillance—(i) Medical and work history. The comprehensive medical and work history shall emphasize neurological symptoms, skin conditions, history of hematologic or liver disease, signs or symptoms suggestive of heart disease (angina, coronary artery disease), risk factors for cardiac disease, MC exposures, and work practices and personal protective equipment used during such exposures.
- [NOTE TO PARAGRAPH (j)(5)(i): See Appendix B of this section for an example of a medical and work history format that would satisfy this requirement.]
- (ii) Physical examination. Where physical examinations are provided as required above, the physician or other licensed health care professional shall accord particular attention to the lungs, cardiovascular system (including blood pressure and pulse), liver, nervous system, and skin. The physician or other licensed health care professional shall determine the extent and nature of the physical examination based on the health status of the employee and analysis of the medical and work history.
- (iii) Laboratory surveillance. The physician or other licensed health care professional shall determine the extent of any required laboratory surveillance based on the employee's observed health status and the medical and work history.
- [NOTE TO PARAGRAPH (j)(5)(iii): See Appendix B of this section for information regarding medical tests. Laboratory surveillance may include before- and after-shift carboxyhemoglobin determinations, resting ECG, hematocrit, liver function tests and cholesterol levels.]
- (iv) Other information or reports. The medical surveillance shall also include

any other information or reports the physician or other licensed health care professional determines are necessary to assess the employee's health in relation to MC exposure.

- (6) Content of emergency medical surveillance. The employer shall ensure that medical surveillance made available when an employee has been exposed to MC in emergency situations includes, at a minimum:
- (i) Appropriate emergency treatment and decontamination of the exposed employee;
- (ii) Comprehensive physical examination with special emphasis on the nervous system, cardiovascular system, lungs, liver and skin, including blood pressure and pulse;
- (iii) Updated medical and work history, as appropriate for the medical condition of the employee; and
- (iv) Laboratory surveillance, as indicated by the employee's health status. [NOTE TO PARAGRAPH (j)(6)(iv): See Appendix B for examples of tests which may be appropriate.]
- (7) Additional examinations and referrals. Where the physician or other licensed health care professional determines it is necessary, the scope of the medical examination shall be expanded and the appropriate additional medical surveillance, such as referrals for consultation or examination, shall be provided.
- (8) Information provided to the physician or other licensed health care professional. The employer shall provide the following information to a physician or other licensed health care professional who is involved in the diagnosis of MC-induced health effects:
- (i) A copy of this section including its applicable appendices;
- (ii) A description of the affected employee's past, current and anticipated future duties as they relate to the employee's MC exposure;
- (iii) The employee's former or current exposure levels or, for employees not yet occupationally exposed to MC, the employee's anticipated exposure levels and the frequency and exposure levels anticipated to be associated with emergencies;
- (iv) A description of any personal protective equipment, such as respirators, used or to be used; and

- (v) Information from previous employment-related medical surveillance of the affected employee which is not otherwise available to the physician or other licensed health care professional.
- (9) Written medical opinions. (i) For each physical examination required by this section, the employer shall ensure that the physician or other licensed health care professional provides to the employer and to the affected employee a written opinion regarding the results of that examination within 15 days of completion of the evaluation of medical and laboratory findings, but not more than 30 days after the examination. The written medical opinion shall be limited to the following information:
- (A) The physician or other licensed health care professional's opinion concerning whether exposure to MC may contribute to or aggravate the employee's existing cardiac, hepatic, neurological (including stroke) or dermal disease or whether the employee has any other medical condition(s) that would place the employee's health at increased risk of material impairment from exposure to MC.
- (B) Any recommended limitations upon the employee's exposure to MC, including removal from MC exposure, or upon the employee's use of respirators, protective clothing, or other protective equipment.
- (C) A statement that the employee has been informed by the physician or other licensed health care professional that MC is a potential occupational carcinogen, of risk factors for heart disease, and the potential for exacerbation of underlying heart disease by exposure to MC through its metabolism to carbon monoxide; and
- (D) A statement that the employee has been informed by the physician or other licensed health care professional of the results of the medical examination and any medical conditions resulting from MC exposure which require further explanation or treatment.
- (ii) The employer shall instruct the physician or other licensed health care professional not to reveal to the employer, orally or in the written opinion, any specific records, findings, and diagnoses that have no bearing on occupational exposure to MC.

[Note to paragraph (j)(9)(ii): The written medical opinion may also include information and opinions generated to comply with other OSHA health standards.]

- (10) Medical presumption. For purposes of this paragraph (j) of this section, the physician or other licensed health care professional shall presume, unless medical evidence indicates to the contrary, that a medical condition is unlikely to require medical removal from MC exposure if the employee is not exposed to MC above the 8-hour TWA PEL. If the physician or other licensed health care professional recommends removal for an employee exposed below the 8-hour TWA PEL, the physician or other licensed health care professional shall cite specific medical evidence, sufficient to rebut the presumption that exposure below the 8-hour TWA PEL is unlikely to require removal, to support the recommendation. If such evidence is cited by the physician or other licensed health care professional, the employer must remove the employee. If such evidence is not cited by the physician or other licensed health care professional, the employer is not required to remove the employee.
- (11) Medical Removal Protection (MRP). (i) Temporary medical removal and return of an employee.
- (A) Except as provided in paragraph (j)(10) of this section, when a medical determination recommends removal because the employee's exposure to MC may contribute to or aggravate the employee's existing cardiac, hepatic, neurological (including stroke), or skin disease, the employer must provide medical removal protection benefits to the employee and either:
- (1) Transfer the employee to comparable work where methylene chloride exposure is below the action level; or
- (2) Remove the employee from MC exposure.
- (B) If comparable work is not available and the employer is able to demonstrate that removal and the costs of extending MRP benefits to an additional employee, considering feasibility in relation to the size of the employer's business and the other requirements of this standard, make further reliance on MRP an inappropriate remedy, the employer may retain the additional employee in the existing job

until transfer or removal becomes appropriate, provided:

- (1) The employer ensures that the employee receives additional medical surveillance, including a physical examination at least every 60 days until transfer or removal occurs; and
- (2) The employer or PLHCP informs the employee of the risk to the employee's health from continued MC exposure.
- (C) The employer shall maintain in effect any job-related protective measures or limitations, other than removal, for as long as a medical determination recommends them to be necessary
- (ii) End of MRP benefits and return of the employee to former job status.
- (A) The employer may cease providing MRP benefits at the earliest of the following:
 - (1) Six months;
- (2) Return of the employee to the employee's former job status following receipt of a medical determination concluding that the employee's exposure to MC no longer will aggravate any cardiac, hepatic, neurological (including stroke), or dermal disease;
- (3) Receipt of a medical determination concluding that the employee can never return to MC exposure.
- (B) For the purposes of this paragraph (j), the requirement that an employer return an employee to the employee's former job status is not intended to expand upon or restrict any rights an employee has or would have had, absent temporary medical removal, to a specific job classification or position under the terms of a collective bargaining agreement.
- (12) Medical removal protection benefits.
 (i) For purposes of this paragraph (j), the term medical removal protection benefits means that, for each removal, an employer must maintain for up to six months the earnings, seniority, and other employment rights and benefits of the employee as though the employee had not been removed from MC exposure or transferred to a comparable job.
- (ii) During the period of time that an employee is removed from exposure to MC, the employer may condition the

provision of medical removal protection benefits upon the employee's participation in follow-up medical surveillance made available pursuant to this section.

(iii) If a removed employee files a workers' compensation claim for a MC-related disability, the employer shall continue the MRP benefits required by this paragraph until either the claim is resolved or the 6-month period for payment f MRP benefits has passed, whichever occurs first. To the extent the employee is entitled to indemnity payments for earnings lost during the period of removal, the employer's obligation to provide medical removal protection benefits to the employee shall be reduced by the amount of such indemnity payments.

(iv) The employer's obligation to provide medical removal protection benefits to a removed employee shall be reduced to the extent that the employee receives compensation for earnings lost during the period of removal from either a publicly or an employer-funded compensation program, or receives income from employment with another employer made possible by virtue of the employee's removal.

(13) Voluntary removal or restriction of an employee. Where an employer, although not required by this section to do so, removes an employee from exposure to MC or otherwise places any limitation on an employee due to the effects of MC exposure on the employee's medical condition, the employer shall provide medical removal protection benefits to the employee equal to those required by paragraph (j)(12) of this section.

(14) Multiple health care professional review mechanism. (i) If the employer selects the initial physician or licensed health care professional (PLHCP) to conduct any medical examination or consultation provided to an employee under this paragraph (j)(11), the employer shall notify the employee of the right to seek a second medical opinion each time the employer provides the employee with a copy of the written opinion of that PLHCP.

(ii) If the employee does not agree with the opinion of the employer-selected PLHCP, notifies the employer of that fact, and takes steps to make an appointment with a second PLHCP within 15 days of receiving a copy of the written opinion of the initial PLHCP, the employer shall pay for the PLHCP chosen by the employee to perform at least the following:

- (A) Review any findings, determinations or recommendations of the initial PLHCP; and
- (B) Conduct such examinations, consultations, and laboratory tests as the PLHCP deems necessary to facilitate this review.
- (iii) If the findings, determinations or recommendations of the second PLHCP differ from those of the initial PLHCP, then the employer and the employee shall instruct the two health care professionals to resolve the disagreement.
- (iv) If the two health care professionals are unable to resolve their disagreement within 15 days, then those two health care professionals shall jointly designate a PLHCP who is a specialist in the field at issue. The employer shall pay for the specialist to perform at least the following:
- (A) Review the findings, determinations, and recommendations of the first two PLHCPs; and
- (B) Conduct such examinations, consultations, laboratory tests and discussions with the prior PLHCPs as the specialist deems necessary to resolve the disagreements of the prior health care professionals.
- (v) The written opinion of the specialist shall be the definitive medical determination. The employer shall act consistent with the definitive medical determination, unless the employer and employee agree that the written opinion of one of the other two PLHCPs shall be the definitive medical determination.
- (vi) The employer and the employee or authorized employee representative may agree upon the use of any expeditious alternate health care professional determination mechanism in lieu of the multiple health care professional review mechanism provided by this paragraph so long as the alternate mechanism otherwise satisfies the requirements contained in this paragraph.

- (k) Hazard communication. The employer shall communicate the following hazards associated with MC on labels and in material safety data sheets in accordance with the requirements of the Hazard Communication Standard, 29 CFR 1910.1200, 29 CFR 1915.1200, or 29 CFR 1926.59, as appropriate: cancer, cardiac effects (including elevation of carboxyhemoglobin), central nervous system effects, liver effects, and skin and eye irritation.
- (l) Employee information and training. (1) The employer shall provide information and training for each affected employee prior to or at the time of initial assignment to a job involving potential exposure to MC.
- (2) The employer shall ensure that information and training is presented in a manner that is understandable to the employees.
- (3) In addition to the information required under the Hazard Communication Standard at 29 CFR 1910.1200, 29 CFR 1915.1200, or 29 CFR 1926.59, as appropiate:
- (i) The employer shall inform each affected employee of the requirements of this section and information available in its appendices, as well as how to access or obtain a copy of it in the workplace;
- (ii) Wherever an employee's exposure to airborne concentrations of MC exceeds or can reasonably be expected to exceed the action level, the employer shall inform each affected employee of the quantity, location, manner of use, release, and storage of MC and the specific operations in the workplace that could result in exposure to MC, particularly noting where exposures may be above the 8-hour TWA PEL or STEL;
- (4) The employer shall train each affected employee as required under the Hazard Communication standard at 29 CFR 1910.1200, 29 CFR 1915.1200, or 29 CFR 1926.59, as appropiate.
- (5) The employer shall re-train each affected employee as necessary to ensure that each employee exposed above the action level or the STEL maintains the requisite understanding of the principles of safe use and handling of MC in the workplace.

- (6) Whenever there are workplace changes, such as modifications of tasks or procedures or the institution of new tasks or procedures, which increase employee exposure, and where those exposures exceed or can reasonably be expected to exceed the action level, the employer shall update the training as necessary to ensure that each affected employee has the requisite proficiency.
- (7) An employer whose employees are exposed to MC at a multi-employer worksite shall notify the other employers with work operations at that site in accordance with the requirements of the Hazard Communication Standard, 29 CFR 1910.1200, 29 CFR 1915.1200, or 29 CFR 1926.59, as appropiate.
- (8) The employer shall provide to the Assistant Secretary or the Director, upon request, all available materials relating to employee information and training.
- (m) Recordkeeping—(1) Objective data. (i) Where an employer seeks to demonstrate that initial monitoring is unnecessary through reasonable reliance on objective data showing that any materials in the workplace containing MC will not release MC at levels which exceed the action level or the STEL under foreseeable conditions of exposure, the employer shall establish and maintain an accurate record of the objective data relied upon in support of the exemption.
- (ii) This record shall include at least the following information:
- (A) The $\dot{\text{MC}}\text{-containing material}$ in question;
- (B) The source of the objective data;
- (C) The testing protocol, results of testing, and/or analysis of the material for the release of MC;
- (D) A description of the operation exempted under paragraph (d)(2)(i) of this section and how the data support the exemption; and
- (E) Other data relevant to the operations, materials, processing, or employee exposures covered by the exemption.
- (iii) The employer shall maintain this record for the duration of the employer's reliance upon such objective data.
- (2) Exposure measurements. (i) The employer shall establish and keep an accurate record of all measurements

taken to monitor employee exposure to MC as prescribed in paragraph (d) of this section.

- (ii) Where the employer has 20 or more employees, this record shall include at least the following information:
- (A) The date of measurement for each sample taken;
- (B) The operation involving exposure to MC which is being monitored;
- (C) Sampling and analytical methods used and evidence of their accuracy;
- (D) Number, duration, and results of samples taken:
- (E) Type of personal protective equipment, such as respiratory protective devices, worn, if any; and
- (F) Name, social security number, job classification and exposure of all of the employees represented by monitoring, indicating which employees were actually monitored.
- (iii) Where the employer has fewer than 20 employees, the record shall include at least the following information:
- (A) The date of measurement for each sample taken;
- (B) Number, duration, and results of samples taken; and
- (C) Name, social security number, job classification and exposure of all of the employees represented by monitoring, indicating which employees were actually monitored.
- (iv) The employer shall maintain this record for at least thirty (30) years, in accordance with 29 CFR 1910.1020.
- (3) Medical surveillance. (i) The employer shall establish and maintain an accurate record for each employee subject to medical surveillance under paragraph (j) of this section.
- (ii) The record shall include at least the following information:
- (A) The name, social security number and description of the duties of the employee:
 - (B) Written medical opinions; and
- (C) Any employee medical conditions related to exposure to MC.
- (iii) The employer shall ensure that this record is maintained for the duration of employment plus thirty (30) years, in accordance with 29 CFR 1910.1020.
- (4) Availability. (i) The employer, upon written request, shall make all

records required to be maintained by this section available to the Assistant Secretary and the Director for examination and copying in accordance with 29 CFR 1910.1020.

[NOTE TO PARAGRAPH (m)(4)(i): All records required to be maintained by this section may be kept in the most administratively convenient form (for example, electronic or computer records would satisfy this requirement).]

- (ii) The employer, upon request, shall make any employee exposure and objective data records required by this section available for examination and copying by affected employees, former employees, and designated representatives in accordance with 29 CFR 1910.1020.
- (iii) The employer, upon request, shall make employee medical records required to be kept by this section available for examination and copying by the subject employee and by anyone having the specific written consent of the subject employee in accordance with 29 CFR 1910.1020.
- (5) Transfer of records. The employer shall comply with the requirements concerning transfer of records set forth in 29 CFR 1910.1020(h).
- (n) *Dates*—(1) *Effective date.* This section shall become effective April 10, 1997.
- (2) Start-up dates. (i) Initial monitoring required by paragraph (d)(2) of this section shall be completed according to the following schedule:
- (A) For employers with fewer than 20 employees, within 300 days after the effective date of this section.
- (B) For polyurethane foam manufacturers with 20 to 99 employees, within 255 days after the effective date of this section.
- (C) For all other employers, within 150 days after the effective date of this section.
- (ii) Engineering controls required under paragraph (f)(1) of this section shall be implemented according to the following schedule:
- (A) For employers with fewer than 20 employees: within three (3) years after the effective date of this section.
- (B) For employers with fewer than 150 employees engaged in foam fabrication; for employers with fewer than 50

employees engaged in furniture refinishing, general aviation aircraft stripping, and product formulation; for employers with fewer than 50 employees using MC-based adhesives for boat building and repair, recreational vehicle manufacture, van conversion, and upholstering; for employers with fewer than 50 employees using MC in construction work for restoration and preservation of buildings, painting and paint removal, cabinet making and/or floor refinishing and resurfacing: within three (3) years after the effective date of this section.

- (C) For employers engaged in polyurethane foam manufacturing with 20 employees or more: within thirty (30) months after the effective date of this
- (D) For employers with 150 or more employees engaged in foam fabrication; for employers with 50 or more employees engaged in furniture refinishing, general aviation aircraft stripping, and product formulation; for employers with 50 or more employees using MCbased adhesives in boat building and repair, recreational vehicle manufacture, van conversion and upholstering; and for employers with 50 or more employees using MC in construction work for restoration and preservation of buildings, painting and paint removal, cabinet making and/or floor refinishing and resurfacing: within two (2) years after the effective date of this section.
- (E) For all other employers: within one (1) year after the effective date of this section.
- (iii) Employers identified in paragraphs (n)(2)(ii)(B), (C), and (D) of this section shall comply with the requirements listed below in this subparagraph by the dates indicated:
- (Å) Üse of respiratory protection whenever an employee's exposure to MC exceeds or can reasonably be expected to exceed the 8-hour TWA PEL, in accordance with paragraphs (c)(1), (e)(3), (f)(1) and (g)(1) of this section: by the applicable dates set out in paragraphs (n)(2)(ii)(B), (C) and (D) of this section for the installation of engineering controls.
- (B) Use of respiratory protection whenever an employee's exposure to MC exceeds or can reasonably be expected to exceed the STEL in accord-

- ance with paragraphs (e)(3), (f)(1), and (g)(1) of this section: by the applicable dates indicated in paragraph (n)(2)(iv) of this section.
- (C) Implementation of work practices (such as leak and spill detection, cleanup and enclosure of containers) required by paragraph (f)(1) of this section: by the applicable dates indicated in paragraph (n)(2)(iv) of this section.
- (D) Notification of corrective action under paragraph (d)(5)(ii) of this section: no later than (90) days before the compliance date applicable to such corrective action.
- (iv) Unless otherwise specified in this paragraph (n), all other requirements of this section shall be complied with according to the following schedule:
- (A) For employers with fewer than 20 employees, within one (1) year after the effective date of this section.
- (B) For employers engaged in polyurethane foam manufacturing with 20 to 99 employees, within 270 days after the effective date of this section.
- (C) For all other employers, within 255 days after the effective date of this section.
- (3) Transitional dates. The exposure limits for MC specified in 29 CFR 1910.1000 (1996), Table Z-2, shall remain in effect until the start-up dates for the exposure limits specified in paragraph (n) of this section, or if the exposure limits in this section are stayed or vacated.
- (o) Appendices. The information contained in the appendices does not, by itself, create any additional obligations not otherwise imposed or detract from any existing obligation.

[NOTE TO PARAGRAPH (o): The requirement of 29 CFR 1910.1052(g)(1) to use respiratory protection whenever an employee's exposure to methylene chloride exceeds or can reasonably be expected to exceed the 8-hour TWA PEL is hereby stayed until August 31, 1998 for employers engaged in polyurethane foam manufacturing; foam fabrication; furniture refinishing; general aviation aircraft stripping; formulation of products containing methylene chloride; boat building and repair; recreational vehicle manufacture; van conversion; upholstery; and use of methylene chloride in construction work for restoration and preservation of buildings, painting and paint removal, cabinet making and/or floor refinishing and resurfacing.
The requirement of 29 CFR 1910.1052(f)(1) to

implement engineering controls to achieve

the 8-hour TWA PEL and STEL is hereby stayed until December 10, 1998 for employers with more than 100 employees engaged in polyurethane foam manufacturing and for employers with more than 20 employees engaged in foam fabrication; furniture refinishing; general aviation aircraft stripping; formulation of products containing methylene chloride; boat building and repair; recreational vehicle manufacture; van conversion; upholstery; and use of methylene chloride in construction work for restoration and preservation of buildings, painting and paint removal, cabinet making and/or floor refinishing and resurfacing.]

APPENDIX A TO SECTION 1910.1052—SUBSTANCE SAFETY DATA SHEET AND TECHNICAL GUIDELINES FOR METHYLENE CHLORIDE

I. SUBSTANCE IDENTIFICATION

A. Substance: Methylene chloride (CH_2 Cl_2).

B. Synonyms: MC, Dichloromethane (DCM); Methylene dichloride; Methylene bichloride; Methane dichloride; CAS: 75-09-2; NCI-C50102.

- C. Physical data:
- 1. Molecular weight: 84.9.
- 2. Boiling point (760 mm Hg): 39.8 °C (104 °F)
- 3. Specific gravity (water=1): 1.3.
- 4. Vapor density (air=1 at boiling point): 2.9.
- 5. Vapor pressure at 20 $^{\circ}\text{C}$ (68 $^{\circ}\text{F}):$ 350 mm Hg.
- 6. Solubility in water, g/100 g water at 20 °C (68 °F)=1.32.
- 7. Appearance and odor: colorless liquid with a chloroform-like odor.

D. Uses:

MC is used as a solvent, especially where high volatility is required. It is a good solvent for oils, fats, waxes, resins, bitumen, rubber and cellulose acetate and is a useful paint stripper and degreaser. It is used in paint removers, in propellant mixtures for aerosol containers, as a solvent for plastics, as a degreasing agent, as an extracting agent in the pharmaceutical industry and as a blowing agent in polyurethane foams. Its solvent property is sometimes increased by mixing with methanol, petroleum naphtha or tetrachloroethylene.

E. Appearance and odor:

MC is a clear colorless liquid with a chloroform-like odor. It is slightly soluble in water and completely miscible with most organic solvents.

F. Permissible exposure:

Exposure may not exceed 25 parts MC per million parts of air (25 ppm) as an eight-hour time-weighted average (8-hour TWA PEL) or 125 parts of MC per million parts of air (125 ppm) averaged over a 15-minute period (STEL).

II. HEALTH HAZARD DATA

A. MC can affect the body if it is inhaled or if the liquid comes in contact with the eyes or skin. It can also affect the body if it is swallowed.

B. Effects of overexposure:

1. Short-term Exposure:

MC is an anesthetic. Inhaling the vapor may cause mental confusion, lightheadedness, nausea, vomiting, and headache. Continued exposure may cause increased light-headedness, staggering, unconsciousness, and even death. High vapor concentrations may also cause irritation of the eyes and respiratory tract. Exposure to MC may make the symptoms of angina (chest pains) worse. Skin exposure to liquid MC may cause irritation. If liquid MC remains on the skin, it may cause skin burns. Splashes of the liquid into the eyes may cause irritation.

2. Long-term (chronic) exposure:

The best evidence that MC causes cancer is from laboratory studies in which rats, mice and hamsters inhaled MC 6 hours per day, 5 days per week for 2 years. MC exposure produced lung and liver tumors in mice and mammary tumors in rats. No carcinogenic effects of MC were found in hamsters.

There are also some human epidemiological studies which show an association between occupational exposure to MC and increases in biliary (bile duct) cancer and a type of brain cancer. Other epidemiological studies have not observed a relationship between MC exposure and cancer. OSHA interprets these results to mean that there is suggestive (but not absolute) evidence that MC is a human carcinogen.

C. Reporting signs and symptoms:

You should inform your employer if you develop any signs or symptoms and suspect that they are caused by exposure to MC.

D. Warning Properties:

1. Odor Threshold:

Different authors have reported varying odor thresholds for MC. Kirk-Othmer and Sax both reported 25 to 50 ppm; Summer and May both reported 150 ppm; Spector reports 320 ppm. Patty, however, states that since one can become adapted to the odor, MC should not be considered to have adequate warning properties.

2. Eye Irritation Level:

Kirk-Othmer reports that "MC vapor is seriously damaging to the eyes." Sax agrees with Kirk-Othmer's statement. The ACGIH Documentation of TLVs states that irritation of the eyes has been observed in workers exposed to concentrations up to 5000 ppm.

3. Evaluation of Warning Properties:

Since a wide range of MC odor thresholds are reported (25–320 ppm), and human adaptation to the odor occurs, MC is considered to be a material with poor warning properties.

III EMERGENCY FIRST AID PROCEDURES

In the event of emergency, institute first aid procedures and send for first aid or medical assistance.

A. Eye and Skin Exposures:

If there is a potential for liquid MC to come in contact with eye or skin, face shields and skin protective equipment must be provided and used. If liquid MC comes in contact with the eye, get medical attention. Contact lenses should not be worn when working with this chemical.

B. Breathing:

If a person breathes in large amounts of MC, move the exposed person to fresh air at once. If breathing has stopped, perform cardiopulmorary resuscitation. Keep the affected person warm and at rest. Get medical attention as soon as possible.

C. Rescue:

Move the affected person from the hazardous exposure immediately. If the exposed person has been overcome, notify someone else and put into effect the established emergency rescue procedures. Understand the facility's emergency rescue procedures and know the locations of rescue equipment before the need arises. Do not become a casualty yourself.

IV. RESPIRATORS, PROTECTIVE CLOTHING, AND EYE PROTECTION

A. Respirators:

Good industrial hygiene practices recommend that engineering controls be used to reduce environmental concentrations to the permissible exposure level. However, there are some exceptions where respirators may be used to control exposure. Respirators may be used when engineering and work practice controls are not feasible, when such controls are in the process of being installed, or when these controls fail and need to be supplemented. Respirators may also be used for operations which require entry into tanks or closed vessels, and in emergency situations.

If the use of respirators is necessary, the only respirators permitted are those that have been approved by the Mine Safety and Health Administration (MSHA) or the National Institute for Occupational Safety and Health (NIOSH). Supplied-air respirators are required because air-purifying respirators do not provide adequate respiratory protection against MC.

In addition to respirator selection, a complete written respiratory protection program should be instituted which includes regular training, maintenance, inspection, cleaning, and evaluation. If you can smell MC while wearing a respirator, proceed immediately to fresh air. If you experience difficulty in breathing while wearing a respirator, tell your employer.

B. Protective Clothing:

Employees must be provided with and required to use impervious clothing, gloves, face shields (eight-inch minimum), and other appropriate protective clothing necessary to prevent repeated or prolonged skin contact with liquid MC or contact with vessels containing liquid MC. Any clothing which becomes wet with liquid MC should be removed immediately and not reworn until the employer has ensured that the protective clothing is fit for reuse. Contaminated protective clothing should be placed in a regulated area designated by the employer for removal of MC before the clothing is laundered or disposed of. Clothing and equipment should remain in the regulated area until all of the MC contamination has evaporated; clothing and equipment should then be laundered or disposed of as appropriate.

C. Eye Protection:

Employees should be provided with and required to use splash-proof safety goggles where liquid MC may contact the eyes.

V. HOUSEKEEPING AND HYGIENE FACILITIES

For purposes of complying with 29 CFR 1910.141, the following items should be emphasized:

- A. The workplace should be kept clean, orderly, and in a sanitary condition. The employer should institute a leak and spill detection program for operations involving liquid MC in order to detect sources of fugitive MC emissions.
- B. Emergency drench showers and eyewash facilities are recommended. These should be maintained in a sanitary condition. Suitable cleansing agents should also be provided to assure the effective removal of MC from the skin.
- C. Because of the hazardous nature of MC, contaminated protective clothing should be placed in a regulated area designated by the employer for removal of MC before the clothing is laundered or disposed of.

VI. PRECAUTIONS FOR SAFE USE, HANDLING, AND STORAGE

A. Fire and Explosion Hazards:

MC has no flash point in a conventional closed tester, but it forms flammable vaporair mixtures at approximately 100 °C (212 °F), or higher. It has a lower explosion limit of 12%, and an upper explosion limit of 19% in air. It has an autoignition temperature of 556.1 °C (1033 °F), and a boiling point of 39.8 °C (104 °F). It is heavier than water with a specific gravity of 1.3. It is slightly soluble in water.

B. Reactivity Hazards:

Conditions contributing to the instability of MC are heat and moisture. Contact with strong oxidizers, caustics, and chemically active metals such as aluminum or magnesium powder, sodium and potassium may cause fires and explosions.

Special precautions: Liquid MC will attack some forms of plastics, rubber, and coatings. C. Toxicity:

Liquid MC is painful and irritating if splashed in the eyes or if confined on the skin by gloves, clothing, or shoes. Vapors in high concentrations may cause narcosis and death. Prolonged exposure to vapors may cause cancer or exacerbate cardiac disease.

D. Storage:

Protect against physical damage. Because of its corrosive properties, and its high vapor pressure, MC should be stored in plain, galvanized or lead lined, mild steel containers in a cool, dry, well ventilated area away from direct sunlight, heat source and acute fire hazards.

E. Piping Material:

All piping and valves at the loading or unloading station should be of material that is resistant to MC and should be carefully inspected prior to connection to the transport vehicle and periodically during the operation.

F. Usual Shipping Containers:

Glass bottles, 5- and 55-gallon steel drums, tank cars, and tank trucks.

NOTE: This section addresses MC exposure in marine terminal and longshore employment only where leaking or broken packages allow MC exposure that is not addressed through compliance with 29 CFR parts 1917 and 1918, respectively.

G. Electrical Equipment:

Electrical installations in Class I hazardous locations as defined in Article 500 of the National Electrical Code, should be installed according to Article 501 of the code; and electrical equipment should be suitable for use in atmospheres containing MC vapors. See Flammable and Combustible Liquids Code (NFPA No. 325M), Chemical Safety Data Sheet SD-86 (Manufacturing Chemists' Association, Inc.).

H. Fire Fighting:

When involved in fire, MC emits highly toxic and irritating fumes such as phosgene, hydrogen chloride and carbon monoxide. Wear breathing apparatus and use water spray to keep fire-exposed containers cool. Water spray may be used to flush spills away from exposures. Extinguishing media are dry chemical, carbon dioxide, foam. For purposes of compliance with 29 CFR 1910.307, locations classified as hazardous due to the presence of MC shall be Class I.

I. Spills and Leaks:

Persons not wearing protective equipment and clothing should be restricted from areas of spills or leaks until cleanup has been completed. If MC has spilled or leaked, the following steps should be taken:

1. Remove all ignition sources.

2. Ventilate area of spill or leak.

3. Collect for reclamation or absorb in vermiculite, dry sand, earth, or a similar material.

J. Methods of Waste Disposal:

Small spills should be absorbed onto sand and taken to a safe area for atmospheric evaporation. Incineration is the preferred method for disposal of large quantities by mixing with a combustible solvent and spraying into an incinerator equipped with acid scrubbers to remove hydrogen chloride gases formed. Complete combustion will convert carbon monoxide to carbon dioxide. Care should be taken for the presence of phosgene.

K. You should not keep food, beverage, or smoking materials, or eat or smoke in regulated areas where MC concentrations are above the permissible exposure limits.

L. Portable heating units should not be used in confined areas where MC is used.

M. Ask your supervisor where MC is used in your work area and for any additional plant safety and health rules.

VII. MEDICAL REQUIREMENTS

Your employer is required to offer you the opportunity to participate in a medical surveillance program if you are exposed to MC at concentrations at or above the action level (12.5 ppm 8-hour TWA) for more than 30 days a year or at concentrations exceeding the PELs (25 ppm 8-hour TWA or 125 ppm 15minute STEL) for more than 10 days a year. If you are exposed to MC at concentrations over either of the PELs, your employer will also be required to have a physician or other licensed health care professional ensure that you are able to wear the respirator that you are assigned. Your employer must provide all medical examinations relating to your MC exposure at a reasonable time and place and at no cost to you.

VIII. MONITORING AND MEASUREMENT PROCEDURES

A. Exposure above the Permissible Exposure Limit:

1. Eight-hour exposure evaluation: Measurements taken for the purpose of determining employee exposure under this section are best taken with consecutive samples covering the full shift. Air samples must be taken in the employee's breathing zone.

2. Monitoring techniques: The sampling and analysis under this section may be performed by collection of the MC vapor on two charcoal adsorption tubes in series or other composition adsorption tubes, with subsequent chemical analysis. Sampling and analysis may also be performed by instruments such as real-time continuous monitoring systems, portable direct reading instruments, or passive dosimeters as long as measurements taken using these methods accurately evaluate the concentration of MC in employees' breathing zones.

OSHA method 80 is an example of a validated method of sampling and analysis of

MC. Copies of this method are available from OSHA or can be downloaded from the Internet at http://www.osha.gov. The employer has the obligation of selecting a monitoring method which meets the accuracy and precision requirements of the standard under his or her unique field conditions. The standard requires that the method of monitoring must be accurate, to a 95 percent confidence level, to plus or minus 25 percent for concentrations of MC at or above 25 ppm, and to plus or minus 35 percent for concentrations at or below 25 ppm. In addition to OSHA method 80, there are numerous other methods available for monitoring for MC in the workplace.

B. Since many of the duties relating to employee exposure are dependent on the results of measurement procedures, employers must assure that the evaluation of employee exposure is performed by a technically qualified person.

IX. OBSERVATION OF MONITORING

Your employer is required to perform measurements that are representative of your exposure to MC and you or your designated representative are entitled to observe the monitoring procedure. You are entitled to observe the steps taken in the measurement procedure, and to record the results obtained. When the monitoring procedure is taking place in an area where respirators or personal protective clothing and equipment are required to be worn, you or your representative must also be provided with, and must wear, protective clothing and equipment.

X. Access To Information

A. Your employer is required to inform you of the information contained in this Appendix. In addition, your employer must instruct you in the proper work practices for using MC, emergency procedures, and the correct use of protective equipment.

- B. Your employer is required to determine whether you are being exposed to MC. You or your representative has the right to observe employee measurements and to record the results obtained. Your employer is required to inform you of your exposure. If your employer determines that you are being over exposed, he or she is required to inform you of the actions which are being taken to reduce your exposure to within permissible exposure limits.
- C. Your employer is required to keep records of your exposures and medical examinations. These records must be kept by the employer for at least thirty (30) years.
- D. Your employer is required to release your exposure and medical records to you or your representative upon your request.
- E. Your employee is required to provide labels and material safety data sheets (MSDS) for all materials, mixtures or solutions com-

posed of greater than 0.1 percent MC. An example of a label that would satisfy these requirements would be:

DANGER CONTAINS METHYLENE CHLORIDE POTENTIAL CANCER HAZARD

May worsen heart disease because methylene chloride is converted to carbon monoxide in the body.

May cause dizziness, headache, irritation of the throat and lungs, loss of consciousness and death at high concentrations (for example, if used in a poorly ventilated room).

Avoid Skin Contact. Contact with liquid causes skin and eye irritation.

XI. COMMON OPERATIONS AND CONTROLS

The following list includes some common operations in which exposure to MC may occur and control methods which may be effective in each case:

Operations	Controls
Use as solvent in paint and varnish removers; manufacture of aerosols; cold cleaning and ultrasonic cleaning; and as a solvent in furniture stripping.	General dilution ventilation; local exhaust ventilation; personal protective equip- ment; substitution.
Use as solvent in vapor degreasing.	Process enclosure; local ex- haust ventilation; chilling coils; substitution.
Use as a secondary refrig- erant in air conditioning and scientific testing.	General dilution ventilation; local exhaust ventilation; personal protective equip- ment.

APPENDIX B TO SECTION 1910.105—MEDICAL SURVEILLANCE FOR METHYLENE CHLORIDE

I. PRIMARY ROUTE OF ENTRY

Inhalation.

II. TOXICOLOGY

Methylene Chloride (MC) is primarily an inhalation hazard. The principal acute hazardous effects are the depressant action on the central nervous system, possible cardiac toxicity and possible liver toxicity. The range of CNS effects are from decreased eye/ hand coordination and decreased performance in vigilance tasks to narcosis and even death of individuals exposed at very high doses. Cardiac toxicity is due to the metabolism of MC to carbon monoxide, and the effects of carbon monoxide on heart tissue. Carbon monoxide displaces oxygen in the blood, decreases the oxygen available to heart tissue, increasing the risk of damage to the heart, which may result in heart attacks in susceptible individuals. Susceptible individuals include persons with heart disease and those with risk factors for heart disease

Elevated liver enzymes and irritation to the respiratory passages and eyes have also been reported for both humans and experimental animals exposed to MC vapors.

MC is metabolized to carbon monoxide and carbon dioxide via two separate pathways. Through the first pathway, MC is metabolized to carbon monoxide as an end-product via the P-450 mixed function oxidase pathway located in the microsomal fraction of the cell. This biotransformation of MC to carbon monoxide occurs through the process of microsomal oxidative dechlorination which takes place primarily in the liver. The amount of conversion to carbon monoxide is significant as measured by the concentration of carboxyhemoglobin, up to 12% measured in the blood following occupational exposure of up to 610 ppm. Through the second pathway, MC is metabolized to carbon dioxide as an end product (with formaldehyde and formic acid as metabolic intermediates) via the glutathione dependent enzyme found in the cytosolic fraction of the liver cell. Metabolites along this pathway are believed to be associated with the carcinogenic activity of MC.

MC has been tested for carcinogenicity in several laboratory rodents. These rodent studies indicate that there is clear evidence that MC is carcinogenic to male and female mice and female rats. Based on epidemiologic studies, OSHA has concluded that there is suggestive evidence of increased cancer risk in MC-related worker populations. The epidemiological evidence is consistent with the finding of excess cancer in the experimental animal studies. NIOSH regards MC as a potential occupational carcinogen and the International Agency for Research Cancer (IARC) classifies MC as an animal carcinogen. OSHA considers MC as a suspected human carcinogen.

III. MEDICAL SIGNS AND SYMPTOMS OF ACUTE EXPOSURE

Skin exposure to liquid MC may cause irritation or skin burns. Liquid MC can also be irritating to the eyes. MC is also absorbed through the skin and may contribute to the MC exposure by inhalation.

At high concentrations in air, MC may cause nausea, vomiting, light-headedness, numbness of the extremities, changes in blood enzyme levels, and breathing problems, leading to bronchitis and pulmonary edema, unconsciousness and even death.

At lower concentrations in air, MC may cause irritation to the skin, eye, and respiratory tract and occasionally headache and nausea. Perhaps the greatest problem from exposure to low concentrations of MC is the CNS effects on coordination and alertness that may cause unsafe operations of machinery and equipment, leading to self-injury or accidents.

Low levels and short duration exposures do not seem to produce permanent disability, but chronic exposures to MC have been demonstrated to produce liver toxicity in animals, and therefore, the evidence is suggestive for liver toxicity in humans after chronic exposure.

Chronic exposure to MC may also cause cancer.

IV. SURVEILLANCE AND PREVENTIVE CONSIDERATIONS

As discussed above, MC is classified as a suspect or potential human carcinogen. It is a central nervous system (CNS) depressant and a skin, eye and respiratory tract irritant. At extremely high concentrations, MC has caused liver damage in animals.

MC principally affects the CNS, where it acts as a narcotic. The observation of the symptoms characteristic of CNS depression, along with a physical examination, provides the best detection of early neurological disorders. Since exposure to MC also increases the carboxyhemoglobin level in the blood, ambient carbon monoxide levels would have additive effect carboxyhemoglobin level. Based on such inperiodic formation, carboxyhemoglobin test as an index of the presence of carbon monoxide in the blood is recommended, but not required, for medical

Based on the animal evidence and three epidemiologic studies previously mentioned, OSHA concludes that MC is a suspect human carcinogen. The medical surveillance program is designed to observe exposed workers on a regular basis. While the medical surveillance program cannot detect MC-induced cancer at a preneoplastic stage, OSHA anticipates that, as in the past, early detection and treatments of cancers leading to enhanced survival rates will continue to evolve.

A. Medical and Occupational History:

The medical and occupational work history plays an important role in the initial evaluation of workers exposed to MC. It is therefore extremely important for the examining physician or other licensed health care professional to evaluate the MC-exposed worker carefully and completely and to focus the examination on MC's potentially associated health hazards. The medical evaluation must include an annual detailed work and medical history with special emphasis on cardiac history and neurological symptoms.

An important goal of the medical history is to elicit information from the worker regarding potential signs or symptoms associated with increased levels of carboxyhemoglobin due to the presence of carbon monoxide in the blood. Physicians or other licensed health care professionals should ensure that the smoking history of

all MC exposed employees is known. Exposure to MC may cause a significant increase in carboxyhemoglobin level in all exposed persons. However, smokers as well as workers with anemia or heart disease and those concurrently exposed to carbon monoxide are at especially high risk of toxic effects because of an already reduced oxygen carrying capacity of the blood.

A comprehensive or interim medical and work history should also include occurrence of headache, dizziness, fatigue, chest pain, shortness of breath, pain in the limbs, and irritation of the skin and eyes.

In addition, it is important for the physician or other licensed health care professional to become familiar with the operating conditions in which exposure to MC is likely to occur. The physician or other licensed health care professional also must become familiar with the signs and symptoms that may indicate that a worker is receiving otherwise unrecognized and exceptionally high exposure levels of MC.

An example of a medical and work history that would satisfy the requirement for a comprehensive or interim work history is represented by the following:

The following is a list of recommended questions and issues for the self-administered questionnaire for methylene chloride exposure.

QUESTIONNAIRE FOR METHYLENE CHLORIDE EXPOSURE

I. Demographic Information

- 1. Name
- 2. Social Security Number
- 3. Date
- 4. Date of Birth
- 5. Age
- 6. Present occupation
- 7. Sex
- 8. Race

II. Occupational History

- 1. Have you ever worked with methylene chloride, dichloromethane, methylene dichloride, or CH_2 Cl_2 (all are different names for the same chemical)? Please list which on the occupational history form if you have not already.
- 2. If you have worked in any of the following industries and have not listed them on the occupational history form, please do so.

Furniture stripping

Polyurethane foam manufacturing

Chemical manufacturing or formulation

Pharmaceutical manufacturing

Any industry in which you used solvents to clean and degrease equipment or parts

Construction, especially painting and refinishing

Aerosol manufacturing

Any industry in which you used aerosol adhesives

3. If you have not listed hobbies or household projects on the occupational history form, especially furniture refinishing, spray painting, or paint stripping, please do so.

III. Medical History

A. General

- 1. Do you consider yourself to be in good health? If no, state reason(s).
- 2. Do you or have you ever had:
- a. Persistent thirst
- b. Frequent urination (three times or more at night)
 - c. Dermatitis or irritated skin
 - d. Non-healing wounds
- 3. What prescription or non-prescription medications do you take, and for what reasons?
- 4. Are you allergic to any medications, and what type of reaction do you have?

B. Respiratory

- 1. Do you have or have you ever had any chest illnesses or diseases? Explain.
- 2. Do you have or have you ever had any of the following:
- ne rorrowing a. Asthma
- b. Wheezing
- c. Shortness of breath
- 3. Have you ever had an abnormal chest X-ray? If so, when, where, and what were the findings?
- 4. Have you ever had difficulty using a respirator or breathing apparatus? Explain.
- 5. Do any chest or lung diseases run in your family? Explain.
- 6. Have you ever smoked cigarettes, cigars, or a pipe? Age started:
- 7. Do you now smoke?
- 8. If you have stopped smoking completely, how old were you when you stopped?
- 9. On the average of the entire time you smoked, how many packs of cigarettes, cigars, or bowls of tobacco did you smoke per day?

C. Cardiovascular

- 1. Have you ever been diagnosed with any of the following: Which of the following apply to you now or did apply to you at some time in the past, even if the problem is controlled by medication? Please explain any yes answers (i.e., when problem was diagnosed, length of time on medication).
- a. High cholesterol or triglyceride level
- b. Hypertension (high blood pressure)
- c. Diabetes
- d. Family history of heart attack, stroke, or blocked arteries
- 2. Have you ever had chest pain? If so, answer the next five questions.
- a. What was the quality of the pain (i.e., crushing, stabbing, squeezing)?

- b. Did the pain go anywhere (i.e., into jaw, left arm)?
- c. What brought the pain out?
- d. How long did it last?
- e. What made the pain go away?
- 3. Have you ever had heart disease, a heart attack, stroke, aneurysm, or blocked arteries anywhere in you body? Explain (when, treatment).
- 4. Have you ever had bypass surgery for blocked arteries in your heart or anywhere else? Explain.
- 5. Have you ever had any other procedures done to open up a blocked artery (balloon angioplasty, carotid endarterectomy, clotdissolving drug)?
- 6. Do you have or have you ever had (explain each):
- a. Heart murmur
- b. Irregular heartbeat
- c. Shortness of breath while lying flat
- d. Congestive heart failure
- e. Ankle swelling
- f. Recurrent pain anywhere below the waist while walking
- 7. Have you ever had an electrocardiogram (EKG)? When?
- 8. Have you ever had an abnormal EKG? If so, when, where, and what were the findings?
- 9. Do any heart diseases, high blood pressure, diabetes, high cholesterol, or high triglycerides run in your family? Explain.

D. Hepatobiliary and Pancreas 1. Do you now or have you ever drunk alco-

- holic beverages? Age started: __ stopped: 2. Average numbers per week: a. Beers: __ ____, ounces in usual container: b. Glasses of wine: __ __, ounces per glass: c. Drinks: _, ounces in usual container:
- 3. Do you have or have you ever had (explain each):
- a. Hepatitis (infectious, autoimmune, druginduced, or chemical)
- b. Jaundice
- c. Elevated liver enzymes or elevated bilirubin
- d. Liver disease or cancer

E. Central Nervous System

- 1. Do you or have you ever had (explain each):
- a. Headache
- b. Dizziness
- c. Fainting
- d. Loss of consciousness
- e. Garbled speech
- f. Lack of balance
- g. Mental/psychiatric illness h. Forgetfulness
- F. Hematologic
- 1. Do you have, or have you ever had (explain each):

- a Anemia
- b. Sickle cell disease or trait
- c. Glucose-6-phosphate dehydrogenase deficiency
- d. Bleeding tendency disorder
- 2. If not already mentioned previously, have you ever had a reaction to sulfa drugs or to drugs used to prevent or treat malaria? What was the drug? Describe the reaction.

B. Physical Examination

The complete physical examination, when coupled with the medical and occupational history, assists the physician or other licensed health care professional in detecting pre-existing conditions that might place the employee at increased risk, and establishes a baseline for future health monitoring. These examinations should include:

- 1. Clinical impressions of the nervous system, cardiovascular function and pulmonary function, with additional tests conducted where indicated or determined by the examining physician or other licensed health care professional to be necessary.
- 2. An evaluation of the advisability of the worker using a respirator, because the use of certain respirators places an additional burden on the cardiopulmonary system. It is necessary for the attending physician or other licensed health care professional to evaluate the cardiopulmonary function of these workers, in order to inform the employer in a written medical opinion of the worker's ability or fitness to work in an area requiring the use of certain types of respiratory protective equipment. The presence of facial hair or scars that might interfere with the worker's ability to wear certain types of respirators should also be noted during the examination and in the written medical opinion.

Because of the importance of lung function to workers required to wear certain types of respirators to protect themselves from MC exposure, these workers must receive an assessment of pulmonary function before they begin to wear a negative pressure respirator and at least annually thereafter. The recommended pulmonary function tests include measurement of the employee's forced vital capacity (FVC), forced expiratory volume at one second (FEV1), as well as calculation of the ratios of FEV1 to FVC, and the ratios of measured FVC and measured FEV1 to expected respective values corrected for variation due to age, sex, race, and height. Pulmonary function evaluation must be conducted by a physician or other licensed health care professional experienced in pulmonary function tests.

The following is a summary of the elements of a physical exam which would fulfill the requirements under the MC standard:

PHYSICAL EXAM

I. Skin and appendages

- 1. Irritated or broken skin
- 2. Jaundice
- 3. Clubbing cyanosis, edema
- 4. Capillary refill time
- 5. Pallor

II Head

- 1. Facial deformities
- 2. Scars
- 3. Hair growth

III. Eyes

- 1. Scleral icterus
- 2. Corneal arcus
- 3. Pupillary size and response
- 4. Fundoscopic exam

IV. Chest

1. Standard exam

V. Heart

- 1. Standard exam
- 2. Jugular vein distension
- 3. Peripheral pulses

VI. Abdomen

1. Liver span

VII. Nervous System

1. Complete standard neurologic exam

VIII. Laboratory

- 1. Hemoglobin and hematocrit
- 2. Alanine aminotransferase (ALT, SGPT)
- 3. Post-shift carboxyhemoglobin

IX. Studies

- $1. \ Pulmonary \ function \ testing$
- 2. Electrocardiogram

An evaluation of the oxygen carrying capacity of the blood of employees (for example by measured red blood cell volume) is considered useful, especially for workers acutely exposed to MC.

It is also recommended, but not required, that end of shift carboxyhemoglobin levels be determined periodically, and any level above 3% for non-smokers and above 10% for smokers should prompt an investigation of the worker and his workplace. This test is recommended because MC is metabolized to CO, which combines strongly with hemoglobin, resulting in a reduced capacity of the blood to transport oxygen in the body. This is of particular concern for cigarette smokers because they already have a diminished hemoglobin capacity due to the presence of CO in cigarette smoke.

C. Additional Examinations and Referrals

1. Examination by a Specialist

When a worker examination reveals unexplained symptoms or signs (i.e. in the physical examination or in the laboratory tests), follow-up medical examinations are necessary to assure that MC exposure is not adversely affecting the worker's health. When the examining physician or other licensed health care professional finds it necessary, additional tests should be included to determine the nature of the medical problem and the underlying cause. Where relevant, the worker should be sent to a specialist for further testing and treatment as deemed necessary.

The final rule requires additional investigations to be covered and it also permits physicians or other licensed health care professionals to add appropriate or necessary tests to improve the diagnosis of disease should such tests become available in the future.

2. Emergencies

The examination of workers exposed to MC in an emergency should be directed at the organ systems most likely to be affected. If the worker has received a severe acute exposure, hospitalization may be required to assure proper medical intervention. It is not possible to precisely define "severe," but the physician or other licensed health care professional's judgement should not merely rest on hospitalization. If the worker has suffered significant conjunctival, oral, or nasal irritation, respiratory distress, or discomfort, the physician or other licensed health care professional should instigate appropriate follow-up procedures. These include attention to the eyes, lungs and the neurological system. The frequency of follow-up examinations should be determined by the attending physician or other licensed health care professional. This testing permits the early identification essential to proper medical management of such workers

D. Employer Obligations


The employer is required to provide the responsible physician or other licensed health care professional and any specialists involved in a diagnosis with the following information: a copy of the MC standard including relevant appendices, a description of the affected employee's duties as they relate to his or her exposure to MC; an estimate of the employee's exposure including duration (e.g., 15hr/wk, three 8-hour shifts/wk, full time); a description of any personal protective equipment used by the employee, including respirators; and the results of any previous medical determinations for the affected employee related to MC exposure to the extent that this information is within the employer's control.

E. Physicians' or Other Licensed Health Care Professionals' Obligations

The standard requires the employer to ensure that the physician or other licensed health care professional provides a written statement to the employee and the employer. This statement should contain the physician's or licensed health care professional's opinion as to whether the employee has any medical condition placing him or her at increased risk of impaired health from exposure to MC or use of respirators, as appropriate. The physician or other licensed health care professional should also state his or her opinion regarding any restrictions that should be placed on the employee's exposure to MC or upon the use of protective clothing or equipment such as respirators. If the employee wears a respirator as a result of his or her exposure to MC, the physician or other licensed health care professional's opinion should also contain a statement regarding the suitability of the employee to wear the type of respirator assigned. Furthermore, the employee should be informed by the physician or other licensed health care professional about the cancer risk of MC and about risk factors for heart disease, and the potential for exacerbation of underlying heart disease by exposure to MC through its metabolism to carbon monoxide. Finally, the physician or other licensed health care professional should inform the employer that the employee has been told the results of the medical examination and of any medical conditions which require further explanation or treatment. This written opinion must not contain any information on specific findings or diagnosis unrelated to employee's occupational exposures.

The purpose in requiring the examining physician or other licensed health care professional to supply the employer with a written opinion is to provide the employer with a medical basis to assist the employer in placing employees initially, in assuring that their health is not being impaired by exposure to MC, and to assess the employee's ability to use any required protective equipment.

APPENDIX C TO SECTION 1910.1052—QUESTIONS AND ANSWERS—METHYLENE CHLORIDE CONTROL IN FURNITURE STRIPPING



Q's & A's

DISCLAIMER

Mention of any company or product does not constitute endorsement by the Centers for Disease Control and Prevention, National Institute for Occupational Safety and Health.

This document is in the public domain and may be freely copied or reprinted.

Copies of this and other NIOSH documents are available from

Publications Dissemination, DSDTT

National Institute for Occupational Safety and Health
4676 Columbia Parkway

Cincinnati, OH 45226

FAX (513) 533-8573

For information about other occupational safety and health problems, call 1-800-35-NIOSH

DHHS (NIOSH) Publication No. 93-133

Introduction

This Pamphlet answers commonly asked questions about the hazards from exposure to methylene chloride. It also describes approaches to controlling methylene chloride exposure during the most common furniture stripping processes. Although these approaches were developed and field tested by NIOSH, each setting requires custom installation because of the different air flow interferences at each site.

What is the Stripping Solution Base?

The most common active ingredient in paint removers is a chemical called methylene chloride. Methylene chloride is present in the paint

remover to penetrate, blister, and finally lift the old finish. Other chemicals in paint removers work to accelerate the stripping process, to retard evaporation, and to act as thickening agents. These other ingredients may include: methanol, toluene, acetone, or paraffin.¹

Is Methylene Chloride Bad for Me?

Exposure to methylene chloride may cause short-term health effects or long-term health effects.

Short-Term (acute) Health Effects

Exposure to high levels of paint removers over short periods of time can cause irritation to the skin, eyes, mucous membranes, and respiratory tract. Other symptoms of high

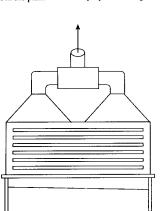


Figure 1 — Slot Hood

exposure are dizziness headache, and lack of coordination. The occurrence of any of these symptoms indicates that you are being exposed to high levels of the methylene chloride. At the onset of any of these symptoms, you should leave the work area, get some fresh air, and determine why the levels were high.

A portion of inhaled methylene chloride is converted by the body to carbon monoxide, which can lower the blood's ability to carry oxygen. When the solvent is used properly, however, the levels of carbon monoxide should not be hazardous. Individuals with cardiovascular or pulmonary health problems should check with their physician before using the paint stripper. Individuals experiencing severe symptoms such as shortness of breath or chest pains should obtain proper medical care immediately.2

Long-term (Chronic) Health Effects

Methylene chloride has been shown to cause cancer in certain laboratory animal tests. The available human studies do not provide the necessary information to determine whether methylene chloride causes cancer in humans. However, as a result of the animal studies, methylene chloride is

Q's & A's





Q's & A's

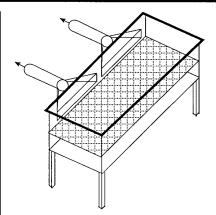


Figure 2 — Downdraft Hood



considered a potential occupational carcinogen. There is also considerable indirect evidence to suggest that workers exposed to methylene chloride may be at increased risk of developing ischemic heart disease. Therefore, it is prudent to minimize exposures to solvent vapores ³

What Do Federal Agencies Say About Methylene Chloride?

In 1991, the Occupational Safety and Health Administration published a Notice of Proposed Rulemaking for methylene chloride. The proposed standard would establish an eight-hour time-weighted average exposure limit of 25 parts per million (ppm), as well

as a short-term exposure limit of 125 ppm determined from a 15 minute sampling period. That is a sharp reduction from the current limit of 500 ppm. The proposed standard would also set a 12.5 ppm action level (a level that would trigger periodic exposure monitoring and medical surveillance provisions.⁴

The National Institute for Occupational Safety and Health recommends that methylene chloride be regarded as a "potential occupational carcinogen." NIOSH further recommends that occupational exposure to methylene chloride be controlled to the lowest feasible limit. This recommendation was based on the observation of cancers and tumors in both rats and mice exposed to methylene chloride in air.5

How Can I Be Exposed to Methylene Chloride while Stripping Furniture?

Methylene chloride can be inhaled when vapors are in the air. Inhalation of the methylene chloride vapors is generally the most important source of exposure. Methylene chloride evaporates quicker than most chemicals. The odor threshold of methylene chloride is 300 ppm.6 Therefore, once you smell methylene chloride, you are being over-exposed. Pouring, moving, or stirring the chemical will increase the rate of evaporation.

Methylene chloride can be absorbed through the skin either by directly touching the chemical or through your gloves. Methylene chloride can be swallowed if it gets on your hands, clothes, or beard, or if food or drinks become contaminated.

How Can Breathing Exposures be Reduced?

Install a Local Exhaust Ventilation System

Local exhaust ventilation can be used to control exposures. Local exhaust ventilation systems capture contaminated air from the source before it spreads into the workers' breathing zone.7 If engineering controls are not effective, only a selfcontained breathing apparatus equipped with a full facepiece and operated in a positive-pressure mode or a supplied-air respirator affords the necessary level of protection. Air-purifying respirators such as organic vapor cartridges can only be used for escape situations.8

A local exhaust system consists of the following: a hood, a fan, ductwork, and a replacement air system. 9,10,11 Two processes are commonly used in furniture stripping: flow-over and dip tanks. For flow-over systems there are two common local exhaust controls for methylene chloride - a slot hood and a downdraft hood. A slot hood of different design is most often used for dip tanks. (See Figures 1, 2, and 3)

The hood is made of sheet metal and connected to the tank. All designs require a centrifugal fan to exhaust the fumes, ductwork connecting the hood and the fan, and a replacement air system to bring conditioned air into the building to replace the air exhausted.

In constructing or designing a slot or downdraft hood, use the following data:

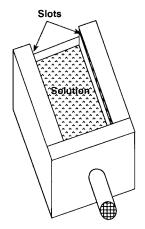


Figure 3 — Slot Hood for Dip Tank

Slot hood (Figure 1)

- At least 2200 cfm per 8' X
 4' tank
- 1 2 inch slots
- Slot velocity 1000 fpm
- 3 5 slots
- · Plenum at least 1 foot deep Downdraft hood

(Figure 2)

- At least 1600 cfm per 8' X
 4' tank
- Plenum at least 9" deep Slot hood for Dip Tank (Figure 3)
- At least 2900 cfm per 8' X
 4' tank
- 3/4" slot that runs the length of the front and back of the tank
- Slot velocity -- 3200 fpm
- Plenum on the sides of the tank should be 6" deep by 36" long
- 12" duct leads from the center of the front plenum to the fan

Safe work practices

Workers can lower exposures by decreasing their access to the methylene chloride.12

- 1) Turn on dip tank control system several minutes before entering the stripping area.
- 2) Avoid unnecessary transferring or moving of stripping solution.
- 3) Keep face out of the air stream between the solution-covered furniture and the exhaust system.
- 4) Keep face out of vapor zone above the stripping solution and dip tank.
- 5) Retrieve dropped items with a long handled
- 6) Keep the solutionrecycling system off when not in use. Cover reservoir for recycling system.
- 7) Cover dip tank when not in use.
- 8) Provide adequate ventilation for rinse area.

Q's & A's





Q's & A's

How Can Skin Exposures be Reduced?

Skin exposures can be reduced by wearing gloves whenever you are in contact with the stripping solution.¹³

- 1) Two gloves should be worn. The inner glove should be made from polyethylene/ethylene vinyl alcohol (e.g. Silver Shield®, or 4H®). This material, however, does not provide good physical resistance against tears, so an outer glove made from nitrile or neoprene should be worn.
- 2) Shoulder-length gloves will be more protective.
- 3) Change gloves before the break-through time occurs. Rotate several pairs of gloves throughout the day. Let the gloves dry in a warm well ventilated area at least over night before reuse.
- 4) Keep gloves clean by rinsing often. Keep gloves in good condition. Inspect the gloves before use for pin-holes, cracks, thin spots, and stiffer than normal or sticky surfaces.
- 5) Wear a face shield or goggles to protect face and eyes.

What Other Problems Occur?

Stripping Solution Temperature

Most manufacturers of stripping solution recom-

mend controlling the solution to a temperature of 70°F. This temperature is required for the wax in the solution to form a vapor barrier on top of the solution to keep the solution from evaporating too quickly. If the temperature is too high, the wax will not form the vapor barrier. If it is too cold, the wax will solidify and separate from the solvent causing increased evaporation. Use a belt heater to heat the solution to the correct temperature. Call your solution manufacturer for the correct temperature for your solution.14

Make-Up Air

Air will enter a building in an amount to equal the amount of air exhausted whether or not provision is made for this replacement. If a local exhaust system is added a makeup or replacement air system must be added to replace the air removed. Without a replacement air system, air will enter the building through cracks causing uncontrollable eddy currents. If the building perimeter is tightly sealed, it will prevent the air from entering and severely decrease the amount exhausted from the

ventilation system. This will cause the building to be under negative pressure and decrease the performance of the exhaust system.¹⁵

Dilution Ventilation

With general or dilution ventilation, uncontaminated air is moved through the workroom by means of fans or open windows, which dilutes the pollutants in the air. Dilution ventilation does not provide effective protection to other workers and does not confine the methylene chloride vapors to one area ¹⁶

Phosgene Poisoning from Use of Kerosene Heaters

Do not use kerosene heaters or other open flame heaters while stripping furniture. Use of kerosene heaters in connection with methylene chloride can create lethal or dangerous concentrations of phosgene. Methylene chloride vapor is mixed with the air used for the combustion of kerosene in kerosene stoves. The vapor thus passes through the flames, coming into close contact with carbon monoxide at high temperatures. Any chlorine formed by decomposition may, under these conditions, react with carbon monoxide and form phosgene.17



REFERENCES

- ¹ Halogenated Solvents Industry Alliance and Consumer Product Safety Commission [1990]. Stripping Paint from Wood (Pamphlet for consumers on how to strip furniture and precautions to take). Washington DC: Consumer Product Safety Commission.
- 2 Ibid.
- 3 NIOSH [1992], NIOSH Testimony on Occupational Safety and Health Administration's proposed rule on occupational exposure to methylene chloride, September 21, 1992, OSHA Docket No. H-71. NIOSH policy statements Cincinnati. OH: U.S. Department of Health and Human Services, Public Health Service, Centers for Disease Control, National Institute for Occupational Safety and Health.
- ⁴ 56 Fed. Reg. 57036 [1991]. Occupational Safety and Health Administration: Proposed rule on occupational exposure to methylene chloride.
- ⁵ NIOSH [1992].
- ⁶ Kirk, R.E. and P.F. Othmer, Eds. [1978]. Encyclopedia of Chemical Technology, 3rd Ed., Vol. 5:690. New York: John Wiley & Sons, Inc.
- ⁷ ACGIH [1988]. Industrial Ventilation: A Manual of Recommended Practice. 20th Ed. Cincinnati, OH:

- American Conference of Governmental Industrial Hygienists.
- 8 NIOSH [1992].
- 9 Fairfield, C.L. and A.A. Beasley [1991]. In-depth Survey Report at the Association for Retarded Citizens, Meadowlands, PA. The Control of Methylene Chloride During Furniture Stripping. Cincinnati, OH: U.S. Department of Health and Human Services, Public Health Service, Centers for Disease Control, National Institute for Occupational Safety and Health.
- ¹⁰ Fairfield, C.L. [1991]. In-depth Survey Report at the J.M. Murray Center, Cortland, NY. The Control of Methylene Chloride During Furniture Stripping. Cincinnati, OH: U.S. Department of Health and Human Services, Public Health Service, Centers for Disease Control, National Institute for Occupational Safety and Health.
- 11 Hall, R.M., K.F. Martinez, and P.A. Jensen [1992]. In-depth Survey Report at Tri-County Furniture Stripping and Refinishing, Cincinnati, OH. The Control of Methylene Chloride During Furniture Stripping. Cincinnati, OH: U.S. Department of Health and Human Services, Public Health Service, Centers for Disease Control, National Institute for Occupational Safety and Health.

- ¹² Fairfield, C.L. and A.A. Beasley [1991]. In-depth Survey Report at the Association for Retarded Citizens, Meadowlands, PA. The Control of Methylene Chloride During Furniture Stripping. Cincinnati, OH: U.S. Department of Health and Human Services, Public Health Service, Centers for Disease Control, National Institute for Occupational Safety and Health.
- ¹³ Roder, M. [1991]. Memorandum of March 11,1991 from Michael Roder of the Division of Safety Research to Cheryl L. Fairfield of the Division of Physical Sciences and Engineering, National Institute for Occupational Safety and Health, Centers for Disease Control, Public Health Service, U.S. Department of Health and Human Services
- ¹⁴ Kwick Kleen Industrial Solvents, Inc. [1981]. Operations Manual, Kwick Kleen Industrial Solvents, Inc., Vincennes, IN.
- 15 ACGIH [1988].
- 16 Ibid.
- ¹⁷ Gerritsen, W.B. and C.H. Buschmann [1960]. Phosgene Poisoning Caused by the Use of Chemical Paint Removers containing Methylene Chloride in III-Ventilated Rooms Heated by Kerosene Stoves. British Journal of Industrial Medicine 17:187.

Q's & A's

Where Should I go for More Information?

The NIOSH 800- number is a toll-free technical information service that provides convenient public access to NIOSH and its information resources. Callers may request information about any aspect of occupational safety and health.

1-800-35-NIOSH

(1-800-356-4674)

[62 FR 1601, Jan. 10, 1997, as amended at 62 FR 42667, Aug. 8, 1997; 62 FR 54383, Oct. 20, 1997; 62 FR 66277, Dec. 18, 1997; 63 FR 1295, Jan. 8, 1998; 63 FR 20099, Apr. 23, 1998; 63 FR 50729, Sept. 22, 1998]

§1910.1096 Ionizing radiation.

- (a) Definitions applicable to this section. (1) Radiation includes alpha rays, beta rays, gamma rays, X-rays, neutrons, high-speed electrons, high-speed protons, and other atomic particles; but such term does not include sound or radio waves, or visible light, or infrared or ultraviolet light.
- (2) Radioactive material means any material which emits, by spontaneous nuclear disintegration, corpuscular or electromagnetic emanations.
- (3) Restricted area means any area access to which is controlled by the employer for purposes of protection of individuals from exposure to radiation or radioactive materials.
- (4) *Unrestricted area* means any area access to which is not controlled by the employer for purposes of protection of individuals from exposure to radiation or radioactive materials.
- (5) Dose means the quantity of ionizing radiation absorbed, per unit of mass, by the body or by any portion of the body. When the provisions in this section specify a dose during a period of time, the dose is the total quantity of radiation absorbed, per unit of mass, by the body or by any portion of the body during such period of time. Several different units of dose are in current use. Definitions of units used in this section are set forth in paragraphs (a) (6) and (7) of this section.
- (6) Rad means a measure of the dose of any ionizing radiation to body tissues in terms of the energy absorbed per unit of mass of the tissue. One rad is the dose corresponding to the absorption of 100 ergs per gram of tissue (1 millirad (mrad)=0.001 rad).
- (7) Rem means a measure of the dose of any ionizing radiation to body tissue in terms of its estimated biological effect relative to a dose of 1 roentgen (r) of X-rays (1 millirem (mrem)=0.001 rem). The relation of the rem to other dose units depends upon the biological effect under consideration and upon the conditions for irradiation. Each of the following is considered to be equivalent to a dose of 1 rem:
- (i) A dose of 1 roentgen due to X- or gamma radiation;
- (ii) A dose of 1 rad due to X-, gamma, or beta radiation;

- (iii) A dose of 0.1 rad due to neutrons or high energy protons;
- (iv) A dose of 0.05 rad due to particles heavier than protons and with sufficient energy to reach the lens of the eye;
- (v) If it is more convenient to measure the neutron flux, or equivalent, than to determine the neutron dose in rads, as provided in paragraph (a)(7)(iii) of this section, 1 rem of neutron radiation may, for purposes of the provisions in this section be assumed to be equivalent to 14 million neutrons per square centimeter incident upon the body; or, if there is sufficient information to estimate with reasonable accuracy the approximate distribution in energy of the neutrons, the incident number of neutrons per square centimeter equivalent to 1 rem may be estimated from Table G-17:

TABLE G-17—NEUTRON FLUX DOSE EQUIVALENTS

Neutron energy (million electron volts (Mev))	Number of neutrons per square centi- meter equiva- lent to a dose of 1 rem (neu- trons/cm²)	Average flux to de- liver 100 millirem in 40 hours (neutrons/ cm² per sec.)
Thermal	970×106	670
0.0001	720×10 ⁶	500
0.005	820×106	570
0.02	400×106	280
0.1	120×106	80
0.5	43×10 ⁶	30
1.0	26×10 ⁶	18
2.5	29×10 ⁶	20
5.0	26×10 ⁶	18
7.5	24×106	17
10	24×106	17
10 to 30	14×106	10

- (8) For determining exposures to X-or gamma rays up to 3 Mev., the dose limits specified in this section may be assumed to be equivalent to the "air dose". For the purpose of this section air dose means that the dose is measured by a properly calibrated appropriate instrument in air at or near the body surface in the region of the highest dosage rate.
- (b) Exposure of individuals to radiation in restricted areas. (1) Except as provided in paragraph (b)(2) of this section, no employer shall possess, use, or transfer sources of ionizing radiation in such a manner as to cause any individual in a restricted area to receive in

any period of one calendar quarter from sources in the employer's possession or control a dose in excess of the limits specified in Table G-18:

TABLE G-18

	Rems per calendar quarter
Whole body: Head and trunk; active blood-forming organs; lens of eyes; or gonads	11/4 18 ³ /4 71/2

- (2) An employer may permit an individual in a restricted area to receive doses to the whole body greater than those permitted under subparagraph (1) of this paragraph, so long as:
- (i) During any calendar quarter the dose to the whole body shall not exceed 3 rems; and
- (ii) The dose to the whole body, when added to the accumulated occupational dose to the whole body, shall not exceed 5 (N-18) rems, where "N" equals the individual's age in years at his last birthday; and
- (iii) The employer maintains adequate past and current exposure records which show that the addition of such a dose will not cause the individual to exceed the amount authorized in this subparagraph. As used in this subparagraph *Dose to the whole body* shall be deemed to include any dose to the whole body, gonad, active bloodforming organs, head and trunk, or lens of the eye.
- (3) No employer shall permit any employee who is under 18 years of age to receive in any period of one calendar quarter a dose in excess of 10 percent of the limits specified in Table G-18.
- (4) Calendar quarter means any 3-month period determined as follows:
- (i) The first period of any year may begin on any date in January: *Provided*, That the second, third, and fourth periods accordingly begin on the same date in April, July, and October, respectively, and that the fourth period extends into January of the succeeding year, if necessary to complete a 3-month quarter. During the first year of use of this method of determination, the first period for that year shall also include any additional days in January preceding the starting date for the first period; or

- (ii) The first period in a calendar year of 13 complete, consecutive calendar weeks; the second period in a calendar year of 13 complete, consecutive weeks; the third period in a calendar year of 13 complete, consecutive calendar weeks; the fourth period in a calendar year of 13 complete, consecutive calendar weeks. If at the end of a calendar year there are any days not falling within a complete calendar week of that year, such days shall be included within the last complete calendar week of that year. If at the beginning of any calendar year there are days not falling within a complete calendar week of that year, such days shall be included within the last complete calendar week of the previous year; or
- (iii) The four periods in a calendar year may consist of the first 14 complete, consecutive calendar weeks; the next 12 complete, consecutive calendar weeks, the next 14 complete, consecutive calendar weeks, and the last 12 complete, consecutive calendar weeks. If at the end of a calendar year there are any days not falling within a complete calendar week of that year, such days shall be included (for purposes of this section) within the last complete calendar week of the year. If at the beginning of any calendar year there are days not falling within a complete calendar week of that year, such days shall be included (for purposes of this section) within the last complete week of the previous year.
- (c) Exposure to airborne radioactive material. (1) No employer shall possess, use or transport radioactive material in such a manner as to cause any employee, within a restricted area, to be exposed to airborne radioactive material in an average concentration in excess of the limits specified in Table 1 of appendix B to 10 CFR part 20. The limits given in Table 1 are for exposure to the concentrations specified for 40 hours in any workweek of 7 consecutive days. In any such period where the number of hours of exposure is less than 40, the limits specified in the table may be increased proportionately. In any such period where the number of hours of exposure is greater than 40, the limits specified in the table shall be decreased proportionately.

- (2) No employer shall possess, use, or transfer radioactive material in such a manner as to cause any individual within a restricted area, who is under 18 years of age, to be exposed to airborne radioactive material in an average concentration in excess of the limits specified in Table II of appendix B to 10 CFR part 20. For purposes of this paragraph, concentrations may be averaged over periods not greater than 1 week.
- (3) Exposed as used in this paragraph means that the individual is present in an airborne concentration. No allowance shall be made for the use of protective clothing or equipment, or particle size.
- (d) Precautionary procedures and personal monitoring. (1) Every employer shall make such surveys as may be necessary for him to comply with the provisions in this section. Survey means an evaluation of the radiation hazards incident to the production, use, release, disposal, or presence of radioactive materials or other sources of radiation under a specific set of conditions. When appropriate, such evaluation includes a physical survey of the location of materials and equipment, and measurements of levels of radiation or concentrations of radioactive material present.
- (2) Every employer shall supply appropriate personnel monitoring equipment, such as film badges, pocket chambers, pocket dosimeters, or film rings, and shall require the use of such equipment by:
- (i) Each employee who enters a restricted area under such circumstances that he receives, or is likely to receive, a dose in any calendar quarter in excess of 25 percent of the applicable value specified in paragraph (b)(1) of this section; and
- (ii) Each employee under 18 years of age who enters a restricted area under such circumstances that he receives, or is likely to receive, a dose in any calendar quarter in excess of 5 percent of the applicable value specified in paragraph (b)(1) of this section; and
- (iii) Each employee who enters a high radiation area.
 - (3) As used in this section:
- (i) Personnel monitoring equipment means devices designed to be worn or

- carried by an individual for the purpose of measuring the dose received (e.g., film badges, pocket chambers, pocket dosimeters, film rings, etc.);
- (ii) Radiation area means any area, accessible to personnel, in which there exists radiation at such levels that a major portion of the body could receive in any 1 hour a dose in excess of 5 millirem, or in any 5 consecutive days a dose in excess of 100 millirem; and
- (iii) High radiation area means any area, accessible to personnel, in which there exists radiation at such levels that a major portion of the body could receive in any one hour a dose in excess of 100 millirem.
- (e) Caution signs, labels, and signals— (1) General. (i) Symbols prescribed by this paragraph shall use the conventional radiation caution colors (magenta or purple on yellow background). The symbol prescribed by this paragraph is the conventional three-bladed design:

RADIATION SYMBOL

- 1. Cross-hatched area is to be magenta or purple.
- 2. Background is to be yellow.

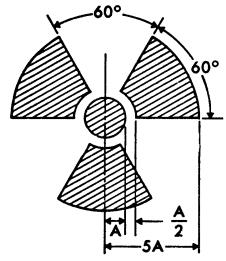


Figure G-10

- (ii) [Reserved]
- (2) Radiation area. Each radiation area shall be conspicuously posted with a sign or signs bearing the radiation

caution symbol described in subparagraph (1) of this paragraph and the words:

CAUTION

RADIATION AREA

(3) High radiation area. (i) Each high radiation area shall be conspicuously posted with a sign or signs bearing the radiation caution symbol and the words:

CAUTION

HIGH RADIATION AREA

- (ii) Each high radiation area shall be equipped with a control device which shall either cause the level of radiation to be reduced below that at which an individual might receive a dose of 100 millirems in 1 hour upon entry into the area or shall energize a conspicuous visible or audible alarm signal in such a manner that the individual entering and the employer or a supervisor of the activity are made aware of the entry. In the case of a high radiation area established for a period of 30 days or less, such control device is not required.
- (4) Airborne radioactivity area. (i) As used in the provisions of this section, airborne radioactivity area means:
- (a) Any room, enclosure, or operating area in which airborne radioactive materials, composed wholly or partly of radioactive material, exist in concentrations in excess of the amounts specified in column 1 of Table 1 of appendix B to 10 CFR part 20 or
- (b) Any room, enclosure, or operating area in which airborne radioactive materials exist in concentrations which, averaged over the number of hours in any week during which individuals are in the area, exceed 25 percent of the amounts specified in column 1 of Table 1 of appendix B to 10 CFR part 20.
- (ii) Each airborne radioactivity area shall be conspicuously posted with a sign or signs bearing the radiation caution symbol described in paragraph (e)(1) of this section and the words:

CAUTION

AIRBORNE RADIOACTIVITY AREA

(5) Additional requirements.(i) Each area or room in which radioactive material is used or stored and which contains any radioactive material (other

than natural uranium or thorium) in any amount exceeding 10 times the quantity of such material specified in appendix C to 10 CFR part 20 shall be conspicuously posted with a sign or signs bearing the radiation caution symbol described in paragraph (e)(1) of this section and the words:

CAUTION

RADIOACTIVE MATERIALS

(ii) Each area or room in which natural uranium or thorium is used or stored in an amount exceeding 100 times the quantity of such material specified in 10 CFR part 20 shall be conspicuously posted with a sign or signs bearing the radiation caution symbol described in paragraph (e)(1) of this section and the words:

CAUTION

RADIOACTIVE MATERIALS

(6) Containers. (i) Each container in which is transported, stored, or used a quantity of any radioactive material (other than natural uranium or thorium) greater than the quantity of such material specified in appendix C to 10 CFR part 20 shall bear a durable, clearly visible label bearing the radiation caution symbol described in paragraph (e)(1) of this section and the words:

CAUTION

RADIOACTIVE MATERIALS

(ii) Each container in which natural uranium or thorium is transported, stored, or used in a quantity greater than 10 times the quantity specified in appendix C to 10 CFR part 20 shall bear a durable, clearly visible label bearing the radiation caution symbol described in paragraph (e)(1) of this section and the words:

CAUTION

RADIOACTIVE MATERIALS

- (iii) Notwithstanding the provisions of paragraphs (e)(6) (i) and (ii) of this section a label shall not be required:
- (a) If the concentration of the material in the container does not exceed that specified in column 2 of Table 1 of appendix B to 10 CFR part 20, or

- (b) For laboratory containers, such as beakers, flasks, and test tubes, used transiently in laboratory procedures, when the user is present.
- (iv) Where containers are used for storage, the labels required in this subparagraph shall state also the quantities and kinds of radioactive materials in the containers and the date of measurement of the quantities.
- (f) Immediate evacuation warning signal—(1) Signal characteristics. (i) The signal shall be a midfrequency complex sound wave amplitude modulated at a subsonic frequency. The complex sound wave in free space shall have a fundamental frequency (f₁) between 450 and 500 hertz (Hz) modulated at a subsonic rate between 4 and 5 hertz.
- (ii) The signal generator shall not be less than 75 decibels at every location where an individual may be present whose immediate, rapid, and complete evacuation is essential.
- (iii) A sufficient number of signal units shall be installed such that the requirements of paragraph (f)(1)(ii) of this section are met at every location where an individual may be present whose immediate, rapid, and complete evacuation is essential.
- (iv) The signal shall be unique in the plant or facility in which it is installed.
- (v) The minimum duration of the signal shall be sufficient to insure that all affected persons hear the signal.
- (vi) The signal-generating system shall respond automatically to an initiating event without requiring any human action to sound the signal.
- (2) Design objectives. (i) The signalgenerating system shall be designed to incorporate components which enable the system to produce the desired signal each time it is activated within one-half second of activation.
- (ii) The signal-generating system shall be provided with an automatically activated secondary power supply which is adequate to simultaneously power all emergency equipment to which it is connected, if operation during power failure is necessary, except in those systems using batteries as the primary source of power.
- (iii) All components of the signalgenerating system shall be located to provide maximum practicable protec-

- tion against damage in case of fire, explosion, corrosive atmosphere, or other environmental extremes consistent with adequate system performance.
- (iv) The signal-generating system shall be designed with the minimum number of components necessary to make it function as intended, and should utilize components which do not require frequent servicing such as lubrication or cleaning.
- (v) Where several activating devices feed activating information to a central signal generator, failure of any activating device shall not render the signal-generator system inoperable to activating information from the remaining devices.
- (vi) The signal-generating system shall be designed to enhance the probability that alarm occurs only when immediate evacuation is warranted. The number of false alarms shall not be so great that the signal will come to be disregarded and shall be low enough to minimize personal injuries or excessive property damage that might result from such evacuation.
- (3) Testing. (i) Initial tests, inspections, and checks of the signal-generating system shall be made to verify that the fabrication and installation were made in accordance with design plans and specifications and to develop a thorough knowledge of the performance of the system and all components under normal and hostile conditions.
- (ii) Once the system has been placed in service, periodic tests, inspections, and checks shall be made to minimize the possibility of malfunction.
- (iii) Following significant alterations or revisions to the system, tests and checks similar to the initial installation tests shall be made.
- (iv) Tests shall be designed to minimize hazards while conducting the tests.
- (v) Prior to normal operation the signal-generating system shall be checked physically and functionally to assure reliability and to demonstrate accuracy and performance. Specific tests shall include:
 - (a) All power sources.
- (b) Calibration and calibration stability.
 - (c) Trip levels and stability.

- (d) Continuity of function with loss and return of required services such as AC or DC power, air pressure, etc.
 - (e) All indicators.
- (f) Trouble indicator circuits and signals, where used.
 - (g) Air pressure (if used)
- (h) Determine that sound level of the signal is within the limit of paragraph (f)(1)(ii) of this section at all points that require immediate evacuation.
- (vi) In addition to the initial startup and operating tests, periodic scheduled performance tests and status checks must be made to insure that the system is at all times operating within design limits and capable of the required response. Specific periodic tests or checks or both shall include:
- (a) Adequacy of signal activation device.
 - (b) All power sources.
- (c) Function of all alarm circuits and trouble indicator circuits including trip levels.
 - (d) Air pressure (if used).
- (e) Function of entire system including operation without power where required.
- (f) Complete operational tests including sounding of the signal and determination that sound levels are adequate.
- (vii) Periodic tests shall be scheduled on the basis of need, experience, difficulty, and disruption of operations. The entire system should be operationally tested at least quarterly.
- (viii) All employees whose work may necessitate their presence in an area covered by the signal shall be made familiar with the actual sound of the signal—preferably as it sounds at their work location. Before placing the system into operation, all employees normally working in the area shall be made acquainted with the signal by actual demonstration at their work locations.
- (g) Exceptions from posting requirements. Notwithstanding the provisions of paragraph (e) of this section:
- (1) A room or area is not required to be posted with a caution sign because of the presence of a sealed source, provided the radiation level 12 inches from the surface of the source container or housing does not exceed 5 millirem per hour.

- (2) Rooms or other areas in onsite medical facilities are not required to be posted with caution signs because of the presence of patients containing radioactive material, provided that there are personnel in attendance who shall take the precautions necessary to prevent the exposure of any individual to radiation or radioactive material in excess of the limits established in the provisions of this section.
- (3) Caution signs are not required to be posted at areas or rooms containing radioactive materials for periods of less than 8 hours: *Provided*, That
- (i) The materials are constantly attended during such periods by an individual who shall take the precautions necessary to prevent the exposure of any individual to radiation or radioactive materials in excess of the limits established in the provisions of this section; and
- (ii) Such area or room is subject to the employer's control.
- (h) Exemptions for radioactive materials packaged for shipment. Radioactive materials packaged and labeled in accordance with regulations of the Department of Transportation published in 49 CFR Chapter I, are exempt from the labeling and posting requirements of this subpart during shipment, provided that the inside containers are labeled in accordance with the provisions of paragraph (e) of this section.
- (i) Instruction of personnel, posting. (1) Employers regulated by the Nuclear Regulatory Commission shall be governed by 10 CFR part 20 standards. Employers in a State named in paragraph (p) (3) of this section shall be governed by the requirements of the laws and regulations of that State. All other employers shall be regulated by the following:
- (2) All individuals working in or frequenting any portion of a radiation area shall be informed of the occurrence of radioactive materials or of radiation in such portions of the radiation area; shall be instructed in the safety problems associated with exposure to such materials or radiation and in precautions or devices to minimize exposure; shall be instructed in the applicable provisions of this section for

the protection of employees from exposure to radiation or radioactive materials; and shall be advised of reports of radiation exposure which employees may request pursuant to the regulations in this section.

- (3) Each employer to whom this section applies shall post a current copy of its provisions and a copy of the operating procedures applicable to the work conspicuously in such locations as to insure that employees working in or frequenting radiation areas will observe these documents on the way to and from their place of employment, or shall keep such documents available for examination of employees upon request.
- (j) Storage of radioactive materials. Radioactive materials stored in a nonradiation area shall be secured against unauthorized removal from the place of storage.
- (k) Waste disposal. No employer shall dispose of radioactive material except by transfer to an authorized recipient, or in a manner approved by the Nuclear Regulatory Commission or a State named in paragraph (p)(3) of this section
- (1) Notification of incidents—(1) Immediate notification. Each employer shall immediately notify the Assistant Secretary of Labor or his duly authorized representative, for employees not protected by the Nuclear Regulatory Commission by means of 10 CFR part 20; paragraph (p)(2) of this section, or the requirements of the laws and regulations of States named in paragraph (p)(3) of this section, by telephone or telegraph of any incident involving radiation which may have caused or threatens to cause:
- (i) Exposure of the whole body of any individual to 25 rems or more of radiation; exposure of the skin of the whole body of any individual to 150 rems or more of radiation; or exposure of the feet, ankles, hands, or forearms of any individual to 375 rems or more of radiation; or
- (ii) The release of radioactive material in concentrations which, if averaged over a period of 24 hours, would exceed 5,000 times the limit specified for such materials in Table II of appendix B to 10 CFR part 20.

- (2) Twenty-four hour notification. Each employer shall within 24 hours following its occurrence notify the Assistant Secretary of Labor or his duly authorized representative for employees not protected by the Nuclear Regulatory Commission by means of 10 CFR part 20; paragraph (p)(2) of this section, or the requirements of the laws and applicable regulations of States named in paragraph (p)(3) of this section, by telephone or telegraph of any incident involving radiation which may have caused or threatens to cause:
- (i) Exposure of the whole body of any individual to 5 rems or more of radiation; exposure of the skin of the whole body of any individual to 30 rems or more of radiation; or exposure of the feet, ankles, hands, or forearms to 75 rems or more of radiation; or
 - (ii) [Reserved]
- (m) Reports of overexposure and excessive levels and concentrations. (1) In addition to any notification required by paragraph (1) of this section each employer shall make a report in writing within 30 days to the Assistant Secretary of Labor or his duly authorized representative, for employees not protected by the Nuclear Regulatory Commission by means of 10 CFR part 20; or under paragraph (p)(2) of this section, or the requirements of the laws and regulations of States named in paragraph (p)(3) of this section, of each exposure of an individual to radiation or concentrations of radioactive material in excess of any applicable limit in this section. Each report required under this paragraph shall describe the extent of exposure of persons to radiation or to radioactive material; levels of radiation and concentration of radioactive material involved, the cause of the exposure, levels of concentrations; and corrective steps taken or planned to assure against a recurrence.
- (2) In any case where an employer is required pursuant to the provisions of this paragraph to report to the U.S. Department of Labor any exposure of an individual to radiation or to concentrations of radioactive material, the employer shall also notify such individual of the nature and extent of exposure. Such notice shall be in writing and shall contain the following statement:

"You should preserve this report for future reference."

(n) *Records.* (1) Every employer shall maintain records of the radiation exposure of all employees for whom personnel monitoring is required under paragraph (d) of this section and advise each of his employees of his individual exposure on at least an annual basis.

(2) Every employer shall maintain records in the same units used in tables in paragraph (b) of this section and ap-

pendix B to 10 CFR part 20.

- (o) Disclosure to former employee of individual employee's record. (1) At the request of a former employee an employer shall furnish to the employee a report of the employee's exposure to radiation as shown in records maintained by the employer pursuant to paragraph (n)(1) of this section. Such report shall be furnished within 30 days from the time the request is made, and shall cover each calendar quarter of the individual's employment involving exposure to radiation or such lesser period as may be requested by the employee. The report shall also include the results of any calculations and analysis of radioactive material deposited in the body of the employee. The report shall be in writing and contain the following statement: "You should preserve this report for future reference.'
 - (2) [Reserved]
- (p) Nuclear Regulatory Commission licensees—NRC contractors operating NRC plants and facilities—NRC Agreement State licensees or registrants. (1) Any employer who possesses or uses source material, byproduct material, or special nuclear material, as defined in the Atomic Energy Act of 1954, as amended, under a license issued by the Nuclear Regulatory Commission and in accordance with the requirements of 10 CFR part 20 shall be deemed to be in compliance with the requirements of this section with respect to such possession and use.
- (2) NRC contractors operating NRC plants and facilities: Any employer who possesses or uses source material, byproduct material, special nuclear material, or other radiation sources under a contract with the Nuclear Regulatory Commission for the operation of NRC plants and facilities and in ac-

cordance with the standards, procedures, and other requirements for radiation protection established by the Commission for such contract pursuant to the Atomic Energy Act of 1954 as amended (42 U.S.C. 2011 et seq.), shall be deemed to be in compliance with the requirements of this section with respect to such possession and use.

(3) NRC-agreement State licensees or registrants:

(i) Atomic Energy Act sources. Any employer who possesses or uses source material, byproduct material, or special nuclear material, as defined in the Atomic Energy Act of 1954, as amended (42 U.S.C. 2011 et seq.), and has either registered such sources with, or is operating under a license issued by, a State which has an agreement in effect with the Nuclear Regulatory Commission pursuant to section 274(b) (42 2021(b)) of the Atomic Energy Act of 1954, as amended, and in accordance with the requirements of that State's laws and regulations shall be deemed to be in compliance with the radiation requirements of this section, insofar as his possession and use of such material is concerned, unless the Secretary of Labor, after conference with the Nuclear Regulatory Commission, shall determine that the State's program for control of these radiation sources is incompatible with the requirements of this section. Such agreements currently are in effect only in the States of Alabama, Arkansas, California, Kansas, Kentucky, Florida, Mississippi, New Hampshire, New York, North Carolina, Texas, Tennessee, Oregon, Idaho, Arizona, Colorado, Louisiana, Nebraska, Washington, Maryland, North Dakota, South Carolina, and Georgia.

(ii) Other sources. Any employer who possesses or uses radiation sources other than source material, byproduct material, or special nuclear material, as defined in the Atomic Energy Act of 1954, as amended (42 U.S.C. 2011 et seq.), and has either registered such sources with, or is operating under a license issued by a State which has an agreement in effect with the Nuclear Regulatory Commission pursuant to section 274(b) (42 U.S.C. 2021(b)) of the Atomic Energy Act of 1954, as amended, and in accordance with the requirements of

that State's laws and regulations shall be deemed to be in compliance with the radiation requirements of this section, insofar as his possession and use of such material is concerned, provided the State's program for control of these radiation sources is the subject of a currently effective determination by the Assistant Secretary of Labor that such program is compatible with the requirements of this section. Such determinations currently are in effect only in the States of Alabama, Arkansas, California, Kansas, Kentucky, Florida, Mississippi, New Hampshire, New York, North Carolina, Texas, Tennessee, Oregon, Idaho, Arizona, Colorado, Louisiana, Nebraska, Washington, Maryland, North Dakota, South Carolina, and Georgia.

[39 FR 23502, June 27, 1974, as amended at 43 FR 49746, Oct. 24, 1978; 43 FR 51759, Nov. 7, 1978; 49 FR 18295, Apr. 30, 1984; 58 FR 35309, June 30, 1993. Redesignated at 61 FR 31430, June 20, 1996]

§1910.1200 Hazard communication.

- (a) *Purpose.* (1) The purpose of this section is to ensure that the hazards of all chemicals produced or imported are evaluated, and that information concerning their hazards is transmitted to employers and employees. This transmittal of information is to be accomplished by means of comprehensive hazard communication programs, which are to include container labeling and other forms of warning, material safety data sheets and employee training.
- (2) This occupational safety and health standard is intended to address comprehensively the issue of evaluating the potential hazards of chemicals, and communicating information concerning hazards and appropriate protective measures to employees, and to preempt any legal requirements of a state, or political subdivision of a state, pertaining to this subject. Evaluating the potential hazards of chemicals, and communicating information concerning hazards and appropriate protective measures to employees, may include, for example, but is not limited to, provisions for: developing and maintaining a written hazard communication program for the workplace, including lists of hazardous chemicals

present; labeling of containers of chemicals in the workplace, as well as of containers of chemicals being shipped to other workplaces; preparation and distribution of material safety data sheets to employees and downstream employers; and development and implementation of employee training programs regarding hazards of chemicals and protective measures. Under section 18 of the Act, no state or political subdivision of a state may adopt or enforce, through any court or agency, any requirement relating to the issue addressed by this Federal standard, except pursuant to a Federally-approved state plan.

- (b) Scope and application. (1) This section requires chemical manufacturers or importers to assess the hazards of chemicals which they produce or import, and all employers to provide information to their employees about the hazardous chemicals to which they are exposed, by means of a hazard communication program, labels and other forms of warning, material safety data sheets, and information and training. In addition, this section requires distributors to transmit the required information to employers. (Employers who do not produce or import chemicals need only focus on those parts of this rule that deal with establishing a workplace program and communicating information to their workers. Appendix E of this section is a general guide for such employers to help them determine their compliance obligations under the rule.)
- (2) This section applies to any chemical which is known to be present in the workplace in such a manner that employees may be exposed under normal conditions of use or in a foreseeable emergency.
- (3) This section applies to laboratories only as follows:
- (i) Employers shall ensure that labels on incoming containers of hazardous chemicals are not removed or defaced;
- (ii) Employers shall maintain any material safety data sheets that are received with incoming shipments of hazardous chemicals, and ensure that they are readily accessible during each workshift to laboratory employees when they are in their work areas;

- (iii) Employers shall ensure that laboratory employees are provided information and training in accordance with paragraph (h) of this section, except for the location and availability of the written hazard communication program under paragraph (h)(2)(iii) of this section; and,
- (iv) Laboratory employers that ship hazardous chemicals are considered to be either a chemical manufacturer or a distributor under this rule, and thus must ensure that any containers of hazardous chemicals leaving the laboratory are labeled in accordance with paragraph (f)(1) of this section, and that a material safety data sheet is provided to distributors and other employers in accordance with paragraphs (g) (6) and (g) (7) of this section.
- (4) In work operations where employees only handle chemicals in sealed containers which are not opened under normal conditions of use (such as are found in marine cargo handling, warehousing, or retail sales), this section applies to these operations only as follows:
- (i) Employers shall ensure that labels on incoming containers of hazardous chemicals are not removed or defaced;
- (ii) Employers shall maintain copies of any material safety data sheets that are received with incoming shipments of the sealed containers of hazardous chemicals, shall obtain a material safety data sheet as soon as possible for sealed containers of hazardous chemicals received without a material safety data sheet if an employee requests the material safety data sheet, and shall ensure that the material safety data sheets are readily accessible during each work shift to employees when they are in their work area(s); and,
- (iii) Employers shall ensure that employees are provided with information and training in accordance with paragraph (h) of this section (except for the location and availability of the written hazard communication program under paragraph (h)(2)(iii) of this section), to the extent necessary to protect them in the event of a spill or leak of a hazardous chemical from a sealed container.
- (5) This section does not require labeling of the following chemicals:

- (i) Any pesticide as such term is defined in the Federal Insecticide, Fungicide, and Rodenticide Act (7 U.S.C. 136 *et seq.*), when subject to the labeling requirements of that Act and labeling regulations issued under that Act by the Environmental Protection Agency;
- (ii) Any chemical substance or mixture as such terms are defined in the Toxic Substances Control Act (15 U.S.C. 2601 et seq.), when subject to the labeling requirements of that Act and labeling regulations issued under that Act by the Environmental Protection Agency.
- (iii) Any food, food additive, color additive, drug, cosmetic, or medical or veterinary device or product, including materials intended for use as ingredients in such products (e.g. flavors and fragrances), as such terms are defined in the Federal Food, Drug, and Cosmetic Act (21 U.S.C. 301 et seq.) or the Virus-Serum-Toxin Act of 1913 (21 U.S.C. 151 et seq.), and regulations issued under those Acts, when they are subject to the labeling requirements under those Acts by either the Food and Drug Administration or the Department of Agriculture;
- (iv) Any distilled spirits (beverage alcohols), wine, or malt beverage intended for nonindustrial use, as such terms are defined in the Federal Alcohol Administration Act (27 U.S.C. 201 et seq.) and regulations issued under that Act, when subject to the labeling requirements of that Act and labeling regulations issued under that Act by the Bureau of Alcohol, Tobacco, and Firearms:
- (v) Any consumer product or hazardous substance as those terms are defined in the Consumer Product Safety Act (15 U.S.C. 2051 *et seq.*) and Federal Hazardous Substances Act (15 U.S.C. 1261 *et seq.*) respectively, when subject to a consumer product safety standard or labeling requirement of those Acts, or regulations issued under those Acts by the Consumer Product Safety Commission; and,
- (vi) Agricultural or vegetable seed treated with pesticides and labeled in accordance with the Federal Seed Act (7 U.S.C. 1551 *et seq.*) and the labeling regulations issued under that Act by the Department of Agriculture.

- (6) This section does not apply to: (i) Any hazardous waste as such term is defined by the Solid Waste Disposal Act, as amended by the Resource Conservation and Recovery Act of 1976, as amended (42 U.S.C. 6901 *et seq.*), when subject to regulations issued under that Act by the Environmental Protection Agency;
- (ii) Any hazardous substance as such term is defined by the Comprehensive Environmental Response, Compensation and Liability ACT (CERCLA) (42 U.S.C. 9601 et seq.) when the hazardous substance is the focus of remedial or removal action being conducted under CERCLA in accordance with Environmental Protection Agency regulations;
- (iii) Tobacco or tobacco products; (iv) Wood or wood products, including lumber which will not be processed, where the chemical manufacturer or importer can establish that the only hazard they pose to employees is the potential for flammability or combustibility (wood or wood products which have been treated with a hazardous chemical covered by this standard, and wood which may be subsequently sawed or cut, generating dust, are not exempted);

(v) Articles (as that term is defined in paragraph (c) of this section);

(vi) Food or alcoholic beverages which are sold, used, or prepared in a retail establishment (such as a grocery store, restaurant, or drinking place), and foods intended for personal consumption by employees while in the workplace;

(vii) Any drug, as that term is defined in the Federal Food, Drug, and Cosmetic Act (21 U.S.C. 301 et seq.), when it is in solid, final form for direct administration to the patient (e.g., tablets or pills); drugs which are packaged by the chemical manufacturer for sale to consumers in a retail establishment (e.g., over-the-counter drugs); and drugs intended for personal consumption by employees while in the workplace (e.g., first aid supplies);

(viii) Cosmetics which are packaged for sale to consumers in a retail establishment, and cosmetics intended for personal consumption by employees while in the workplace;

(ix) Any consumer product or hazardous substance, as those terms are

defined in the Consumer Product Safety Act (15 U.S.C. 2051 et seq.) and Federal Hazardous Substances Act (15 U.S.C. 1261 et seq.) respectively, where the employer can show that it is used in the workplace for the purpose intended by the chemical manufacturer or importer of the product, and the use results in a duration and frequency of exposure which is not greater than the range of exposures that could reasonably be experienced by consumers when used for the purpose intended;

(x) Nuisance particulates where the chemical manufacturer or importer can establish that they do not pose any physical or health hazard covered under this section;

- (xi) Ionizing and nonionizing radiation; and,
- (xii) Biological hazards.

(c) Definitions.

Article means a manufactured item other than a fluid or particle: (i) which is formed to a specific shape or design during manufacture; (ii) which has end use function(s) dependent in whole or in part upon its shape or design during end use; and (iii) which under normal conditions of use does not release more than very small quantities, e.g., minute or trace amounts of a hazardous chemical (as determined under paragraph (d) of this section), and does not pose a physical hazard or health risk to employees.

Assistant Secretary means the Assistant Secretary of Labor for Occupational Safety and Health, U.S. Department of Labor, or designee.

Chemical means any element, chemical compound or mixture of elements and/or compounds.

Chemical manufacturer means an employer with a workplace where chemical(s) are produced for use or distribution.

Chemical name means the scientific designation of a chemical in accordance with the nomenclature system developed by the International Union of Pure and Applied Chemistry (IUPAC) or the Chemical Abstracts Service (CAS) rules of nomenclature, or a name which will clearly identify the chemical for the purpose of conducting a hazard evaluation.

Combustible liquid means any liquid having a flashpoint at or above $100\ ^{\circ}\mathrm{F}$

(37.8 °C), but below 200 °F (93.3 °C), except any mixture having components with flashpoints of 200 °F (93.3 °C), or higher, the total volume of which make up 99 percent or more of the total volume of the mixture.

Commercial account means an arrangement whereby a retail distributor sells hazardous chemicals to an employer, generally in large quantities over time and/or at costs that are below the regular retail price.

Common name means any designation or identification such as code name, code number, trade name, brand name or generic name used to identify a chemical other than by its chemical name.

Compressed gas means:

(i) A gas or mixture of gases having, in a container, an absolute pressure exceeding 40 psi at 70 °F (21.1 °C); or

(ii) A gas or mixture of gases having, in a container, an absolute pressure exceeding 104 psi at 130 °F (54.4 °C) regardless of the pressure at 70 °F (21.1 °C); or

(iii) A liquid having a vapor pressure exceeding 40 psi at 100 °F (37.8 °C) as determined by ASTM D-323-72.

Container means any bag, barrel, bottle, box, can, cylinder, drum, reaction vessel, storage tank, or the like that contains a hazardous chemical. For purposes of this section, pipes or piping systems, and engines, fuel tanks, or other operating systems in a vehicle, are not considered to be containers.

Designated representative means any individual or organization to whom an employee gives written authorization to exercise such employee's rights under this section. A recognized or certified collective bargaining agent shall be treated automatically as a designated representative without regard to written employee authorization.

Director means the Director, National Institute for Occupational Safety and Health, U.S. Department of Health and Human Services, or designee.

Distributor means a business, other than a chemical manufacturer or importer, which supplies hazardous chemicals to other distributors or to employers.

Employee means a worker who may be exposed to hazardous chemicals under normal operating conditions or in foreseeable emergencies. Workers such as

office workers or bank tellers who encounter hazardous chemicals only in non-routine, isolated instances are not covered.

Employer means a person engaged in a business where chemicals are either used, distributed, or are produced for use or distribution, including a contractor or subcontractor.

Explosive means a chemical that causes a sudden, almost instantaneous release of pressure, gas, and heat when subjected to sudden shock, pressure, or high temperature.

Exposure or exposed means that an employee is subjected in the course of employment to a chemical that is a physical or health hazard, and includes potential (e.g. accidental or possible) exposure. "Subjected" in terms of health hazards includes any route of entry (e.g. inhalation, ingestion, skin contact or absorption.)

Flammable means a chemical that falls into one of the following categories:

(i) Aerosol, flammable means an aerosol that, when tested by the method described in 16 CFR 1500.45, yields a flame projection exceeding 18 inches at full valve opening, or a flashback (a flame extending back to the valve) at any degree of valve opening;

(ii) *Gas, flammable* means: (A) A gas that, at ambient temperature and pressure, forms a flammable mixture with air at a concentration of thirteen (13) percent by volume or less; or

(B) A gas that, at ambient temperature and pressure, forms a range of flammable mixtures with air wider than twelve (12) percent by volume, regardless of the lower limit;

(iii) *Liquid, flammable* means any liquid having a flashpoint below 100 °F (37.8 °C), except any mixture having components with flashpoints of 100 °F (37.8 °C) or higher, the total of which make up 99 percent or more of the total volume of the mixture.

(iv) Solid, flammable means a solid, other than a blasting agent or explosive as defined in §1910.109(a), that is liable to cause fire through friction, absorption of moisture, spontaneous chemical change, or retained heat from manufacturing or processing, or which can be ignited readily and when ignited burns so vigorously and persistently as

to create a serious hazard. A chemical shall be considered to be a flammable solid if, when tested by the method described in 16 CFR 1500.44, it ignites and burns with a self-sustained flame at a rate greater than one-tenth of an inch per second along its major axis.

Flashpoint means the minimum temperature at which a liquid gives off a vapor in sufficient concentration to ignite when tested as follows:

(i) Tagliabue Closed Tester (See American National Standard Method of Test for Flash Point by Tag Closed Tester, Z11.24–1979 (ASTM D 56–79)) for liquids with a viscosity of less than 45 Saybolt Universal Seconds (SUS) at 100 $^{\circ}\mathrm{F}$ (37.8 $^{\circ}\mathrm{C}$), that do not contain suspended solids and do not have a tendency to form a surface film under test; or

(ii) Pensky-Martens Closed Tester (see American National Standard Method of Test for Flash Point by Pensky-Martens Closed Tester, Z11.7-1979 (ASTM D 93-79)) for liquids with a viscosity equal to or greater than 45 SUS at $100\ ^{\circ}\text{F}$ (37.8 $^{\circ}\text{C}$), or that contain suspended solids, or that have a tendency to form a surface film under test; or

(iii) Setaflash Closed Tester (see American National Standard Method of Test for Flash Point by Setaflash Closed Tester (ASTM D 3278–78)).

Organic peroxides, which undergo autoaccelerating thermal decomposition, are excluded from any of the flashpoint determination methods specified above.

Foreseeable emergency means any potential occurrence such as, but not limited to, equipment failure, rupture of containers, or failure of control equipment which could result in an uncontrolled release of a hazardous chemical into the workplace.

Hazardous chemical means any chemical which is a physical hazard or a health hazard.

Hazard warning means any words, pictures, symbols, or combination thereof appearing on a label or other appropriate form of warning which convey the specific physical and health hazard(s), including target organ effects, of the chemical(s) in the container(s). (See the definitions for "physical hazard" and "health hazard"

to determine the hazards which must be covered.)

Health hazard means a chemical for which there is statistically significant evidence based on at least one study conducted in accordance with established scientific principles that acute or chronic health effects may occur in exposed employees. The term "health hazard" includes chemicals which are carcinogens, toxic or highly toxic agents, reproductive toxins, irritants, corrosives, sensitizers, hepatotoxins, nephrotoxins, neurotoxins, which act on the hematopoietic system, and agents which damage the lungs, skin, eyes, or mucous membranes. Appendix A provides further definitions and explanations of the scope of health hazards covered by this section, and Appendix B describes the criteria to be used to determine whether or not a chemical is to be considered hazardous for purposes of this standard.

Identity means any chemical or common name which is indicated on the material safety data sheet (MSDS) for the chemical. The identity used shall permit cross-references to be made among the required list of hazardous chemicals, the label and the MSDS.

Immediate use means that the hazardous chemical will be under the control of and used only by the person who transfers it from a labeled container and only within the work shift in which it is transferred.

Importer means the first business with employees within the Customs Territory of the United States which receives hazardous chemicals produced in other countries for the purpose of supplying them to distributors or employers within the United States.

Label means any written, printed, or graphic material displayed on or affixed to containers of hazardous chemicals.

Material safety data sheet (MSDS) means written or printed material concerning a hazardous chemical which is prepared in accordance with paragraph (g) of this section.

Mixture means any combination of two or more chemicals if the combination is not, in whole or in part, the result of a chemical reaction.

Organic peroxide means an organic compound that contains the bivalent -O-O-structure and which may be considered to be a structural derivative of hydrogen peroxide where one or both of the hydrogen atoms has been replaced by an organic radical.

Oxidizer means a chemical other than a blasting agent or explosive as defined in §1910.109(a), that initiates or promotes combustion in other materials, thereby causing fire either of itself or through the release of oxygen or other gases.

Physical hazard means a chemical for which there is scientifically valid evidence that it is a combustible liquid, a compressed gas, explosive, flammable, an organic peroxide, an oxidizer, pyrophoric, unstable (reactive) or water-reactive.

Produce means to manufacture, process, formulate, blend, extract, generate, emit, or repackage.

Pyrophoric means a chemical that will ignite spontaneously in air at a temperature of 130 °F (54.4 °C) or below.

Responsible party means someone who can provide additional information on the hazardous chemical and appropriate emergency procedures, if necessary.

Specific chemical identity means the chemical name, Chemical Abstracts Service (CAS) Registry Number, or any other information that reveals the precise chemical designation of the substance.

Trade secret means any confidential formula, pattern, process, device, information or compilation of information that is used in an employer's business, and that gives the employer an opportunity to obtain an advantage over competitors who do not know or use it. Appendix D sets out the criteria to be used in evaluating trade secrets.

Unstable (reactive) means a chemical which in the pure state, or as produced or transported, will vigorously polymerize, decompose, condense, or will become self-reactive under conditions of shocks, pressure or temperature.

Use means to package, handle, react, emit, extract, generate as a byproduct, or transfer.

Water-reactive means a chemical that reacts with water to release a gas that

is either flammable or presents a health hazard.

Work area means a room or defined space in a workplace where hazardous chemicals are produced or used, and where employees are present.

Workplace means an establishment, job site, or project, at one geographical location containing one or more work areas.

- (d) Hazard determination. (1) Chemical manufacturers and importers shall evaluate chemicals produced in their workplaces or imported by them to determine if they are hazardous. Employers are not required to evaluate chemicals unless they choose not to rely on the evaluation performed by the chemical manufacturer or importer for the chemical to satisfy this requirement.
- (2) Chemical manufacturers, importers or employers evaluating chemicals shall identify and consider the available scientific evidence concerning such hazards. For health hazards, evidence which is statistically significant and which is based on at least one positive study conducted in accordance with established scientific principles is considered to be sufficient to establish a hazardous effect if the results of the study meet the definitions of health hazards in this section. Appendix A shall be consulted for the scope of health hazards covered, and Appendix B shall be consulted for the criteria to be followed with respect to the completeness of the evaluation, and the data to be reported.
- (3) The chemical manufacturer, importer or employer evaluating chemicals shall treat the following sources as establishing that the chemicals listed in them are hazardous:
- (i) 29 CFR part 1910, subpart Z, Toxic and Hazardous Substances, Occupational Safety and Health Administration (OSHA); or,
- (ii) Threshold Limit Values for Chemical Substances and Physical Agents in the Work Environment, American Conference of Governmental Industrial Hygienists (ACGIH) (latest edition). The chemical manufacturer, importer, or employer is still responsible for evaluating the hazards associated with the chemicals in these source lists in accordance with the requirements of this standard.

- (4) Chemical manufacturers, importers and employers evaluating chemicals shall treat the following sources as establishing that a chemical is a carcinogen or potential carcinogen for hazard communication purposes:
- (i) National Toxicology Program (NTP), Annual Report on Carcinogens (latest edition):
- (ii) International Agency for Research on Cancer (IARC) *Monographs* (latest editions); or
- (iii) 29 CFR part 1910, subpart Z, Toxic and Hazardous Substances, Occupational Safety and Health Administration.
- NOTE: The *Registry of Toxic Effects of Chemical Substances* published by the National Institute for Occupational Safety and Health indicates whether a chemical has been found by NTP or IARC to be a potential carcinogen.
- (5) The chemical manufacturer, importer or employer shall determine the hazards of mixtures of chemicals as follows:
- (i) If a mixture has been tested as a whole to determine its hazards, the results of such testing shall be used to determine whether the mixture is hazardous:
- (ii) If a mixture has not been tested as a whole to determine whether the mixture is a health hazard, the mixture shall be assumed to present the same health hazards as do the components which comprise one percent (by weight or volume) or greater of the mixture, except that the mixture shall be assumed to present a carcinogenic hazard if it contains a component in concentrations of 0.1 percent or greater which is considered to be a carcinogen under paragraph (d)(4) of this section;
- (iii) If a mixture has not been tested as a whole to determine whether the mixture is a physical hazard, the chemical manufacturer, importer, or employer may use whatever scientifically valid data is available to evaluate the physical hazard potential of the mixture; and,
- (iv) If the chemical manufacturer, importer, or employer has evidence to indicate that a component present in the mixture in concentrations of less than one percent (or in the case of carcinogens, less than 0.1 percent) could be released in concentrations which would exceed an established OSHA per-

- missible exposure limit or ACGIH Threshold Limit Value, or could present a health risk to employees in those concentrations, the mixture shall be assumed to present the same hazard.
- (6) Chemical manufacturers, importers, or employers evaluating chemicals shall describe in writing the procedures they use to determine the hazards of the chemical they evaluate. The written procedures are to be made available, upon request, to employees, their designated representatives, the Assistant Secretary and the Director. The written description may be incorporated into the written hazard communication program required under paragraph (e) of this section.
- (e) Written hazard communication program. (1) Employers shall develop, implement, and maintain at each workplace, a written hazard communication program which at least describes how the criteria specified in paragraphs (f), (g), and (h) of this section for labels and other forms of warning, material safety data sheets, and employee information and training will be met, and which also includes the following:
- (i) A list of the hazardous chemicals known to be present using an identity that is referenced on the appropriate material safety data sheet (the list may be compiled for the workplace as a whole or for individual work areas); and
- (ii) The methods the employer will use to inform employees of the hazards of non-routine tasks (for example, the cleaning of reactor vessels), and the hazards associated with chemicals contained in unlabeled pipes in their work areas.
- (2) Multi-employer workplaces. Employers who produce, use, or store hazardous chemicals at a workplace in such a way that the employees of other employer(s) may be exposed (for example, employees of a construction contractor working on-site) shall additionally ensure that the hazard communication programs developed and implemented under this paragraph (e) include the following:
- (i) The methods the employer will use to provide the other employer(s) on-site access to material safety data sheets for each hazardous chemical the

other employer(s)' employees may be exposed to while working;

(ii) The methods the employer will use to inform the other employer(s) of any precautionary measures that need to be taken to protect employees during the workplace's normal operating conditions and in foreseeable emergencies; and,

(iii) The methods the employer will use to inform the other employer(s) of the labeling system used in the work-

place.

(3) The employer may rely on an existing hazard communication program to comply with these requirements, provided that it meets the criteria es-

tablished in this paragraph (e).

(4) The employer shall make the written hazard communication program available, upon request, to employees, their designated representatives, the Assistant Secretary and the Director, in accordance with the requirements of 29 CFR 1910.20 (e).

(5) Where employees must travel between workplaces during a workshift, *i.e.*, their work is carried out at more than one geographical location, the written hazard communication program may be kept at the primary

workplace facility.

- (f) Labels and other forms of warning.
 (1) The chemical manufacturer, importer, or distributor shall ensure that each container of hazardous chemicals leaving the workplace is labeled, tagged or marked with the following information:
- (i) Identity of the hazardous chemical(s):
- (ii) Appropriate hazard warnings; and (iii) Name and address of the chem-

ical manufacturer, importer, or other

responsible party.

- (2)(i) For solid metal (such as a steel beam or a metal casting), solid wood, or plastic items that are not exempted as articles due to their downstream use, or shipments of whole grain, the required label may be transmitted to the customer at the time of the initial shipment, and need not be included with subsequent shipments to the same employer unless the information on the label changes;
- (ii) The label may be transmitted with the initial shipment itself, or with the material safety data sheet that is

to be provided prior to or at the time of the first shipment; and,

- (iii) This exception to requiring labels on every container of hazardous chemicals is only for the solid material itself, and does not apply to hazardous chemicals used in conjunction with, or known to be present with, the material and to which employees handling the items in transit may be exposed (for example, cutting fluids or pesticides in grains).
- (3) Chemical manufacturers, importers, or distributors shall ensure that each container of hazardous chemicals leaving the workplace is labeled, tagged, or marked in accordance with this section in a manner which does not conflict with the requirements of the Hazardous Materials Transportation Act (49 U.S.C. 1801 *et seq.*) and regulations issued under that Act by the Department of Transportation.
- (4) If the hazardous chemical is regulated by OSHA in a substance-specific health standard, the chemical manufacturer, importer, distributor or employer shall ensure that the labels or other forms of warning used are in accordance with the requirements of that standard.
- (5) Except as provided in paragraphs (f)(6) and (f)(7) of this section, the employer shall ensure that each container of hazardous chemicals in the workplace is labeled, tagged or marked with the following information:
- (i) Identity of the hazardous chemical(s) contained therein; and,
- (ii) Appropriate hazard warnings, or alternatively, words, pictures, symbols, or combination thereof, which provide at least general information regarding the hazards of the chemicals, and which, in conjunction with the other information immediately available to employees under the hazard communication program, will provide employees with the specific information regarding the physical and health hazards of the hazardous chemical.
- (6) The employer may use signs, placards, process sheets, batch tickets, operating procedures, or other such written materials in lieu of affixing labels to individual stationary process containers, as long as the alternative method identifies the containers to which it is applicable and conveys the

information required by paragraph (f)(5) of this section to be on a label. The written materials shall be readily accessible to the employees in their work area throughout each work shift.

- (7) The employer is not required to label portable containers into which hazardous chemicals are transferred from labeled containers, and which are intended only for the immediate use of the employee who performs the transfer. For purposes of this section, drugs which are dispensed by a pharmacy to a health care provider for direct administration to a patient are exempted from labeling.
- (8) The employer shall not remove or deface existing labels on incoming containers of hazardous chemicals, unless the container is immediately marked with the required information.
- (9) The employer shall ensure that labels or other forms of warning are legible, in English, and prominently displayed on the container, or readily available in the work area throughout each work shift. Employers having employees who speak other languages may add the information in their language to the material presented, as long as the information is presented in English as well.
- (10) The chemical manufacturer, importer, distributor or employer need not affix new labels to comply with this section if existing labels already convey the required information.
- (11) Chemical manufacturers, importers, distributors, or employers who become newly aware of any significant information regarding the hazards of a chemical shall revise the labels for the chemical within three months of becoming aware of the new information. Labels on containers of hazardous chemicals shipped after that time shall contain the new information. If the chemical is not currently produced or imported, the chemical manufacturer, importers, distributor, or employer shall add the information to the label before the chemical is shipped or introduced into the workplace again.
- (g) Material safety data sheets. (1) Chemical manufacturers and importers shall obtain or develop a material safety data sheet for each hazardous chemical they produce or import. Employers shall have a material safety data sheet

- in the workplace for each hazardous chemical which they use.
- (2) Each material safety data sheet shall be in English (although the employer may maintain copies in other languages as well), and shall contain at least the following information:
- (i) The identity used on the label, and, except as provided for in paragraph (i) of this section on trade secrets:
- (A) If the hazardous chemical is a single substance, its chemical and common name(s);
- (B) If the hazardous chemical is a mixture which has been tested as a whole to determine its hazards, the chemical and common name(s) of the ingredients which contribute to these known hazards, and the common name(s) of the mixture itself; or,
- (C) If the hazardous chemical is a mixture which has not been tested as a whole:
- (1) The chemical and common name(s) of all ingredients which have been determined to be health hazards, and which comprise 1% or greater of the composition, except that chemicals identified as carcinogens under paragraph (d) of this section shall be listed if the concentrations are 0.1% or greater: and.
- (2) The chemical and common name(s) of all ingredients which have been determined to be health hazards, and which comprise less than 1% (0.1% for carcinogens) of the mixture, if there is evidence that the ingredient(s) could be released from the mixture in concentrations which would exceed an established OSHA permissible exposure limit or ACGIH Threshold Limit Value, or could present a health risk to employees; and,
- (3) The chemical and common name(s) of all ingredients which have been determined to present a physical hazard when present in the mixture;
- (ii) Physical and chemical characteristics of the hazardous chemical (such as vapor pressure, flash point);
- (iii) The physical hazards of the hazardous chemical, including the potential for fire, explosion, and reactivity;
- (iv) The health hazards of the hazardous chemical, including signs and

symptoms of exposure, and any medical conditions which are generally recognized as being aggravated by exposure to the chemical;

- (v) The primary route(s) of entry;
- (vi) The OSHA permissible exposure limit, ACGIH Threshold Limit Value, and any other exposure limit used or recommended by the chemical manufacturer, importer, or employer preparing the material safety data sheet, where available;
- (vii) Whether the hazardous chemical is listed in the National Toxicology Program (NTP) Annual Report on Carcinogens (latest edition) or has been found to be a potential carcinogen in the International Agency for Research on Cancer (IARC) Monographs (latest editions), or by OSHA;
- (viii) Any generally applicable precautions for safe handling and use which are known to the chemical manufacturer, importer or employer preparing the material safety data sheet, including appropriate hygienic practices, protective measures during repair and maintenance of contaminated equipment, and procedures for clean-up of spills and leaks;
- (ix) Any generally applicable control measures which are known to the chemical manufacturer, importer or employer preparing the material safety data sheet, such as appropriate engineering controls, work practices, or personal protective equipment;
- (x) Emergency and first aid procedures:
- (xi) The date of preparation of the material safety data sheet or the last change to it; and,
- (xii) The name, address and telephone number of the chemical manufacturer, importer, employer or other responsible party preparing or distributing the material safety data sheet, who can provide additional information on the hazardous chemical and appropriate emergency procedures, if necessary.
- (3) If no relevant information is found for any given category on the material safety data sheet, the chemical manufacturer, importer or employer preparing the material safety data sheet shall mark it to indicate that no applicable information was found.

- (4) Where complex mixtures have similar hazards and contents (i.e. the chemical ingredients are essentially the same, but the specific composition varies from mixture to mixture), the chemical manufacturer, importer or employer may prepare one material safety data sheet to apply to all of these similar mixtures.
- (5) The chemical manufacturer, importer or employer preparing the material safety data sheet shall ensure that the information recorded accurately reflects the scientific evidence used in making the hazard determination. If the chemical manufacturer, importer or employer preparing the material safety data sheet becomes newly aware of any significant information regarding the hazards of a chemical, or ways to protect against the hazards, this new information shall be added to the material safety data sheet within three months. If the chemical is not currently being produced or imported the chemical manufacturer or importer shall add the information to the material safety data sheet before the chemical is introduced into the workplace again.
- (6)(i) Chemical manufacturers or importers shall ensure that distributors and employers are provided an appropriate material safety data sheet with their initial shipment, and with the first shipment after a material safety data sheet is updated;
- (ii) The chemical manufacturer or importer shall either provide material safety data sheets with the shipped containers or send them to the distributor or employer prior to or at the time of the shipment;
- (iii) If the material safety data sheet is not provided with a shipment that has been labeled as a hazardous chemical, the distributor or employer shall obtain one from the chemical manufacturer or importer as soon as possible; and.
- (iv) The chemical manufacturer or importer shall also provide distributors or employers with a material safety data sheet upon request.
- (7)(i) Distributors shall ensure that material safety data sheets, and updated information, are provided to other distributors and employers with their initial shipment and with the

first shipment after a material safety data sheet is updated;

- (ii) The distributor shall either provide material safety data sheets with the shipped containers, or send them to the other distributor or employer prior to or at the time of the shipment;
- (iii) Retail distributors selling hazardous chemicals to employers having a commercial account shall provide a material safety data sheet to such employers upon request, and shall post a sign or otherwise inform them that a material safety data sheet is available;
- (iv) Wholesale distributors selling hazardous chemicals to employers over-the-counter may also provide material safety data sheets upon the request of the employer at the time of the over-the-counter purchase, and shall post a sign or otherwise inform such employers that a material safety data sheet is available;
- (v) If an employer without a commercial account purchases a hazardous chemical from a retail distributor not required to have material safety data sheets on file (i.e., the retail distributor does not have commercial accounts and does not use the materials), the retail distributor shall provide the employer, upon request, with the name, address, and telephone number of the chemical manufacturer, importer, or distributor from which a material safety data sheet can be obtained:
- (vi) Wholesale distributors shall also provide material safety data sheets to employers or other distributors upon request; and.
- (vii) Chemical manufacturers, importers, and distributors need not provide material safety data sheets to retail distributors that have informed them that the retail distributor does not sell the product to commercial accounts or open the sealed container to use it in their own workplaces.
- (8) The employer shall maintain in the workplace copies of the required material safety data sheets for each hazardous chemical, and shall ensure that they are readily accessible during each work shift to employees when they are in their work area(s). (Electronic access, microfiche, and other alternatives to maintaining paper copies of the material safety data sheets are

permitted as long as no barriers to immediate employee access in each workplace are created by such options.)

- (9) Where employees must travel between workplaces during a workshift, *i.e.*, their work is carried out at more than one geographical location, the material safety data sheets may be kept at the primary workplace facility. In this situation, the employer shall ensure that employees can immediately obtain the required information in an emergency.
- (10) Material safety data sheets may be kept in any form, including operating procedures, and may be designed to cover groups of hazardous chemicals in a work area where it may be more appropriate to address the hazards of a process rather than individual hazardous chemicals. However, the employer shall ensure that in all cases the required information is provided for each hazardous chemical, and is readily accessible during each work shift to employees when they are in their work area(s).
- (11) Material safety data sheets shall also be made readily available, upon request, to designated representatives and to the Assistant Secretary, in accordance with the requirements of 29 CFR 1910.20(e). The Director shall also be given access to material safety data sheets in the same manner.
- (h) Employee information and training. (1) Employers shall provide employees with effective information and training on hazardous chemicals in their work area at the time of their initial assignment, and whenever a new physical or health hazard the employees have not previously been trained about is introduced into their work area. Information and training may be designed to cover categories of hazards (e.g., flammability, carcinogenicity) or specific chemicals. Chemical-specific information must always be available through labels and material safety data sheets.
- (2) *Information*. Employees shall be informed of:
- (i) The requirements of this section;
- (ii) Any operations in their work area where hazardous chemicals are present; and.
- (iii) The location and availability of the written hazard communication program, including the required list(s) of

hazardous chemicals, and material safety data sheets required by this section.

- (3) *Training.* Employee training shall include at least:
- (i) Methods and observations that may be used to detect the presence or release of a hazardous chemical in the work area (such as monitoring conducted by the employer, continuous monitoring devices, visual appearance or odor of hazardous chemicals when being released, etc.);
- (ii) The physical and health hazards of the chemicals in the work area;
- (iii) The measures employees can take to protect themselves from these hazards, including specific procedures the employer has implemented to protect employees from exposure to hazardous chemicals, such as appropriate work practices, emergency procedures, and personal protective equipment to be used; and,
- (iv) The details of the hazard communication program developed by the employer, including an explanation of the labeling system and the material safety data sheet, and how employees can obtain and use the appropriate hazard information.
- (i) Trade secrets. (1) The chemical manufacturer, importer, or employer may withhold the specific chemical identity, including the chemical name and other specific identification of a hazardous chemical, from the material safety data sheet, provided that:
- (i) The claim that the information withheld is a trade secret can be supported:
- (ii) Information contained in the material safety data sheet concerning the properties and effects of the hazardous chemical is disclosed;
- (iii) The material safety data sheet indicates that the specific chemical identity is being withheld as a trade secret; and,
- (iv) The specific chemical identity is made available to health professionals, employees, and designated representatives in accordance with the applicable provisions of this paragraph.
- (2) Where a treating physician or nurse determines that a medical emergency exists and the specific chemical identity of a hazardous chemical is necessary for emergency or first-aid

- treatment, the chemical manufacturer, importer, or employer shall immediately disclose the specific chemical identity of a trade secret chemical to that treating physician or nurse, regardless of the existence of a written statement of need or a confidentiality agreement. The chemical manufacturer, importer, or employer may require a written statement of need and confidentiality agreement, in accordance with the provisions of paragraphs (i) (3) and (4) of this section, as soon as circumstances permit.
- (3) In non-emergency situations, a chemical manufacturer, importer, or employer shall, upon request, disclose a specific chemical identity, otherwise permitted to be withheld under paragraph (i)(1) of this section, to a health professional (i.e. physician, industrial hygienist, toxicologist, epidemiologist, or occupational health nurse) providing medical or other occupational health services to exposed employee(s), and to employees or designated representatives, if:
 - (i) The request is in writing;
- (ii) The request describes with reasonable detail one or more of the following occupational health needs for the information:
- (A) To assess the hazards of the chemicals to which employees will be exposed;
- (B) To conduct or assess sampling of the workplace atmosphere to determine employee exposure levels;
- (C) To conduct pre-assignment or periodic medical surveillance of exposed employees;
- (D) To provide medical treatment to exposed employees;
- (E) To select or assess appropriate personal protective equipment for exposed employees;
- (F) To design or assess engineering controls or other protective measures for exposed employees; and,
- (G) To conduct studies to determine the health effects of exposure.
- (iii) The request explains in detail why the disclosure of the specific chemical identity is essential and that, in lieu thereof, the disclosure of the following information to the health professional, employee, or designated representative, would not satisfy the

purposes described in paragraph (i)(3)(ii) of this section:

- (A) The properties and effects of the chemical:
- (B) Measures for controlling workers' exposure to the chemical;
- (C) Methods of monitoring and analyzing worker exposure to the chemical; and,
- (D) Methods of diagnosing and treating harmful exposures to the chemical;
- (iv) The request includes a description of the procedures to be used to maintain the confidentiality of the disclosed information; and,
- (v) The health professional, and the employer or contractor of the services of the health professional (i.e. downstream employer, labor organization, or individual employee), employee, or designated representative, agree in a written confidentiality agreement that the health professional, employee, or designated representative, will not use the trade secret information for any purpose other than the health need(s) asserted and agree not to release the information under any circumstances other than to OSHA, as provided in paragraph (i)(6) of this section, except as authorized by the terms of the agreement or by the chemical manufacturer, importer, or employer.
- (4) The confidentiality agreement authorized by paragraph (i)(3)(iv) of this section:
- (i) May restrict the use of the information to the health purposes indicated in the written statement of need;
- (ii) May provide for appropriate legal remedies in the event of a breach of the agreement, including stipulation of a reasonable pre-estimate of likely damages; and,
- (iii) May not include requirements for the posting of a penalty bond.
- (5) Nothing in this standard is meant to preclude the parties from pursuing non-contractual remedies to the extent permitted by law.
- (6) If the health professional, employee, or designated representative receiving the trade secret information decides that there is a need to disclose it to OSHA, the chemical manufacturer, importer, or employer who provided the information shall be informed by the health professional, employee, or designated representative

prior to, or at the same time as, such disclosure.

- (7) If the chemical manufacturer, importer, or employer denies a written request for disclosure of a specific chemical identity, the denial must:
- (i) Be provided to the health professional, employee, or designated representative, within thirty days of the request;
 - (ii) Be in writing;
- (iii) Include evidence to support the claim that the specific chemical identity is a trade secret;
- (iv) State the specific reasons why the request is being denied; and,
- (v) Explain in detail how alternative information may satisfy the specific medical or occupational health need without revealing the specific chemical identity.
- (8) The health professional, employee, or designated representative whose request for information is denied under paragraph (i)(3) of this section may refer the request and the written denial of the request to OSHA for consideration.
- (9) When a health professional, employee, or designated representative refers the denial to OSHA under paragraph (i)(8) of this section, OSHA shall consider the evidence to determine if:
- (i) The chemical manufacturer, importer, or employer has supported the claim that the specific chemical identity is a trade secret;
- (ii) The health professional, employee, or designated representative has supported the claim that there is a medical or occupational health need for the information; and,
- (iii) The health professional, employee or designated representative has demonstrated adequate means to protect the confidentiality.
- (10)(i) If OSHA determines that the specific chemical identity requested under paragraph (i)(3) of this section is not a bona fide trade secret, or that it is a trade secret, but the requesting health professional, employee, or designated representative has a legitimate medical or occupational health need for the information, has executed a written confidentiality agreement, and has shown adequate means to protect the confidentiality of the information, the chemical manufacturer, importer,

or employer will be subject to citation by OSHA.

(ii) If a chemical manufacturer, importer, or employer demonstrates to OSHA that the execution of a confidentiality agreement would not provide sufficient protection against the potential harm from the unauthorized disclosure of a trade secret specific chemical identity, the Assistant Secretary may issue such orders or impose such additional limitations or conditions upon the disclosure of the requested chemical information as may be appropriate to assure that the occupational health services are provided without an undue risk of harm to the chemical manufacturer, importer, or employer.

(11) If a citation for a failure to release specific chemical identity information is contested by the chemical manufacturer, importer, or employer, the matter will be adjudicated before the Occupational Safety and Health Review Commission in accordance with the Act's enforcement scheme and the applicable Commission rules of procedure. In accordance with the Commission rules, when a chemical manufacturer, importer, or employer continues to withhold the information during the contest, the Administrative Law Judge may review the citation and supporting documentation in camera or issue appropriate orders to protect the confidentiality of such matters.

(12) Notwithstanding the existence of a trade secret claim, a chemical manufacturer, importer, or employer shall, upon request, disclose to the Assistant Secretary any information which this section requires the chemical manufacturer, importer, or employer to make available. Where there is a trade secret claim, such claim shall be made no later than at the time the information is provided to the Assistant Secretary so that suitable determinations of trade secret status can be made and the necessary protections can be implemented.

(13) Nothing in this paragraph shall be construed as requiring the disclosure under any circumstances of process or percentage of mixture information which is a trade secret.

(j) Effective dates. Chemical manufacturers, importers, distributors, and employers shall be in compliance with all

provisions of this section by March 11, 1994.

Note: The effective date of the clarification that the exemption of wood and wood products from the Hazard Communication standard in paragraph (b)(6)(iv) only applies to wood and wood products including lumber which will not be processed, where the manufacturer or importer can establish that the only hazard they pose to employees is the potential for flammability or combustibility, and that the exemption does not apply to wood or wood products which have been treated with a hazardous chemical covered by this standard, and wood which may be subsequently sawed or cut generating dust has been stayed from March 11, 1994 to August 11, 1994.

APPENDIX A TO § 1910.1200—HEALTH HAZARD DEFINITIONS (MANDATORY)

Although safety hazards related to the physical characteristics of a chemical can be objectively defined in terms of testing requirements (e.g. flammability), health hazard definitions are less precise and more subjective. Health hazards may cause measurable changes in the body—such as decreased pulmonary function. These changes are generally indicated by the occurrence of signs and symptoms in the exposed employeessuch as shortness of breath, a non-measurable, subjective feeling. Employees exposed to such hazards must be apprised of both the change in body function and the signs and symptoms that may occur to signal that change.

The determination of occupational health hazards is complicated by the fact that many of the effects or signs and symptoms occur commonly in non-occupationally exposed populations, so that effects of exposure are difficult to separate from normally occurring illnesses. Occasionally, a substance causes an effect that is rarely seen in the population at large, such as angiosarcomas caused by vinyl chloride exposure, thus making it easier to ascertain that the occupational exposure was the primary causative factor. More often, however, the effects are common, such as lung cancer. The situation is further complicated by the fact that most chemicals have not been adequately tested to determine their health hazard potential, and data do not exist to substantiate these

There have been many attempts to categorize effects and to define them in various ways. Generally, the terms "acute" and "chronic" are used to delineate between effects on the basis of severity or duration. "Acute" effects usually occur rapidly as a result of short-term exposures, and are of short duration. "Chronic" effects generally

occur as a result of long-term exposure, and are of long duration.

The acute effects referred to most frequently are those defined by the American National Standards Institute (ANSI) standard for Precautionary Labeling of Hazardous Industrial Chemicals (Z129.1-1988)—irritation, corrosivity, sensitization and lethal dose. Although these are important health effects, they do not adequately cover the considerable range of acute effects which may occur as a result of occupational exposure, such as, for example, narcosis.

Similarly, the term chronic effect is often used to cover only carcinogenicity, teratogenicity, and mutagenicity. These effects are obviously a concern in the workplace, but again, do not adequately cover the area of chronic effects, excluding, for example, blood dyscrasias (such as anemia), chronic bronchitis and liver atrophy.

The goal of defining precisely, in measurable terms, every possible health effect that may occur in the workplace as a result of chemical exposures cannot realistically be accomplished. This does not negate the need for employees to be informed of such effects and protected from them. Appendix B, which is also mandatory, outlines the principles and procedures of hazard assessment.

For purposes of this section, any chemicals which meet any of the following definitions, as determined by the criteria set forth in Appendix B are health hazards. However, this is not intended to be an exclusive categorization scheme. If there are available scientific data that involve other animal species or test methods, they must also be evaluated to determine the applicability of the HCS.7

- 1. *Carcinogen:* A chemical is considered to be a carcinogen if:
- (a) It has been evaluated by the International Agency for Research on Cancer (IARC), and found to be a carcinogen or potential carcinogen; or
- (b) It is listed as a carcinogen or potential carcinogen in the Annual Report on Carcinogens published by the National Toxicology Program (NTP) (latest edition); or,
- $(\mbox{c\bar{)}}$ It is regulated by OSHA as a carcinogen.
- 2. Corrosive: A chemical that causes visible destruction of, or irreversible alterations in, living tissue by chemical action at the site of contact. For example, a chemical is considered to be corrosive if, when tested on the intact skin of albino rabbits by the method described by the U.S. Department of Transportation in appendix A to 49 CFR part 173, it destroys or changes irreversibly the structure of the tissue at the site of contact following an exposure period of four hours. This term shall not refer to action on inanimate surfaces.
- 3. *Highly toxic:* A chemical falling within any of the following categories:

- (a) A chemical that has a median lethal dose (LD_{50}) of 50 milligrams or less per kilogram of body weight when administered orally to albino rats weighing between 200 and 300 grams each.
- (b) A chemical that has a median lethal dose (LD_{50}) of 200 milligrams or less per kilogram of body weight when administered by continuous contact for 24 hours (or less if death occurs within 24 hours) with the bare skin of albino rabbits weighing between two and three kilograms each.
- (c) A chemical that has a median lethal concentration (LC_{50}) in air of 200 parts per million by volume or less of gas or vapor, or 2 milligrams per liter or less of mist, fume, or dust, when administered by continuous inhalation for one hour (or less if death occurs within one hour) to albino rats weighing between 200 and 300 grams each.
- 4. Irritant: A chemical, which is not corrosive, but which causes a reversible inflammatory effect on living tissue by chemical action at the site of contact. A chemical is a skin irritant if, when tested on the intact skin of albino rabbits by the methods of 16 CFR 1500.41 for four hours exposure or by other appropriate techniques, it results in an empirical score of five or more. A chemical is an eye irritant if so determined under the procedure listed in 16 CFR 1500.42 or other appropriate techniques.
- 5. Sensitizer: A chemical that causes a substantial proportion of exposed people or animals to develop an allergic reaction in normal tissue after repeated exposure to the chemical.
- 6. *Toxic.* A chemical falling within any of the following categories:
- (a) A chemical that has a median lethal dose (LD_{50}) of more than 50 milligrams per kilogram but not more than 500 milligrams per kilogram of body weight when administered orally to albino rats weighing between 200 and 300 grams each.
- (b) A chemical that has a median lethal dose (LD_{50}) of more than 200 milligrams per kilogram but not more than 1,000 milligrams per kilogram of body weight when administered by continuous contact for 24 hours (or less if death occurs within 24 hours) with the bare skin of albino rabbits weighing between two and three kilograms each.
- (c) A chemical that has a median lethal concentration (LC₅₀) in air of more than 200 parts per million but not more than 2,000 parts per million by volume of gas or vapor, or more than two milligrams per liter but not more than 20 milligrams per liter of mist, fume, or dust, when administered by continuous inhalation for one hour (or less if death occurs within one hour) to albino rats weighing between 200 and 300 grams each.
- 7. Target organ effects.

The following is a target organ categorization of effects which may occur, including

examples of signs and symptoms and chemicals which have been found to cause such effects. These examples are presented to illustrate the range and diversity of effects and hazards found in the workplace, and the broad scope employers must consider in this area, but are not intended to be all-inclusive.

- a. Hepatotoxins: Chemicals which produce liver damage3
 - Signs & Symptoms: Jaundice; liver enlargement
- Chemicals: Carbon tetrachloride; nitrosamines
- b. Nephrotoxins: Chemicals which produce kidney damage
- Signs & Symptoms: Edema; proteinuria Chemicals: Halogenated hydrocarbons; ura
- Chemicals: Halogenated hydrocarbons; uranium
- c. Neurotoxins: Chemicals which produce their primary toxic effects on the nervous system
- Signs & Symptoms: Narcosis; behavioral changes; decrease in motor functions Chemicals: Mercury; carbon disulfide
- d. Agents which act on the blood or hematopoietic system: Decrease hemoglobin function; deprive the body tissues of oxygen
 - Signs & Symptoms: Cyanosis; loss of consciousness
 - Chemicals: Carbon monoxide; cyanides
- e. Agents which damage the lung: Chemicals which irritate or damage pulmonary tissue
 - Signs & Symptoms: Cough; tightness in chest; shortness of breath Chemicals: Silica: asbestos
- f. Reproductive toxins: Chemicals which affect the reproductive capabilities including chromosomal damage (mutations) and effects on fetuses (teratogenesis)
- Signs & Symptoms: Birth defects; sterility Chemicals: Lead; DBCP
- g. Cutaneous hazards: Chemicals which affect the dermal layer of the body
- Signs & Symptoms: Defatting of the skin; rashes; irritation
- Chemicals: Ketones; chlorinated compounds
- h. Eye hazards: Chemicals which affect the eye or visual capacity
 - Signs & Symptoms: Conjunctivitis; corneal damage
 - Chemicals: Organic solvents; acids

APPENDIX B TO §1910.1200—HAZARD DETERMINATION (MANDATORY)

The quality of a hazard communication program is largely dependent upon the adequacy and accuracy of the hazard determination. The hazard determination requirement of this standard is performance-oriented. Chemical manufacturers, importers, and employers evaluating chemicals are not required to follow any specific methods for de-

termining hazards, but they must be able to demonstrate that they have adequately ascertained the hazards of the chemicals produced or imported in accordance with the criteria set forth in this Appendix.

Hazard evaluation is a process which relies heavily on the professional judgment of the evaluator, particularly in the area of chronic hazards. The performance-orientation of the hazard determination does not diminish the duty of the chemical manufacturer, importer or employer to conduct a thorough evaluation, examining all relevant data and producing a scientifically defensible evaluation. For purposes of this standard, the following criteria shall be used in making hazard determinations that meet the requirements of this standard.

- 1. Carcinogenicity: As described in paragraph (d)(4) of this section and Appendix A of this section, a determination by the National Toxicology Program, the International Agency for Research on Cancer, or OSHA that a chemical is a carcinogen or potential carcinogen will be considered conclusive evidence for purposes of this section. In addition, however, all available scientific data on carcinogenicity must be evaluated in accordance with the provisions of this Appendix and the requirements of the rule.
- 2. Human data: Where available, epidemiological studies and case reports of adverse health effects shall be considered in the evaluation.
- 3. Animal data: Human evidence of health effects in exposed populations is generally not available for the majority of chemicals produced or used in the workplace. Therefore, the available results of toxicological testing in animal populations shall be used to predict the health effects that may be experienced by exposed workers. In particular, the definitions of certain acute hazards refer to specific animal testing results (see Appendix A).
- 4. Adequacy and reporting of data. The results of any studies which are designed and conducted according to established scientific principles, and which report statistically significant conclusions regarding the health effects of a chemical, shall be a sufficient basis for a hazard determination and reported on any material safety data sheet. In vitro studies alone generally do not form the basis for a definitive finding of hazard under the HCS since they have a positive or negative result rather than a statistically significant finding.

The chemical manufacturer, importer, or employer may also report the results of other scientifically valid studies which tend to refute the findings of hazard. APPENDIX C TO §1910.1200 [RESERVED]

APPENDIX D TO §1910.1200—DEFINITION OF "TRADE SECRET" (MANDATORY)

The following is a reprint of the *Restatement of Torts* section 757, comment b (1939):

b. Definition of trade secret. A trade secret. may consist of any formula, pattern, device or compilation of information which is used in one's business, and which gives him an opportunity to obtain an advantage over competitors who do not know or use it. It may be a formula for a chemical compound, a process of manufacturing, treating or preserving materials, a pattern for a machine or other device, or a list of customers. It differs from other secret information in a business (see s759 of the Restatement of Torts which is not included in this Appendix) in that it is not simply information as to single or ephemeral events in the conduct of the business, as, for example, the amount or other terms of a secret bid for a contract or the salary of certain employees, or the security investments made or contemplated, or the date fixed for the announcement of a new policy or for bringing out a new model or the like. A trade secret is a process or device for continuous use in the operations of the business. Generally it relates to the production of goods, as, for example, a machine or formula for the production of an article. It may, however, relate to the sale of goods or to other operations in the business, such as a code for determining discounts, rebates or other concessions in a price list or catalogue, or a list of specialized customers, or a method of bookkeeping or other office management.

Secrecy. The subject matter of a trade secret must be secret. Matters of public knowledge or of general knowledge in an industry cannot be appropriated by one as his secret. Matters which are completely disclosed by the goods which one markets cannot be his secret. Substantially, a trade secret is known only in the particular business in which it is used. It is not requisite that only the proprietor of the business know it. He may, without losing his protection, communicate it to employees involved in its use. He may likewise communicate it to others pledged to secrecy. Others may also know of it independently, as, for example, when they have discovered the process or formula by independent invention and are keeping it secret. Nevertheless, a substantial element of secrecy must exist, so that, except by the use of improper means, there would be difficulty in acquiring the information. An exact definition of a trade secret is not possible. Some factors to be considered in determining whether given information is one's trade secret are: (1) The extent to which the information is known outside of his business: (2) the extent to which it is known by employees and others involved in his business;

(3) the extent of measures taken by him to guard the secrecy of the information; (4) the value of the information to him and his competitors; (5) the amount of effort or money expended by him in developing the information; (6) the ease or difficulty with which the information could be properly acquired or duplicated by others.

Novelty and prior art. A trade secret may be a device or process which is patentable; but it need not be that. It may be a device or process which is clearly anticipated in the prior art or one which is merely a mechanical improvement that a good mechanic can make. Novelty and invention are not requisite for a trade secret as they are for patentability. These requirements are essential to patentability because a patent protects against unlicensed use of the patented device or process even by one who discovers it properly through independent research. The patent monopoly is a reward to the inventor. But such is not the case with a trade secret. Its protection is not based on a policy of rewarding or otherwise encouraging the development of secret processes or devices. The protection is merely against breach of faith and reprehensible means of learning another's secret. For this limited protection it is not appropriate to require also the kind of novelty and invention which is a requisite of patentability. The nature of the secret is, however, an important factor in determining the kind of relief that is appropriate against one who is subject to liability under the rule stated in this Section. Thus, if the secret consists of a device or process which is a novel invention, one who acquires the secret wrongfully is ordinarily enjoined from further use of it and is required to account for the profits derived from his past use. If, on the other hand, the secret consists of mechanical improvements that a good mechanic can make without resort to the secret, the wrongdoer's liability may be limited to damages, and an injunction against future use of the improvements made with the aid of the secret may be inappropriate.

APPENDIX E TO \$1910.1200—(ADVISORY)—GUIDELINES FOR EMPLOYER COMPLIANCE

The Hazard Communication Standard (HCS) is based on a simple concept—that employees have both a need and a right to know the hazards and identities of the chemicals they are exposed to when working. They also need to know what protective measures are available to prevent adverse effects from occurring. The HCS is designed to provide employees with the information they need.

Knowledge acquired under the HCS will help employers provide safer workplaces for their employees. When employers have information about the chemicals being used, they

can take steps to reduce exposures, substitute less hazardous materials, and establish proper work practices. These efforts will help prevent the occurrence of work-related illnesses and injuries caused by chemicals.

The HCS addresses the issues of evaluating and communicating hazards to workers. Evaluation of chemical hazards involves a number of technical concepts, and is a process that requires the professional judgment of experienced experts. That's why the HCS is designed so that employers who simply use chemicals, rather than produce or import them, are not required to evaluate the hazards of those chemicals. Hazard determination is the responsibility of the producers and importers of the materials. Producers and importers of chemicals are then required to provide the hazard information to employers that purchase their products.

Employers that don't produce or import chemicals need only focus on those parts of the rule that deal with establishing a work-place program and communicating information to their workers. This appendix is a general guide for such employers to help them determine what's required under the rule. It does not supplant or substitute for the regulatory provisions, but rather provides a simplified outline of the steps an average employer would follow to meet those requirements.

1. Becoming Familiar With The Rule.

OSHA has provided a simple summary of the HCS in a pamphlet entitled "Chemical Hazard Communication," OSHA Publication Number 3084. Some employers prefer to begin to become familiar with the rule's requirements by reading this pamphlet. A copy may be obtained from your local OSHA Area Office, or by contacting the OSHA Publications Office at (202) 523–9667.

The standard is long, and some parts of it are technical, but the basic concepts are simple. In fact, the requirements reflect what many employers have been doing for years. You may find that you are already largely in compliance with many of the provisions, and will simply have to modify your existing programs somewhat. If you are operating in an OSHA-approved State Plan State, you must comply with the State's requirements, which may be different than those of the Federal rule. Many of the State Plan States had hazard communication or "right-to-know" laws prior to promulgation of the Federal rule. Employers in State Plan States should contact their State OSHA offices for more information regarding applicable requirements.

The HCS requires information to be prepared and transmitted regarding all hazardous chemicals. The HCS covers both physical hazards (such as flammability), and health hazards (such as irritation, lung damage, and cancer). Most chemicals used in the

workplace have some hazard potential, and thus will be covered by the rule.

One difference between this rule and many others adopted by OSHA is that this one is performance-oriented. That means that you have the flexibility to adapt the rule to the needs of your workplace, rather than having to follow specific, rigid requirements. It also means that you have to exercise more judgment to implement an appropriate and effective program.

The standard's design is simple. Chemical manufacturers and importers must evaluate the hazards of the chemicals they produce or import. Using that information, they must then prepare labels for containers, and more detailed technical bulletins called material safety data sheets (MSDS).

Chemical manufacturers, importers, and distributors of hazardous chemicals are all required to provide the appropriate labels and material safety data sheets to the employers to which they ship the chemicals. The information is to be provided automatically. Every container of hazardous chemicals you receive must be labeled, tagged, or marked with the required information. Your suppliers must also send you a properly completed material safety data sheet (MSDS) at the time of the first shipment of the chemical, and with the next shipment after the MSDS is updated with new and significant information about the hazards.

You can rely on the information received from your suppliers. You have no independent duty to analyze the chemical or evaluate the hazards of it.

Employers that "use" hazardous chemicals must have a program to ensure the information is provided to exposed employees. "Use" means to package, handle, react, or transfer. This is an intentionally broad scope, and includes any situation where a chemical is present in such a way that employees may be exposed under normal conditions of use or in a foreseeable emergency.

The requirements of the rule that deal specifically with the hazard communication program are found in this section in paragraphs (e), written hazard communication program; (f), labels and other forms of warning; (g), material safety data sheets; and (h), employee information and training. The requirements of these paragraphs should be the focus of your attention. Concentrate on becoming familiar with them, using paragraphs (b), scope and application, and (c), definitions, as references when needed to help explain the provisions.

There are two types of work operations where the coverage of the rule is limited. These are laboratories and operations where chemicals are only handled in sealed containers (e.g., a warehouse). The limited provisions for these workplaces can be found in paragraph (b) of this section, scope and application. Basically, employers having these

types of work operations need only keep labels on containers as they are received; maintain material safety data sheets that are received, and give employees access to them; and provide information and training for employees. Employers do not have to have written hazard communication programs and lists of chemicals for these types of operations.

The limited coverage of laboratories and sealed container operations addresses the obligation of an employer to the workers in the operations involved, and does not affect the employer's duties as a distributor of chemicals. For example, a distributor may have warehouse operations where employees would be protected under the limited sealed container provisions. In this situation, requirements for obtaining and maintaining MSDSs are limited to providing access to those received with containers while the substance is in the workplace, and requesting MSDSs when employees request access for those not received with the containers. However, as a distributor of hazardous chemicals, that employer will still have responsibilities for providing MSDSs to downstream customers at the time of the first shipment and when the MSDS is updated. Therefore, although they may not be required for the employees in the work operation, the distributor may, nevertheless, have to have MSDSs to satisfy other requirements of the rule

2. Identify Responsible Staff

Hazard communication is going to be a continuing program in your facility. Compliance with the HCS is not a "one shot deal." In order to have a successful program, it will be necessary to assign responsibility for both the initial and ongoing activities that have to be undertaken to comply with the rule. In some cases, these activities may already be part of current job assignments. For example, site supervisors are frequently responsible for on-the-job training sessions. Early identification of the responsible employees, and involvement of them in the development of your plan of action, will result in a more effective program design. Evaluation of the effectiveness of your program will also be enhanced by involvement of affected employ-

For any safety and health program, success depends on commitment at every level of the organization. This is particularly true for hazard communication, where success requires a change in behavior. This will only occur if employers understand the program, and are committed to its success, and if employees are motivated by the people presenting the information to them.

3. Identify Hazardous Chemicals in the Workplace.

The standard requires a list of hazardous chemicals in the workplace as part of the written hazard communication program. The list will eventually serve as an inventory of everything for which an MSDS must be maintained. At this point, however, preparing the list will help you complete the rest of the program since it will give you some idea of the scope of the program required for compliance in your facility.

The best way to prepare a comprehensive list is to survey the workplace. Purchasing records may also help, and certainly employers should establish procedures to ensure that in the future purchasing procedures result in MSDSs being received before a material is used in the workplace.

The broadest possible perspective should be taken when doing the survey. Sometimes people think of "chemicals" as being only liquids in containers. The HCS covers chemicals in all physical forms—liquids, solids, gases, vapors, fumes, and mists—whether they are "contained" or not. The hazardous nature of the chemical and the potential for exposure are the factors which determine whether a chemical is covered. If it's not hazardous, it's not covered. If there is no potential for exposure (e.g., the chemical is inextricably bound and cannot be released), the rule does not cover the chemical.

Look around. Identify chemicals in containers, including pipes, but also think about chemicals generated in the work operations. For example, welding fumes, dusts, and exhaust fumes are all sources of chemical exposures. Read labels provided by suppliers for hazard information. Make a list of all chemicals in the workplace that are potentially hazardous. For your own information and planning, you may also want to note on the list the location(s) of the products within the workplace, and an indication of the hazards as found on the label. This will help you as you prepare the rest of your program.

Paragraph (b) of this section, scope and application, includes exemptions for various chemicals or workplace situations. After compiling the complete list of chemicals, you should review paragraph (b) of this section to determine if any of the items can be eliminated from the list because they are exempted materials. For example, food, drugs, and cosmetics brought into the workplace for employee consumption are exempt. So rubbing alcohol in the first aid kit would not be covered.

Once you have compiled as complete a list as possible of the potentially hazardous chemicals in the workplace, the next step is to determine if you have received material safety data sheets for all of them. Check your files against the inventory you have just compiled. If any are missing, contact

your supplier and request one. It is a good idea to document these requests, either by copy of a letter or a note regarding telephone conversations. If you have MSDSs for chemicals that are not on your list, figure out why. Maybe you don't use the chemical anymore. Or maybe you missed it in your survey. Some suppliers do provide MSDSs for products that are not hazardous. These do not have to be maintained by you.

You should not allow employees to use any chemicals for which you have not received an MSDS. The MSDS provides information you need to ensure proper protective measures are implemented prior to exposure.

4. Preparing and Implementing a Hazard Communication Program

All workplaces where employees are exposed to hazardous chemicals must have a written plan which describes how the standard will be implemented in that facility. Preparation of a plan is not just a paper exercise-all of the elements must be implemented in the workplace in order to be in compliance with the rule. See paragraph (e) of this section for the specific requirements regarding written hazard communication programs. The only work operations which do not have to comply with the written plan requirements are laboratories and work operations where employees only handle chemicals in sealed containers. See paragraph (b) of this section, scope and application, for the specific requirements for these two types of workplaces.

The plan does not have to be lengthy or complicated. It is intended to be a blueprint for implementation of your program—an assurance that all aspects of the requirements have been addressed.

Many trade associations and other professional groups have provided sample programs and other assistance materials to affected employers. These have been very helpful to many employers since they tend to be tailored to the particular industry involved. You may wish to investigate whether your industry trade groups have developed such materials.

Although such general guidance may be helpful, you must remember that the written program has to reflect what you are doing in your workplace. Therefore, if you use a generic program it must be adapted to address the facility it covers. For example, the written plan must list the chemicals present at the site, indicate who is to be responsible for the various aspects of the program in your facility, and indicate where written materials will be made available to employees.

If OSHA inspects your workplace for compliance with the HCS, the OSHA compliance officer will ask to see your written plan at the outset of the inspection. In general, the following items will be considered in evaluating your program.

The written program must describe how the requirements for labels and other forms of warning, material safety data sheets, and employee information and training, are going to be met in your facility. The following discussion provides the type of information compliance officers will be looking for to decide whether these elements of the hazard communication program have been properly addressed:

A. Labels and Other Forms of Warning

In-plant containers of hazardous chemicals must be labeled, tagged, or marked with the identity of the material and appropriate hazard warnings. Chemical manufacturers, importers, and distributors are required to ensure that every container of hazardous chemicals they ship is appropriately labeled with such information and with the name and address of the producer or other responsible party. Employers purchasing chemicals can rely on the labels provided by their suppliers. If the material is subsequently transferred by the employer from a labeled container to another container, the employer will have to label that container unless it is subject to the portable container exemption. See paragraph (f) of this section for specific labeling requirements.

The primary information to be obtained from an OSHA-required label is an identity for the material, and appropriate hazard warnings. The identity is any term which appears on the label, the MSDS, and the list of chemicals, and thus links these three sources of information. The identity used by the supplier may be a common or trade name ("Black Magic Formula"), or a chemical name (1,1,1,-trichloroethane). The hazard warning is a brief statement of the hazardous effects of the chemical ("flammable," 'causes lung damage''). Labels frequently contain other information, such as precautionary measures ("do not use near open flame"), but this information is provided voluntarily and is not required by the rule. Labels must be legible, and prominently displayed. There are no specific requirements for size or color, or any specified text.

With these requirements in mind, the compliance officer will be looking for the following types of information to ensure that labeling will be properly implemented in your facility:

- 1. Designation of person(s) responsible for ensuring labeling of in-plant containers;
- 2. Designation of person(s) responsible for ensuring labeling of any shipped containers;
- ensuring labeling of any shipped containers; 3. Description of labeling system(s) used;
- 4. Description of written alternatives to labeling of in-plant containers (if used); and,
- 5. Procedures to review and update label information when necessary.

Employers that are purchasing and using hazardous chemicals—rather than producing

or distributing them—will primarily be concerned with ensuring that every purchased container is labeled. If materials are transferred into other containers, the employer must ensure that these are labeled as well, unless they fall under the portable container exemption (paragraph (f)(7) of this section). In terms of labeling systems, you can simply choose to use the labels provided by your suppliers on the containers. These will generally be verbal text labels, and do not usually include numerical rating systems or symbols that require special training. The most important thing to remember is that this is a continuing duty-all in-plant containers of hazardous chemicals must always be labeled. Therefore, it is important to designate someone to be responsible for ensuring that the labels are maintained as required on the containers in your facility, and that newly purchased materials are checked for labels prior to use.

B. Material Safety Data Sheets

Chemical manufacturers and importers are required to obtain or develop a material safety data sheet for each hazardous chemical they produce or import. Distributors are responsible for ensuring that their customers are provided a copy of these MSDSs. Employers must have an MSDS for each hazardous chemical which they use. Employers may rely on the information received from their suppliers. The specific requirements for material safety data sheets are in paragraph (g) of this section.

There is no specified format for the MSDS under the rule, although there are specific information requirements. OSHA has developed a non-mandatory format, OSHA Form 174, which may be used by chemical manufacturers and importers to comply with the rule. The MSDS must be in English. You are entitled to receive from your supplier a data sheet which includes all of the information required under the rule. If you do not receive one automatically, you should request one. If you receive one that is obviously inadequate, with, for example, blank spaces that are not completed, you should request an appropriately completed one. If your request for a data sheet or for a corrected data sheet does not produce the information needed, you should contact your local OSHA Area Office for assistance in obtaining the MSDS.

The role of MSDSs under the rule is to provide detailed information on each hazardous chemical, including its potential hazardous effects, its physical and chemical characteristics, and recommendations for appropriate protective measures. This information should be useful to you as the employer responsible for designing protective programs, as well as to the workers. If you are not familiar with material safety data sheets and with chemical terminology, you may need to

learn to use them yourself. A glossary of MSDS terms may be helpful in this regard. Generally speaking, most employers using hazardous chemicals will primarily be concerned with MSDS information regarding hazardous effects and recommended protective measures. Focus on the sections of the MSDS that are applicable to your situation.

MSDSs must be readily accessible to employees when they are in their work areas during their workshifts. This may be accomplished in many different ways. You must decide what is appropriate for your particular workplace. Some employers keep the MSDSs in a binder in a central location (e.g., in the pick-up truck on a construction site). Others, particularly in workplaces with large numbers of chemicals, computerize the information and provide access through terminals. As long as employees can get the information when they need it, any approach may be used. The employees must have access to the MSDSs themselves—simply having a system where the information can be read to them over the phone is only permitted under the mobile worksite provision, paragraph (g)(9) of this section, when employees must travel between workplaces during the shift. In this situation, they have access to the MSDSs prior to leaving the primary worksite, and when they return, so the telephone system is simply an emergency arrangement.

In order to ensure that you have a current MSDS for each chemical in the plant as required, and that employee access is provided, the compliance officers will be looking for the following types of information in your written program:

- 1. Designation of person(s) responsible for obtaining and maintaining the MSDSs;
- 2. How such sheets are to be maintained in the workplace (e.g., in notebooks in the work area(s) or in a computer with terminal access), and how employees can obtain access to them when they are in their work area during the work shift;
- 3. Procedures to follow when the MSDS is not received at the time of the first shipment:
- 4. For producers, procedures to update the MSDS when new and significant health information is found; and,
- 5. Description of alternatives to actual data sheets in the workplace, if used.

For employers using hazardous chemicals, the most important aspect of the written program in terms of MSDSs is to ensure that someone is responsible for obtaining and maintaining the MSDSs for every hazardous chemical in the workplace. The list of hazardous chemicals required to be maintained as part of the written program will serve as an inventory. As new chemicals are purchased, the list should be updated. Many companies have found it convenient to include on their purchase orders the name and

address of the person designated in their company to receive MSDSs.

C. Employee Information and Training

Each employee who may be "exposed" to hazardous chemicals when working must be provided information and trained prior to initial assignment to work with a hazardous chemical, and whenever the hazard changes. "Exposure" or "exposed" under the rule means that "an employee is subjected to a hazardous chemical in the course of employment through any route of entry (inhalation, ingestion, skin contact or absorption, etc.) and includes potential (e.g., accidental or possible) exposure." See paragraph (h) of this section for specific requirements. Information and training may be done either by individual chemical, or by categories of hazards (such as flammability or carcinogenicity). If there are only a few chemicals in the workplace, then you may want to discuss each one individually. Where there are large numbers of chemicals, or the chemicals change frequently, you will probably want to train generally based on the hazard categories (e.g., flammable liquids, corrosive materials, carcinogens). Employees will have access to the substance-specific information on the labels and MSDSs.

Information and training is a critical part of the hazard communication program. Information regarding hazards and protective measures are provided to workers through written labels and material safety data sheets. However, through effective information and training, workers will learn to read and understand such information, determine how it can be obtained and used in their own workplaces, and understand the risks of exposure to the chemicals in their workplaces as well as the ways to protect themselves. A properly conducted training program will ensure comprehension and understanding. It is not sufficient to either just read material to the workers, or simply hand them material to read. You want to create a climate where workers feel free to ask questions. This will help you to ensure that the information is understood. You must always remember that the underlying purpose of the HCS is to reduce the incidence of chemical source illnesses and injuries. This will be accomplished by modifying behavior through the provision of hazard information and information about protective measures. If your program works, you and your workers will better understand the chemical hazards within the workplace. The procedures you establish regarding, for example, purchasing, storage, and handling of these chemicals will improve, and thereby reduce the risks posed to employees exposed to the chemical hazards involved. Furthermore, your workers' comprehension will also be increased, and proper

work practices will be followed in your workplace.

If you are going to do the training your-self, you will have to understand the material and be prepared to motivate the workers to learn. This is not always an easy task, but the benefits are worth the effort. More information regarding appropriate training can be found in OSHA Publication No. 2254 which contains voluntary training guidelines prepared by OSHA's Training Institute. A copy of this document is available from OSHA's Publications Office at (202) 219–4667.

In reviewing your written program with regard to information and training, the following items need to be considered:

- 1. Designation of person(s) responsible for conducting training;
- 2. Format of the program to be used (audiovisuals, classroom instruction, etc.);
- 3. Elements of the training program (should be consistent with the elements in paragraph (h) of this section); and,
- 4. Procedure to train new employees at the time of their initial assignment to work with a hazardous chemical, and to train employees when a new hazard is introduced into the workplace.

The written program should provide enough details about the employer's plans in this area to assess whether or not a good faith effort is being made to train employees. OSHA does not expect that every worker will be able to recite all of the information about each chemical in the workplace. In general, the most important aspects of training under the HCS are to ensure that employees are aware that they are exposed to hazardous chemicals, that they know how to read and use labels and material safety data sheets, and that, as a consequence of learning this information, they are following the appropriate protective measures established by the employer. OSHA compliance officers will be talking to employees to determine if they have received training, if they know they are exposed to hazardous chemicals, and if they know where to obtain substancespecific information on labels and MSDSs.

The rule does not require employers to maintain records of employee training, but many employers choose to do so. This may help you monitor your own program to ensure that all employees are appropriately trained. If you already have a training program, you may simply have to supplement it with whatever additional information is required under the HCS. For example, construction employers that are already in compliance with the construction training standard (29 CFR 1926.21) will have little extra training to do.

An employer can provide employees information and training through whatever means are found appropriate and protective. Although there would always have to be

some training on-site (such as informing employees of the location and availability of the written program and MSDSs), employee training may be satisfied in part by general training about the requirements of the HCS and about chemical hazards on the job which is provided by, for example, trade associations, unions, colleges, and professional schools. In addition, previous training, education and experience of a worker may relieve the employer of some of the burdens of informing and training that worker. Regardless of the method relied upon, however, the employer is always ultimately responsible for ensuring that employees are adequately trained. If the compliance officer finds that the training is deficient, the employer will be cited for the deficiency regardless of who actually provided the training on behalf of the employer.

D. Other Requirements

In addition to these specific items, compliance officers will also be asking the following questions in assessing the adequacy of the program:

Does a list of the hazardous chemicals exist in each work area or at a central location?

Are methods the employer will use to inform employees of the hazards of non-routine tasks outlined?

Are employees informed of the hazards associated with chemicals contained in unlabeled pipes in their work areas?

On multi-employer worksites, has the employer provided other employers with information about labeling systems and precautionary measures where the other employers have employees exposed to the initial employer's chemicals?

Is the written program made available to employees and their designated representatives?

If your program adequately addresses the means of communicating information to employees in your workplace, and provides answers to the basic questions outlined above, it will be found to be in compliance with the rule.

5. Checklist for Compliance

The following checklist will help to ensure you are in compliance with the rule:

Obtained a copy of the rule. _____

Read and understood the requirements.

Assigned responsibility for tasks
Prepared an inventory of chemicals.
Ensured containers are labeled.
Obtained MSDS for each chemical
Prepared written program
Made MSDSs available to workers
Conducted training of workers
Established procedures to maintain current
program

Established procedures to evaluate effectiveness.

6. Further Assistance

If you have a question regarding compliance with the HCS, you should contact your local OSHA Area Office for assistance. In addition, each OSHA Regional Office has a Hazard Communication Coordinator who can answer your questions. Free consultation services are also available to assist employers, and information regarding these services can be obtained through the Area and Regional offices as well.

The telephone number for the OSHA office closest to you should be listed in your local telephone directory. If you are not able to obtain this information, you may contact OSHA's Office of Information and Consumer Affairs at (202) 219-8151 for further assistance in identifying the appropriate contacts.

[59 FR 6170, Feb. 9, 1994, as amended at 59 FR 17479, Apr. 13, 1994; 59 FR 65948, Dec. 22, 1994; 61 FR 9245, Mar. 7, 1996]

§1910.1201 Retention of DOT markings, placards and labels.

- (a) Any employer who receives a package of hazardous material which is required to be marked, labeled or placarded in accordance with the U. S. Department of Transportation's Hazardous Materials Regulations (49 CFR Parts 171 through 180) shall retain those markings, labels and placards on the package until the packaging is sufficiently cleaned of residue and purged of vapors to remove any potential hazards.
- (b) Any employer who receives a freight container, rail freight car, motor vehicle, or transport vehicle that is required to be marked or placarded in accordance with the Hazardous Materials Regulations shall retain those markings and placards on the freight container, rail freight car, motor vehicle or transport vehicle until the hazardous materials which require the marking or placarding are sufficiently removed to prevent any potential hazards.
- (c) Markings, placards and labels shall be maintained in a manner that ensures that they are readily visible.
- (d) For non-bulk packages which will not be reshipped, the provisions of this section are met if a label or other acceptable marking is affixed in accordance with the Hazard Communication Standard (29 CFR 1910.1200).

(e) For the purposes of this section, the term "hazardous material" and any other terms not defined in this section have the same definition as in the Hazardous Materials Regulations (49 CFR Parts 171 through 180).

[59 FR 36700, July 19, 1994]

§1910.1450 Occupational exposure to hazardous chemicals in laboratories.

- (a) Scope and application. (1) This section shall apply to all employers engaged in the laboratory use of hazardous chemicals as defined below.
- (2) Where this section applies, it shall supersede, for laboratories, the requirements of all other OSHA health standards in 29 CFR part 1910, subpart Z, except as follows:
- (i) For any OSHA health standard, only the requirement to limit employee exposure to the specific permissible exposure limit shall apply for laboratories, unless that particular standard states otherwise or unless the conditions of paragraph (a)(2)(iii) of this section apply.
- (ii) Prohibition of eye and skin contact where specified by any OSHA health standard shall be observed.
- (iii) Where the action level (or in the absence of an action level, the permissible exposure limit) is routinely exceeded for an OSHA regulated substance with exposure monitoring and medical surveillance requirements, paragraphs (d) and (g)(1)(ii) of this section shall apply.
 - (3) This section shall not apply to:
- (i) Uses of hazardous chemicals which do not meet the definition of laboratory use, and in such cases, the employer shall comply with the relevant standard in 29 CFR part 1910, subpart Z, even if such use occurs in a laboratory.
- (ii) Laboratory uses of hazardous chemicals which provide no potential for employee exposure. Examples of such conditions might include:
- (A) Procedures using chemically-impregnated test media such as Dip-and-Read tests where a reagent strip is dipped into the specimen to be tested and the results are interpreted by comparing the color reaction to a color chart supplied by the manufacturer of the test strip; and

(B) Commercially prepared kits such as those used in performing pregnancy tests in which all of the reagents needed to conduct the test are contained in the kit.

(b) Definitions—

Action level means a concentration designated in 29 CFR part 1910 for a specific substance, calculated as an eight (8)-hour time-weighted average, which initiates certain required activities such as exposure monitoring and medical surveillance.

Assistant Secretary means the Assistant Secretary of Labor for Occupational Safety and Health, U.S. Department of Labor, or designee.

Carcinogen (see select carcinogen).

Chemical Hygiene Officer means an employee who is designated by the employer, and who is qualified by training or experience, to provide technical guidance in the development and implementation of the provisions of the Chemical Hygiene Plan. This definition is not intended to place limitations on the position description or job classification that the designated indvidual shall hold within the employer's organizational structure.

Chemical Hygiene Plan means a written program developed and implemented by the employer which sets forth procedures, equipment, personal protective equipment and work practices that (i) are capable of protecting employees from the health hazards presented by hazardous chemicals used in that particular workplace and (ii) meets the requirements of paragraph (e) of this section.

Combustible liquid means any liquid having a flashpoint at or above 100 °F (37.8 °C), but below 200 °F (93.3 °C), except any mixture having components with flashpoints of 200 °F (93.3 °C), or higher, the total volume of which make up 99 percent or more of the total volume of the mixture.

Compressed gas means:

- (i) A gas or mixture of gases having, in a container, an absolute pressure exceeding 40 psi at 70 $^{\circ}$ F (21.1 $^{\circ}$ C); or
- (ii) A gas or mixture of gases having, in a container, an absolute pressure exceeding 104 psi at 130 °F (54.4 °C) regardless of the pressure at 70 °F (21.1 °C); or

(iii) A liquid having a vapor pressure exceeding 40 psi at 100 $^{\circ}$ F (37.8 $^{\circ}$ C) as determined by ASTM D-323-72.

Designated area means an area which may be used for work with "select carcinogens," reproductive toxins or substances which have a high degree of acute toxicity. A designated area may be the entire laboratory, an area of a laboratory or a device such as a laboratory hood.

Emergency means any occurrence such as, but not limited to, equipment failure, rupture of containers or failure of control equipment which results in an uncontrolled release of a hazardous chemical into the workplace.

Employee means an individual employed in a laboratory workplace who may be exposed to hazardous chemicals in the course of his or her assignments.

Explosive means a chemical that causes a sudden, almost instantaneous release of pressure, gas, and heat when subjected to sudden shock, pressure, or high temperature.

Flammable means a chemical that falls into one of the following categories:

- (i) Aerosol, flammable means an aerosol that, when tested by the method described in 16 CFR 1500.45, yields a flame protection exceeding 18 inches at full valve opening, or a flashback (a flame extending back to the valve) at any degree of valve opening;
 - (ii) Gas, flammable means:
- (A) A gas that, at ambient temperature and pressure, forms a flammable mixture with air at a concentration of 13 percent by volume or less; or
- (B) A gas that, at ambient temperature and pressure, forms a range of flammable mixtures with air wider than 12 percent by volume, regardless of the lower limit.
- (iii) *Liquid, flammable* means any liquid having a flashpoint below 100 °F (37.8 °C), except any mixture having components with flashpoints of 100 °F (37.8 °C) or higher, the total of which make up 99 percent or more of the total volume of the mixture.
- (iv) Solid, flammable means a solid, other than a blasting agent or explosive as defined in §1910.109(a), that is liable to cause fire through friction, absorption of moisture, spontaneous chemical change, or retained heat from

manufacturing or processing, or which can be ignited readily and when ignited burns so vigorously and persistently as to create a serious hazard. A chemical shall be considered to be a flammable solid if, when tested by the method described in 16 CFR 1500.44, it ignites and burns with a self-sustained flame at a rate greater than one-tenth of an inch per second along its major axis.

Flashpoint means the minimum temperature at which a liquid gives off a vapor in sufficient concentration to ignite when tested as follows:

- (i) Tagliabue Closed Tester (See American National Standard Method of Test for Flash Point by Tag Closed Tester, Z11.24–1979 (ASTM D 56–79))-for liquids with a viscosity of less than 45 Saybolt Universal Seconds (SUS) at 100 °F (37.8 °C), that do not contain suspended solids and do not have a tendency to form a surface film under test; or
- (ii) Pensky-Martens Closed Tester (see American National Standard Method of Test for Flash Point by Pensky-Martens Closed Tester, Z11.7-1979 (ASTM D 93-79))-for liquids with a viscosity equal to or greater than 45 SUS at 100 °F (37.8 °C), or that contain suspended solids, or that have a tendency to form a surface film under test; or
- (iii) Setaflash Closed Tester (see American National Standard Method of Test for Flash Point by Setaflash Closed Tester (ASTM D 3278–78)).

Organic peroxides, which undergo autoaccelerating thermal decomposition, are excluded from any of the flashpoint determination methods specified above.

Hazardous chemical means a chemical for which there is statistically significant evidence based on at least one study conducted in accordance with established scientific principles that acute or chronic health effects may occur in exposed employees. The term health hazard includes chemicals which are carcinogens, toxic or highly toxic agents, reproductive toxins, irritants, corrosives, sensitizers, hepatotoxins, nephrotoxins, neurotoxins, which act on the hematopoietic systems, and agents which damage the lungs, skin, eyes, or mucous membranes.

Appendices A and B of the Hazard Communication Standard (29 CFR 1910.1200) provide further guidance in defining the scope of health hazards and determining whether or not a chemical is to be considered hazardous for purposes of this standard.

Laboratory means a facility where the "laboratory use of hazardous chemicals" occurs. It is a workplace where relatively small quantities of hazardous chemicals are used on a non-production basis.

Laboratory scale means work with substances in which the containers used for reactions, transfers, and other handling of substances are designed to be easily and safely manipulated by one person. "Laboratory scale" excludes those workplaces whose function is to produce commercial quantities of materials.

Laboratory-type hood means a device located in a laboratory, enclosure on five sides with a moveable sash or fixed partial enclosed on the remaining side; constructed and maintained to draw air from the laboratory and to prevent or minimize the escape of air contaminants into the laboratory; and allows chemical manipulations to be conducted in the enclosure without insertion of any portion of the employee's body other than hands and arms.

Walk-in hoods with adjustable sashes meet the above definition provided that the sashes are adjusted during use so that the airflow and the exhaust of air contaminants are not compromised and employees do not work inside the enclosure during the release of airborne hazardous chemicals.

Laboratory use of hazardous chemicals means handling or use of such chemicals in which all of the following conditions are met:

- (i) Chemical manipulations are carried out on a "laboratory scale;"
- (ii) Multiple chemical procedures or chemicals are used;
- (iii) The procedures involved are not part of a production process, nor in any way simulate a production process; and
- (iv) "Protective laboratory practices and equipment" are available and in common use to minimize the potential for employee exposure to hazardous chemicals.

Medical consultation means a consultation which takes place between an employee and a licensed physician for the purpose of determining what medical examinations or procedures, if any, are appropriate in cases where a significant exposure to a hazardous chemical may have taken place.

Organic peroxide means an organic compound that contains the bivalent -0-0-structure and which may be considered to be a structural derivative of hydrogen peroxide where one or both of the hydrogen atoms has been replaced by an organic radical.

Oxidizer means a chemical other than a blasting agent or explosive as defined in §1910.109(a), that initiates or promotes combustion in other materials, thereby causing fire either of itself or through the release of oxygen or other gases.

Physical hazard means a chemical for which there is scientifically valid evidence that it is a combustible liquid, a compressed gas, explosive, flammable, an organic peroxide, an oxidizer, pyrophoric, unstable (reactive) or water-reactive.

Protective laboratory practices and equipment means those laboratory procedures, practices and equipment accepted by laboratory health and safety experts as effective, or that the employer can show to be effective, in minimizing the potential for employee exposure to hazardous chemicals.

Reproductive toxins means chemicals which affect the reproductive capabilities including chromosomal damage (mutations) and effects on fetuses (teratogenesis)

Select carcinogen means any substance which meets one of the following criteria:

- (i) It is regulated by OSHA as a carcinogen; or
- (ii) It is listed under the category, "known to be carcinogens," in the Annual Report on Carcinogens published by the National Toxicology Program (NTP) (latest edition); or
- (iii) It is listed under Group 1 ("carcinogenic to humans") by the International Agency for Research on Cancer Monographs (IARC) (latest editions); or
- (iv) It is listed in either Group 2A or 2B by IARC or under the category,

"reasonably anticipated to be carcinogens" by NTP, and causes statistically significant tumor incidence in experimental animals in accordance with any of the following criteria:

(A) After inhalation exposure of 6-7 hours per day, 5 days per week, for a significant portion of a lifetime to dosages of less than 10 mg/m³;

(B) After repeated skin application of less than 300 (mg/kg of body weight) per week; or

(C) After oral dosages of less than 50 mg/kg of body weight per day.

Unstable (reactive) means a chemical which is the pure state, or as produced or transported, will vigorously polymerize, decompose, condense, or will become self-reactive under conditions of shocks, pressure or temperature.

Water-reactive means a chemical that reacts with water to release a gas that is either flammable or presents a health hazard.

- (c) Permissible exposure limits. For laboratory uses of OSHA regulated substances, the employer shall assure that laboratory employees' exposures to such substances do not exceed the permissible exposure limits specified in 29 CFR part 1910, subpart Z.
- (d) Employee exposure determination—
 (1) Initial monitoring. The employer shall measure the employee's exposure to any substance regulated by a standard which requires monitoring if there is reason to believe that exposure levels for that substance routinely exceed the action level (or in the absence of an action level, the PEL).
- (2) Periodic monitoring. If the initial monitoring prescribed by paragraph (d)(1) of this section discloses employee exposure over the action level (or in the absence of an action level, the PEL), the employer shall immediately comply with the exposure monitoring provisions of the relevant standard.
- (3) *Termination of monitoring.* Monitoring may be terminated in accordance with the relevant standard.
- (4) Employee notification of monitoring results. The employer shall, within 15 working days after the receipt of any monitoring results, notify the employee of these results in writing either individually or by posting results in an appropriate location that is accessible to employees.

- (e) Chemical hygiene plan—General. (Appendix A of this section is non-mandatory but provides guidance to assist employers in the development of the Chemical Hygiene Plan.)
- (1) Where hazardous chemicals as defined by this standard are used in the workplace, the employer shall develop and carry out the provisions of a written Chemical Hygiene Plan which is:
- (i) Capable of protecting employees from health hazards associated with hazardous chemicals in that laboratory and
- (ii) Capable of keeping exposures below the limits specified in paragraph (c) of this section.
- (2) The Chemical Hygiene Plan shall be readily available to employees, employee representatives and, upon request, to the Assistant Secretary.
- (3) The Chemical Hygiene Plan shall include each of the following elements and shall indicate specific measures that the employer will take to ensure laboratory employee protection:
- (i) Standard operating procedures relevant to safety and health considerations to be followed when laboratory work involves the use of hazardous chemicals:
- (ii) Criteria that the employer will use to determine and implement control measures to reduce employee exposure to hazardous chemicals including engineering controls, the use of personal protective equipment and hygiene practices; particular attention shall be given to the selection of control measures for chemicals that are known to be extremely hazardous;
- (iii) A requirement that fume hoods and other protective equipment are functioning properly and specific measures that shall be taken to ensure proper and adequate performance of such equipment;
- (iv) Provisions for employee information and training as prescribed in paragraph (f) of this section;
- (v) The circumstances under which a particular laboratory operation, procedure or activity shall require prior approval from the employer or the employer's designee before implementation;

(vi) Provisions for medical consultation and medical examinations in accordance with paragraph (g) of this section:

(vii) Designation of personnel responsible for implementation of the Chemical Hygiene Plan including the assignment of a Chemical Hygiene Officer and, if appropriate, establishment of a Chemical Hygiene Committee; and

- (viii) Provisions for additional employee protection for work with particularly hazardous substances. These include "select carcinogens," reproductive toxins and substances which have a high degree of acute toxicity. Specific consideration shall be given to the following provisions which shall be included where appropriate:
- (A) Establishment of a designated area;
- (B) Use of containment devices such as fume hoods or glove boxes;
- (C) Procedures for safe removal of contaminated waste; and
- (D) Decontamination procedures.
- (4) The employer shall review and evaluate the effectiveness of the Chemical Hygiene Plan at least annually and update it as necessary.
- (f) Employee information and training. (1) The employer shall provide employees with information and training to ensure that they are apprised of the hazards of chemicals present in their work area.
- (2) Such information shall be provided at the time of an employee's initial assignment to a work area where hazardous chemicals are present and prior to assignments involving new exposure situations. The frequency of refresher information and training shall be determined by the employer.
- (3) *Information.* Employees shall be informed of:
- (i) The contents of this standard and its appendices which shall be made available to employees;
- (ii) The location and availability of the employer's Chemical Hygiene Plan;
- (iii) The permissible exposure limits for OSHA regulated substances or recommended exposure limits for other hazardous chemicals where there is no applicable OSHA standard;
- (iv) Signs and symptoms associated with exposures to hazardous chemicals used in the laboratory; and

- (v) The location and availability of known reference material on the hazards, safe handling, storage and disposal of hazardous chemicals found in the laboratory including, but not limited to, Material Safety Data Sheets received from the chemical supplier.
- (4) *Training.* (i) Employee training shall include:
- (A) Methods and observations that may be used to detect the presence or release of a hazardous chemical (such as monitoring conducted by the employer, continuous monitoring devices, visual appearance or odor of hazardous chemicals when being released, etc.);
- (B) The physical and health hazards of chemicals in the work area; and
- (C) The measures employees can take to protect themselves from these hazards, including specific procedures the employer has implemented to protect employees from exposure to hazardous chemicals, such as appropriate work practices, emergency procedures, and personal protective equipment to be used.
- (ii) The employee shall be trained on the applicable details of the employer's written Chemical Hygiene Plan.
- (g) Medical consultation and medical examinations. (1) The employer shall provide all employees who work with hazardous chemicals an opportunity to receive medical attention, including any follow-up examinations which the examining physician determines to be necessary, under the following circumstances:
- (i) Whenever an employee develops signs or symptoms associated with a hazardous chemical to which the employee may have been exposed in the laboratory, the employee shall be provided an opportunity to receive an appropriate medical examination.
- (ii) Where exposure monitoring reveals an exposure level routinely above the action level (or in the absence of an action level, the PEL) for an OSHA regulated substance for which there are exposure monitoring and medical surveillance requirements, medical surveillance shall be established for the affected employee as prescribed by the particular standard.
- (iii) Whenever an event takes place in the work area such as a spill, leak, explosion or other occurrence resulting

in the likelihood of a hazardous exposure, the affected employee shall be provided an opportunity for a medical consultation. Such consultation shall be for the purpose of determining the need for a medical examination.

- (2) All medical examinations and consultations shall be performed by or under the direct supervision of a licensed physician and shall be provided without cost to the employee, without loss of pay and at a reasonable time and place.
- (3) *Information provided to the physician.* The employer shall provide the following information to the physician:
- (i) The identity of the hazardous chemical(s) to which the employee may have been exposed:
- (ii) A description of the conditions under which the exposure occurred including quantitative exposure data, if available; and
- (iii) A description of the signs and symptoms of exposure that the employee is experiencing, if any.
- (4) Physician's written opinion. (i) For examination or consultation required under this standard, the employer shall obtain a written opinion from the examining physician which shall include the following:
- (A) Any recommendation for further medical follow-up;
- (B) The results of the medical examination and any associated tests;
- (C) Any medical condition which may be revealed in the course of the examination which may place the employee at increased risk as a result of exposure to a hazardous chemical found in the workplace; and
- (D) A statement that the employee has been informed by the physician of the results of the consultation or medical examination and any medical condition that may require further examination or treatment.
- (ii) The written opinion shall not reveal specific findings of diagnoses unrelated to occupational exposure.
- (h) *Hazard identification*. (1) With respect to labels and material safety data sheets:
- (i) Employers shall ensure that labels on incoming containers of hazardous chemicals are not removed or defaced.
- (ii) Employers shall maintain any material safety data sheets that are re-

ceived with incoming shipments of hazardous chemicals, and ensure that they are readily accessible to laboratory employees.

- (2) The following provisions shall apply to chemical substances developed in the laboratory:
- (i) If the composition of the chemical substance which is produced exclusively for the laboratory's use is known, the employer shall determine if it is a hazardous chemical as defined in paragraph (b) of this section. If the chemical is determined to be hazardous, the employer shall provide appropriate training as required under paragraph (f) of this section.
- (ii) If the chemical produced is a byproduct whose composition is not known, the employer shall assume that the substance is hazardous and shall implement paragraph (e) of this section
- (iii) If the chemical substance is produced for another user outside of the laboratory, the employer shall comply with the Hazard Communication Standard (29 CFR 1910.1200) including the requirements for preparation of material safety data sheets and labeling.
- (i) Use of respirators. Where the use of respirators is necessary to maintain exposure below permissible exposure limits, the employer shall provide, at no cost to the employee, the proper respiratory equipment. Respirators shall be selected and used in accordance with the requirements of 29 CFR 1910.134.
- (j) Recordkeeping. (1) The employer shall establish and maintain for each employee an accurate record of any measurements taken to monitor employee exposures and any medical consultation and examinations including tests or written opinions required by this standard.
- (2) The employer shall assure that such records are kept, transferred, and made available in accordance with 29 CFR 1910.20.
- (k) Dates—(1) Effective date. This section shall become effective May 1, 1990.
- (2) Start-up dates. (i) Employers shall have developed and implemented a written Chemical Hygiene Plan no later than January 31, 1991.

29 CFR Ch. XVII (7-1-99 Edition)

§ 1910.1450

- (ii) Paragraph (a)(2) of this section shall not take effect until the employer has developed and implemented a written Chemical Hygiene Plan.
- (l) Appendices. The information contained in the appendices is not intended, by itself, to create any additional obligations not otherwise imposed or to detract from any existing obligation.
- [55 FR 3327, Jan. 31, 1990, 55 FR 7967, Mar. 6, 1990, 55 FR 12111, Mar. 30, 1990]
- APPENDIX A TO §1910.1450—NATIONAL RESEARCH COUNCIL RECOMMENDA-TIONS CONCERNING CHEMICAL HY-GIENE IN LABORATORIES (NON-MAN-DATORY)

TABLE OF CONTENTS

Foreword

Corresponding Sections of the Standard and This Appendix

A. General Principles

- 1. Minimize all Chemical Exposures
- 2. Avoid Underestimation of Risk
- 3. Provide Adequate Ventilation
- 4. Institute a Chemical Hygiene Program
- 5. Observe the PELs and TLVs

B. Responsibilities

- 1. Chief Executive Officer
- 2. Supervisor of Administrative Unit
- 3. Chemical Hygiene Officer
- 4. Laboratory Supervisor
- 5. Project Director
- 6. Laboratory Worker

C. The Laboratory Facility

- 1. Design
- 2. Maintenance
- 3. Usage
- 4. Ventilation
- D. Components of the Chemical Hygiene Plan
- 1. Basic Rules and Procedures
- 2. Chemical Procurement, Distribution, and Storage
- 3. Environmental Monitoring
- 4. Housekeeping, Maintenance and Inspections
- 5. Medical Program
- 6. Personal Protective Apparel and Equipment
 - 7. Records
- 8. Signs and Labels
- 9. Spills and Accidents
- 10. Training and Information
- 11. Waste Disposal

E. General Procedures for Working With Chemicals

- 1. General Rules for all Laboratory Work with Chemicals
- 2. Allergens and Embryotoxins
- 3. Chemicals of Moderate Chronic or High Acute Toxicity
- 4. Chemicals of High Chronic Toxicity
- 5. Animal Work with Chemicals of High Chronic Toxicity

F. Safety Recommendations

G. Material Safety Data Sheets

Foreword

As guidance for each employer's development of an appropriate laboratory Chemical Hygiene Plan, the following non-mandatory recommendations are provided. They were extracted from "Prudent Practices for Handling Hazardous Chemicals in Laboratories" (referred to below as "Prudent Practices"), which was published in 1981 by the National Research Council and is available from the National Academy Press, 2101 Constitution Ave., NW., Washington DC 20418.

"Prudent Practices" is cited because of its wide distribution and acceptance and because of its preparation by members of the laboratory community through the sponsorship of the National Research Council. However, none of the recommendations given here will modify any requirements of the laboratory standard. This Appendix merely presents pertinent recommendations from 'Prudent Practices'', organized into a form convenient for quick reference during operation of a laboratory facility and during development and application of a Chemical Hygiene Plan. Users of this appendix should consult "Prudent Practices" for a more extended presentation and justification for each recommendation.

'Prudent Practices' deals with both safety and chemical hazards while the laboratory standard is concerned primarily with chemical hazards. Therefore, only those rec-ommendations directed primarily toward control of toxic exposures are cited in this appendix, with the term "chemical hygiene" being substituted for the word "safety". However, since conditions producing or threatening physical injury often pose toxic risks as well, page references concerning major categories of safety hazards in the laboratory are given in section F.

The recommendations from Practices" have been paraphrased, combined, or otherwise reorganized, and headings have been added. However, their sense has not been changed.

Corresponding Sections of the Standard and this Appendix

The following table is given for the convenience of those who are developing a Chemical Hygiene Plan which will satisfy the requirements of paragraph (e) of the standard. It indicates those sections of this appendix which are most pertinent to each of the sections of paragraph (e) and related paragraphs.

Paragraph and topic in laboratory standard (e)(3)(i) Standard operating procedures for handling toxic chemicals. (e)(3)(ii) Criteria to be used for implementation of measures to reduce exposures. (e)(3)(iii) Fume hood performance		
nandling toxic chemicals. (e)(3)(iii) Criteria to be used for implementation of measures to reduce exposures. (e)(3)(iii) Fume hood performance	Paragraph and topic in laboratory standard	appendix
(e)(3)(ii) Criteria to be used for implementation of measures to reduce exposures. (e)(3)(iii) Fume hood performance		C, D, E
(e)(3)(iv) Employee information and training (including emergency procedures). (e)(3)(v) Requirements for prior approval of laboratory activities. (e)(3)(vi) Medical consultation and medical examinations. (e)(3)(vii) Chemical hygiene responsibilities (e)(3)(viii) Special precautions for work with	(e)(3)(ii) Criteria to be used for implementa-	D
(including emergency procedures). (e)(3)(v) Requirements for prior approval of laboratory activities. (e)(3)(vi) Medical consultation and medical examinations. (e)(3)(vii) Chemical hygiene responsibilities (e)(3)(vii) Special precautions for work with	(e)(3)(iii) Fume hood performance	C4b
laboratory activities. (e)(3)(vi) Medical consultation and medical examinations. (e)(3)(vii) Chemical hygiene responsibilities (e)(3)(vii) Special precautions for work with E2, E3, E4		D10, D9
aminations. (e)(3)(vii) Chemical hygiene responsibilities (e)(3)(viii) Special precautions for work with E2, E3, E4		E2b, E4b
(e)(3)(viii) Special precautions for work with E2, E3, E4		D5, E4f
	(e)(3)(viii) Special precautions for work with	-

In this appendix, those recommendations directed primarily at administrators and supervisors are given in sections A-D. Those recommendations of primary concern to employees who are actually handling laboratory chemicals are given in section E. (Reference to page numbers in "Prudent Practices" are given in parentheses.)

A. General Principles for Work with Laboratory Chemicals

In addition to the more detailed recommendations listed below in sections B-E, "Prudent Practices" expresses certain general principles, including the following:

- 1. It is prudent to minimize all chemical exposures. Because few laboratory chemicals are without hazards, general precautions for handling all laboratory chemicals should be adopted, rather than specific guidelines for particular chemicals (2, 10). Skin contact with chemicals should be avoided as a cardinal rule (198).
- 2. Avoid underestimation of risk. Even for substances of no known significant hazard, exposure should be minimized; for work with substances which present special hazards, special precautions should be taken (10, 37, 38). One should assume that any mixture will be more toxic than its most toxic component (30, 103) and that all substances of unknown toxicity are toxic (3, 34).
- 3. Provide adequate ventilation. The best way to prevent exposure to airborne substances is to prevent their escape into the working atmosphere by use of hoods and other ventilation devices (32, 198).
- 4. Institute a chemical hygiene program. A mandatory chemical hygiene program designed to minimize exposures is needed; it

should be a regular, continuing effort, not merely a standby or short-term activity (6, 11). Its recommendations should be followed in academic teaching laboratories as well as by full-time laboratory workers (13).

5. Observe the PELs, TLVs. The Permissible Exposure Limits of OSHA and the Threshold Limit Values of the American Conference of Governmental Industrial Hygienists should not be exceeded (13).

B. Chemical Hygiene Responsibilities

Responsibility for chemical hygiene rests at all levels (6, 11, 21) including the:

- 1. Chief executive officer, who has ultimate responsibility for chemical hygiene within the institution and must, with other administrators, provide continuing support for institutional chemical hygiene (7, 11).
- 2. Supervisor of the department or other administrative unit, who is responsible for chemical hygiene in that unit (7).
- 3. Chemical hygiene officer(s), whose appointment is essential (7) and who must:
- (a) Work with administrators and other employees to develop and implement appropriate chemical hygiene policies and practices (7):
- (b) Monitor procurement, use, and disposal of chemicals used in the lab (8);
- (c) See that appropriate audits are maintained (8):
- (d) Help project directors develop precautions and adequate facilities (10);
- (e) Know the current legal requirements concerning regulated substances (50); and
- (f) Seek ways to improve the chemical hygiene program (8, 11).
- 4. Laboratory supervisor, who has overall responsibility for chemical hygiene in the laboratory (21) including responsibility to:
- (a) Ensure that workers know and follow the chemical hygiene rules, that protective equipment is available and in working order, and that appropriate training has been provided (21, 22);
- (b) Provide regular, formal chemical hygiene and housekeeping inspections including routine inspections of emergency equipment (21, 171);
- (c) Know the current legal requirements concerning regulated substances (50, 231);
- (d) Determine the required levels of protective apparel and equipment (156, 160, 162); and
- (e) Ensure that facilities and training for use of any material being ordered are adequate (215).
- 5. Project director or director of other specific operation, who has primary responsibility for chemical hygiene procedures for that operation (7)
- (a) Planning and conducting each opertion in accordance with the institutional
- (a) Planning and conducting each operation in accordance with the institutional chemical hygiene procedures (7, 21, 22, 230); and

(b) Developing good personal chemical hygiene habits (22).

C. The Laboratory Facility

- 1. Design. The laboratory facility should have:
- (a) An appropriate general ventilation system (see C4 below) with air intakes and exhausts located so as to avoid intake of contaminated air (194);
- (b) Adequate, well-ventilated stockrooms/storerooms (218, 219);
- (c) Laboratory hoods and sinks (12, 162);
- (d) Other safety equipment including eyewash fountains and drench showers (162, 169); and
- (e) Arrangements for waste disposal (12, 240).
- 2. Maintenance. Chemical-hygiene-related equipment (hoods, incinerator, etc.) should undergo continuing appraisal and be modified if inadequate (11, 12).
- 3. *Usage*. The work conducted (10) and its scale (12) must be appropriate to the physicial facilities available and, especially, to the quality of ventilation (13).
- 4. Ventilation—(a) General laboratory ventilation. This system should: Provide a source of air for breathing and for input to local ventilation devices (199); it should not be relied on for protection from toxic substances released into the laboratory (198); ensure that laboratory air is continually replaced, preventing increase of air concentrations of toxic substances during the working day (194); direct air flow into the laboratory from non-laboratory areas and out to the exterior of the building (194).
- (b) Hoods. A laboratory hood with 2.5 linear feet of hood space per person should be provided for every 2 workers if they spend most of their time working with chemicals (199); each hood should have a continuous monitoring device to allow convenient confirmation of adequate hood performance before use (200, 209). If this is not possible, work with substances of unknown toxicity should be avoided (13) or other types of local ventilation devices should be provided (199). See pp. 201–206 for a discussion of hood design, construction, and evaluation.
- (c) Other local ventilation devices. Ventilated storage cabinets, canopy hoods, snorkels, etc. should be provided as needed (199). Each canopy hood and snorkel should have a separate exhaust duct (207).
- (d) Special ventilation areas. Exhaust air from glove boxes and isolation rooms should be passed through scrubbers or other treatment before release into the regular exhaust system (208). Cold rooms and warm rooms should have provisions for rapid escape and for escape in the event of electrical failure (209).
- (e) *Modifications*. Any alteration of the ventilation system should be made only if thorough testing indicates that worker protec-

tion from airborne toxic substances will continue to be adequate $(12,\ 193,\ 204).$

- (f) Performance. Rate: 4-12 room air changes/hour is normally adequate general ventilation if local exhaust systems such as hoods are used as the primary method of control (194).
- (g) Quality. General air flow should not be turbulent and should be relatively uniform throughout the laboratory, with no high velocity or static areas (194, 195); airflow into and within the hood should not be excessively turbulent (200); hood face velocity should be adequate (typically 60–100 lfm) (200, 204).
- (h) Evaluation. Quality and quantity of ventilation should be evaluated on installation (202), regularly monitored (at least every 3 months) (6, 12, 14, 195), and reevaluated whenever a change in local ventilation devices is made (12, 195, 207). See pp. 195–198 for methods of evaluation and for calculation of estimated airborne contaminant concentrations.
- D. Components of the Chemical Hygiene Plan
- Basic Rules and Procedures (Recommendations for these are given in section E, below)

2. Chemical Procurement, Distribution, and Storage

- (a) *Procurement.* Before a substance is received, information on proper handling, storage, and disposal should be known to those who will be involved (215, 216). No container should be accepted without an adequate identifying label (216). Preferably, all substances should be received in a central location (216).
- (b) Stockrooms/storerooms. Toxic substances should be segregated in a well-identified area with local exhaust ventilation (221). Chemicals which are highly toxic (227) or other chemicals whose containers have been opened should be in unbreakable secondary containers (219). Stored chemicals should be examined periodically (at least annually) for replacement, deterioration, and container integrity (218–19).

Stockrooms/storerooms should not be used as preparation or repackaging areas, should be open during normal working hours, and should be controlled by one person (219).

- (c) *Distribution*. When chemicals are hand carried, the container should be placed in an outside container or bucket. Freight-only elevators should be used if possible (223).
- (d) Laboratory storage. Amounts permitted should be as small as practical. Storage on bench tops and in hoods is inadvisable. Exposure to heat or direct sunlight should be avoided. Periodic inventories should be conducted, with unneeded items being discarded or returned to the storeroom/stockroom (225-6, 229).

3. Environmental Monitoring

Regular instrumental monitoring of airborne concentrations is not usually justified or practical in laboratories but may be appropriate when testing or redesigning hoods or other ventilation devices (12) or when a highly toxic substance is stored or used regularly (e.g., 3 times/week) (13).

4. Housekeeping, Maintenance, and Inspections

- (a) Cleaning. Floors should be cleaned regularly (24).
- (b) Inspections. Formal housekeeping and chemical hygiene inspections should be held at least quarterly (6, 21) for units which have frequent pesonnel changes and semiannually for others; informal inspections should be continual (21).
- (c) Maintenance. Eye wash fountains should be inspected at intervals of not less than 3 months (6). Respirators for routine use should be inspected periodically by the laboratory supervisor (169). Safety showers should be tested routinely (169). Other safety equipment should be inspected regularly. (e.g., every 3-6 months) (6, 24, 171). Procedures to prevent restarting of out-of-service equipment should be established (25).
- (d) Passageways. Stairways and hallways should not be used as storage areas (24). Access to exits, emergency equipment, and utility controls should never be blocked (24).

5. Medical Program

- (a) Compliance with regulations. Regular medical surveillance should be established to the extent required by regulations (12).
- (b) Routine surveillance. Anyone whose work involves regular and frequent handling of toxicologically significant quantities of a chemical should consult a qualified physician to determine on an individual basis whether a regular schedule of medical surveillance is desirable (11, 50).
- (c) First aid. Personnel trained in first aid should be available during working hours and an emergency room with medical personnel should be nearby (173). See pp. 176–178 for description of some emergency first aid procedures.

6. Protective Apparel and Equipment

These should include for each laboratory:

- (a) Protective apparel compatible with the required degree of protection for substances being handled (158–161);
- (b) An easily accessible drench-type safety shower (162, 169);
 - (c) An eyewash fountain (162);
 - (d) A fire extinguisher (162–164);
- (e) Respiratory protection (164–9), fire alarm and telephone for emergency use (162) should be available nearby; and
- (f) Other items designated by the laboratory supervisor (156, 160).

7 Records

- (a) Accident records should be written and retained (174).
- (b) Chemical Hygiene Plan records should document that the facilities and precautions were compatible with current knowledge and regulations (7).
- (c) Inventory and usage records for highrisk substances should be kept as specified in sections E3e below.
- (d) Medical records should be retained by the institution in accordance with the requirements of state and federal regulations (12).

8. Signs and Labels

Prominent signs and labels of the following types should be posted:

- (a) Emergency telephone numbers of emergency personnel/facilities, supervisors, and laboratory workers (28);
- (b) Identity labels, showing contents of containers (including waste receptacles) and associated hazards (27, 48);
- (c) Location signs for safety showers, eyewash stations, other safety and first aid equipment, exits (27) and areas where food and beverage consumption and storage are permitted (24); and
- (d) Warnings at areas or equipment where special or unusual hazards exist (27).

9. Spills and Accidents

- (a) A written emergency plan should be established and communicated to all personnel; it should include procedures for ventilation failure (200), evacuation, medical care, reporting, and drills (172).
- (b) There should be an alarm system to alert people in all parts of the facility including isolation areas such as cold rooms (172).
- (c) A spill control policy should be developed and should include consideration of prevention, containment, cleanup, and reporting (175).
- (d) All accidents or near accidents should be carefully analyzed with the results distributed to all who might benefit (8, 28).

10. Information and Training Program

- (a) Aim: To assure that all individuals at risk are adequately informed about the work in the laboratory, its risks, and what to do if an accident occurs (5, 15).
- (b) Emergency and Personal Protection Training: Every laboratory worker should know the location and proper use of available protective apparel and equipment (154, 169).

Some of the full-time personnel of the laboratory should be trained in the proper use of emergency equipment and procedures (6).

Such training as well as first aid instruction should be available to (154) and encouraged for (176) everyone who might need it.

- (c) Receiving and stockroom/storeroom personnel should know about hazards, handling equipment, protective apparel, and relevant regulations (217).
- (d) Frequency of Training: The training and education program should be a regular, continuing activity—not simply an annual presentation (15).
- (e) Literature/Consultation: Literature and consulting advice concerning chemical hygiene should be readily available to laboratory personnel, who should be encouraged to use these information resources (14).

11. Waste Disposal Program.

- (a) Aim: To assure that minimal harm to people, other organisms, and the environment will result from the disposal of waste laboratory chemicals (5).
- (b) Content (14, 232, 233, 240): The waste disposal program should specify how waste is to be collected, segregated, stored, and transported and include consideration of what materials can be incinerated. Transport from the institution must be in accordance with DOT regulations (244).
- (c) Discarding Chemical Stocks: Unlabeled containers of chemicals and solutions should undergo prompt disposal; if partially used, they should not be opened (24, 27).

Before a worker's employment in the laboratory ends, chemicals for which that person was responsible should be discarded or returned to storage (226).

- (d) Frequency of Disposal: Waste should be removed from laboratories to a central waste storage area at least once per week and from the central waste storage area at regular intervals (14).
- (e) Method of Disposal: Incineration in an environmentally acceptable manner is the most practical disposal method for combustible laboratory waste (14, 238, 241).

Indiscriminate disposal by pouring waste chemicals down the drain (14, 231, 242) or adding them to mixed refuse for landfill burial is unacceptable (14).

Hoods should not be used as a means of disposal for volatile chemicals (40, 200).

Disposal by recycling (233, 243) or chemical decontamination (40, 230) should be used when possible.

E. Basic Rules and Procedures for Working with Chemicals

The Chemical Hygiene Plan should require that laboratory workers know and follow its rules and procedures. In addition to the procedures of the sub programs mentioned above, these should include the rules listed below

1. General Rules

The following should be used for essentially all laboratory work with chemicals:

(a) Accidents and spills—Eye Contact: Promptly flush eyes with water for a prolonged period (15 minutes) and seek medical attention (33, 172).

Ingestion: Encourage the victim to drink large amounts of water (178).

Skin Contact: Promptly flush the affected area with water (33, 172, 178) and remove any contaminated clothing (172, 178). If symptoms persist after washing, seek medical attention (33).

Clean-up. Promptly clean up spills, using appropriate protective apparel and equipment and proper disposal (24 33). See pp. 233–237 for specific clean-up recommendations.

(b) Avoidance of "routine" exposure: Develop and encourage safe habits (23); avoid unnecessary exposure to chemicals by any route (23):

Do not smell or taste chemicals (32). Vent apparatus which may discharge toxic chemicals (vacuum pumps, distillation columns, etc.) into local exhaust devices (199).

Inspect gloves (157) and test glove boxes (208) before use.

Do not allow release of toxic substances in cold rooms and warm rooms, since these have contained recirculated atmospheres (209).

- (c) *Choice of chemicals:* Use only those chemicals for which the quality of the available ventilation system is appropriate (13).
- (d) Eating, smoking, etc.: Avoid eating, drinking, smoking, gum chewing, or application of cosmetics in areas where laboratory chemicals are present (22, 24, 32, 40); wash hands before conducting these activities (23, 24)

Avoid storage, handling or consumption of food or beverages in storage areas, refrigerators, glassware or utensils which are also used for laboratory operations (23, 24, 226).

(e) Equipment and glassware: Handle and

- (e) Equipment and glassware: Handle and store laboratory glassware with care to avoid damage; do not use damaged glassware (25). Use extra care with Dewar flasks and other evacuated glass apparatus; shield or wrap them to contain chemicals and fragments should implosion occur (25). Use equipment only for its designed purpose (23, 26).
- (f) *Exiting:* Wash areas of exposed skin well before leaving the laboratory (23).
- (g) *Horseplay:* Avoid practical jokes or other behavior which might confuse, startle or distract another worker (23).
- (h) Mouth suction: Do not use mouth suction for pipeting or starting a siphon (23, 32).
- (i) *Personal apparel:* Confine long hair and loose clothing (23, 158). Wear shoes at all times in the laboratory but do not wear sandals, perforated shoes, or sneakers (158).
- (j) Personal housekeeping: Keep the work area clean and uncluttered, with chemicals and equipment being properly labeled and stored; clean up the work area on completion of an operation or at the end of each day (24).

(k) *Personal protection:* Assure that appropriate eye protection (154-156) is worn by all persons, including visitors, where chemicals are stored or handled (22, 23, 33, 154).

Wear appropriate gloves when the potential for contact with toxic materials exists (157); inspect the gloves before each use, wash them before removal, and replace them periodically (157). (A table of resistance to chemicals of common glove materials is given p. 159).

Use appropriate (164–168) respiratory equipment when air contaminant concentrations are not sufficiently restricted by engineering controls (164–5), inspecting the respirator before use (169).

Use any other protective and emergency apparel and equipment as appropriate (22, 157-162).

Avoid use of contact lenses in the laboratory unless necessary; if they are used, inform supervisor so special precautions can be taken (155).

Remove laboratory coats immediately on significant contamination (161).

- (1) Planning: Seek information and advice about hazards (7), plan appropriate protective procedures, and plan positioning of equipment before beginning any new operation (22, 23).
- (m) Unattended operations: Leave lights on, place an appropriate sign on the door, and provide for containment of toxic substances in the event of failure of a utility service (such as cooling water) to an unattended operation (27, 128).
- (n) *Use of hood:* Use the hood for operations which might result in release of toxic chemical vapors or dust (198-9).

As a rule of thumb, use a hood or other local ventilation device when working with any appreciably volatile substance with a TLV of less than 50 ppm (13).

Confirm adequate hood performance before use; keep hood closed at all times except when adjustments within the hood are being made (200); keep materials stored in hoods to a minimum and do not allow them to block vents or air flow (200).

Leave the hood "on" when it is not in active use if toxic substances are stored in it or if it is uncertain whether adequate general laboratory ventilation will be maintained when it is "off" (200).

- (o) *Vigilance:* Be alert to unsafe conditions and see that they are corrected when detected (22).
- (p) Waste disposal: Assure that the plan for each laboratory operation includes plans and training for waste disposal (230).

Deposit chemical waste in appropriately labeled receptacles and follow all other waste disposal procedures of the Chemical Hygiene Plan (22, 24).

Do not discharge to the sewer concentrated acids or bases (231); highly toxic, malodorous, or lachrymatory substances (231); or

any substances which might interfere with the biological activity of waste water treatment plants, create fire or explosion hazards, cause structural damage or obstruct flow (242).

- (q) Working alone: Avoid working alone in a building; do not work alone in a laboratory if the procedures being conducted are hazardous (28).
- 2. Working with Allergens and Embryotoxins
- (a) Allergens (examples: diazomethane, isocyanates, bichromates): Wear suitable gloves to prevent hand contact with allergens or substances of unknown allergenic activity (35).
- (b) Embryotoxins (34–5) (examples: organomercurials, lead compounds, formamide): If you are a woman of childbearing age, handle these substances only in a hood whose satisfactory performance has been confirmed, using appropriate protective apparel (especially gloves) to prevent skin contact

Review each use of these materials with the research supervisor and review continuing uses annually or whenever a procedural change is made.

Store these substances, properly labeled, in an adequately ventilated area in an unbreakable secondary container.

Notify supervisors of all incidents of exposure or spills; consult a qualified physician when appropriate.

3. Work with Chemicals of Moderate Chronic or High Acute Toxicity

EXAMPLES: diisopropylflurophosphate (41), hydrofluoric acid (43), hydrogen cyanide (45).

Supplemental rules to be followed in addition to those mentioned above (Procedure B of "Prudent Practices", pp. 39-41):

- (a) Aim: To minimize exposure to these toxic substances by any route using all reasonable precautions (39).
- (b) *Applicability:* These precautions are appropriate for substances with moderate chronic or high acute toxicity used in significant quantities (39).
- (c) *Location:* Use and store these substances only in areas of restricted access with special warning signs (40, 229).

Always use a hood (previously evaluated to confirm adequate performance with a face velocity of at least 60 linear feet per minute) (40) or other containment device for procedures which may result in the generation of aerosols or vapors containing the substance (39); trap released vapors to prevent their discharge with the hood exhaust (40).

(d) *Personal protection:* Always avoid skin contact by use of gloves and long sleeves (and other protective apparel as appropriate) (39). Always wash hands and arms immediately after working with these materials (40).

§ 1910.1450

- (e) *Records:* Maintain records of the amounts of these materials on hand, amounts used, and the names of the workers involved (40, 229).
- (f) Prevention of spills and accidents: Be prepared for accidents and spills (41).

Assure that at least 2 people are present at all times if a compound in use is highly toxic or of unknown toxicity (39).

Store breakable containers of these substances in chemically resistant trays; also work and mount apparatus above such trays or cover work and storage surfaces with removable, absorbent, plastic backed paper (40).

If a major spill occurs outside the hood, evacuate the area; assure that cleanup personnel wear suitable protective apparel and equipment (41).

(g) Waste: Thoroughly decontaminate or incinerate contaminated clothing or shoes (41). If possible, chemically decontaminate by chemical conversion (40).

Store contaminated waste in closed, suitably labeled, impervious containers (for liquids, in glass or plastic bottles half-filled with vermiculite) (40).

$\begin{array}{c} \text{4. Work with Chemicals of High Chronic} \\ \text{Toxicity} \end{array}$

(Examples: dimethylmercury and nickel carbonyl (48), benzo-a-pyrene (51), N-nitrosodiethylamine (54), other human carcinogens or substances with high carcinogenic potency in animals (38).)

Further supplemental rules to be followed, in addition to all these mentioned above, for work with substances of known high chronic toxicity (in quantities above a few milligrams to a few grams, depending on the substance) (47). (Procedure A of "Prudent Practices" pp. 47–50).

(a) Access: Conduct all transfers and work with these substances in a "controlled area": a restricted access hood, glove box, or portion of a lab, designated for use of highly toxic substances, for which all people with access are aware of the substances being used and necessary precautions (48).

(b) Approvals: Prepare a plan for use and disposal of these materials and obtain the approval of the laboratory supervisor (48).

(c) Non-contamination/Decontamination: Protect vacuum pumps against contamination by scrubbers or HEPA filters and vent them into the hood (49). Decontaminate vacuum pumps or other contaminated equipment, including glassware, in the hood before removing them from the controlled area (49, 50).

Decontaminate the controlled area before normal work is resumed there (50).

(d) *Exiting:* On leaving a controlled area, remove any protective apparel (placing it in an appropriate, labeled container) and thoroughly wash hands, forearms, face, and neck (49).

- (e) *Housekeeping:* Use a wet mop or a vacuum cleaner equipped with a HEPA filter instead of dry sweeping if the toxic substance was a dry powder (50).
- (f) Medical surveillance: If using toxicologically significant quantities of such a substance on a regular basis (e.g., 3 times per week), consult a qualified physician concerning desirability of regular medical surveillance (50).
- (g) Records: Keep accurate records of the amounts of these substances stored (229) and used, the dates of use, and names of users
- (h) Signs and labels: Assure that the controlled area is conspicuously marked with warning and restricted access signs (49) and that all containers of these substances are appropriately labeled with identity and warning labels (48).
- (i) *Spills:* Assure that contingency plans, equipment, and materials to minimize exposures of people and property in case of accident are available (233-4).
- (j) Storage: Store containers of these chemicals only in a ventilated, limited access (48, 227, 229) area in appropriately labeled, unbreakable, chemically resistant, secondary containers (48, 229).
- (k) Glove boxes: For a negative pressure glove box, ventilation rate must be at least 2 volume changes/hour and pressure at least 0.5 inches of water (48). For a positive pressure glove box, thoroughly check for leaks before each use (49). In either case, trap the exit gases or filter them through a HEPA filter and then release them into the hood (49).
- (l) Waste: Use chemical decontamination whenever possible; ensure that containers of contaminated waste (including washings from contaminated flasks) are transferred from the controlled area in a secondary container under the supervision of authorized personnel (49, 50, 233).

5. Animal Work with Chemicals of High Chronic Toxicity

- (a) *Access:* For large scale studies, special facilities with restricted access are preferable (56).
- (b) Administration of the toxic substance: When possible, administer the substance by injection or gavage instead of in the diet. If administration is in the diet, use a caging system under negative pressure or under laminar air flow directed toward HEPA filters (56).
- (c) Aerosol suppression: Devise procedures which minimize formation and dispersal of contaminated aerosols, including those from food, urine, and feces (e.g., use HEPA filtered vacuum equipment for cleaning, moisten contaminated bedding before removal from the cage, mix diets in closed containers in a hood) (55, 56).
- (d) Personal protection: When working in the animal room, wear plastic or rubber

gloves, fully buttoned laboratory coat or jumpsuit and, if needed because of incomplete suppression of aerosols, other apparel and equipment (shoe and head coverings, respirator) (56).

(e) Waste disposal: Dispose of contaminated animal tissues and excreta by incineration if the available incinerator can convert the contaminant to non-toxic products (238); otherwise, package the waste appropriately for burial in an EPA-approved site (239).

F. Safety Recommendations

The above recommendations from "Prudent Practices" do not include those which are directed primarily toward prevention of physical injury rather than toxic exposure. However, failure of precautions against injury will often have the secondary effect of causing toxic exposures. Therefore, we list below page references for recommendations concerning some of the major categories of safety hazards which also have implications for chemical hygiene:

- 1. Corrosive agents: (35–6)
- 2. Electrically powered laboratory apparatus: (179 - 92)
- 3. Fires, explosions: (26, 57-74, 162-4, 174-5, 219-20, 226-7)
- 4. Low temperature procedures: (26, 88)
- 5. Pressurized and vacuum operations (including use of compressed gas cylinders): (27, 75-101)

G. Material Safety Data Sheets

Material safety data sheets are presented in "Prudent Practices" for the chemicals listed below. (Asterisks denote that comprehensive material safety data sheets are provided).

- *Acetyl peroxide (105)
- *Acrolein (106)
- *Acrylonilrile (107)
- Ammonia (anhydrous) (91)
- *Aniline (109)
- *Benzene (110)
- *Benzo[a]pyrene (112)
- *Bis(chloromethyl) ether (113)
- Boron trichloride (91)
- Boron trifluoride (92)
- Bromine (114)
- *Tert-butyl hydroperoxide (148)
- *Carbon disulfide (116)
- Carbon monoxide (92)
- *Carbon tetrachloride (118)
- *Chlorine (119)
- Chlorine trifluoride (94) *Chloroform (121)
- Chloromethane (93)
- *Diethyl ether (122)
- Diisopropyl fluorophosphate (41)
- *Dimethylformamide (123)
- *Dimethyl sulfate (125)
- *Dioxane (126)
- *Ethylene dibromide (128)
- *Fluorine (95)

- *Formaldehyde (130)
- *Hydrazine and salts (132)
- Hydrofluoric acid (43) Hydrogen bromide (98)
- Hydrogen chloride (98)
- *Hydrogen cyanide (133)
- *Hydrogen sulfide (135)
- Mercury and compounds (52)
- Methanol (137)
- *Morpholine (138)
- *Nickel carbonyl (99) *Nitrobenzene (139)
- Nitrogen dioxide (100)
- N-nitrosodiethylamine (54)
- Peracetic acid (141) *Phenol (142)
- *Phosgene (143)
- *Pyridine (144)
- *Sodium azide (145) *Sodium cyanide (147)
- Sulfur dioxide (101)
- *Trichloroethylene (149)
- *Vinyl chloride (150)

APPENDIX B TO §1910.1450—REFERENCES (Non-Mandatory)

The following references are provided to assist the employer in the development of a Chemical Hygiene Plan. The materials listed below are offered as non-mandatory guidance. References listed here do not imply specific endorsement of a book, opinion, technique, policy or a specific solution for a safety or health problem. Other references not listed here may better meet the needs of a specific laboratory. (a) Materials for the development of the Chemical Hygiene Plan:

- 1. American Chemical Society, Safety in Academic Chemistry Laboratories, 4th edition, 1985.
- 2. Fawcett, H.H. and W. S. Wood, Safety and Accident Prevention in Chemical Operations, 2nd edition, Wiley-Interscience, New York, 1982.
- 3. Flury, Patricia A., Environmental Health and Safety in the Hospital Laboratory, Charles C. Thomas Publisher, Springfield IL, 1978.
- 4. Green, Michael E. and Turk, Amos, Safety in Working with Chemicals, Macmillan Publishing Co., NY, 1978.
- 5. Kaufman, James A., Laboratory Safety Guidelines, Dow Chemical Co., Box 1713, Midland, MI 48640, 1977.
- 6. National Institutes of Health, NIH Guidelines for the Laboratory use of Chemical Carcinogens, NIH Pub. No. 81-2385, GPO, Washington, DC 20402, 1981.
- 7. National Research Council, Prudent Practices for Disposal of Chemicals from Laboratories, National Academy Press, Washington, DC, 1983.
- 8. National Research Council, Prudent Practices for Handling Hazardous Chemicals in Laboratories, National Academy Press, Washington, DC, 1981.

§ 1910.1450

- 9. Renfrew, Malcolm, Ed., Safety in the Chemical Laboratory, Vol. IV, *J. Chem. Ed.*, American Chemical Society, Easlon, PA, 1981.
- 10. Steere, Norman V., Ed., Safety in the Chemical Laboratory, *J. Chem. Ed.* American Chemical Society, Easlon, PA, 18042, Vol. I, 1967, Vol. II, 1971, Vol. III 1974.
- 11. Steere, Norman V., Handbook of Laboratory Safety, the Chemical Rubber Company Cleveland, OH, 1971.
- 12. Young, Jay A., Ed., Improving Safety in the Chemical Laboratory, John Wiley & Sons, Inc. New York, 1987.
 - (b) Hazardous Substances Information:
- 1. American Conference of Governmental Industrial Hygienists, Threshold Limit Values for Chemical Substances and Physical Agents in the Workroom Environment with Intended Changes, 6500 Glenway Avenue, Bldg. D-7 Cincinnati, OH 45211-4438 (latest edition).
- 2. Annual Report on Carcinogens, National Toxicology Program U.S. Department of Health and Human Services, Public Health Service, U.S. Government Printing Office, Washington, DC, (latest edition).
- 3. Best Company, Best Safety Directory, Vols. I and II, Oldwick, N.J., 1981.
- 4. Bretherick, L., Handbook of Reactive Chemical Hazards, 2nd edition, Butterworths, London, 1979.
- 5. Bretherick, L., Hazards in the Chemical Laboratory, 3rd edition, Royal Society of Chemistry, London, 1986.
- 6. Code of Federal Regulations, 29 CFR part 1910 subpart Z. U.S. Govt. Printing Office, Washington, DC 20402 (latest edition).
- 7. IARC Monographs on the Evaluation of the Carcinogenic Risk of Chemicals to Man, World Health Organization Publications Center, 49 Sheridan Avenue, Albany, New York 12210 (latest editions).
- 8. NIOSH/OSHA Pocket Guide to Chemical Hazards. NIOSH Pub. No. 85-114, U.S. Government Printing Office, Washington, DC, 1985 (or latest edition).
- 9. Occupational Health Guidelines, NIOSH/OSHA NIOSH Pub. No. 81–123 U.S. Government Printing Office, Washington, DC, 1981.
- 10. Patty, F.A., Industrial Hygiene and Toxicology, John Wiley & Sons, Inc., New York, NY (Five Volumes).
- 11. Registry of Toxic Effects of Chemical Substances, U.S. Department of Health and

- Human Services, Public Health Service, Centers for Disease Control, National Institute for Occupational Safety and Health, Revised Annually, for sale from Superintendent of Documents U.S. Govt. Printing Office, Washington, DC 20402.
- 12. The Merck Index: An Encyclopedia of Chemicals and Drugs. Merck and Company Inc. Rahway, N.J., 1976 (or latest edition).
- 13. Sax, N.I. Dangerous Properties of Industrial Materials, 5th edition, Van Nostrand Reinhold, NY., 1979.
- 14. Sittig, Marshall, Handbook of Toxic and Hazardous Chemicals, Noyes Publications, Park Ridge, NJ, 1981.
 - (c) Information on Ventilation:
- 1. American Conference of Governmental Industrial Hygienists Industrial Ventilation (latest edition), 6500 Glenway Avenue, Bldg. D-7, Cincinnati, Ohio 45211-4438.
- 2. American National Standards Institute, Inc. American National Standards Fundamentals Governing the Design and Operation of Local Exhaust Systems ANSI Z 9.2–1979 American National Standards Institute, N.Y. 1979.
- 3. Imad, A.P. and Watson, C.L. Ventilation Index: An Easy Way to Decide about Hazardous Liquids, Professional Safety pp 15–18, April 1980.
- 4. National Fire Protection Association, Fire Protection for Laboratories Using Chemicals NFPA-45, 1982.
- Safety Standard for Laboratories in Health Related Institutions, NFPA, 56c, 1980.
- Fire Protection Guide on Hazardous Materials, 7th edition, 1978.
- National Fire Protection Association, Batterymarch Park, Quincy, MA 02269.
- 5. Scientific Apparatus Makers Association (SAMA), Standard for Laboratory Fume Hoods, SAMA LF7-1980, 1101 16th Street, NW., Washington, DC 20036.
- (d) Information on Availability of Referenced Material:
- 1. American National Standards Institute (ANSI), 1430 Broadway, New York, NY 10018.
- 2. American Society for Testing and Materials (ASTM), 1916 Race Street, Philadelphia, PA 19103.
- [55 FR 3327, Jan. 31, 1990; 55 FR 7967, Mar. 6, 1990; 57 FR 29204, July 1, 1992; 61 FR 5508, Feb. 13, 1996]

 $\hbox{$\tt EDITORIAL$ Note: This listing is provided for information purposes only. It is compiled and kept up-to-date by the Department of Labor.}$

SUBJECT INDEX FO	R 29 CFR PART	1910—Oc-
CUPATIONAL	SAFETY	AND
HEALTHSTANDAR	DS—Continued	

Subject term	Section No.	Out : 1 1	Oti N-
-Frame Derricks: (see also Derricks).	.181	Subject term Abrasive Wheels: (see Abrasive	Section No
IDS (see Bloodborne pathogens).	.1030	Wheel Machinery) Access:	
boveground storage tanks,	.106(b)(2)	Bulk Oxygen Systems	.104(b)(2)(ii)
flammable and combustible liq-	.100(b)(2)	Cranes	.179(c)(2)
uid.		Exposure and medical	.1020
Spacing	.106(b)(2)(ii)	records.	.1020
Venting		Industrial Plants	.106(e)(9)(ii)
venting	.106(b)(2) (iv),	Powered Platforms	.66
Cnill control	(v), (vi)	Processing Plants	.106(h)(8)(ii)
Spill control	.106(b)(2) (viii) .94	Spraying Operations, Vents	.107(d)(10)
brasive Blasting: (see also Ven-	.94		
tilation).	0.47 \/0\	Sprinkler valve	.107(f)(2) .145
Air Compressors, Breathing	.94(a)(6)	Accident Prevention Signs and	.145
Air.	/ \ / - \	Tags: (see also Signs and	
Air Supply, Breathing	.94(a)(6)	Tags).	440()
Blast Cleaning Enclosures	.94(a)(3)	Effective Dates	.149(a)
Cleaning Nozzles	.244(b)	Standards Sources	.150
Dust Hazards	.94(a)(2)	2-Acetylaminofluorene	.1003
Abrasive Wheel Machinery:		Area requirements	.1003(c)
Blotters	.215(c)(6)	Closed system oper-	.1003(c)(2)
Definitions	.211(b)	ation.	
Effective Dates	.220	Isolated systems	.1003(c)(1)
Excluded Machinery	.215(a)(5)	Maintenance and de-	.1003(c)(5)
Flanges	.215(a)(3), (c)	contamination activi-	
Guard Design	.215(a)(2)	ties.	
Specifications	.215(b)(12)	Open-vessel system op-	.1003(c)(3)
Guard Exposure Angles	.215(b)(2)	erations.	
Band Type	.215(b)(11)	Transfer from a closed	.1003(c)(4)
Bench and Floor Stands	.215(b)(11)	operation.	
		Medical surveillance	.1003(g)
Cup Wheels	.215(b)(1)	Examinations	.1003(g)(1)
Cylindrical Grinders	.215(b)(4)	Records	.1003(g)(2)
Dimensions	.215(b)(10)	Regulated area require-	.1003(d) ´
Material Requirements	.215(b)(10)	ments.	,
Snagging Machines	.215(b)(7)	Contamination control	.1003(d)(4)
Surface Grinding	.215(b)(5)	Emergencies	.1003(d)(2)
Swing Frame	.215(b)(6)	Hygiene facilities and	.1003(d)(3)
Guarding	.215(a)(1), (b)	practices.	
Mounting	.215(d)	Reports	.1003(f)
Arbor Size	.215(d)(2)	Incidents	.1003(f)(2)
Blotters	.215(d)(5)	Operations	.1003(f)(1)
Bushings	.215(d)(4)	Signs, information, and train-	.1003(e)
Inspections	.215(d)(1)	ing.	(-/
Multiple Wheel	.215(d)(6)	Container contents	.1003(e)(2)
Ring Test	.215(d)(1)	identification.	
Surface Conditions	.215(d)(3)	Lettering	.1003(e)(3)
Standards Sources	.221	Prohibited statements	.1003(e)(4)
Work Rests	.215(a)(4)	Signs	.1003(e)(1)
brasive Wheel Machinery, Port-	,	Training and indoctrina-	.1003(e)(1)
able:		tion.	
Definitions	.241(b)	Acetylene	.102
Guarding	.243(c)	Cylinders	.102(a), (c)
Cup Wheels	.243(c)(2)	Generators	.102(a), (c)
General Requirements	.243(c)(1)	Pipe Systems	.102(b)
Other Type Grinders	.243(c)(4)	Acetylene Generators	.253(f)
Vertical Grinders	.243(c)(3)	Approval	.253(f)(1)
Inspection	.243(c)(5)	Location	.253(f)(3)
Mounting	.243(c)(5)	Maintenance	.253(f)(7)

SUBJECT INDEX FOR 29 CFR PART 1910—OC-CUPATIONAL SAFETY AND HEALTHSTANDARDS—Continued

HEALTHSTANDARDS—Continu		HEALTHSTANDARDS—Continu	
Subject term	Section No.	Subject term	Section No.
Marking	.253(f)(1)	Alarms: (see also Fire Alarms,	
Operation	.253(f)(7)	Sprinklers, Warning Devices)	
Portable	.253(f)(5)	Employee alarm systems	.165
Pressure Limits	.253(f)(2)	Mills and Calenders	.216(g)
Rating	.253(f)(2)	Rubber and Plastics	.216(g)
Stationary	.253(f)(4)	4-Aminodiphenyl	.1003
Houses and Rooms	.253(f)(6)	Area requirements	.1003 .1003(c)
Acid Carboys	.262(nn)	Closed system oper-	.1003(c) .1003(c)(2)
	\ /		.1003(0)(2)
crylonitrile	.1045	ation.	4000()(4)
Emergency situations	.1045(i)	Isolated systems	.1003(c)(1)
Employee information and training.	.1045(o)	Maintenance and de- contamination activi-	.1003(c)(5)
Exposure monitoring	.1045(e)	ties.	
Housekeeping	.1045(k)	Open-vessel system op-	.1003(c)(3)
Hygiene facilities and prac- tices.	.1045(m)	erations. Transfer from a closed	.1003(c)(4)
Medical surveillance	.1045(n)	operation.	()()
Methods of compliance	.1045(g)	Medical surveillance	.1003(g)
Notification of regulated	.1045(g)	Examinations	.1003(g)(1)
areas and emergencies.	.1043(u)	Records	
	4045(-)		.1003(g)(2)
Observation and monitoring	.1045(r)	Regulated area require-	.1003(d)
Permissible exposure limit	.1045(c)	ments.	
Protective clothing and	.1045(j)	Contamination control	.1003(d)(4)
equipment.		Emergencies	.1003(d)(2)
Recordkeeping	.1045(q)	Hygiene facilities and	.1003(d)(3)
Regulated areas	.1045(f)	practices.	
Respiratory protection	.1045(h)	Reports	.1003(f)
Signs and labels	.1045(p)	Incidents	.1003(f)(2)
Waste disposal	.1045(l)	Operations	.1003(f)(1)
Adjustments:	1.0.0(.)	Signs, information, and train-	.1003(e)
Cranes	.179(I)(3)	ing.	.1003(6)
Derricks		Container contents	.1003(e)(2)
	.181(f)(2), (3)		.1003(e)(2)
AEC Licensees	.96(p)	identification.	4000()(0)
Agricultural Operations	.267	Lettering	.1003(e)(3)
Air Compressors, Abrasive Blast-	.94(a)(6),	Prohibited statements	.1003(e)(4)
ing.	.134(d)(2)(ii)	Signs	.1003(e)(1)
ir Contaminants	.1000, .1001	Training and indoctrina-	.1003(e)(5)
Effective Dates	.98, .1000	tion.	
Exposure Limits	.1000, .1001	Ammonia, Anhydrous: (see also	.111
Permissible exposure limits	.1000	Anhydrous Ammonia).	
Standards Sources	.99	Ammonium Nitrate	.109(i)
air Controlling Equipment, Power	.217(b)(10)	Bulk Storage	.109(i)(4)
Presses.		Containers	.109(i)(3)
Air Lift Hammers, Forging	.218(e)(1)	Contaminants	.109(i)(5)
ir Quality	.134(d)	Electrical Installations	.109(i)(6)
Air Receivers:	.10+(u)		.109(i)(6)
	100(0)(1)	Fire Protection	
Application	.169(a)(1)	Separation Walls	.109(i)(5)
Compressed Air	.169	Warehouses	.109(i)(4)
Equipment:		Anchoring Fixed Machinery	.212(a)(5), (b)
Drains	.169(b)(2)	Anhydrous Ammonia:	
Installation	.169(b)(1)	Containers:	
Pressure Gages	.169(b)(3)	Appurtenances	.111(b)(6)
Traps	.169(b)(2)	Charging	.111(b)(11)
Valves	.169(b)(3)	DOT	.111(e)
Standards Sources	.169(a)(2), .170	Farm Vehicles	.111(g), (h)
air Supply	.94(a)(6), .134(d)	Location	.111(b)(5)
Airborne Radioactive Materials	.96(c)	Motor Vehicle	.111(b)(5)
	.50(0)		
Exposure Limits.	0.40(1.)(6)	Markings	.111(b)(3)
Airhoses	.243(b)(2)	Non-Refrigerated	.111(b)(2), (c)
			111/4\
Aisles: Working Surfaces		Refrigerated Markings	.111(d)

SUBJECT INDEX FOR 29 CFR PART 1910—OC-CUPATIONAL SAFETY AND SUBJECT INDEX FOR 29 CFR PART 1910—OC-CUPATIONAL SAFETY AND AND HEALTHSTANDARDS—Continued

HEALTHSTANDARDS—Continued

Subject term	Section No.	Subject term	Section No.
Safety Relief Devices		Attendants:	
Salety Relief Devices	.111(b)(9), (c)(3), (d)(4), (f)(5)	Liquified Hydrogen Systems	.103(c)(4)(ii)
Electrical Systems	.111(b)(16)	Liquefied Petroleum Gases	.110(b)(14)
Fittings	.111(b)(7)	Automatic Sprinkler Systems:	.159
Handling	.111 ` ` `	(see also Sprinkler Systems,	
Hoses	.111(b)(8)	Automatic).	
Liquid Level Gaging Devices	.111(b)(14)	Automobile Undercoatings	.107(k)
Liquid Transfer	.111(b)(12), (f)(6)	Baffle Plates:	407(1)(4)
Piping	.111(b)(7)	Spray Booths	.107(b)(4)
Standards Sources Storage	.115 .111	Bakery Equipment Air Conditioning	.263(k) .268(i)(14)
Tank Car Unloading	.111(b)(13)	Bag Chutes and Lifts	.263(d)(2)
Tubing	.111(b)(7)	Biscuit Equipment	.263(k)
Appliances:	(2)(.)	Blenders	.263(d)(3)
Electric	.306(d)(1)	Bolting Reels	.263(d)(5)
Liquefied Petroleum Gases	.110(b)(20),	Conveyors	.263(d)(7), (i)(7)
	(g)(11)	Cracker Equipment	.263(k)
Arbor Grinding Wheels	.215(d)(2)	Dividers	.263(f)
Arc Welding	.254	Dough Brakes	.263(h)
Environmental Conditions	.254(b)(2)	Dumpbins	.263(d)(3)
Equipment: Design	.254(b)(4)	Flour Elevators Flour Handling Equipment	.263(d)(4) .263(d)
Disconnecting Means	.305(j)(3)	Machine Guarding	.263(c)
Grounding	.254(c)(2)	Miscellaneous Equipment	.263(i)
Installation	.254(c)	Mixers	.263(e)
Maintenance	.254(d)(9)	Moulders	.263(g)
Operation	.254(d)	Ovens	.263(I)
Personnel Protection	.252(b)	Pulverizers	.263(k)(2)
Protection from Rays	.252(b)(2)(iii)	Scales, Flour	.263(d)(9)
Supply Connections	.254(c)(3), (d)(3)	Sifters	.263(d)(8)
Health Protection	.252(c)	Slicers	.263(j)
VentilationVoltage	.252(b)(4)(ii), (c) .254(b)(3)	Storage Bins Wrappers	.263(d)(6) .263(j)
Arsenic, Inorganic	.1018	Ballast, Cranes	.180(i)(2)
Asbestos:	.1010	Band Saws and Resaws	.213(i)
Airborne Concentration	.1001(c)	Barking Devices:	.= . (.)
Caution Signs and Labels	.1001(g)	Hydraulic	.261(e)(14)
Change Rooms	.1001(d)(4)	Pulp Wood and Chips	.261(c), (e)(8)
Compliance	.1001(f)	Sawmills	.265(d)(4)
Definitions	.1001(a)	Barrels:	242()(4)
Exposure, Permissible	.1001(c)	Guarding	.212(a)(4)
Fibers Exposure, Permis- sible.	.1001(b)	Basket Derricks: (see Derricks) Bathing Facilities:	.181
Hazard Communication	.1001(j)	Labor Camps	.142(f)
Housekeeping	.1001(k)	Battery Changing and Charging	.178(g), .305(j)(7)
Hygiene Facilities and Prac-	.1001(i)	Bearings	.219(j), (p)(3)
tices.	(/	Belts:	- 0// (1/(-/
Medical Surveillance	.1001(I)	Definitions	.211(f)(1)-(3)
Measurements	.1001(e)	Manlifts	.68(c)(1)
Medical Examinations	.1001(j)	Power Transmission Appa-	.219(e)(1), (o)(3),
Monitoring	.1001(d)	ratus.	(p)(6)
Personal Protective Equip-	.1001(h)	Bench and Floor Stands Guard-	.215(b)(3)
ment. Recordkeeping	.1001(m)	ing. Benzene	.1028
Regulated Areas	.1001(iii)	Communication of benzene	.1028 .1028(j)
Respiratory protection	.1001(e)	hazards to employees.	020(j)
Special Clothing	.1001(g)	Exposure monitoring and	.1028(e)
Waste Disposal	.1001(h)(2)	measurement.	
Atmospheric Contaminants: (see	''''	Medical surveillance	.1028(i)
Air Contaminants)		Methods of compliance	.1028(f)
Atmospheric Tanks	1.106(b)(1)(iii)	Observation of monitoring	.1028(I)

SUBJECT INDEX FOR 29 CFR PART 1910—OC-CUPATIONAL SAFETY AND HEALTHSTANDARDS—Continued

TIERETTIOTAINDANDO CONTINU		TIEAETHOTAINDANDO CONTINU	200
Subject term	Section No.	Subject term	Section No.
Permissible exposure limit	.1028(c)	Bloodborne pathogens	.1030
Protective clothing and	.1028(h)	Effective dates	.1030(i)
equipment.	` '	Engineering and work-prac-	.1030(d)(2)
Recordkeeping	.1028(k)	tice controls.	
Regulated areas	.1028(d)	Housekeeping	.1030(d)(4)
Respiratory protection	.1028(g)	Laboratories and production	.1030(e)
Benzidine	.1003	facilities, HIV and	
Area requirements	.1003(c)	HBVresearch.	
Closed system oper-	.1003(c)(2)	Personal protective equip-	.1030(c)(2)(ii),
ation.	11000(0)(2)	ment.	(d)(2)(i), (3)
Isolated systems	.1003(c)(1)	Recordkeeping	.1030(f)(6), (h)
Maintenance and de-			
contamination activi-	.1003(c)(5)	Training	.1030(e)(5),
		\/accinations_LID\/	(g)(2)
ties.	4000(-)(0)	Vaccinations, HBV	.1030(f)
Open-vessel system op-	.1003(c)(3)	Warning labels an signs	.1030(g)(1)
_ erations.		Blotters	.215(c)(1)(v),
Transfer from a closed	.1003(c)(4)		(c)(6), (d)(5)
operation.		Board Drop Hammers	.218(e)(2)
Medical surveillance	.1003(g)	Boatswain's Chair Scaffolds	.28(j)
Examinations	.1003(g)(1)	Employee Protection	.28(j)(4)
Records	.1003(g)(2)	Fiber Ropes	.28(j)(2)
Regulated area require-	.1003(d)	Life Belts	.28(j)(4)
ments.	\	Roof Irons, Hooks	.28(j)(6)
Contamination control	.1003(d)(4)	Seat Slings	.28(j)(3)
Emergencies	.1003(d)(2)	Size	.28(j)(1)
Hygiene facilities and	.1003(d)(3)	Tackle	.28(j)(5)
practices.	1003(u)(3)	Boom Guards:	.20(j)(3)
Reports	.1003(f)	Cranes	.180(j)(2)
		Derricks	
Incidents	.1003(f)(2)		.181(j)(5)(ii)
Operations	.1003(f)(1)	Booms, Derricks	.181(i)(6)
Signs, information, and train-	.1003(e)	Boring Machines	.213(I)
ing.	4000()(0)	Brakes:	0.40(0)(4)
Container contents	.1003(e)(2)	Bandsaws	.213(j)(1)
identification.	4000()(0)	Bridges	.179(f)(4), (6)
Lettering	.1003(e)(3)	Control	.179(f)(3)
Prohibited statements	.1003(e)(4)	Cranes	.179(f)
Signs	.1003(e)(1)	Friction, Power Presses	.217(b)(2)
Training and indoctrina-	.1003(e)(5)	Hoists	.179(f)(1)
tion.		Holding	.179(f)(2)
Beryllium	.1000, Table Z-2	Industrial Trucks	.178(g), (h),
Bins, Bulk Storage of Explosives	.109(g)(4)		(m)(5)
Biological Hazards Signs and	.145(e)(4), (f)(8)	Manlifts	.68(c)(1)(i)
Tags.		Power Control	.179(f)(3)
Blades Exposure	.212(a)(5)	Trolleys	.179(f)(4), (5)
Blankets, Rubber Insulating	.137 ` ` `	Brazing: (see also Welding)	.252
Blasting Agents (see also Explo-	.109(g), (k) (1),	Definitions	.251
sives and Blasting Agents).	(2), .119	Standards Sources	.256
Bulk Delivery	.109(g)(3), (h)(4)	Breast Derricks: (see also Der-	.181(a)(4)
Bulk Storage Bins	.109(g)(3), (11)(4)	ricks).	σ.(α)(¬)
	.103(g)(4)	Bricklayers' Square Scaffolds	28(1)
Effective Dates		Bridge Bumpers, Cranes	.28(I) .179(e)(2)
Mixing, Fixed Location	.109(g)(2), (h)(3)		
Mixing Vehicles	.109(g)(3), (h)(4)	Bridge Plates: (see also	.30(a)
Slurries	.109(h)	Dockboards).	
Standards Sources	.115	Buffing: (see Grinding, Polishing	
Storage	.109(g)(5)	and Buffing)	
Transportation	.109(g)(6)	Building Maintenance Powered	.66
Use	.109(g)(7)	Platforms.	
Water Gels	.109(h)	Buildings, Sawmills	.265(c)
Bleaching:	' '	Bulk Delivery:	1
Pulp and Paper Mills	.261(h)	Blasting Agents	.109(g)(3), (h)(4)
Textiles		Explosives	
rexules	.202(p)	Exhinaises	1.109(11)(4)

TIERETHOTANDANDO CONTINO		TIEAETHOTAINDANDO CONTINO	
Subject term	Section No.	Subject term	Section No.
Bulk Oxygen Systems	.104	Permissible Exposure Limits	.1051(c)
Accessibility	.104(b)(2)(ii)	Exposure Monitoring	.1051(d)
Cleaning	.104(b)(8)(i)	Regulated Areas	.1051(e)
Clear Zone	.104(b)(10)(ii)	Methods of Compliance	.1051(f)
Containers	.104(b)(4), (6)	Exposure Goal Program	.1051(g)
Gaseous	.104(b)(4)(iii)	Respiratory Protection	.1051(ȟ)
Liquid	.104(b)(4)(ii)	Protective Clothing and	.1051(i)
Dikes	.104(b)(2)(v)	Equipment.	
Distances from Hazards	.104(b)(3)	Emergency Situations	.1051(j)
Combustible Liquids	.104(b)(3)(vii),	Medical Screening and Sur-	.1051(k)
•	(viii)	veillance.	
Combustible Materials	.104(b)(3)(x)	Communication of BD Haz-	.1051(I)
Combustible Structures	.104(b)(3)(ii)	ards to Employees.	
Congested Areas	.104(b)(3)(xiii)	Recordkeeping	.1051(m)
Fire Resistant Struc-	.104(b)(3)(iii)	Cabinets, Flammable and Com-	.106(d)(3)
tures.		bustible Liquid storage.	
Flammable Gases	.104(b)(3)(ix)	Size	.106(d)(3)(i)
Flammable Liquids	.104(b)(3)(v), (vi)	Fire resistance	.106(d)(3)(ii)
Openings	.104(b)(3)(iv)	Cabs:	
Slow-Burning Materials	.104(b)(3)(xi)	Cranes	.179(c), (o)(2);
Electrical Wiring	.104(b)(8)(ix)		180(i)(3)
Firewalls	.104(b)(3)(viii)	Derricks	.181(j)(6)
Fittings	.104(b)(5)	Cadmium	.252(c)(9)
Inspection	.104(b)(10)(i)	Airborne Concentration	.1027(c)
Installation	.104(b)(8)(iv)	Compliance	.1027(f)
Joints	.104(b)(8)(ii)	Confined Spaces	.252(c)(9)(ii)
Leakage	.104(b)(2)(iii)	Emergency Situations	.1027(h)
Liquid Oxygen Vaporizers	.104(b)(7)	Exposure, Permissible	.1027(c)
Grounding	.104(b)(7)(iv)	Hazard Communication	.1027(m)
Location	.104(b)(2)	Housekeeping	.1027(k)
Maintenance	.104(b)(10)	Hygiene Areas and Prac-	.1027(j)
Marking	.104(b)(8)(viii)	tices.	
Operating Instructions	.104(b)(9)	Indoors	.252(c)(9)(i)
Piping	.104(b)(5)	Medical Surveillance	.1027(I)
Placarding	.104(b)(8)(viii)	Monitoring	.1027(d)
Safety Relief Devices	.104(b)(6), (7)(ii)	Personal Protective Equip-	.1027(i)
All Containers	.104(b)(6)(i)	ment.	400=(1)
ASME Containers	.104(b)(6)(iii)	Clothing	.1027(i)
DOT Containers	.104(b)(6)(ii)	Recordkeeping	.1027(n)
Security	.104(b)(8)(vi)	Regulated Areas	.1027(e)
Storage Containers	.104(b)(4), (6)	Respiratory protection	.1027(g)
Testing	.104(b)(8)(v)	Warning Labels	.252(c)(1)(v),
Tubing	.104(b)(5)	Calcium Carbide:	050()(0)
Vaporizers	.104(b)(7)	Indoors	.253(g)(2)
Ventilation	.104(b)(3)(xii)	Packaging	.253(g)(1)
Venting	.104(b)(8)(vii)	Storage	.253(g)(2), (3)
Bulk Plants, Flammable and	.106(f)	Calenders Rubber and Plastics Indus-	.262(ee)
Combustible Liquids.	106(f)(2)		
Buildings	.106(f)(2)	try:	216(a)
Drainage	.106(f)(7)	Alarms Location Protection	.216(g)
Electrical Equipment	.106(f)(5)	Safety Controls	.216(d)(2) .216(c)
Fire Protection	.106(f)(8)		
Ignition Sources	.106(f)(6)	Stopping Limits	.216(f)(1), (3)
Liquid Storage	106(f)(1)	Switches, Trip and	.216(e)
Loading	.106(f)(3)	Emergency. Textiles	.262(ee)
Waste Disposal	.106(f)(7)	Canisters, Gas Mask: (see Gas	.202(88)
Wharves	.106(f)(4)		
Bumpers: Bridge	.179(e)(2)	Mask Canisters, Respirators) Cantilever Gantry Cranes: (see	
Trolley	179(e)(2) 179(e)(3)	Gantry Cranes (see	
1,3 Butadiene:.	.113(6)(0)	Carpenters' Bracket Scaffolds	28(k)
1,0 Datadiono	'	Carponiolo Didonet Codiloldo	O(N)

SUBJECT INDEX FOR 29 CFR PART 1910—OC-CUPATIONAL SAFETY AND HEALTHSTANDARDS—Continued

HEALTHSTANDARDS—Continu	iea	HEALTHSTANDARDS—Continu	iea
Subject term	Section No.	Subject term	Section No.
Bracket Attachment	.28(k)(2)	Maintenance and de-	.1003(c)(5)
Bracket Dimensions	.28(k)(1)	contamination activi-	
Employee Protection	.28(k)(3)	ties.	
Guardrails	.28(k)(5)	Open-vessel system op-	.1003(c)(3)
Platform Size	.28(k)(4)	erations.	
Caustics	.262(00)	Transfer from a closed	.1003(c)(4)
Emergency Showers	.261(g)(18)(i)	operation.	
Pipeline Identification	.261(h)(3)(vi)	Medical surveillance	.1003(g)
Caution Signs and Labels	.145(c)(2), (d)(4)	Examinations	.1003(g)(1)
Asbestos	.1001(g)	Records	.1003(g)(2)
Fluorides	.252(c)(1)(iv)	Regulated area require-	.1003(d)
		ments.	. ,
Ionizing Radiation	.96(e), (g), (h)	Contamination control	.1003(d)(4)
Welding	.252(c)(1)(iv)	Emergencies	.1003(d)(2)
eiling Workers' Scaffolds: (see	.28(o)	Hygiene facilities and	.1003(d)(3)
also Plasterers'Scaffolds).		practices.	1.000(0)(0)
hain Guarding	.219(f)	Reports	.1003(f)
hange Rooms:		Incidents	.1003(f)(2)
Asbestos	.1001(d)(4)	Operations	.1003(f)(2)
Drying Facilities	.141(f)	Signs, information, and train-	.1003(i)(1)
Separate Facilities	.141(e)		.1003(e)
harge Initiation	.109(e)(4)	ing.	1002(2)(2)
hemical Plants: (see also Refin-	.106(i) ´	Container contents	.1003(e)(2)
eries, Chemical Plants		identification.	4000()(0)
andDistilleries).		Lettering	.1003(e)(3)
Chemicals, hazard communica-	.1200	Prohibited statements	.1003(e)(4)
tion.	.1200	Signs	.1003(e)(1)
hemicals, hazardous; occupa-		Training and indoctrina-	.1003(e)(5)
tional exposure in laboratories:		tion.	
	1450(0)	Chute Openings	.23(a)(2)
Chemical Hygiene Plan	.1450(e)	Circular Resaws	.213(e)
Exposure determination,	.1450(d)	Circular Saws	.213(f)
monitoring.	4.450(1.)	Arbors	.213(s)(4)
Hazard identification	.1450(h)	Portable	.243(a)(1)
Hygiene recommendations	.1450, App. A	Clean Air, Spray Finishing	.94(c)(7)
Medical consultations and	.1450(g)	Cleaning:	
examinations.		Air Receivers	.169
Permissible exposure limits	.1450(c)	Bulk Oxygen Systems	.104(b)(8)(i)
Recordkeeping	.1450(j)	Compressed Air	.242(b)
Respirator use	.1450(i)	Powder Coatings	.107(I)(4)(i)
Training	.1450(f)	Powered Platforms	.66(e)(7)
chemicals, highly hazardous;	.119	Respirators	.134(f)(3)
process safety management.		Solvents	.107(g)(5)
Chemicals, toxic and reac-	.119, App. A	Spray Booths	.107(b)(9)
tive, threshold list.	-, 11	Spraying Operations	.107(g)(2)
Compliance guidelines	.119, App. A	Cleaning Compounds	.252(c)(11)
Contractor, employer re-	.119(h)		
sponsibilities.		Degreasing	.252(c)(11)(ii)
Emergency planning and re-	.119(h)	Manufacturer's Instructions	.252(c)(11)(i)
	. 113(11)	Cleaning Solvents:	407(-)(5)
sponse.	110(=)	Spraying	.107(g)(5)
Hot work (welding) permits	.119(n)	Clear Zones:	
Trade secrets	.119(p)	Bulk Oxygen Systems	.104(b)(10)
Training	.119(g)	Industrial Plants	.106(e)(9)(iv)
hicago Boom Derricks: (see	.181	Liquefied Hydrogen Systems	.103(c)(5)(ii)
also Derricks).		Processing Plants	.106(h)(8)(iv)
chicken Ladders: (see also	.28(t)	Clearances:	,
Crawling Boards).		Cranes	.179(b)(6),
is-Chloromethyl ether	.1003		.180(j)(1)
	.1003(c)	Derricks	.181(j)(5)
Area requirements			
Area requirements Closed system oper-			
Area requirements Closed system oper- ation.	.1003(c)(2)	Fixed Ladders Back	.27(c) .27(c)(4)

SUBJECT INDEX FOR 29 CFR PART 1910—OC-CUPATIONAL SAFETY AND SUBJECT INDEX FOR 29 CFR PART 1910—OC-CUPATIONAL SAFETY AND HEALTHSTANDARDS—Continued

HEALTHSTANDARDS—Continued

HEALTHSTANDARDS—COILLING	ieu	HEALTHSTANDARDS—COILLING	ieu
Subject term	Section No.	Subject term	Section No.
Grab BarsHatch Covers	.27(c)(5)	Physical Hazards, Colors	.144(a), .145(d)(2)
Step-Across Distance	.27(c)(7)	Respirators	.134(g)(6)
	.27(c)(6)	Standards Sources	.154(g)(0)
With Cages or Baskets	.27(c)(3)	Stop	.144(a)(1)(iii)
Without Cages or Wells	.27(c)(2)	Combustible Dusts, Trucks Used	
Manlifts	.68(b)(11)		.178(c)(2)(vi) .106
Spraying Discharges	.107(d)(8)	Combustible Liquids: (see Flam- mable and	.100
Stairs	.24(i)		
Clothing, Protective: (see also	.252(b)(3), .132	CombustibleLiquids).	111
Personal Protective Equip-		Effective Dates	.114
ment).		Standards Sources	.115
Asbestos	.1001(d)(3)	Combustible Materials:	050(-)(0)
Body	.156(e)(3)	Welding	.252(a)(2)
Electrical	.137	Communicable Diseases Report-	
Eye	.133, .156(e)(5)	ing:	4.40(1)
Face	.133,.156(e)(5)	Labor Camps	.142(I)
Fire brigade	.156	Communications, Powered Plat-	.66(e)(11)(vi)
Footwear	.136,.156(e)(2)	forms.	" >
Goggles	.133	Compressed Air, Cleaning	.242(b)
Hand	.156(e)(4)	Compressed Air Equipment: (see	
Head		also Compressed Gas Equip-	
	.135, .156(e)(5)	ment)	
Helmets	.135	Air Receivers	.169
Leg	.156(e)(3)	Compressed Gas Cylinders: (see	.253(a)(2)
Rubber	.137	also Compressed Gases).	
Storage	.107(g)(4)	Approval	.252(b)(1)
Welders	.252(b)(3)	Inspection	.101(a)
Clutches	.217(b)(3), (7)	Manifolding	.253(c)
Definition	.180(a)(19)	Markings	.253(b)(1)
Power Transmission Appa-	.219(k)	Operating Procedures	.253(b)(5)
ratus.		Oxygen Manifolds	.253(c)(2), (3)
Coatings, Spray:		Public Protection	.101(c),
Dual Component	.107(m)		.252(a)(8)
Organic Peroxide	.107(m)	Safety Relief Valves	.101(c)
Powder	.107(l)	Standards Sources	.170
Undercoatings	.107(k)	Storage	.253(b)(2)–(4)
Collars	.219(i)	Compressed Gas Equipment:	.200(b)(2) (4)
Coke oven emissions	.1029	(see Compressed Gas Cyl-	
Employee information and	.1029(k)	inders)	
training.		Compressed Gases: (see also	.101
Exposure monitoring and	.1029(e)	Compressed Gases. (see also Compressed Gas Cylinders).	.101
measurement.	1.020(0)		444
Hygiene facilities and prac-	.1029(i)	Effective Dates	.114
tices.	.1023(1)	Handling	.101(b)
Medical surveillance	.1029(j)	Safety Relief Devices	.101(c)
Methods of compliance	.1029(f)	Standards Sources	.115
		Storage	.101(b)
Observation of monitoring	.1029(n)	Conductors: (see also Electric	
Permissible exposure limit	.1029(c)	Wiring)	4=0()(4)(1) (0)
Protective clothing and	.1029(h)	Cranes	.179(g)(1)(iv), (6)
equipment.	40000	General Wiring	.305(f)
Precautionary signs and la-	.1029(I)	Confined Spaces, Hazardous	.120(b)(4)(ii)(l),
_ bels.		work.	(c)(3)
Recordkeeping	.1029(m)	Electrical safety-related work	.333(c)(5)
Regulated areas	.1029(d)	practices.	
Respiratory protection	.1029(g)	Confined Spaces:	
Color Codes:		Atmospheric testing flow	.146, App. B
Air Contaminants	.134(g)(6)	charts.	
Danger	.144(a)(1)(ii),	Attendant duties	.146(i)
•	.145((d)(2)	Authorized entrant duties	.146(h)
Effective Dates	.149	Entry supervisor duties	.146(i)
Gas Mask Canisters	-	Flow chart, decisions	
	- (3/(-/	,	- v interes

SUBJECT INDEX FOR 29 CFR PART 1910—OC-CUPATIONAL SAFETY AND HEALTHSTANDARDS—Continued

Subject term	Section No.	Subject term	Section No.
Instruction of employees re-	.21(b)(6)	Reinstallation	.110(d)(5)
lating to.		Safety Relief Devices	.110(d)(4)
Permit samples	.146, App. D	Valves	.110(d)(3)
Program examples	.146, App. C	Original Testing	.110(b)(4)
Rescue and emergency	.146(k)	Piping	.110(b)(8), (d)(3),
services.			(e)(6), (h)(10),
Sewer system entry	.146, App. E		(h)(9)
Training	.146(g)	Pressure Design	.110(d)(2), (e)(3)
Welding and Cutting	.353(b), .352(g)	Safety Relief Devices	.110(b)(10),
Containers: (see also Tank Stor-			(c)(7), (d)(4),
age, Portable)			(e)(7), (h)(4)
Ammonium Nitrate	.109(i)(3)	Tubing	.110(b)(8), (e)(6)
Bulk Oxygen Systems	.104(b)(4), (6)	Valves	.110(b)(7), (c)(6),
Gaseous	.104(b)(4)(iii)		(d)(3), (e)(5),
Liquid	.104(b)(4)(ii)		(h)(9)
Flammable and Combustible	.106(d)	Vaporizers	.110(b)(11),
Liquids.	400(1)(0)	NA	(d)(17), (e)(8)
Design	.106(d)(2)	Welding	.110(b)(4)
Bulk plants, storage	.106(f)	Controllers:	470(-)(0)
Industrial plants, stor-	.106(e)(2)(ii)	Cranes	.179(g)(3)
age.	400(=)(4)	Conveyors:	262(4)(7) (;)(7)
Service stations, stor-	.106(g)(1)	Bakeries	.263(d)(7), (i)(7)
age.	106(b)(4)	Electrostatic Spraying	.107(h)(7)
Processing plants Gaseous Hydrogen Systems	106(h)(4)	Forging MachinesSawmills	.218(j)(3)
Guarding	.103(b)(1)(i) .212(a)(4)	Spray Booths	.265(c)(18) .107(b)(7)
Liquified Hydrogen Systems		Corrosion Protection:	.107(0)(7)
Liquilled Hydrogen Systems Liquefied Petroleum Gases	.103(c)(1)(i) .110	Piping, Valves and Fittings	.106(c)(5)
Spraying	.107(e)(3), (5)	Storage Tanks	.106(b)(1)(vi)
Welding, Gas	.253(a), (b)	Underground Tanks	.106(b)(1)(iii)
Containers, Liquefied Petroleum	.110	Cotton Dust	.1043
Gases.		Counterbalances	.217(b)(9)
Accessories	.110(b)(7); (c)(6);	Counterweights:	
	(d)(3), (8);	Cranes	.180(i)(2)
	(e)(5)	Covers, Openings:	
Awaiting Use or Resale	.110(f)	Working Surfaces	.22(e);23(a)(1),
Capacity	.110(d)(6), (h)(5)		(3)(i), (5), (6),
Charging Plants	.110(d)(13)		(8)(ii), (9)
Construction	.110(b)(3)	Cranes:	
Cylinder Systems	.110(c)	Crawler	.180
Accessories	.110(c)(6)	Definitions	.179(a)
Indoor	.110(c)(5)	Effective Dates	.179(b)(2),
Markings	.110(c)(2)		.180(b)(2),
Outdoor	.110(c)(4)		.182
Valves	.110(c)(6)	Electric	.306(b)
Filling Densities	.110(b)(12)	Gantry	.179
Fire Protection	.110(d)(14)	Locomotive	.180
Fittings	.110(b)(8); (e)(6);	Overhead	.179
	(h)(7), (9)	Pulp and Paper Mills	.261(c)(8)
Hoses	.110(b)(9)	Standards Sources	.183
Industrial Plants	.110(d)(12)	Truck	.180
Installation	.110(e)(4), (h)(6)	Crawler Cranes: (see also Crawl-	.180
Lighting	.110(d)(16)	er, Locomotive and Truck	
Location	.110(b)(6), (f)(5)	Cranes).	100
Markings	.110(b)(5), (c)(2)	Crawler, Locomotive and Truck Cranes.	.180
Non-DOT Containers	.110(d)		190(;)(2)
Accessories	.110(d)(3)	Cabs	.180(i)(3)
CapacityInstallation	.110(d)(6) .110(d)(7)	Electric Power Lines Fire Extinguishers	.180(j)
Pipes	.110(d)(7) .110(d)(3)	Inspections	.180(i)(5) .180(d)
Pressure, Design		Frequent	
1 1000010, D001911	(u)(<i>L</i>)	rioquoni	

HEALTHSTANDARDS—Continued

SUBJECT INDEX FOR 29 CFR PART 1910—OC-CUPATIONAL SAFETY AND SUBJECT INDEX FOR 29 CFR PART 1910—OC-CUPATIONAL SAFETY AND HEALTHSTANDARDS—Continued

Subject term	Section No.	Subject term	Section No.
Idle (Irregular)	.180(d)(5)	Decorations:	
Initial	.180(d)(1)	Egress	.37(I)
Periodic	.180(d)(4)	Explosives	.37(I)
Records	.180(d)(6)	Decorators' Scaffolds: (see also	.28(o)
Ropes	.180(g)	Plasterers' Scaffolds).	
Load Handling	.180(h)	Degreasing:	
Load Ratings	.180(c)	Cleaning Compounds	.252(c)(11)(ii)
Maintenance	.180(f)	Derricks:	404(0(0)
Refueling	.180(i)(4)	Adjustments	.181(f)(3)
Rope Inspection	.180(g)	Cabs	.181(j)(6)
Standards Sources	.183	Electric Power Lines	.181(j)(5)
Swinging Locomotives	.180(i)(6)	Fire Extinguishers	.181(j)(3)
Testing	.180(e)	Guards Hooks	.181(j)(1) .181(j)(2)
Crawling Boards	.28(t)	Inspections	.181(d) and (g)
Crosscut Table Saws	.213(d)	Load Handling	.181(i) and (g)
Cup Wheels	.243(c)(2)	Load Ratings	.181(c)
Flaring-Cup, Type 11	.241(b)(8)	Maintenance	.181(f)
Straight-Cup, Type 6	.241(b)(9)	Operations	.181(h)
Straight, Type 1	.241(b)(10)	Refueling	.181(i)(4)
Curing Apparatus: (see Drying,		Repairs	.181(f)(3)
Curing and Fusion Apparatus)		Rope Inspections	.181(g)
Cutting: (see also Welding)	.252	Standards Sources	.183
Containers	.252(a)(3)	Testing	.181(e)
	.251	3,3'-Dichlorobenzidine (and its	.1003
Ventilation	.252(c)	salts).	******
Cutting-Off Machines	.215(b)(5)	Area requirements	.1003(c)
	.219(k)(1)	Closed system oper-	.1003(c)(2)
	.213(g)	ation.	
Cylinders, Welding Gas	.253(b)	Isolated systems	.1003(c)(1)
Manifolding	.253(c)	Maintenance and de-	.1003(c)(5)
Operating Procedures	.253(b)(5)	contamination activi-	
Storage	.253(b)(2)–(4)	ties.	
Cylindrical Grinders	.215(b)(4)	Open-vessel system op-	.1003(c)(3)
Danger:		erations.	
Color Codes	.144(a)(1)(ii)	Transfer from a closed	.1003(c)(4)
	.145(c)(1), (d)(2)	operation.	
Tag	.145(f)(5)	Medical surveillance	.1003(g)
Dates, Effective: (see Effective		Examinations	.1003(g)(1)
Dates)		Records	.1003(g)(2)
DBCP (1,2–Dibromo 3–	.1044	Regulated area require-	.1003(d)
Chloropropane).	4044(')	ments.	
Emergency situations	.1044(i)	Contamination control	.1003(d)(4)
Employee information and	.1044(n)	Emergencies	.1003(d)(2)
training.	4044(6)	Hygiene facilities and	.1003(d)(3)
Exposure monitoring	.1044(f)	practices.	1000/0
Housekeeping	.1044(k)	Reports	.1003(f)
Hygiene facilities and prac- tices.	.1044(I)	Incidents	.1003(f)(2)
Medical surveillance	.1044(m)	Operations	.1003(f)(1)
	` '	Signs, information, and train-	.1003(e)
Methods of compliance Notification of use	.1044(g)	ing.	4000(-)(0)
	.1044(d) .1044(q)	Container contents	.1003(e)(2)
Permissible exposure limit	.1044(q)	identification.	1003(0)(3)
Protective clothing and	.1044(c) .1044(j)	Lettering	.1003(e)(3)
equipment.	.10 44 (J)	Prohibited statements	.1003(e)(4) .1003(e)(1)
	.1044(p)	Signs Training and Indoctrina-	.1003(e)(1)
Recordkeeping		tion.	.1003(8)(3)
	.1044(e) .1044(h)	-:	.217(d)
	.1044(fi) .1044(o)	Dies Changing	.217(a) .218(h)(5)
	.1044(0) .243(a)(2)	Fastening	

SUBJECT INDEX FOR 29 CFR PART 1910—OC-CUPATIONAL SAFETY AND HEALTHSTANDARDS—Continued

Subject term	Section No.	Subject term	Section No.
Guide Post Hazards	.217(d)(4)	Fire Protection	.125(f)
Handling	.217(d)(3), (8)	Flow Coating	.126(b)
Requirements	.217(d)(1)	Hardening	.126(a)(1)(i),(ii)
Scrap:		Heating	.125(g)
Ejecting	.217(d)(2)	Ignition Sources	.125(e)
Handling	.217(d)(3)	Inspections	.124(j)(1),(3)
Selling	.217(d)(9)	Liquid Storage	.125(e)(2)
Stroke	.217(d)(6)	Maintenance	.125(e)(4)
Tonnage	.217(d)(6)	Overflow Pipes	.125(b)
Unitized Tooling	.217(d)(5)	Sprinklers	.125(f)
Weight	.217(d)(6)	Tempering	.126(a)
Diesel Powered Trucks Dikes:	.178(b)(1)–(3)	Ventilation	.124(b),
	104(b)(2)(u)	Marning Ciana	.125(d)(2)
Bulk Oxygen Systems	.104(b)(2)(v)	Warning Signs	.125(e)(2)
Storage Tanks4-Dimethylaminoazobenzene	.106(b)(2)(vii), (c) .1003	Waste Cans Disposal Systems: (see Waste	.125(e)(4)(ii),(iii)
Area Requirements	.1003 .1003(c)	Disposal Systems)	
Closed System Oper-	.1003(c)(2)	Distances From Hazards:	
ation.	.1000(0)(2)	Ammonium Nitrate	.109(i)(5)
Isolated Systems	.1003(c)(1)	Bulk Oxygen Systems	.104(b)(3)
Maintenance and de-	.1003(c)(5)	Electrostatic Spraying	.107(h)(6)
contamination activi-		Explosives Storage	.109(c)
ties.		Ignition Sources, Separation	.107(c)(2)
Open-vessel System	.1003(c)(3)	Spray Booths, Separations	.107(b)(8)
Operations.		Distilleries: (see also Refineries,	.106(i)
Transfer from a closed	.1003(c)(4)	Chemical Plants and Distill-	
operation.		eries).	
Medical surveillance	.1003(g)	Distribution Plates:	
Examinations	.1003(g)(1)	Spray Booths	.107(b)(4)
Records	.1003(g)(2)	Dividers, Bakery Equipment	.263(f)
Regulated Area Require-	.1003(d)	Diving, Commercial	.401, .410, .411,
ments.	4000(1)(4)		.420–.427,
Contamination Control	.1003(d)(4)		.430, .440,
Emergencies	.1003(d)(2)	C-itifi-	.441
Hygiene facilities and practices.	.1003(d)(3)	Scientific	.401(iv), 402, Ap-
Reports	.1003(f)	Dockboards	pendix B .30(a)
Incidents	.1003(f)(2)	Dough Brakes, Manually Fed	.263(h)
Operations	.1003(f)(1)	Drag Saws	.213(r)
Signs, Information, and	.1003(e)	Drainage:	.210(1)
Training.		Bulk Plants	.106(f)(7)
Container Contents	.1003(e)(2)	Industrial Plants	.106(e)(3)(iii)
Identification.		Labor Camps	.142(a)
Lettering	.1003(e)(3)	Materials Handling	.176(d)
Prohibited Statements	.1003(e)(4)	Processing Plants	.106(h)(3)(ii)
Signs	.1003(e)(1)	Service Stations	.106(g)(7)
Training and Indoctrina-	.1003(e)(5)	Sprinkler Systems	.159(c)(7)
tion.		Storage Tanks	.106(b)(2)(vii)(c)
Dining Facilities: (see also		Drains:	400(1)(0)
Lunchrooms)	4.40/:\	Air Receivers	.169(b)(2)
Labor Camps	.142(i)	Dressing Rooms, Personnel	.141(e)
Dip Tanks: Application	.123–.126 .123(a)	Drips, Condensed Gas Drives—Belt, Rope and Chain	.110(d)(11)
Bottom Drains	.125(a) .125(c)	Drives—Deit, Nope and Ollain	.219(e), (g), (o)(3)
Construction	.124(a), .125(a)	Belt Tighteners	.219(e)(6)
Conveyors	.125(d),	Cone-Pulley Belts	.219(e)(5)
2511707010	.126(g)(2)	Horizontal Belts and Ropes	.219(e)(1)(i)
Covers	.125(g)(2)	Inclined Belts	.219(e)(3)
Electrical Ignition Sources	.125(e)(1)	Overhead Horizontal Belts	.219(e)(2)
Electrostatic Apparatus	.126(g)	Vertical Belts	.219(e)(3), (4)
Fire Extinguishers		Drums	.212(a)(4)
-	**		•

SUBJECT INDEX FOR 29 CFR PART 1910—OC-CUPATIONAL SAFETY AND CUPATIONAL SAFETY AND HEALTHSTANDARDS—Continued

HEALTHSTANDARDS—Continued

HEALTHSTANDARDS—COILLING	ieu	HEALTHSTANDARDS—COILLING	ieu
Subject term	Section No.	Subject term	Section No.
Dry Chemical Extinguishing Systems, Fixed.	.161	Mechanical Power Trans- mission Apparatus.	.221
Scope and Application Specific Requirements	.161(a) .161(b)	Mills and Calenders	.216(a)(1), (2); .220
Drying:	.101(5)	National Electrical Code	.309
Spraying Operations	.107(d)(12)	Nitrous Oxide	.114
Drying, Curing, and Fusion Ap-	.107(j)	Noise Exposure	.98
paratus.	10=(1)(0)	Nonionizing Radiation	.98
Adjacent System	.107(j)(3)	Nonwater Disposal Systems	.149
Alternate Use:	407(:)(4)	Occupational Health	.98
Permitted Prohibited	.107(j)(4)	Overhead and Gantry	.179(b)(2), .182
Conformance	.107(j)(2) .107(j)(1)	Cranes.	-(-)(-)
Powder Coatings	.107(J)(1)	Oxygen	.114
Spraying Rooms	.107(j)(2)	Physical Hazards Markings	.149
Dual Component Coatings	.107(m)	Powered Industrial Trucks	.182
Dust Hazards: Abrasive Blasting	.94(a)(2)	Powered Tools, Hand and Portable.	.245
Asbestos	.19, .93a	Pulp and Paper Mills	.261(n)
Employee Exposure	.1000(a)	Pulpwood Logging	.266(f)
Grain handling facilities	.272	Safety Color Codes	.149
Effective Dates:		Sanitation	.149
Abrasive Wheels	.220	Sawmills	.265(j)
Accident Prevention Signs	.149	Signs and Tags	.149
and Tags.		Spray Finishing	.114
Acetylene	.114	Standpipe and Hose Sys-	.165
Air Contaminants	.98	tems.	.100
Anhydrous Ammonia	.114	Ventilation	.98
Asbestos	.1001(b)(1), (2); .98	Woodworking	.220
Blasting Agents	.114	Egress Means: (see also Exits)	
Clothing, Protective	.138	Access to Exits	.37(f), (g), (j), (l)
Color Codes	.149	Alarms, Fire	.37(n)
Combustible Liquids	.114	Application	.36(a)
Compressed Gases	.114	Automatic Sprinkler Systems	.37(m)
Cooperage Machinery	.220	Definitions	.35
Crawler, Locomotive, and	.180(b)(2), .182	Discharge From Exits	.37(h)
Truck Cranes.	404(1)(0) 400	Elevation Changes	.37(j)
Derricks	.181(b)(2), .182	Employee Capacity	.36(c)
Dies	.217(d)(1) .114	Exit Arrangements	.37(e)
Dip Tanks Environmental Controls	.98, .149	Exit Capacity	.37(c), (d)
Explosives	.114	Exit Components	.37(a)
Federal Standards	.17	Exit Markings	.37(q)
Flammable Liquids	.114	Exit Width	.37(c)
Forging	.221	Exterior Exit Access	.37(g)
Guarding Machinery	.220	Furnishings and Decorations	.37(I)
Hand-Held Equipment	.245	General Requirements	.36
Hazardous Materials	.114	Headroom	.37(i)
Hydrogen	.114	Lighting	.36(b)(6)
Indoor Storage	.182	Maintenance	.37(k)
Ionizing Radiation	.98	Occupant Load	.37(d)
Labor Camps	.142(d)(7), .149(b)	Paints	.37(o)
Liquefied Petroleum Gases	.110(b)(19)(i),	Protective Enclosures	.37(b)
Liquolica i ottolodili Odoes	(i)(3); .11	Sprinklers	.37(d)(2), (m)
Machinery	.221	Standards Sources	.39
Machinery Guarding	.220	Workmanship	.37(k)
Materials Handling	.182	Electric controls, Mechanical	.217(b)(8)
Mechanical Power Presses	.220	Power Presses.	

SUBJECT INDEX FOR 29 CFR PART 1910—OC-CUPATIONAL SAFETY AND HEALTHSTANDARDS—Continued

TIERETTIOTAINDANDO CONTINO		TIEAETHOTANDARDO CONTINO	
Subject term	Section No.	Subject term	Section No.
Electric energy, hazardous; con-		Bulk Oxygen Systems	.104(b)(8)(ix)
trol of (see Lockout/tagout)		Bulk Plants	.106(f)(5)
Electric Equipment: (see Elec-		Cabinets	.305(b)
trical Wiring)	40=4 > 4 > 4 > 4	Capacitors	.305(i)(6)
Electric Ignition Sources: (see Ig-	.107(c), (d)(5)	Communications Systems	.308(e)
nition Sources).	407(-1)(5)	Conductors Cranes	.305(f)
Electric Motor Ignition Sources	.107(d)(5) .269	Data Processing Systems	.179(g), .306(b) .306(e)
Electric power generation, trans- mission, and distribution.	.209	Electrolytic Cells	.306(b)
Definitions	.269(x)	Elevators	.306(c)
Enclosed spaces	.269(e)	Emergency Systems	.308(b)
Fall protection	.269(g)(1)	Enclosures for Damp or Wet	.305(e)
Hazardous energy control	.269(d)	Locations.	
(Lockout/tagout).	, ,	Escalators	.306(c)
Ladders, platforms, steps,	.269(h)	Examination of Equipment	.303(b)(1)
etc.		Fire Protective Signaling Cir-	.308(d)
Live-line tools	.269(j)	cuits.	
Materials handling and stor-	.269(k)	Fittings	.305(b)
age.	000()	Fixture Wires	.305(i)
Mechanical equipment	.269(p)	Flexible Cords and Cables	.305(g)
Medical services and first	.269(b)	General requirements	.303
aid. Overhead lines	260(%)	Grounded and Grounding	.304(a)
Personal protective equip-	.269(q)	Conductors, Installation and Use.	
ment.	.269(g), (n)(4), (r)(2)(v),	Grounding	.304(f)
ment.	(r)(4)(ii)	Guarding Live Parts	.303(g)(2), (h)(2)
Power tools, hand and port-	.269(i)	Hand Spraying	.107(i)(5)
able.	.200(.)	Hazardous (Classified) Lo-	.307
Telecommunications facili-	.269(s)	cations.	
ties.		Heating Equipment	.306(g)
Testing and test facilities	.269(o)	High Voltage (Over 600	(3)
Training	.269(a)(2), (b)(1),	Volts):	
	(d)(2), (e)(2),	General	.308(a)
	(q)(3)(i),	Grounding	.304(f)(7)
	(r)(1)(vi)	Guarding	.303(h)(2)
Tree trimming, line-clear-	.269(r), (a)(1)(E)	Workspace	.303(h)(3), (h)(4)
ance.	000()(=)	Hoists	.306(b)
Water, work near	.269(w)(5)	Identification of Dis-	.303(f)
Electric Power Lines:	100(:)	connecting Means and	
Crane Operations Boom Guards	.180(j)	Circuits.	107(0)(4) (6)
Clearances	.180(j)(2) .180(j)(1)	Ignition SourcesIndustrial Plants	.107(c)(4), (6) .106(e)(7)
Notifying Owners	.180(j)(1)	Installation and Use of	.303(b)(2)
Overhead Wires	.180(j)(4)	Equipments.	.000(0)(2)
Derrick Operations	.181(j)(5)	Irrigation Machines	.306(i)
Boom Guards	.181(j)(5)(ii)	Lamps	.305(j)(1)
Clearances	.181(j)(5)(i)	Liquefied Hydrogen Systems	.103(c)(1)(ix)
Notifying Owners	.181(j)(5)(iii)	Liquefied Petroleum Sys-	.110(b)(17), (18),
Overhead Wires	.181(j)(5)(iv)	tems.	(h)(13)
Safety-related work	.333(c)(3)	Marking	.303(e)
practices.		Motors	.305(j)(4)
Electric Powered Trucks	.178(b)(4)–(7),	Moving Walks	.306(c)
	.120(g)(3)	Outline Lighting	.306(a)
Electric wiring:	400(')(0)	Outside Conductors	.304(c)
Ammonium Nitrate	.109(i)(6)	Overcurrent Protection	.304(e)
Appliances	.305(j)(3)	Panelboards	.305(d)
Approval	.303(a)	Portable Cables	.305(h)
Arcing Parts Attachment Plugs (Caps)	.303(d)	Powder Coatings Power–Limited Circuits	.107(I)(1) .308(c)
Boxes	.304(j)(2) .305(b)	Processing Plants	.106(h)(7)(iii)
Branch Circuits		Receptacles	
3.4			

HEALTHSTANDARDS—Continu	ou	HEALTHSTANDARDS—Continu	100
Subject term	Section No.	Subject term	Section No.
Remote Control Circuits	.308(c)	Location	.107(h)(3)
Services	.304(d)	Safe Distances	.107(h)(6)
Service Stations	.106(g)(5)	Supports	.107(h)(4)
Signaling Circuits	.308(c)	Ventilation	.107(h)(11)
Signs	.306(a)	Electrostatic Hand Spraying	.107(i)
Splices	.303(c)	Equipment.	
Spraying Operations	.107(c)(4), (6),	Application	.107(i)(1)
opia, ing operations illinini	(i)(1)–(5)	Approval	.107(i)(3)
Storage Batteries	.305(j)(7)	Conformance	.107(i)(2)
Storage Rooms	.106(d)(4)(iii)	Electrical Support Equip-	.107(i)(2)
Swimming Pools	.306(j)	ment.	.107(1)(4)
			407(:\(E\ (7\
Switchboards	.305(d)	Grounding	.107(i)(5)–(7)
Switches	.305(c)	Interlocks	.107(i)(8)
Transformers	.305(j)(5)	Powder Coatings	.107(I)(6)
Type F Powered Platforms	.66(c)(22)	Specifications	.107(i)(3), (4)
Type T Powered Platforms	.66(d)(6)	Spray Gun Grounding	.107(i)(5)
Welders	.306(d)	Ventilation	.107(i)(9)
Wiring Design and Protec-	.304	Elevating Work Platforms: (see	.67
tion.		Vehicle-Mounted	
Wiring Methods	.305(a)	WorkPlatforms).	
Work practices, safety-re-	.331335	Emergency Action Plan	.38(a)
lated.		Hazardous waste operations	.120(l)(1)(ii)
Working Space about Elec-	.303(g)(1), (h)(3),	and emergency response,	0(.)()()
tric Equipment.	(h)(4)	exemption.	
X–Ray Equipment	.306(f)	Highly hazardous chemicals,	.119(n)
			.119(11)
ectrical Installations	.301–.399	process safety manage-	
ectrical Protective Equipment	.137, .268(f)	ment.	004(1)(0)
Design	.137(a)	Emergency Lighting	.261(b)(2)
Care and use, in-service	.137(b)	Employee Alarm Systems	.165
ectrical safety-related work	.331–.335	Installation and Restoration	.165(c)
practices.		Maintenance and Testing	.165(d)
Confined spaces	.333(c)(5)	Manual Operation	.165(e)
Illumination	.333(c)(4)	Employee-Owned Protective	.132(b)
Ladders, portable	.333(c)(7)	Equipment.	()
Lockout and tags	.333(b),	Employee Protection: (see also	
	.335(b)(1)	Personal Protective Equip-	
Personal protective equip-	.333(c)(2),	ment)	
ment.	.335(a)	Egress	.36(c)
Portable electric equipment	.334(a)	Engine Room Guardrails	.219(k)(2)
Power lines, overhead	.333(c)(3)	Environmental Controls:	.213(K)(Z)
		Accident Prevention Signs	1.15
Training	.332		.145
ectromagnetic Radiation:	07(a)(4)	and Tags.	00
Definitions	.97(a)(1)	Air Contaminants	.93
Nonionizing Radiation	.97(a)	Asbestos	.93a
Protection Guide	.97(a)(2)	Effective Dates	.98, .149
Warning Symbol	.97(a)(3)	Labor Camps	.142
ectrostatic Apparatus: (see		Marking Physical Hazards	.144
also Electrostatic Apparatus,		Noise Exposure	.95
Fixed; Electrostatic Hand		Physical Hazards Markings	.144
Spraying Equipment)		Radiation:	
Powder Coatings	.107(I)(5)-(7)	lonizing	.96
ectrostatic Apparatus, Fixed	.107(h) ´ ` ´	Nonionizing	.97
Powder Coatings	.107(I)(5)	Safety Color Codes	.144
Spraying:	. (//-/	Sanitation	.141
Conformance	.107(h)(1)	Signs and Tags	.145
Conveyors	.107(h)(7)	Standards Sources	.99, .150
Fail-Safe Controls		Ventilation	.94
	.107(h)(9)		
Fire Protection	.107(h)(12)	Emergency Response, Haz-	.120
Grounding	.107(h)(5)	ardous Waste.	470(1)(0)
0 "			
GuardingInsulators		Equalizers, Crane Hoists Ethylene Oxide	

SUBJECT	INDEX	FOR	29	CFR	Part	1910—	Oc-
CUPATI	ONAL			SAFE	TY		AND
HEALTH	HSTAND	DARDS	S—(Contin	ued		

HEALTHSTANDARDS—COILLITU	ou .	HEALTHSTANDARDS—COILLING	
Subject term	Section No.	Subject term	Section No.
Ethyleneimine	.1003	Low-Velocity Tools	.243(d)(2)(ii)
Area requirements	.1003(c)	Maintenance	.243(d)(2)
Closed system oper-	.1003(c)(2)	Explosive character of fur-	.37(I) ^
ation.		nishings and decorations; oc-	.,
Isolated systems	.1003(c)(1)	cupancy use.	
Maintenance and de-	.1003(c)(5)	Explosives and Blasting Agents	.109
contamination activi-	()()	Blast Holes	.109(e)(3)
ties.		Bulk Delivery	.109(b)(4)
Open-vessel system op-	.1003(c)(3)	Charge Initiation	.109(e)(4)
erations.	* * * * *	Warning	.109(e)(5)
Transfer from a closed	.1003(c)(4)	Chemicals, highly haz-	.119
operation.	()()	ardous, process safety	.119
Medical surveillance	.1003(g)	management.	
	.1003(g)(1)	Effective Dates	111
	.1003(g)(2)		.114
Regulated area require-	.1003(d)	Hours of Transfer	.109(f)(5)
ments.	(-)	Loading	.109(e)(3)
Contamination control	.1003(d)(4)	Magazines	.109(c)(2)
Emergencies	.1003(d)(2)	Mixing Vehicles	.109(h)(4)
Hygiene facilities and	.1003(d)(3)	Piers	.109(f)
practices.		Pulpwood Logging	.266(c)(7)
Reports	.1003(f)	Railroad Cars and Stations	.109(f)
	.1003(f)(2)	Slurries	.109(h)
	.1003(f)(1)	Small Arms Ammunition	.109(j)
	.1003(r)(1)	Smoking	.109(e)(1)
ing.	.1000(0)	Standards Sources	.115
Container contents	.1003(e)(2)	Storage	.109(c), (f)(4)
identification.	.1000(0)(2)	Transportation	.109(d)
Lettering	.1003(e)(3)	Use	.109(e)
	.1003(e)(3)	Vessels	.109(f)
	.1003(e)(4)	Water Gels	.109(h)
Training and indoctrina-	.1003(e)(1)	Exposure:	. ,
tion.	.1003(e)(3)	Air Contaminants	.1000
Evacuation, Ionizing Radiation	.96(f)	Airborne Radioactive Mate-	.96(c)
Exhaust Air Filters, Spray Booths	.107(b)(5)	rial.	(-/
Exhaust Systems: (see also Ven-	.94(a)(4)	Asbestos	.1001(b)
tilation) Abrasive Blasting.	.54(a)(4)	Asbestos Fibers	.1001(b)
Grinding, Polishing, Buffing	.94(b)(4)	Limits (Tables G-1 to G-3)	.1000
Sawmills		Mineral Dusts	.1000
	.265(c)(20)	Minors	.96(b)(3), (c)(2)
Exhausts, Spraying Operations	.107(d) (3), (7), (9)	WIII 1010	(d)(2)(ii)
Exits: (see also Access, Egress)	(-)	Noise	.95
	.37(f)	Radiation Exposure	.96(b)
	.37(e)	Extension Ladders, Portable:	
	.37(c), (d)	Metal	.26(a)(2)
	.37(a)	Metal, Trestle	.26(a)(4)
	.37(h)	Wood	.25
	.37(i)	Wood, Trestle	.25(c)(3)(v)
	.37(j)	Extension Lamps, Cranes	.179(g)(7)
	.37(q)	Extractors	.262(y)
	.37(k)	Eye and Face Protection	.133
		Markings	.133(a)(4)
	.68(b)(8) .37(q)	Optical Corrections	.133(a)(3)
	.37(d) .37(b)	Protectors	.133(a)(2)
		Welding	.252(b)(2)
Explosive-Actuated Fastening Tools.	.243(d)	Face Protection: (see also Eye	.252(b)(2)
	244(a)		.133
Definitions	.241(a)	and Face Protection; Personal	
	.243(d)(3)	Protective Equipment).	
	.243(d)(2)(i)	Facilities, Labor Camps: (see	
Inspection	.243(d)(2)	Labor Camps, Temporary)	
Loads	.243(d)(3)	Fail-Safe Controls, Spraying	

HEALTHSTANDARDS—Continued		HEALTHSTANDARDS—Continued		
Subject term	Section No.	Subject term	Section No.	
Overhead and Gantry	.179(a)(40),	Explosives	.109(i)(7)	
Cranes.	(g)(3)(viii)	Flammable Liquids	.106(d)(7), (e)(5),	
Fan-Rotating Element	.107(d)(4)	. id.iiiidala Eiquida iiiiiiiiiii	(f)(8), (g)(9),	
Farm Vehicles, Anhydrous Am-	.111(g), (h)		(h)(6), (i)(5)	
monia.	(9), (11)	Industrial Plants	.106(e)(5)	
Fasteners	.243(d)(3)	Liquified Petroleum Gases	.110(e)(3)	
Fastening Tools	.243(d)	Liquilled i etrolediri Oases		
	.1001(b)	Land Fine Alaman	(f)(7), (h)(14)	
Fibers, Asbestos		Local Fire Alarms	.163	
Filling Densities, Liquefied Petro-	.110(b)(12)	Processing Plants	.106(h)(6)	
leum Gases.		Refineries	.106(i)(5)	
Filters, Spraying	.107(b)(5)	Service Stations	.106(g)(9)	
Fire Alarms: (see also Fire Pro-		Spray Booths	.107(f)	
tection)		Cleaning	.107(f)(3)	
Egress	.37(n)	Conformance	.107(f)(1)	
Fire Brigades	.156	Extinguishers, Portable	.107(f)(4)	
Fire Fighting Equipment	.156(d)	Valve Access	.107(f)(2)	
Organization	.156(b)	Storage Tanks	.106(d)(7)	
Protective Clothing	.156(e)(1)	Trucks	.178	
Body protection	.156(e)(3)	Fire Protection Equipment:		
Foot and Leg Protection	.156(e)(2)	Color Identification	.144(a)(1)	
Hand Protection	.156(e)(4)	Fire Brigades	.156(d)	
Head. Eve. Face Pro-	.156(e)(5)	Fire Resistance (Rating):	1100(0)	
tection.	.130(6)(3)	Inside Storage Rooms	.106(d)(4)(ii)	
	450(6)	Storage Cabinets		
Respiratory Protection	.156(f)		.106(d)(3)(ii)	
General Requirements	.156(f)(1)	Tank Supports	.106(b)(5)(ii)	
Positive-Pressure	.156(f)(2)	Fire Retardant Paints	.37(o)	
Breathing Apparatus.		Fire Watch, Welding	.252(a)(2)(iii)	
Selection and Distribution	.157(d)	Fireworks: (see Pytrotechnics)		
Training and Education	.156(c)	First Aid	.262(pp)	
Fire Prevention Plan	.38(b)	Eye Flushing	.151(c)	
Fire Detection Systems	.164	Labor Camps	.142(k)	
Installation and Restoration	.164(b)	Pulpwood Logging	.266(c)(1)(vii)	
Maintenance and Testing	.164(c)	Standards Sources	.153	
Number, Location, Spacing	.164(f)	Welding	.252(c)(13)	
Protection of Detectors	.164(d)	Fittings: (see Piping, Fittings and		
Response Time	.164(e)	Tubing; Piping, Valves and Fit-		
Fire Extinguishers		tings)		
Cranes	.179(c)(3), (i)(5),	Fixed Extinguishing Systems	.160, .161, .162,	
0.000	(o)(3)	3,	.163	
Derricks	.180(j)(5)	Dry Chemical Agent Sys-	.161	
Dip Tanks	.125(f)(2)(i)	tems.		
Explosives Transportation	.109(d)(2)(ii)	Gaseous Agent Systems	.162	
Powered working platforms		General Requirements	.160(b)	
	.66(f)(5)(ii)(l)			
Welding	.252(a)(2)(ii)	Total Flooding Systems	.160(c)	
Fire Extinguishers, Portable	.157	Water Spray and Foam Sys-	.163	
Exemptions	.157(b)	tems.		
General Requirements	.157(c)	Fixed Industrial Stairs: (see	.24	
Hydrostatic Testing	.157(f)	Stairs, Fixed Industrial).		
Inspection, Maintenance	.157(e)	Fixed Ladders: (see Ladders,	.27	
Testing.		Fixed).		
Selection and Distribution	.157(d)	Flammable and Combustible Liq-		
Training and Education	.157(g)	uids:		
Fire Prevention Plan	.38(b)	Bulk Plants	.106(f)	
Fire Protection:		Chemical Plants	.106(i)	
Ammonium Nitrate	.109(i)(7)	Container Marking, color	.144(a)(1)(ii)	
Blasting Agents	.109(i)(7)	codes.	V-7//	
Bulk Plants	.106(f)(4)(ix), (8)	Containers	.106(d)	
Chemical Plants	.106(i)(5)	Dip Tanks	.123–.126	
Definitions	.155	Distilleries	.125–.126 .106(i)	
Distilleries		Effective Dates		
Electrostatic Apparatus		Hazardous communication		
CIECHOSIANC ADDAIANIS	· . ((((()((Z)	mazaruous communication	1.1200	

SUBJECT INDEX	FOR 29 CFR PART	1910-Oc-
CUPATIONAL	SAFETY	AND
HEALTHSTAND	DARDS—Continued	

Subject term	TIERETTIOTAINDAINDO CONTINO	10 u	TIERETTIOTANDANDO CONTINU	aca
(f)(6), (g)(8), (b)(7)	Subject term	Section No.	Subject term	Section No.
Industrial Plants	Ignition Sources	.106(b)(6), (e)(6),	Floors:	
Industrial Plants	· ·	(f)(6), (g)(8),	Covers, Hinged	.23(a)(3)(i)
Industrial Plants			Open-Sided	
Piping, Valves and Fittings Pressure Vessels 106(b) 10(c) 10(c	Industrial Plants		Spray Booths	.107(b)(3)
Pressure Vessels				
Process safety management of highly hazardous chemicals. 106(h) 106(h) 106(h) 106(h) 106(h) 106(h) 107				
of highly hazardous chemicals. Processing Plants 106(h) Refineries 106(h) Refineries 106(g) Spray Finishing 107(e) Foot Pedals, Power Presses 217(b)(4) Foot Protection 130(m)(4) Foot Protectio				
Chemicals Processing Plants 106(h) Refineries 106(i) Service Stations 106(g) Spray Finishing 107 Foot Pedals, Power Presses 217(b)(4) 136 Foot Protection 136 Foot Prote		1.113		1202(0)(0)
Processing Plants 106(h) Refineries 106(l) Food Handling 120(lm)(4) 1				163
Refineries		400(1)		.100
Service Stations 106(g) 107 Foot Pedals, Power Presses 217(b)(4) 136 1	3	l ' '		141/b)
Spray Finishing		\ \ /	FOOD Handling	. , , ,
Storage and Handling			E . D . L . D . D	
Conformance	Spray Finishing	.107		
Containers	Storage and Handling	.107(e)		.136
Containers	Conformance	.107(e)(1)		
Hoses				
Grounding			Forging Hammers	.218(a)(3)
Liquid Heaters			Foot-Operated Devices	.218(b)(2)
Liquid Transfer 107(e)(4) Pipes 107(e)(6) Pump Relief 107(e)(6) Pump Relief 107(e)(8) Pump Relief 107(e)(2) Safety Relief Devices Spraying Containers 106(d) Storage Containers 106(b) (d) Storage Tanks 106(b)			Gravity	.218(e)
Direction			Air Lifts	.218(e)(1)
Pump Relief			Board Drop Hammers	
Pump Relief 107(e)(2) 107(e)(2) 107(e)(2) 107(e)(2) 107(e)(8) 10				
Safety Relief Devices Safety Relief Devices Spraying Containers Storage Containers Storage Containers 106(b) Storage Tanks 106(b) (d) Tank				
Sarety Relief Devices	Quantity	.107(e)(2)		
Spraying Containers	Safety Relief De-	.107(e)(8)		
Spraying Containers	vices.			
Standards Sources	Spraving Con-	.107(e)(5)		
Standards Sources 115 Forging Machines Area 30(b)		- (-/(-/		
Storage Containers		115		.30(b)
Storage Tanks				
Tanks				
Plammable Materials, Trucks Used.				
Used. Flanges, Abrasive Wheel Machinery. 215(a)(3), (c) Chinery. Balance 215(c)(3) Chinery. Ch				
Flanges, Abrasive Wheel Machinery.	,	.178(C)(Z)		.211(e)
chinery. Balance .215(c)(3) Hammers .218(a)(3), (b), (d), (e) Blotters .215(c)(1)(v), (c)(6), (d)(5) Lead Use .218(a)(2) Diameter Uniformity .215(c)(4) Maintenance .218(a)(2) Dimensions .215(c)(8) Presses .218(a)(2) Driving .215(c)(7) (f), (g) Finish .215(c)(7) (f), (g) Finish .215(c)(3) Rivet Making .218(i)(2) Maintenance .215(c)(9) Shot Blast .218(i)(2) Maintenance .215(c)(9) Shot Blast .218(i)(2) Recess .215(c)(9) Standards Sources .221 Repairs .215(c)(9) Standards Sources .221 Undercut .215(c)(1)(iv) Forging Presses .218(h) Types .215(c)(5) Fork Trucks: (see also Powered Industrial Trucks). .178 Flash Welding Equipment .255(d) .255(d)(1) Airborne Concentration .1048(c) Float Scaffolds .28(u) Compliance .1048(f)		0.45()(0) ()	Effective Dates	.220
Balance		.215(a)(3), (c)	Grinding	.218(j)(5)
Balance			Hammers	.218(a)(3), (b),
Blotters	Balance			(d), (e)
Diameter Uniformity	Blotters	.215(c)(1)(v),	Inspections	
Diameter Uniformity		(c)(6), (d)(5)		
Dimensions .215(c)(8) Presses .218(a)(3), (c), (f), (g) Driving .215(c)(7) (f), (g) Finish .215(c)(3) Rivet Making .218(i)(2) General Requirements .215(c)(1) Saws .218(j)(2) Maintenance .215(c)(9) Shot Blast .218(j)(4) Recess .215(c)(5) Standards Sources .221 Repairs .215(c)(9) Upsetters .218(h) Types .215(c)(5) Forging Presses .218(h) Types .215(c)(5) Fork Trucks: (see also Powered Industrial Trucks). 178 Flash Welding Equipment .255(d) .255(d)(2) Formaldehyde .1048 Ventilation .255(d)(2) Airborne Concentration .1048(c) Float Scaffolds .28(u) Compliance .1048(f) Floor Loading .22(d) Exposure, Permissible .1048(f) Floor Openings (Holes) .23(a) Hazard Communication .1048(m) Manilits .68(b) (5), (7) Housekeeping .1048(i)	Diameter Uniformity	.215(c)(4)		
Driving .215(c)(7) (f), (g) Finish .215(c)(3) Rivet Making .218(i)(2) General Requirements .215(c)(1) Saws .218(i)(2) Maintenance .215(c)(9) Shot Blast .218(j)(4) Recess .215(c)(5) Standards Sources .221 Repairs .215(c)(9) Upsetters .218(h) Types .215(c)(1)(iv) Forging Presses .218(h) Undercut .215(c)(5) Fork Trucks: (see also Powered Industrial Trucks). .178 Flash Welding Equipment .255(d) .255(d)(2) Formaldehyde .1048 Ventilation .255(d)(2) Airborne Concentration .1048(c) Float Scaffolds .28(u) Compliance .1048(f) Floor Loading .22(d) Emergencies .1048(k) Floor Openings (Holes) .23(a) Hazard Communication .1048(m) Manlifts .68(b) (5), (7) Housekeeping .1048(i) Housekeeping .1048(i) Hygiene Protection .1048(i) <	Dimensions	.215(c)(8)		
Finish .215(c)(3) Rivet Making .218(i)(2) General Requirements .215(c)(1) Saws .218(j)(2) Maintenance .215(c)(9) Shot Blast .218(j)(2) Recess .215(c)(5) Standards Sources .221 Repairs .215(c)(9) Upsetters .218(h) Types .215(c)(1)(iv) Forging Presses .218(f) Undercut .215(c)(5) Fork Trucks: (see also Powered .178 Flash Welding Equipment .255(d) Fork Trucks: (see also Powered .178 Fire Curtains .255(d)(2) Formaldehyde .1048 Ventilation .255(d)(2) Formaldehyde .1048(c) Float Scaffolds .28(u) Compliance .1048(f) Floor Loading .22(d) Emergencies .1048(k) Floor Openings (Holes) .23(a) Hazard Communication .1048(n) Manlifts .68(b) (5), (7) Housekeeping .1048(i) Flooring: (see also Floor Openings; Floors) Medical Surveillance .1048(i) <t< td=""><td>Driving</td><td>.215(c)(7)</td><td></td><td></td></t<>	Driving	.215(c)(7)		
General Requirements .215(c)(1) Saws .218(j)(2) Maintenance .215(c)(9) Shot Blast .218(j)(4) Recess .215(c)(5) Standards Sources .221 Repairs .215(c)(9) Upsetters .218(h) Types .215(c)(1)(iv) Forging Presses .218(f) Undercut .215(c)(5) Fork Trucks: (see also Powered Industrial Trucks). .178 Fire Curtains .255(d) Pormaldehyde .1048 Ventilation .255(d)(1) Airborne Concentration .1048(c) Float Scaffolds .28(u) Compliance .1048(f) Flooding, Tank Areas .106(b)(5)(vi) Emergencies .1048(k) Floor Loading .22(d) Exposure, Permissible .1048(k) Floor Openings (Holes) .23(a) Hazard Communication .1048(m) Manlifts .68(b) (5), (7) Housekeeping .1048(j) Hygiene Protection .1048(i) .1048(i) Medical Surveillance .1048(d)			Rivet Making	
Maintenance .215(c)(9) Shot Blast .218(j)(4) Recess .215(c)(5) Standards Sources .221 Repairs .215(c)(9) Upsetters .218(h) Types .215(c)(1)(iv) Forging Presses .218(f) Undercut .215(c)(5) Fork Trucks: (see also Powered Industrial Trucks). .178 Flash Welding Equipment .255(d) Industrial Trucks). .78 Fire Curtains .255(d)(2) Formaldehyde .1048 Ventilation .255(d)(1) Airborne Concentration .1048(c) Float Scaffolds .28(u) Compliance .1048(f) Flooring, Tank Areas .106(b)(5)(vi) Emergencies .1048(k) Floor Loading .22(d) Exposure, Permissible .1048(c) Floor Openings (Holes) .23(a) Hazard Communication .1048(m) Manlifts .68(b) (5), (7) Housekeeping .1048(i) Hygiene Protection .1048(i) Hygiene Protection .1048(i) Medical Surveillance .1048(d)				
Recess .215(c)(5) Standards Sources .221 Repairs .215(c)(9) Upsetters .218(h) Types .215(c)(1)(iv) Forging Presses .218(f) Undercut .215(c)(5) Fork Trucks: (see also Powered Industrial Trucks). .178 Flash Welding Equipment .255(d) Industrial Trucks). .78 Fire Curtains .255(d)(2) Formaldehyde .1048 Ventilation .255(d)(1) Airborne Concentration .1048(c) Float Scaffolds .28(u) Compliance .1048(f) Flooring, Tank Areas .106(b)(5)(vi) Emergencies .1048(k) Floor Loading .22(d) Exposure, Permissible .1048(c) Floor Openings (Holes) .23(a) Hazard Communication .1048(m) Manlifts .68(b) (5), (7) Housekeeping .1048(i) Flooring: (see also Floor Openings; Floors) Medical Surveillance .1048(l) Type F Powered Platforms .66(c)(12) Monitoring .1048(d)	•	. , , , ,		
Repairs .215(c)(9) Upsetters .218(h) Types .215(c)(1)(iv) Forging Presses .218(f) Undercut .215(c)(5) Fork Trucks: (see also Powered Industrial Trucks). .178 Flash Welding Equipment .255(d) Industrial Trucks). .1048 Fire Curtains .255(d)(2) Formaldehyde .1048 Ventilation .255(d)(1) Airborne Concentration .1048(c) Float Scaffolds .28(u) Compliance .1048(f) Flooring, Tank Areas .106(b)(5)(vi) Emergencies .1048(k) Floor Loading .22(d) Exposure, Permissible .1048(c) Floor Openings (Holes) .23(a) Hazard Communication .1048(m) Manlifts .68(b) (5), (7) Housekeeping .1048(i) Hygiene Protection .1048(i) Hygiene Protection .1048(i) Medical Surveillance .1048(d)				
Types .215(c)(1)(iv) Forging Presses .218(f) Undercut .215(c)(5) Fork Trucks: (see also Powered Industrial Trucks). .178 Fire Curtains .255(d) .255(d) Formaldehyde .1048 Ventilation .255(d)(2) Airborne Concentration .1048(c) Float Scaffolds .28(u) Compliance .1048(f) Flooding, Tank Areas .106(b)(5)(vi) Emergencies .1048(k) Floor Loading .22(d) Exposure, Permissible .1048(c) Floor Openings (Holes) .23(a) Hazard Communication .1048(m) Manlifts .68(b) (5), (7) Housekeeping .1048(j) Hygiene Protection .1048(i) .1048(i) Type F Powered Platforms .66(c)(12) Monitoring .1048(d)				
Undercut	•			
Flash Welding Equipment .255(d) Industrial Trucks). .1048 Fire Curtains .255(d)(2) Formaldehyde .1048 Ventilation .255(d)(1) Airborne Concentration .1048(c) Float Scaffolds .28(u) Compliance .1048(f) Flooding, Tank Areas .106(b)(5)(vi) Emergencies .1048(k) Floor Loading .22(d) Exposure, Permissible .1048(c) Floor Openings (Holes) .23(a) Hazard Communication .1048(m) Manlifts .68(b) (5), (7) Housekeeping .1048(j) Flooring: (see also Floor Openings; Floors) Hygiene Protection .1048(i) Type F Powered Platforms .66(c)(12) Monitoring .1048(d)				
Fire Curtains .255(d)(2) Formaldehyde .1048 Ventilation .255(d)(1) Airborne Concentration .1048(c) Float Scaffolds .28(u) Compliance .1048(f) Flooding, Tank Areas .106(b)(5)(vi) Emergencies .1048(k) Floor Loading .22(d) Exposure, Permissible .1048(c) Floor Openings (Holes) .23(a) Hazard Communication .1048(m) Manlifts .68(b) (5), (7) Housekeeping .1048(j) Flooring: (see also Floor Openings; Floors) Hygiene Protection .1048(i) Type F Powered Platforms .66(c)(12) Monitoring .1048(d)				1.178
Ventilation .255(d)(1) Airborne Concentration .1048(c) Float Scaffolds .28(u) Compliance .1048(f) Flooding, Tank Areas .106(b)(5)(vi) Emergencies .1048(k) Floor Loading .22(d) Exposure, Permissible .1048(c) Floor Openings (Holes) .23(a) Hazard Communication .1048(m) Manlifts .68(b) (5), (7) Housekeeping .1048(j) Flooring: (see also Floor Openings; Floors) Hygiene Protection .1048(i) Type F Powered Platforms .66(c)(12) Monitoring .1048(d)				
Float Scaffolds				
Flooding, Tank Areas			Airborne Concentration	
Floor Loading		l ',	Compliance	.1048(f)
Floor Openings (Holes)			Emergencies	.1048(k)
Floor Openings (Holes)			Exposure, Permissible	.1048(c)
Manlifts		.23(a)		.1048(m)
Flooring: (see also Floor Openings; Floors) Hygiene Protection		.68(b) (5), (7)		
ings; Floors) Medical Surveillance				
Type F Powered Platforms66(c)(12) Monitoring				
		66(c)(12)		
1.996 1 1 046 (10 1 1 1 1 1 1 1 1 1 1 1 1 1 1 1 1 1 1				
	Type I I encide I letterille		1 3.33.14. 1 70.00.170 Olothing	

Gears	HEALTHSTANDARDS—COILLING	ueu	HEALTHSTANDARDS—COILLING	ieu
Regulated Areas 1048(e) Surface Grinders 215(b)(6) Training, Employee 1048(g) 1048(g) Training, Employee 1048(g) 104	Subject term	Section No.	Subject term	Section No.
Regulated Areas 1048(e) Surface Grinders 215(b)(6) Training, Employee 1048(g) 1048	Recordkeeping	.1048(o)	Flanges	.215(a)(3)
Respiratory protection	Regulated Areas	.1048(e)		
Fuel-Gas Systems: (see also Oxygen-Fuel Gas Systems) 253 Work Rest		.1048(g)		
ygen-Fuel Gas Systems) Grinding, Polishing, and Buffing: Fuels: (see also Refueling) 1,78(f) Branch Pipes 94(b)(3) Furnishings: 3,37(l) Enclosure Design ,94(b)(3) Fusion Apparatus: (see Drying, Curing and Fusion Apparatus) 3,37(l) Exhaust Systems ,94(b)(3) ,(5) Garnet Machines 1,07(k) Bulk Oxygen Systems 1,04(b)(7)(iv) 2,15(b)(8) Garnett Machines 2,62(f) Electrostatic Spraying 1,07(h)(5), (i)(5)-(7) (7) Gas Mask Canisters 1,10(b)(19) 1,34(g)(f) 1,34(g)(f) 1,34(g)(f) 1,34(g)(f) 1,34(g) 1,34(g)(f) 1,34(g) 1,34(g)(f) 1,34(g) 1,34(g) 1,34(g) 1,34(g) 1,34(g) 1,34(g)	Training, Employee	.1048(n)	Top Grinding	.215(b)(8)
ygen-Fuel Gas Systems). Fuels: (see also Refueling) 478(f) Grinding, Polishing, and Buffing: Branch Pipes 94(b)(3) Funsional Apparatus: (see Drying, Curing and Fusion Apparatus) Gantry Cranes: (see also Overhead and Gantry Cranes). Garages, Undercoating Operations. 179 Bulk Oxygen Systems 104(b)(7)(iv) Garges, Undercoating Operations. 107(k) Bulk Oxygen Systems 104(b)(7)(iv) Gargert Machines 262(f) 314(g)(g) 314(g) Gas Mask Canisters 134(g) General 304(f) Gaseous agent extinguishing systems, fixed. 162(a) 162(a) 134(g)(g) Gaseous agent extinguishing systems, fixed. 162(a) 162(a) Spraying Operations 107(c)(g) Gail Boxes 262(f) Seasous Hydrogen Systems 107(f)(g) 106(e)(6)(ii), (f)(3)(iv) Gaseous agent extinguishing systems, fixed. 162(a) 162(a) Spraying Operations 107(c)(g) Garioling Pole Detricks: (see also Derricks). 262(b) Spraying Operations 107(c)(g) Garioling Pole Detricks: (see also Derricks). 262(b) Methods 314(e) Garioling Pole Detricks: (see also Derricks). 272(b)	Fuel-Gas Systems: (see also Ox-	.253		
Fuels: (see also Refueling) Handling and Storage	ygen-Fuel Gas Systems).		Grinding, Polishing, and Buffing:	- (- /(/
Eurnishings: Egres 37()				.94(b)(3)
Egress		.178(f)	Enclosure Design	.94(b)(5)
Egress				
Fusion Apparatus Gerinding Top Curing and Fusion Apparatus Grinding Top Grounding Sulk Oxygen Systems 104(b)(7)(iv) 314 Grounding Sulk Oxygen Systems 107(h)(5), (i)(5) (i)(5) (i)(6) (i)(6	Egress	.37(I)		
Curing and Fusion Apparatus Cantry Cranes: (see also Overhead and Gantry Cranes).				
Bead and Gantry Cranes Garages, Undercoating Operations Garges, Undercoating Operations Garnett Machines Circuits Circu		4=0		
Read and Gardy Cranes 107(k)		.179	Bulk Oxygen Systems	.104(b)(7)(iv)
Samett Machines		407/13		
Carnett Machines Carnett Machines Carnett Machines Carnett Machines Carnett Machines Casa Cylinder Inspection Color Codes Colo		.107(k)	Electrostatic Spraving	.107(h)(5), (i)(5)-
Gas Cylinder Inspection 101(a) Gas (Sinder Inspection 101(a) Gas (Sinder Inspection 101(a) Gasing Devices 110(b)(19) Gas Mask Canisters 134(g) Color Codes 134(g) Labeling 134(g) Gaseous agent extinguishing systems; fixed. Scope and Application 162(a) Specific Requirements 162(b) Gaseous Hydrogen Systems: (see Hydrogen) Gasoline Powered Trucks 178(b)(8), (9) Gasine Powered Trucks 219(f) Gill Boxes 219(f) Gloves, Rubber Insulating 137 Gloves, Rubber Insulating 137 Gloves, Rubber Insulating 137 Gloves, Rubber Insulating 133 Glue Spreaders 213(r) Application 272(b) Continuous flow bulk raw grain dryers. Contractors 272(h) Emergency action plan 272(d) Emergency scape 272(k) Filter collectors 272(k) Grain stream processing equipment. Grate openings 272(j) Inside bucket elevators 272(e) Inside bucket elevators 272(e) Grain Hammers 272(e) Grain dryers: 272(e) Grain stream procestive maintenance 272(e) Grain type 272(e) Grain stream procestive maintenance 272(e) Grain dryers: 272(e) Grain stream procestive maintenance 272(e) Grain dryers: 272(e) Grain dryers: 272(e) Grain type 272(e) Grain dryers:		000(0)	1 , 0	
Caging Devices			Flammable and Combustible	
Gas Mask Canisters			Liquids.	
Color Codes Labeling			General	
Labeling				
Caseous agent extinguishing systems; fixed. 162				
Saseous Aghication Specific Requirements Specific Requirement Specific Requiremen				
Scope and Application 162(a) Spray Booths 107(h)(10)		.102		
Specific Requirements 162(b) Spray Booths 107(h)(10) Spraying Operations 107(h)(10) Spraying Equipment 107(h)(10) 107(h)(10) Spraying Equipment 107(h)(10)		163(0)		
Caseous Hydrogen Systems: (see Hydrogen) Casoline Powered Trucks Caseous Hydrogen) Casoline Powered Trucks Caseous Hydrogen Systems: (see Hydrogen) Casoline Powered Trucks Casoline Powered Protections Casoline Powered Protections Casoline Powered Protections Casoline Powered Protections Casoline Powered Protection Protection Protection Protection Protection Protection Protection Protection Powered Protection Pro				
(see Hydrogen) Gasoline Powered Trucks		.102(0)		
Casoline Powered Trucks			, , , , ,	
Gears 219(f) 255(b)(9), (c)(6) Gill Boxes 262(k) Woodworking Tools 243(a)(5) Gin Pole Derricks: (see also Derricks). 137 Guarding: (see also Term To Which It Applies). 243(a)(5) Gloves, Rubber Insulating 137 Abrasive Wheels, Portable 243(c) Goggles: (see also Eye Protection; Eye and Face Protection). 133 Floor Openings (Holes) 23(a) Grain Handling 272 Ladderways 23(a)(2) Application 272(b) Ladderways 23(a)(2) Continuous flow bulk raw grain dryers. 272(b) Machinery 211-222 Contractors 272(b) Machinery 219(b) Emergency action plan 272(d) Clutches 219(k) Emergency escape 272(h) Friction Drives 219(k) Emtry into bins, silos, tanks 272(g) Prime Movers 219(b) Filter collectors 272(g) Pulleys 219(d) Grain stream processing equipment. 272(m) Open-Sided Floors 23(c) Hot work permit 272(f) <		178/b)/8) /0)	Welding	.254(c)(2), (d)(3);
Gill Boxes Co(k) Gin Pole Derricks: (see also Derricks). Colores Rubber Insulating Colores Rubber Insula			· ·	.255(b)(9),
Sin Pole Derricks: (see also Derricks)				
Contractors			Woodworking Tools	.243(a)(5)
Soloves, Rubber Insulating		101(a)(0)	Guarding: (see also Term To	.211222
Continuous flow bulk raw grain dryers. Contractors C		137	Which It Applies).	
Continuous flow bulk raw grain dryers. Contractors C				.243(c)
tion; Eye and Face Protection). Grain Handling			Floor Openings (Holes)	.23(a)
Grain Handling .272 Ladderways .23(a)(2) Application .272(b) Live Parts .303(g)(2), (h)(2) Continuous flow bulk raw grain dryers. .272(o) Machinery .211222 Contractors .272(h) mission Apparatus. .219(m) Emergency action plan .272(d) Clutches .219(k) Emergency escape .272(n) Friction Drives .219(g) Entry into bins, silos, tanks .272(g) Prime Movers .219(g) Filter collectors .272(k) Pulleys .219(d) Grain stream processing equipment. .272(m) Open-Sided Floors .23(c) Grate openings .272(j) Powered Tools, Portable .243 Hot work permit .272(f) Railings .23(e) Housekeeping .272(i) Runways .23(e) Inside bucket elevators .272(p) Skylight .23(a)(4) Preventive maintenance .272(l) Spraying Equipment .107(h)(10) Training .272(e) Stairways .23(a)(1), (d) </td <td></td> <td></td> <td>Hatchways</td> <td></td>			Hatchways	
Application .272(b) Live Parts .303(g)(2), (h)(2) Continuous flow bulk raw grain dryers. .272(o) Machinery .211222 Contractors .272(h) mission Apparatus. .219(m) Emergency action plan .272(d) Clutches .219(k) Emergency escape .272(n) Friction Drives .219(g) Entry into bins, silos, tanks .272(g) Prime Movers .219(g) Filter collectors .272(k) Pulleys .219(d) Grain stream processing equipment. .272(m) Open-Sided Floors .23(c) Grate openings .272(f) Powered Tools, Portable .243 Hot work permit .272(f) Railings .23(e) Housekeeping .272(f) Runways .23(c) Inside bucket elevators .272(p) Skylight .23(a)(4) Preventive maintenance .272(f) Spraying Equipment .107(h)(10) Training .272(e) Stairways .23(a)(1), (d) Gravity Hammers .218(e) Wall Openings (Holes)		.272		.23(a)(2)
Continuous flow bulk raw grain dryers.			Live Parts	.303(g)(2), (h)(2)
grain dryers. Mechanical Power Trans- .219(m) Contractors .272(h) mission Apparatus. .219(k) Emergency action plan .272(d) Clutches .219(g) Emergency escape .272(n) Friction Drives .219(g) Entry into bins, silos, tanks .272(g) Prime Movers .219(b) Filter collectors .272(k) Pulleys .219(d) Grain stream processing equipment. .272(m) Open-Sided Floors .23(c) Grate openings .272(j) Powered Tools, Portable .243 Hot work permit .272(f) Railings .23(e) Housekeeping .272(j) Runways .23(e) Inside bucket elevators .272(p) Skylight .23(a)(4) Preventive maintenance .272(l) Spraying Equipment .107(h)(10) Training .272(e) Stairways .23(a)(1), (d) Gravity Hammers .218(e) Wall Openings (Holes) .23(b)				
Contractors .272(h) mission Apparatus. Emergency action plan .272(d) Clutches .219(g) Emergency escape .272(n) Friction Drives .219(g) Entry into bins, silos, tanks .272(g) Prime Movers .219(b) Filter collectors .272(k) Pulleys .219(d) Grain stream processing equipment. .272(m) Open-Sided Floors .23(c) Grate openings .272(j) Powered Tools, Portable .243 Hot work permit .272(f) Railings .23(e) Housekeeping .272(j) Runways .23(e) Inside bucket elevators .272(p) Skylight .23(a)(4) Preventive maintenance .272(l) Spraying Equipment .107(h)(10) Training .272(e) Stairways .23(a)(1), (d) Gravity Hammers .218(e) Wall Openings (Holes) .23(b) Grinders: (see also Abrasive Guardrails:		(-)	Mechanical Power Trans-	.219(m)
Emergency escape		.272(h)		
Entry into bins, silos, tanks 272(g) Prime Movers 219(b) Filter collectors 272(k) Pulleys 219(d) Grain stream processing equipment. Grate openings 272(j) Powered Tools, Portable 23(c) Hot work permit 272(f) Railings 23(e) Housekeeping 272(i) Runways 23(c) Inside bucket elevators 272(p) Skylight 23(a)(4) Preventive maintenance 272(l) Spraying Equipment 107(h)(10) Training 272(e) Stairways 23(a)(1), (d) Gravity Hammers 219(b) Prime Movers 219(b) Pulleys 219(d) Qai(c) Palforms 23(c) Railings 23(e) Runways 23(c) Skylight 23(e) Stairways 23(a)(4) Stairways 23(a)(1), (d) Gravity Hammers 219(e) Wall Openings (Holes) 23(b) Grinders: (see also Abrasive	Emergency action plan	.272(d)		
Filter collectors 272(k) Pulleys 219(d) Grain stream processing equipment. 272(m) Open-Sided Floors 23(c) Blatforms 23(c) 23(c) Powered Tools, Portable 243 Hot work permit 272(f) Railings 23(e) Housekeeping 272(i) Runways 23(c) Inside bucket elevators 272(p) Skylight 23(a)(4) Preventive maintenance 272(l) Spraying Equipment 107(h)(10) Training 272(e) Stairways 23(a)(1), (d) Gravity Hammers 218(e) Wall Openings (Holes) 23(b) Grinders: (see also Abrasive Guardrails:	Emergency escape	.272(n)		
Grain stream processing equipment. 272(m) Open-Sided Floors 23(c) Grate openings .272(j) Powered Tools, Portable .243 Hot work permit .272(f) Railings .23(e) Housekeeping .272(i) Runways .23(e) Inside bucket elevators .272(p) Skylight .23(a)(4) Preventive maintenance .272(l) Spraying Equipment .107(h)(10) Training .272(e) Stairways .23(a)(1), (d) Gravity Hammers .218(e) Wall Openings (Holes) .23(b) Grinders: (see also Abrasive Guardrails:	Entry into bins, silos, tanks	.272(g)		
equipment. Platforms .23(c) Grate openings .272(j) Powered Tools, Portable .243 Hot work permit .272(f) Railings .23(e) Housekeeping .272(j) Runways .23(c) Inside bucket elevators .272(p) Skylight .23(a)(4) Preventive maintenance .272(l) Spraying Equipment .107(h)(10) Training .272(e) Stairways .23(a)(1), (d) Gravity Hammers .218(e) Wall Openings (Holes) .23(b) Grinders: (see also Abrasive Guardrails:				
Grate openings .272(j) Powered Tools, Portable .243 Hot work permit .272(f) Railings .23(e) Housekeeping .272(j) Runways .23(c) Inside bucket elevators .272(p) Skylight .23(a)(4) Preventive maintenance .272(l) Spraying Equipment .107(h)(10) Training .272(e) Stairways .23(a)(1), (d) Gravity Hammers .218(e) Wall Openings (Holes) .23(b) Grinders: (see also Abrasive Guardrails:		.272(m)		
Hot work permit				
Housekeeping				
Inside bucket elevators				
Preventive maintenance .272(l) Spraying Equipment .107(h)(10) Training .272(e) Stairways .23(a)(1), (d) Gravity Hammers .218(e) Wall Openings (Holes) .23(b) Grinders: (see also Abrasive Guardrails:				
Training				
Gravity Hammers				
Grinders: (see also Abrasive Guardrails:				
		.218(e)		.∠3(D)
				04/6/(40)
Wheel) Definitions	/	0.40(-)(0) (4)		
Machinery; Cutoff Wheels 243(c)(3), (4) Manlifts			ivianiiits	
Grinding, Forging Equipment218(j)(5) (10)(iv)		.∠18(J)(5)	Dower Trop! A-	
Grinding Machines: Power Transmission Appa219(o)(5)		215(b)(4)		.219(0)(5)
Cylindrical	Cymruncar	1 .213(D)(4)	ratus.	I

SUBJECT INDEX FOR 29 CFR PART 1910—OC-CUPATIONAL SAFETY AND HEALTHSTANDARDS—Continued

HEALTHSTANDARDS—Continu		HEALTHSTANDARDS—Continu	
Subject term	Section No.	Subject term	Section No.
Powered and Working Platforms.	.66(e)(3), (f)(3)(i)(K), (f)(5)(i)(G),	Hazardous energy; control of (see Lockout/tagout) Hazardous Materials:	
	(f)(5)(ii)(K)	Acetylene	.102
Removable	.23(a)(3)	Anhydrous Ammonia	.111
Working Surfaces	.22(c)	Blasting Agents	.109
Guardrails, Scaffolds: (see List-	.22(0)	Bulk Oxygen Systems	.104
ing Under Specific Type Scaf-		Chemicals (see entries	.119
fold)		under Chemicals, etc.).	
Guards: (see also Guardrails)		Combustible Liquids	.106
Derricks	.181(j)(1)	Compressed Gases	.101
Hoisting Ropes	.179(e)(5)	Dip Tanks Effective Dates	.108 .114
Manlifts	.68(b)(7)–(9)	Explosives	.109
Moving Parts	.179(e)(6)	Flammable Liquids	.109
Trucks	.178(e)	Hazardous Wastes	.120
Guide Posts	.217(d)(4)	Hydrogen	.103
Gudgeon Pin	.181(a)(20)	Liquefied Petroleum Gases	.110
Guy Derricks	.181(a)(7)	Nitrous Oxide	.105
Hammers, Forging: (see Forging	101(4)(7)	Oxygen	.104
Hammers)		Packages, transport vehi-	.1201
Hand protection	.138	cles, etc., retention of	
Hand Spraying Equipment: (see		DOT markings.	
Electrostatic Hand Spraying		Spray Finishing	.107
Equipment)		Standards Sources	.115
Hand Tools	.242	Storage and Handling:	
Dead-Man Controls	.243(a)(2)	Anhydrous Ammonia	.111
Pulp and Paper Mills	.261(c)(13)	DOT markings, reten-	.1201
Handholds, Manlifts	.68(c)(4)	tion.	110
Handling: (see also Materials		Liquefied Petroleum Gases.	.110
Handling and Storage)		Trucks Used	.178(c)(2)
Anhydrous Ammonia	.111	Hazardous Waste Operations:	170(0)(2)
Compressed Gases	.101(b)	Contractors and Subcontrac-	.120(b)(1)(iv)
Liquefied Hydrogen Systems	.103(c)(2)(iii)	tors.	
Liquefied Petroleum Gases	.110	Decontamination	.120(k), (p)(4)
Liquids	.106(h)(4)	Drums and Containers	.120(j)
Service Stations	.106(g)(1)	Emergency Response	.120(e)(7), (I),
Handrails	.24(h)		(p)(8), (q)
Cranes	.179(d)(3), (4)(ii)	Engineering Controls and	.120(g)
Mobile Ladder Stands	.29(f)(4)	Personal Protective Equip-	
Hangers	.219(p)(4)	ment.	400()
Hardening Tanks	.126(a)(1)(i),(ii)	Illumination	.120(m)
Hatchways Guarding	.23(a)(3)	Information Program Laboratory Waste Packs	.120(b)(i) .120(j)(6)
Hazard Communication, chem-	.1200	Material Handling	.120(j)(6) .120(j)
ical information, transmittal.		Medical Surveillance	.120(f), (p)(3),
Hazard Communication Pro-	.1200(e)	Wicaldar Garvelliance	(q)(9)
gram.		Monitoring	.120(c)(6), (h)
Hazard Determination	.1200(d)	Post-emergency Response	.120(I)(5)
Information and Training	.1200(h)	Radioactive Wastes	.120(j)(4)
Labels and Warnings	.1200(f)	Recordkeeping	.120(f)(7)
Material Safety Data Sheets	.1200(g)	RCRA Facilities	.120(p)
Trade Secrets	.1200(i)	Safety and Health Program	.120(b)
Hazardous chemicals, occupa-	.1450	Sanitation	.120(n)
tional exposure to in labora-		Site Characterization and	.120(c)
tories (see Chemicals, haz-		Analysis.	400(-1)
ardous).	110	Site Control	.120(d)
Hazardous chemicals, highly,	.119	Training	.120(e), (p)(8)(iii)
process safety management (see Chemicals, etc.).		Shock-sensitive Wastes	(q)(6)
(SEE CHEITHCAIS, Etc.).	1	SHOCK-SENSITIVE WASLES	1.120(J)(3)

SUBJECT INDEX FOR 29 CFR PART 1910—OC-CUPATIONAL SAFETY AND SUBJECT INDEX FOR 29 CFR PART 1910—OC-CUPATIONAL SAFETY AND HEALTHSTANDARDS—Continued

HEALTHSTANDARDS—Continued

HEALTHSTANDARDS—Continu	red	HEALTHSTANDARDS—Continu	iea
Subject term	Section No.	Subject term	Section No.
Site Safety and Health Plan	.120(b)(4)	Containers	.103(b)(1)(i)
Tank and Vault Procedures	.120(j)(9)	Design	.103(b)(1)
Totally-encapsulating Chem-	.120(g)(4)	Equipment Assembly	.103(b)(1)(iv)
ical Protective Suits.		Fittings	.103(b)(1)(iii)
Uncontrolled sites, emer-	.120(l)	Inspection	.103(b)(5)
gency responses.		Location	.103(b)(2)
Head Protection	.135	Outdoor	.103(b)(3)(i)
Headroom, Egress	.37(i)	Separate Buildings	.103(b)(3)(ii)
Healthcare professions and re-	.1030	Operating Instructions	.103(b)(4)
lated industries, exposures to		Piping	.103(b)(1)(iii)
bloodborne pathogens.		Safety Relief Devices	.103(b)(1)(ii)
Hearing Conservation Program	.95(c)	Testing	.103(b)(1)(vi)
Heating:		Tubing	.103(b)(1)(iii)
Dip Tanks	.125(g)	Liquefied Hydrogen Systems	.103(a)(2)(ii),
Bulk Plants	.106(f)(2)(ii)	Elquelled Hydrogen Gystems	.103(a)(2)(ii),
Service Stations	.106(g)(6)	Clear Zone	.103(c)(5)(ii)
Helicopters	.183	Containers	
Helmets	.135, .252(e)(2),		.103(c)(1)(i)
	.266(c)(iii)	Design	.103(c)(1)
Hepatitis B (see also Bloodborne	.1030	Electrical Systems	.103(c)(1)(ix)
pathogens).		Equipment Assembly	.103(c)(1)(vi)
Hinged Floor Covers	.23(a)(3)(i)	Fittings	.103(c)(1)(v)
Hoist Limit Switches	.179(n)(4)	Grounding	.103(c)(4)(iv)
Hoisting Equipment:		Inspection	.103(c)(5)(i)
Cranes	.179(e)(5), (h)	Location	.103(c)(2)
Powered Platforms	.66(f)(4), (g)(6)	Outdoor	.103(c)(3)(i)
Rope Guards	.179(e)(5)	Separate Buildings	.103(c)(3)(ii)
Holding Brakes	.179(f)(2)	Special Rooms	.103(c)(3)(iii)
Holes: (see also Floor Openings	.23	Maintenance	.103(c)(5)
(Holes); Wall Openings		Markings	.103(c)(1)(iii)
(Holes)).		Operating Instructions	.103(c)(4)
Hooks:		Attendants	.103(c)(4)(ii)
Cranes	.179(h)(4)	Security	.103(c)(4)(iii)
Derricks	.181(j)(2)	Piping	.103(c)(1)(v)
Horse Scaffolds	.28(m)	Safety Relief Devices	.103(c)(1)(iv)
Hoses.		Supports	.103(c)(1)(ii)
Flammable Liquids	.107(e)(6)	Testing	.103(c)(1)(vii)
Liquefied Petroleum Gases	.110(b)(9)	Tubing	.103(c)(1)(v)
Semiconductors	.109(a)(12)	Vaporizers	.103(c)(1)(viii)
Sprinkler Systems	.159(c)(5)	Standards Sources	.115
Standpipe and hose sys-	.158(c)(3)	Hydrostatic Tests: (see also	
tems.	,	Testing)	
Welding and Cutting	.253(e)	Fire Extinguishers	.157(f)
Hot Sources	.107(c)(3)	Piping	.106(c)(7)
Hot-work permits, process safety	.119(k)	Ignition Sources:	.100(0)(1)
management of highly haz-		Bulk Plants	.106(f)(6)
ardous chemicals.		Dip Tanks	.125(e)
Hours of Transfer, Explosives	.109(f)(5)	Industrial Plants	· ' '
Household Stepladders, Type III	.25(c)(2)(iv)		.106(e)(6)
Housekeeping	.141(a)(3)	Powder Coatings	.107(I)(1)
Asbestos	.1001(d)	Processing Plants	.106(h)(7)
Flammable Liquids	.106(e)(9)	Service Stations	.106(g)(8)
Walking-Working Surfaces	.22(a)	Spraying Operations	.107(c)
Hydraulic Barkers	.261(e)(14)	Combustible Residues	.107(c)(5)
Hydraulic Equipment	.217(b)(11)	Conformance	.107(c)(1)
Hydraulically designed sprinkler	.159(c)(11)	Electrical Wiring	.107(c)(4), (6)
systems.		Grounding	.107(c)(9)
Hydrogen	.103	Hot Sources	.107(c)(3)
E" " D '	.114	Lamps	.107(c)(7), (8)
Effective Dates			
Gaseous Hydrogen Systems Clear Zone	.103(a)(2)(i), (b)	Separation Minimum Storage Tanks	.107(c)(2)

SUBJECT INDEX FOR 29 CFR PART 1910—OC-CUPATIONAL SAFETY AND HEALTHSTANDARDS—Continued

TIEAETHOTANDANDO CONTINO	100	TIERETTIOTANDANDO CONTINU	200
Subject term	Section No.	Subject term	Section No.
Illumination: (see Lighting)		Employees:	
Indoor Storage:		Disclosure	.1096(o)
Effective Dates	.182	Exposure Records	.1096(m), (n)
Flammable and Combustible	.106(b)(4), (d)(4),	Incident Reporting	.1096(I)
Liquids.	(d)(5), (e)(5),	Instruction Posting	.1096(i)
	(g)(1)(iii),	Evacuation	.1096(f)
	(h)(4)(i)	Exemptions	.1096(g), (h)
Rooms	.106(d)(4)	Exposure	.1096(b)
Standards Sources	.183	Airborne Radioactive	.1096(c)
Industrial Plants:	1.100	Materials.	
Flammable and Combustible	106(0)	Minors	.1096(b)(3),
	.106(e)		(c)(2), (d)(2)(ii)
Liquids.	400(-)(7)	Exposure Records	.1096(m)–(o)
Electrical Systems	.106(e)(7)	Incident Reporting	.1096(II)
Fire Protection	.106(e)(5)	Monitoring	.1096(d)
Housekeeping	.106(e)(9)	Overexposure Reports	.1096(m)
Incidental Storage	.106(e)(2)	Personnel Instructions, Post-	.1096(ii)
Ignition Sources	.106(e)(6)	ing.	.1030(1)
Maintenance	.106(e)(9)	Radioactive Materials:.	
Repairs, Equipment	.106(e)(8)		.1096(h)
Tank Loading	.106(e)(4)	Packaged	
Unit Physical Oper-	.106(e)(3)	Storage	.1096(j)
ations.	. , , ,	Warning Signals	.1096(f)
Liquefied Petroleum	.110(d)(12), (f)(4)	Waste Disposal	.1096(k)
Industrial Stepladders, Type I	.25(c)(2)(ii)	Jacks:	044(1)
Insect Control	.141(a)(5)	Definitions	.241(d)
Labor Camps	.142(j)	Fixed Truck	.178(k)(3)
Inspection: (see also Term To	()	Loading	.244(a)(1)
Which It Applies)		Marking	.244(a)(1)
Compressed Gas Cylinders	.101(a), .166	Maintenance	.244(a)(2)
Cranes	.179(j), .180(d)	Truck	.178(k)(3)
Crawler	.180(d)	Jointers	.213(j)
Gantry	.179(j)	Blades	.213(s)(12)
	.179(m)	Keys, Projecting	.219(h)
Ropes Locomotive	.180(d)	Kiers	.262(q)
Overhead	.179(j)	Kilns	.265(f)
		Kitchens, Labor Camps	.142(i)
Ropes	.179(m) .180(d)	Labeling, Hazardous Chemicals	.1200
Truck	l ',	Labor Camps, Temporary	.142
Cylinders	.101(a)	Bathing Facilities	.142(f)
Derricks	.181(d)	Bedding	.142(b)(3)
Fire Extinguishers	.157(e)	Communicable Diseases	.142(i)
Flooding, Tank Areas	.106(b)(5)(vi), (v)	Reportings.	
Gas Cylinders	.101(a)	Dining Facilities	.142(j)
Gaseous Hydrogen	.103(b)(5)	Effective Dates	.149
Liquefied Hydrogen	.103(c)(5)(i)	Facilities	.142(b)
Liquid Oxygen	.104(b)(10)(i)	First Aid	.142(k)
Manlifts	.68(e)	Furnishings	.142(b)
Open Surface Tanks	.94(d)(11)	Floors	.142(b)(4), (5)
Power Presses	.217(e)	Grounds	.142(a)(3)
Powered Platforms	.66(g)	Heating Equipment	.142(b)(11)
Respirators	.134(f)	Insect Control	.142(j)
Ropes, Cranes	.179(m)	Kitchens	.142(i)
Woodworking Machines	.213(s)	Laundry Facilities	.142(f)
Instruction Signs, Manlifts	.68(c)(7)	Lighting	.142(g)
Insulators	.107(h)(5)	Refuse Disposal	.142(h)
Interior Hung Scaffolds	.28(p)	Rodent Control	.142(j)
Ionizing Radiation	.1096	Screening	.142(b)(8)
AEC Licensees	.1096(p)	Sewage Disposal	.142(e)
Airborne Radioactive Mate-	.1096(c)	Shelters	.142(b)
rials.		Site	.142(a)
Caution Signs and Labels	1096(e)	Size	
Saddon Signo and Labols		0,20	
Caution Signs and Labels	1.1090(e)	312e	1.142(a)(2)

HEALTHSTANDARDS—COILLING	ieu	HEALTHSTANDARDS—COILLING	ieu
Subject term	Section No.	Subject term	Section No.
Sleeping	.142(b)(2), (3)	Single	.25(c)(3)(ii)
Space	.142(b)(2), (9)	Trestle	.25(c)(3)(v)
Standards Sources	.150	Two-Section	.25(c)(3)(iii)
Stoves	.142(b)(10)	Side-Rolling Ladders	.25(c)(5)
Toilet Facilities	.142(d)	Special Purpose Lad-	.25(c)(4)
Washing	.142(f)	ders.	
Waste Disposal	.142(h)	Masons'	.25(c)(4)(iii)
Water Supply	.142(c)	Painters'	.25(c)(4)(ii)
Windows	.142(b)(7), (8)	Standards Sources	.31
Laboratories, occuptional expo-	.1450	Stepladders	.25(c)(2)
sures to hazardous chemicals		Trolley Ladders	.25(c)(5)
in (see Chemicals, hazardous).	4000()	Materials	.25(b)
Laboratories and production fa-	.1030(e)	Use	.25(d)(2)
cilities, HIV and HBVresearch.	20(%)	Ladderway Guarding	.23(a)(2)
Ladder-Jack Scaffolds	.28(q)	Lamps: (see also Lighting)	.107(c)(7)(8);
Ladder Stands, Manual Mobile; (see Work Platforms, Mobile).	.29(f)	Landings, Manlifts	.305(j)(1)
Ladders:		Lathers' Scaffolds: (see also	.68(b) (6), (10) .28(o)
Cranes	.179(d)(4), (o)(1)	Plasterers' Scaffolds).	.20(0)
Fixed	.179(d)(4), (b)(1)	Lathes	.213(o)
Manlifts	.68(b)(12)	Laundry Facilities, Labor Camps	.142(f)
Portable Metal	.26	Laundry Operations	.264
Portable Wood	.25	Miscellaneous Equipment	.264(c)(4)
Sawmills	.265(c)(10)	Operating Rules	.264(d)
Ladders, Fixed	.27	Markers	.264(d)(1)(iii)
Cages	.27(c)(3), (d)(1)	Mechanical Safeguards	.264(d)(2)
Clearances	.27(c)	Point-of-Operation Guards	.264(c)
Cleats	.27(b)(1)	Washroom Machines	.264(c)(1)
Design	.27(a)	Lavatories	.141(d)(2)
Stresses	.27(a)(2)	Lawn Mowers, Power	.243(e)
Deterioration	.27(b)(7)	Definitions	.241(c)
Electrolytic Action	.27(b)(5)	Forging Machines	.218(a)(1)
Extensions	.27(d)(3)	General Requirements	.243(e)(1)
Fastenings	.27(b)(3)	Riding Rotary	.243(e)(2), (4)
Grab Bars	.27(c)(5), (d)(4)	Walk-Behind	.243(e)(2), (3)
Ladder Extensions	.27(d)(3)	Lead	.1025, .252(f)(7)
Landing Platforms	.27(d)(2)	Compliance	.1025(e)
Maintenance	.27(f)	Confined Spaces	.252(f)(7)(i), (iii)
Pitch	.27(e)	Housekeeping	.1025(h)
Rungs	.27(b)(1)	Hygiene Facilities and Prac-	.1025(i)
Safety Devices Side Rails	.27(d)(5) .27(b)(2)	tices.	252(0)(7)(ii) (iii)
Splices	.27(b)(2)	Indoors Medical Removal	.252(c)(7)(ii), (iii) .1025(k)
Standards Sources	.31	Medical Surveillance	.1025(k)
Welding	.27(b)(6)	Monitoring	.1025(j) .1025(d)
Wells	.27(d)(1)	Monitoring, Observation of	.1025(d)
Ladders, Portable Metal	.26	Protective Equipment and	.1025(g)
Care	.26(c)(2)	Clothing	.1025(g)
Electrical safety-related work	.333(c)(7)	Recordkeeping	.1025(n)
practices.	````	Respiratory Protection	.1025(f)
Extension Ladders	.26(a)(2), (4)	Signs	.1025(m)
General Requirements	.26(a)(1)	Training, Employee	.1025(l)
Platform Ladders	.26(a)(5)	Ventilation	.252(c)(7)(iii)
Standards Sources	.31	Leakage, Bulk Oxygen Systems	.104(b)(2)(iii)
Stepladders	.26(a)(3)	Levers, Hand-Operated	.217(b)(5)
Straight Ladders	.26(a)(2), (4)	Lifelines: (see also Safety Belts)	
Use	.26(c)(3)	Confined Spaces	.252(b)(4)(iv)
Ladders, Portable Wood	.25	Crawling Boards	.28(t)(2)
Care	.25(d)(1)	Powered Platforms	.66(d)(9), App. C
Rung Ladders	.25(c)(3)	Welding	.252(b)(4)(iv)
Sectional	.25(c)(3)(iv)	Chicken Ladders	.28(t)(2)

SUBJECT INDEX FOR 29 CFR PART 1910—OC-CUPATIONAL SAFETY AND HEALTHSTANDARDS—Continued

HEALTHSTANDARDS—Continu	red	HEALTHSTANDARDS—Continu	rea
Subject term	Section No.	Subject term	Section No.
Lighting: (see also Lamps)		Service Stations	.110(h)
Container Areas	.110(d)(16)	Standards Sources	.115
Cranes	.179(c)(4), (g)(7)	Storage	.110
Electric Equipment, Work-	.303(g)(1)(v),	Tank Car Loading	.110(b)(15)
space About.	(h)(3)(ii)	Transport Trucks	.110(b)(15)
Electrical safety-related work	.333(c)(4)	Trucks	.178(b)(10), (11)
practices.	(-)(-)	Trucks Conversion	.178(d), (q)(12)
Exits and Exit Signs	.37(q)	Liquid Fuels:	- (-7, (-1)(-7
Hazardous Waste Oper-	.120(m)	Handling and Storage	.178(f)
ations.	1120(111)	Service Stations	.106(g)
Labor Camps	.142(g)	Liquid Heaters, Spray	.107(e)(7)
Machinery, Basement Areas	.219(c)(5)	Liquid Transfer:	
Manlifts		Anhydrous Ammonia	.111(b)(12), (f)(6)
Operating Areas, Industrial	.68(b)(6)(iii), (14) .178(h)	Flammable Liquids	.106(e)(2)(iv),
	.170(11)	i iaiiiiiabie Liquius	
Trucks.	004(5)(0)		(e)(3)(vi),
Pulp and Paper Mills	.261(b)(2),		(f)(3)(vi), (g),
	(c)(10), (k)(21)		(h)(4),
Pulpwood Harvesting	.266(e)(15)		.107(e)(4), (9)
Sawmills	.265(c)(5)(iii), (9),	Liquefied Petroleum Gases	.110(b)(14)
	(23)(iii)	Load Handling:	
Spray Booths	.107(b)(10)	Crawler, Locomotive and	.180(h)
Storage Areas	.177(f)(1), .178(h)	Truck Cranes.	',
Lighting Receptacles:		Attaching	.180(h)(2)
Cranes	.179(g)(7)	Holding	.180(h)(4)
Liquefied Hydrogen Systems:	1170(9)(17)	Moving	.180(h)(3)
(see Hydrogen)		Size	.180(h)(1)
Liquefied, Petroleum Gases:	.110.		. , , ,
	- /	Derricks	.181
(see also Containers, Liquefied	.168(b)(3)(x)	Attaching	.181(i)(2)
Petroleum Gases).	4.40(1)(00)	Boom Securing	.181(i)(6)
Appliances	.110(b)(20)	Holding	.181(i)(4)
Attendant	.110(b)(14)	Moving	.181(i)(3)
Buildings:		Size	.181(i)(1)
Engines Use	.110(e)(11), (12)	Winch Heads	.181(i)(5)
Industrial Trucks	.110(e)(13)	Overhead and Gantry	.179(n)
Inside Storage	.110(f)	Cranes.	
Piping Into	.110(b)(13)	Attaching	.179(n)(2)
Condensed Gas Drips	.110(d)(9)	Hoist Limit Switches	.179(n)(4)
Definitions	.110(a)	Moving	.179(n)(3)
Effective Dates	.110(b)(19)(i),	Size	.179(n)(1)
	.114	Load Ratings:	- (/ (/
Electrical Equipment	.110(b)(17), (18);	Cranes	.180(c)
ziootiioai zquipiiioiit iiiiiiiiiii	(h)(13)	Derricks	.181(c)
Engines in Buildings	.110(e)(11), (12)	Overhead and Gantry	.179(b)(5)
Equipment Approval	.110(b)(2)	Cranes.	.173(0)(3)
Fire Protection		Powered Platforms	66(0)(7)
THE FIOLECTION	.110(d)(14),		.66(c)(7)
F 111 III 101	(f)(7), (h)(14)	Loading:	400(6)(0)
Fuel Handling and Storage	.178(f)	Bulk Plants	.106(f)(3)
Gaging Devices	.110(b)(19)	Explosives	.109(e)(3)
Garaging Vehicles	.110(e)(14)	Industrial Plants	.106(e)(4)
Handling	.110	Liquefied Petroleum Gases	.110(b)(15)
Liquid Level Gaging Device	.110(b)(19)	Processing Plants	.106(h)(5)
Liquid Transfer	.110(b)(14)	Scaffolds	.29(a)(2)
Loading	.110(b)(15)	Lockout/tagout of hazardous en-	.147
Motor Fuel	.110(e)	ergy.	
Odorizing Gases	.110(b)(1)	Control sequence	.147(d)
Pits and Drains	.110(d)(11)	Electrical safety-related work	.333(b)
Regulating Equipment	.110(b)(6); (c)(5);	practices.	
	(d)(9); (e)(9)	Inspection	.147(c)(6)
Indoor	.110(c)(5)	Powered platforms	.66(f)(3)()i)(J)
Location	.110(b)(6)	Release procedures	.147(e)
Outdoor	1.110(C)(4)	Testing	1.147(1)(1)

Subject term	Section No.	Subject term	Section No.
Training	.147(c)(7)	Industrial Plants	.106(e)(9)
Locomotive Cranes: (see also	.180	Liquefied Hydrogen Systems	.103(c)(5)
Crawler, Locomotive and		Powder Coatings	.107(I)(4)
TruckCranes).		Powered Industrial Trucks	.178(q)
Log Handling: (see also Saw-	.265(d)	Powered Platforms	.66(e)(6)
mills).	.203(u)	Processing Plants	.106(h)(8)
Longshoring	.16(a)	Respirators	.134(f)
Looms	.262(n)	Standpipe and Hose System	.154(i)
Low Pressure Tanks	.106(b)(1)(iv)	Sprinkler Systems	
LP-Gases: (see Liquefied Petro-	.100(b)(1)(10)		.159(c)(2)
		Type F Powered Platforms	.66(c)(5)
leum Gases)	005(-)(07) (00)	Manifolding Gas Cylinders	.253(c)
Lumber Handling	.265(c)(27), (28)	Fuel-Gas	.253(c)(1)
Lunchrooms	.141(g)	Operating Procedures	.253(c)(5)
Location	.141(g)(1), (2)	Oxygen	.253(c)(2), (3)
Waste Disposal Containers	.141(g)(3)	Portable Outlet Headers	.253(c)(4)
Machine Guarding: (see Ma-		Manholes	.23(a)(6), .268(o)
chine(ry) Guarding)		Manlifts	.68
Machine(ry) Guarding	.211–.222	Belts	.68(c)(1)(ii)
Abrasive Wheel Machinery	.215	Brakes	.68(c)(1)(i)
Anchoring Fixed Machinery	.212(a), (b)	Clearances	.68(b)(11)
Bakeries	.263(c)	Design	.68(b)(3)
Barrels	.212(a)(4)	Exit Protection	.68(b)(8)
Blades Exposure	.212(a)(5)	Floor Openings	.68(b)(5), (7)
Calendars	.216	Guardrails	.68(b)(8)(i),
Containers	.212(a)(4)		(10)(iv)
Definitions	.211	Guards	.68(b)(7), (9)
Drums	.212(a)(4)	Handholds	.68(c)(4)
Effective Dates	.220	Inspections	.68(e)
Forging Machines	.218	Instruction Signs	.68(c)(7)
Mills	.216	Ladders	.68(b)(12)
Point of Operation	.212(a)(3)	Landings	.68(b)(6)
Power Presses	.217	Lighting	.68(b)(6)(iii), (14)
Power Transmission Equip-	.219	Machinery	.68(c)
ment.		Mechanical Requirements	.68(c)
Standards Sources	.221	Operating Rules	.68(d)
Types	.212(a)(1)	Platforms	.68(c)(3)
Woodworking Machinery	.213	Speed	.68(c)(2)
Machines:		Standards Sources	.68(b)(4), .69
Abrasive Wheels	.215	Steps	.68(c)(3)
Definitions	.211	Stops	.68(c)(5), (6)
Forging	.218	Warning Signs	.68(c)(7)
Laundry	.264	Weather Protection	.68(b)(15)
Mills and Calenders	.216	Marine Service Stations	.106(g)(4)
Power Transmission, Me-	.219	Marine Terminals	.16(b)
chanical.		Marking Physical Hazards	.144
Presses, Mechanical	.217	Sawmills	.265(c)(11)
Textiles	.262	Markings: (see also Signs and	1200(0)(11)
Woodworking	.213	Tags)	
Magazines, Explosives	.109(c)(2)	Bulk Oxygen Systems	.104(b)(8)(viii)
Class I	.109(c)(2)	Compressed Gas Cylinders	.253(b)(1)
Class II	.109(c)(4)	Electric equipment:	.233(0)(1)
Class III	.109(c)(4)	General	.303(e)
Maintenance: (see also Term To	.109(0)(3)	Hazardous locations	
		Explosive Actuated Tools	.307(b)(2)(ii)
Which It Applies)	104(b)(10)		.243(d)(3)
Bulk Oxygen Systems	.104(b)(10)	Explosives	.109(d)(2)(ii)
Cranes	.179(I), .180(f)	Eye and Face Protection	.133(a)(4)
Derricks	.181(f)	Gaseous Hydrogen Systems	.103(b)(1)(v)
Egress	.36(d), .37(k)	Hazardous materials, reten-	.1201
Fire Alarm Systems	.163(c)	tion of DOT markings.	400/-\(4\)("")
Fire Extinguishers:	.157(e)	Liquefied Hydrogen Systems	.103(c)(1)(iii)
Gaseous Hydrogen Systems	. 103(D)(5)	Liquefied Petroleum Gases	1.110(b)(5), (c)

SUBJECT INDEX FOR 29 CFR PART 1910—OC-CUPATIONAL SAFETY AND HEALTHSTANDARDS—Continued

Subject term	Section No.	Subject term	Section No.
Load Ratings:		Hazards:	
Cranes	.180(c)(2)	Guide Posts	.217(d)(4)
Derricks	.181(c)	Personnel	.217(b)(1)
Powered Industrial	.178(a)(3)	Hydraulic Equipment	.217(b)(11)
Trucks.	.170(a)(b)	Inspection, Records	.217(b)(11)
Powered Platforms	66(f)(7)	Instructions	.217(e)(1) .217(f)(2)
Physical Hazards	.66(f)(7) .144	Lever, Hand-Operated	
			.217(b)(5)
Respirators	.134(g)	Maintenance:	047(-)(4)
Sawmills	.265(c)(11)	Records	.217(e)(1)
Mason's Adjustable Multiple	.28(f)	Training Personnel	.217(e)(3)
Point Suspension Scaffolds.		Modifications	.217(a)(4), (e)(2)
Masons' Ladders	.25(c)(4)(iii)	Operating Instructions	.217(f)(2)
Matching Machines	.213(n)	Overloading	.217(f)(4)
Material Safety Data Sheets,	.1200	Point of Operation	.217(c)
chemical hazards information.		Pressure Vessels	.217(b)(12)
Materials Handling and Storage:		Slide Counterbalances	.217(b)(9)
Aisles and Passageways	.176(a)	Air	.217(b)(9)(iii)–(v)
Clearance Signs	.176(e)	Spring	.217(b)(9)(i), (ii)
Cranes—Crawler, Loco-	.180 `	Standards Sources	.221
motive and Truck.		Training Maintenance Per-	.217(e)(3)
Cranes. Overhead and Gan-	.179	sonnel.	(0)(0)
try.		Treadles	.217(b)(4)
Derricks	.181	Trips, Two-Hand	.217(b)(4)
Effective Dates	.182		
Guarding Openings		Unitized Tooling Mechanical Power Transmission	.217(d)(5)
	.176(g) .1201		.219
Hazardous materials, reten-	.1201	Apparatus.	040(') ()(0)
tion of DOT markings.	400(1) () (0)	Bearings	.219(j), (p)(3)
Hazardous Waste Oper-	.120(j), (p)(6)	Belts:	0.40()(0)
ations.		Care	.219(p)(6)
Housekeeping	.176(c)	Fasteners	.219(I)(4)
Mechanical Equipment	.176(a)	Perches	.219(I)(3)
Powered Industrial Trucks	.178	Shifters	.219(I)(1)
Pulp and Paper Mills	.261(c), (d), (m)	Shippers	.219(I)(2)
Railroad Car Blocks	.176(f)	Chains	.219(f)
Securing	.176(b)	Clutches	.219(k), (l)
Standards Sources	.183	Collars	.219(i)
Maximum Allowable Concentra-		Couplings	.219(i), (k)(1)
tion:		Cutoff Couplings	.219(k)(1)
Fluorine	.252(c)(5)(ii)	Definitions	.211(f)
Welding Contamination	.252(c)(1)(iii)	Drives:	(.)
Means of Egress: (see Egress	,	Belt, Rope, and Chain	.219(e)
Means)		Friction	.219(g)
Mechanical Handling Equipment:		Effective Dates	.220
Clearances	.176(a)	Engine Rooms	.219(k)(2)
Powered Industrial Trucks	.177(e), .178	Equipment Care	.219(p)
Mechanical Power Presses:	.177(0), .170	Excluded Apparatus	.219(a)(1)
Air Controlling Equipment	217/6\/10\	Gears	.219(f)
	.217(b)(10)	Guarding	
Brakes, Friction	.217(b)(2)		.219
Clearances, Work Area	.217(f)(3)	Guards:	0.40()(4)
Clutches:	0.4=(1.)(0)	Disks	.219(m)(1)
Full Revolution	.217(b)(3)	Horizontal Overhead:	
Part Revolution	.217(b)(7)	Belts	.219(o)(3)
Definitions	.211(d)	Rope and Chain	.219(o)(4)
Dies	.217(d)	Drives.	
Effective Dates	.220	Materials	.219(m)(1), (o)
Electrical Controls	.217(b)(8)	Prime Mover	.219(b)
Excluded Machines	.217(a)(5)	Shields	.219(m)(2)
Foot Pedals	.217(b)(4)	Standard	.219(m)
Guarding	.217(b)	Manufacturing	.219(m)(2)
Guide Posts	.217(d)(4)	Methods.	` ` ` '
Hand Feeding Tools		Materials	.219(m)(1)
		Materials	()(1)

TIERETTIOTAINDAINDO CONTINO	100	TIERETHOTANDANDO CONTINO	100
Subject term	Section No.	Subject term	Section No.
Toeboards	.219(o)(5)	Regulated area require-	.1003(d)
U-Guards	.219(m)(3)	ments.	(-)
Wooden	.219(o)(2)	Contamination control	.1003(d)(4)
Hangers	.219(p)(4)	Emergencies	.1003(d)(2)
Keys	.219(h)	Hygiene facilities and	.1003(d)(3)
Located in Basements, Tow-	.219(c)(5)	practices.	
ers, and Rooms.		Reports	.1003(f)
Personnel Protection	.219(p)(7)	Incidents	.1003(f)(2)
Prime Mover Guards:		Operations	.1003(f)(1)
Connecting Rods	.219(b)(2)	Signs, information, and train-	.1003(e)
Cranks	.219(b)(2)	ing.	
Extension Piston Rods	.219(b)(3)	Container contents	.1003(e)(2)
Flywheels	.219(b)(1)	identification.	
Tail Rods	.219(b)(3)	Lettering	.1003(e)(3)
Projections	.219(h)	Prohibited statements	.1003(e)(4)
Pulleys	.219(d), (k),	Signs	.1003(e)(1)
	(p)(5)	Training and indoctrina-	.1003(e)(5)
Setscrews	.219(h)	tion.	
Shafting	.219(c)	Methylene Chloride:.	
Care	.219(p)(2)	Permissible Exposure Limits	.1052(c)
Guarding	.219(c)(2), (3)	Exposure Monitoring	.1052(d)
Installation	.219(c)(1)	Regulated Areas	.1052(e)
Projecting Shafts	.219(c)(4)	Methods of Compliance	.1052(f)
Sprockets	.219(f)	Respiratory Protection	.1052(g)
Standards Sources	.221	Protective Work Clothing	.1052(h)
Textile Industry	.219(a)(3)	and Equipment.	
edical Services: (see also First	.151	Hygiene Facilities	.1052(i)
Aid Personnel Protective		Medical Surveillance	.1052(j)
Equipment).		Hazard Communications	.1052(k)
Asbestos	.1001(j)	Employee Information and	.1052(I)
First Aid	.151	Training.	
Labor Camps	.142(k)	Recordkeeping	.1052(m)
Pulpwood Logging	.266(c)(1)	4,4-Methylenedianiline:	
Textiles	.262(pp)	Airborne Concentration	.1050(c)
Welding	.252(c)(13)	Compliance	.1050(g)
Labor Camps	.142(k)	Emergency Situations	.1050(d)
Radiation Exposure Records	.96(n)	Hazard Communication	.1050(k)
Standards Sources	.153	Exposure, Permissible	.1050(c)
Medical Surveillance	.120(b)(5), (f)	Housekeeping	.1050(I)
lercantile Occupancies	.106(d)(5)(iv)	Hygiene Facilities and Prac-	.1050(j)
lercury	.252(f)(10)	tices.	40=0()
Exposure Limit	.95(b)	Medical Surveillance	.1050(m)
letal Cutting: (see Cutting and		Monitoring	.1050(e)
Welding)	26	Personal Protective Equip-	.1050(i)
letal Ladders, Portable: (see	.26	ment.	4050(1)
also Ladders, Portable Metal).	1002	Clothing	.1050(i)
lethyl chloromethyl ether	.1003	Recordkeeping	.1050(n)
Area requirements	.1003(c)	Regulated Areas	.1050(f)
Closed system oper-	.1003(c)(2)	Respiratory protection	.1050(h)
ation.	1003(0)(1)	Mills Rulp Paper and Paper	.216(a)(4)
Isolated systems Maintenance and de-	.1003(c)(1)	Mills, Pulp, Paper and Paper-	.261
contamination activi-	.1003(c)(5)	board (see also Pulp, Paper and Paperboard Mills).	
ties.		Mills, Rubber and Plastics Indus-	
	1003(0)(3)	•	
Open-vessel system op- erations.	.1003(c)(3)	try:	211(a)
erations. Transfer from a closed	1003(0)(4)	Definitions	.211(c)
	.1003(c)(4)	Location Protection	.216(d)(1)
operation.	1003(a)	Roll Heights	.216(a)(4)
Medical surveillance	.1003(g)	Safety Controls	.216(b) .216(b)(3)
Evaminations			
ExaminationsRecords	.1003(g)(1)	Auxiliary Equipment Safety Trip Control	

29 CFR Ch. XVII (7-1-99 Edition)

Pt. 1910, Index

SUBJECT INDEX FOR 29 CFR PART 1910—OC-CUPATIONAL SAFETY AND HEALTHSTANDARDS—Continued

HEALTHSTANDARDS—COILLING	ieu
Subject term	Section No.
Stopping Limits Switches, Trip and Emergency.	.216(f)(1), (2) .216(e)
Minors: Ionizing Radiation Exposure	.96(b)(3), (c)(2), (d)(2)(ii)
Minors Employment Mixing:	.217(f)(4)
Blasting Agents	.109(g)(2), (3); (h)(3), (4)
Explosives Molding Machines Monitoring:	.109(h)(3), (4) .213(n)
Asbestos	.1001(f)
Ionizing Radiation	.96(d)
Mortising Machines	.213(e)
Motor Fuels	.110(e)
Motor Vehicles:	(-)
Anhydrous Ammonia	.111(f)
Motorized Hand Trucks: (see	.178
also Powered Industrial	
Trucks).	
Multi-piece Rim Wheels	.177
alpha-Napthylamine	.1003
Area requirements	.1003(c)
Closed system oper-	.1003(c)(2)
ation. Contamination control	.1003(d)(4)
Emergencies	.1003(d)(2)
General regulated area requirements.	.1003(d)
Hygiene facilities and practices.	.1003(d)(3)
Isolated systems	.1003(c)(1)
Maintenance and de- contamination activi- ties.	.1003(c)(5)
Open-vessel system op- erations.	.1003(c)(3)
Transfer from a closed operation.	.1003(c)(4)
Medical surveillance	.1003(g)
Examinations	.1003(g)(1)
Records	.1003(g)(2)
Regulated area require- ments.	.1003(d)
Contamination control	.1003(d)(4)
Emergencies	.1003(d)(2)
Hygiene facilities and practices.	.1003(d)(3)
Reports	.1003(f)
Incidents	.1003(f)(2)
OperationsSigns, information, and train-	.1003(f)(1) .1003(e)
ing. Container contents	.1003(e) .1003(e)(2)
identification.	.1003(6)(4)
Lettering	.1003(e)(3)
Prohibited statements Signs	.1003(e)(4) .1003(e)(1)

HEALTHSTANDARDS—Continu	
Subject term	Section No.
Training and indoctrina- tion.	.1003(e)(5)
beta-Napthylamine	.1003
Area requirements	.1003(c)
Contamination control	.1003(d)(4)
Closed system oper- ation.	.1003(c)(2)
Emergencies	.1003(d)(2)
General regulated area requirements.	.1003(d)
Hygiene facilities and practices.	.1003(d)(3)
Isolated systems	.1003(c)(1)
Maintenance and de-	.1003(c)(5)
contamination activi- ties.	.1003(0)(0)
Open-vessel system op- erations.	.1003(c)(3)
Transfer from a closed operation.	.1003(c)(4)
Medical surveillance	1003(a)
Examinations	.1003(g)
	.1003(g)(1)
Records	.1003(g)(2)
Regulated area require- ments.	.1003(d)
Contamination control	.1003(d)(4)
Emergencies	.1003(d)(2)
Hygiene facilities and practices.	.1003(d)(3)
Reports	.1003(f)
Incidents	.1003(f)(2)
Operations	.1003(f)(1)
Signs, information, and train-	.1003(e)
ing.	
Container contents identification.	.1003(e)(2)
Lettering	.1003(e)(3)
Prohibited statements	.1003(e)(4)
Signs	.1003(e)(1)
Training and indoctrina-	.1003(e)(5)
tion.	1003(e)(5)
Needle Beam Scaffolds	.28(n)
4-Nitrobiphenyl	.1003
Area requirements	.1003(c)
Closed system operation.	.1003(c)(2)
Isolated systems	.1003(c)(1)
Maintenance and de-	.1003(c)(1)
contamination activi- ties.	.1003(0)(3)
Open-vessel system op- erations.	.1003(c)(3)
Transfer from a closed operation.	.1003(c)(4)
Medical surveillance	.1003(g)
Examinations	
	.1003(g)(1)
Records	.1003(g)(2)
Regulated area require-	.1003(d)
ments.	
ments. Contamination control	.1003(d)(4)

SUBJECT INDEX FOR 29 CFR PART 1910—OC-CUPATIONAL SAFETY AND SUBJECT INDEX FOR 29 CFR PART 1910—OC-CUPATIONAL SAFETY AND HEALTHSTANDARDS—Continued

HEALTHSTANDARDS—Continued

HEALTHSTANDARDS—COILLING	ieu	HEALTHSTANDARDS—COILLING	Jeu
Subject term	Section No.	Subject term	Section No.
Hygiene facilities and	.1003(d)(3)	Standards Sources	.99
practices.		Nonpotable Water	.120(n)(2)
Reports	.1003(f)	Noxious Gases, Storage Areas	.178(i)
Incidents	.1003(f)(2)	Nozzles:	
Operations	.1003(f)(1)	Abrasive Blasting	.94(a)(2)(iii),
Signs, information, and train-	.1003(e)		.244(b)
ing.		Gasoline	.106(g)(3)(vi)
Container contents	.1003(e)(2)	Standpipe	.158(c)(4)
identification.		Occupant Load	.37(d)
Lettering	.1003(e)(3)	Occupational Noise Exposure:	
Prohibited statements	.1003(e)(4)	(see Noise Exposure)	
Signs	.1003(e)(1)	Odorizing Gases	.110(b)(1)
Training and indoctrina-	.1003(e)(5)	Open-Sided Floors	.23(c)
tion.	4000	Open Surface Tanks: (see	
N-Nitrosodimethylamine	.1003	Tanks: Open Surface)	
Area requirements	.1003(c)	Openings: (see also Floor Open-	.23
Closed system oper-	.1003(c)(2)	ings (Holes), Wall Openings	
ation.	.1003(c)(1)	(Holes)).	
Isolated systems Maintenance and de-		Tanks:	100(h)(4)(i)
contamination activi-	.1003(c)(5)	Inside	.106(b)(4)(iv)
ties.		Organic Peroxide Coatings: (see	.107(m)
Open-vessel system op-	.1003(c)(3)	also Dual Component Coat-	
erations.	.1003(0)(3)	ings).	
Transfer from a closed	.1003(c)(4)	Outdoor Storage: Flammable Liquids	106(4)(6)
operation.	.1003(0)(4)	Outlet Headers, welding	.106(d)(6) .253(c)(4)
Medical surveillance	.1003(g)	Protective Equipment	.253(e)(4)
Examinations	.1003(g) .1003(g)(1)	Outrigger Scaffolds	.233(e)(4)
Records	.1003(g)(1)	Outside Storage Trucks	.178(c)(2)(ix), (xi)
Regulated area require-	.1003(d)	Ovens	.263(I)
ments.	.1000(u)	Direct-Fire	.263(I)(10)
Contamination control	.1003(d)(4)	Direct Recirculating	.263(I)(11)
Emergencies	.1003(d)(2)	Electrical Heating Equipment	.263(I)(8)
Hygiene facilities and	.1003(d)(3)	General Requirements	.263(I)(9)
practices.	(-)(-)	Indirect Recirculating	.263(I)(15)
Reports	.1003(f)	Location	.263(I)(1)
Incidents	.1003(f)(2)	Mechanical Parts	.263(I)(3)
Operations	.1003(f)(1)	Overflow Pipes, Dip Tanks	.125(b)
Signs, information, and train-	.1003(e)	Overhead Cranes: (see also	.179
ing.		Overhead and Gantry Cranes).	
Container contents	.1003(e)(2)	Overhead and Gantry Cranes:	
identification.		Access	.179(c)(2)
Lettering	.1003(e)(3)	Adjustments	.179(I)(3)
Prohibited statements	.1003(e)(4)	Brakes	.179(f)
Signs	.1003(e)(1)	Bridge Bumpers	.179(e)(2)
Training and indoctrina-	.1003(e)(5)	Cabs	.179(c)
tion.		Clearances	.179(b)(6)
Nitrous Oxide	.105	Effective Dates	.179(b)(2), .182
Administrative Controls	.95(b)(1)	Electric Equipment	.179(g)
Effective Dates	.114	Fire Extinguishers	.179(c)(3), (o)(3)
Engineering Controls	.95(b)(1)	Footwalks	.179(d)
Standards Sources	.115	Guards	.179(e)(5), (6)
Noise Exposure	.95	Handrails	.179(d)(3), (4)(ii)
Effective Dates	.98	Hoisting Equipment	.179(h)
Personal Protective Equip-	.95(b)(1), (c), (i),	Hoisting Rope Guards	.179(e)(5)
ment.	(j)	Inspections	.179(j), (m)
Pulpwood Logging	.266(c)(1)(vi)	Ladders	.179(d)(4)
Standards Sources	.99	Lighting	.179(c)(4)
Nonionizing Radiation	.97	Load Handling	.179(n)
Effective Dates	.98	Maintenance Modifications	.179(l)
Electromagnetic Radiation	.31(a)	IVIOUIIICALIOTIS	(c)(u)(s)

SUBJECT INDEX FOR 29 CFR PART 1910—OC-CUPATIONAL SAFETY AND HEALTHSTANDARDS—Continued

	HEALTHSTANDARDS—Continu	ied	HEALTHSTANDARDS—Continu	rea
Rail Clamps	Subject term	Section No.	Subject term	Section No.
Rail Clamps	Moving Part Guards	.179(e)(6)	Face Protection	.133
Rail Sweeps	Rail Clamps	.179(b)(4)		.156
Rated Load:				.136
Markings		- (-/(/		
Tests		.179(b)(5)		
Repairs				
Rope inspection				1.20(9)
Stairways				135
Standards Sources				
Testing				
Toeboards			r dip and r aper wills	
Trolley Bumpers		\ <i>'</i>	Dulpwood Logging	
Trolley Stops				
Warning Devices 179(i) Welding 252-257 Wind Indicators 179(b)(4) Booths 252(b)(2)(iii) Overlead Wires: 180(j)(4) Cable 252(b)(2)(iii) Overspray Collectors 181(j)(5)(iv) Eye Protection 252(b)(3) Ovsygensy Collectors 107(b)(6) Helmets 252(b)(2) Oxygensy Collectors 107(b)(6) Helmets 252(b)(2) Oxygen Systems 114 Railling 252(b)(2)(ii)(H) Standards Sources 115 Shade Numbers, Lenses. 252(b)(2)(ii)(H) Oxygen-Fuel Gas Systems 253 Outlet Headers 253(c)(4) Physical Hazards Markings: (see also Color Codes, Physical Hazards Markings: (see also Color Codes, Physical Hazards Markings. 144 Standards Sources 144 Oxygen-Fuel Gas Systems 253(c)(2) Standards Sources 150 Piping Systems 253(c)(2) Standards Sources 150 Piping Systems 253(c)(2) Bioard Wharves: (see also Wharves) 177cks Used 178(c)(2)(x) Paints: Stepladders 253(c)(4) Pipins (see Piping, Fittings and Tubin				
Wind Indicators				
Overhead Wires: Cable				
Derricks 181(j)(5)(iv)		.179(b)(4)	Booths	.252(b)(2)(iii)
Derricks 181(j)(5)(iv)	Overhead Wires:		Cable	.252(b)(1)(ii)
Overspray Collectors	Cranes	.180(j)(4)	Clothing	.252(b)(3)
Overspray Collectors .107(b)(6) Helmets .252(b)(2) Oxygen: (see also Bulk Oxygen .104 Railing .252(b)(2)(ii)(H) Systems). .114 Lenses. .252(b)(2)(ii)(H) Standards Sources .115 Physical Hazards Markings: (see also Color Codes, Physical Hazards: Markings). .144 Oxygen-Fuel Gas Systems .253(d) 253(d) Effective Dates .149 Oxygen Manifolds: .253(e) Standards Sources .150 Protective Equipment .253(e) Standards Sources .150 Oxygen Manifolds: .253(e) Standards Sources .150 Protective Equipment .253(e) Standards Sources .150 Oxygen Manifolds: .253(e) Standards Sources .150 Paints: .253(e)(2) .255(c)(2) .253(e) Pipers and Wharves: .178(c)(2)(x) Paints: .253(e)(3) .255(e)(4)(iii) .255(e)(2) .255(e)(4)(iii) .255(e)(2) .255(e)(2) .255(e)(2) .255(e)(2) .255(e)(2) .255(e)(2) .255(e)(2) .255(e)(2) .	Derricks	.181(j)(5)(iv)	Eye Protection	.252(b)(2)
Avgorn Systems Systems Standards Sources 114 Lenses Standards Sources 115 Standards Sources 252(a)(2)(iv) Standards Sources 253(a)(2)(iv) Standards Sources 114 Standards Markings Stems 253(a)(2) Standards Sources 144 Standards Saviting Standards Sources 144 Standards Saviting 144 Standards Sources 150 Stan	Overspray Collectors	.107(b)(6)	Helmets	
Systems). Shade Numbers, Lenses. 252(b)(2)(ii)(H) Storage .114 Lenses. .252(b)(2)(ii)(H) Oxygen-Fuel Gas Systems .253(c)(4) .252(a)(2)(iv) .253(c) .253(c) Outlet Headers .253(c) .253(d)				
Effective Dates				
Standards Sources		114		
Storage				
Oxygen-Fuel Gas Systems 253 (c)(4) Effective Dates 149 Piping Systems 253(d) Standards Sources 150 Protective Equipment 253(d) Standards Sources 150 Oxygen Manifolds: 253(c)(2) Trucks Used 178(c)(2)(x) High Pressure 253(c)(3) Pipressure 178(c)(2)(x) Painters' Stepladders 253(c)(3) Pips: 1725(b) Painters' Stepladders 255(c)(4)(ii) Dip Tanks 125(b) Color Code 144 37(o) Pipring: (see Piping, Fittings and Tubing: Piping, Valves and Tubing: Piping, Valves and Tubing: Piping, Fittings and Tubin				.144
Outlet Headers 253(c)(4) Effective Dates 149 Piping Systems 253(d) Standards Sources 150 Protective Equipment 253(e) Piers and Wharves: (see also Wharves) 178(c)(2)(x) Oxygen Manifolds: 253(c)(3) Piers and Wharves: 178(c)(2)(x) High Pressure 253(c)(3) Piers and Wharves: 178(c)(2)(x) Painters' Stepladders 253(c)(4)(ii) Pipers 178(c)(2)(x) Painters' Stepladders 255(c)(4)(ii) Pipers 178(c)(2)(x) Paints: Color Code 144 170(e)(6) 175(e) Sale also Pulp, Paper and Paperboard Mills: 2561 178(c)(2)(x) 178(c)(2)(x) Sale also Pulp, Paper and Paperboard Mills: 253(c)(4) Piping Cisee Piping, Fittings and Tubing: 125(b) Personal Protective Equipment: 22(b) 22(b) Anhydrous Ammonia 111(b)(f) Saseaus Hydrogen Systems 144(b)(5) 111(b)(f) 111(b)(f) Personal Protective Equipment: (see also Lifelines, and Other Piping Systems, Oxygen-Fuel 253(d) 136(c)(1)(iv) 110(b)(1)				
Piping Systems				
Protective Equipment				
Oxygen Manifolds: High Pressure		l ',		.150
High Pressure		.253(e)	Piers and Wharves: (see also	
Low Pressure			Wharves)	
Painters' Stepladders	High Pressure	.253(c)(2)	Trucks Used	.178(c)(2)(x)
Paints: Color Code	Low Pressure	.253(c)(3)	Pipes:	
Paints: Color Code	Painters' Stepladders	.25(c)(4)(ii)	Dip Tanks	.125(b)
Color Code	Paints:			
Fire Retardant	Color Code	.144		
Paper and Paperboard Mills: (see also Pulp, Paper and Paperboard Mills). Passageways, Working Surfaces Permissible Exposure Limits Personal Protective Equipment: (see also Lifelines, and Other Terms Listed Below) Abrasive Blasting Asbestos Exposure Clothing	Fire Retardant	.37(o)		- (-)
(see also Pulp, Paper and Paperboard Mills). Passageways, Working Surfaces Permissible Exposure Limits Personal Protective Equipment: (see also Lifelines, and Other Terms Listed Below) Abrasive Blasting Clothing	Paper and Paperboard Mills:	.261		
perboard Mills). Passageways, Working Surfaces Permissible Exposure Limits				
Passageways, Working Surfaces Permissible Exposure Limits				
Permissible Exposure Limits		22(h)	Aphydrous Ammonia	111/b)/7)
Personal Protection: (see also Personal Protective Equipment). Personal Protective Equipment: (see also Lifelines, and Other Terms Listed Below) Abrasive Blasting				
Personal Protective Equipment: (see also Lifelines, and Other Terms Listed Below) Abrasive Blasting Clothing Bloodborne pathogens, exposure to, use of ppe. Electrical Protective Equipment. (Electrical safety-related work practices, use of ppe. Emergency Showers and Fountains: Pulp, Paper and Paperboard Mills. Personal Protective Equipment: (see also Lifelines, and Other Terms Listed Below) Abrasive Blasting Abrasive Bla				
ment). Liquefied Petroleum Gases Safety Relief Devices .110(b)(8) Personal Protective Equipment: (see also Lifelines, and Other Terms Listed Below) Piping Systems, Oxygen-Fuel .253(d) Abrasive Blasting .94(a)(5) Fittings .253(d) Asbestos Exposure .1001(d) Installation .253(d)(3) Clothing .1001(d) Painting .253(d)(4) Bloodborne pathogens, exposure to, use of ppe. Electrical Protective Equipment .1330(c)(2)(ii), (d)(2)(i) and (3) Piping Joints .253(d)(1) Electrical Protective Equipment .333(c)(2), Signs .253(d)(2) .253(d)(2) Electrical safety-related work practices, use of ppe. Emergency Showers and Fountains: .335(a) Station Outlets .253(d)(4) Fountains: .253(d)(5), (18) .253(d)(5), (18) .253(d)(5) Pulp, Paper and Paperboard Mills. .261(g)(5), (18) Piping, Valves, and Fittings: .252(d)(1)(vii)		.219(p)(1)		
Personal Protective Equipment: (see also Lifelines, and Other Terms Listed Below) Abrasive Blasting				
(see also Lifelines, and Other Terms Listed Below) Piping Systems, Oxygen-Fuel .253(d) Abrasive Blasting .94(a)(5) Fittings .253(d)(1) Asbestos Exposure .1001(d) Installation .253(d)(3) Clothing .1001(d)(3) Painting .253(d)(3) Bloodborne pathogens, exposure to, use of ppe. .1030(c)(2)(ii), (d)(2)(i) and (3) Piping Joints .253(d)(1) Electrical Protective Equipment .137, .268(f) Pressure Relief Devices .253(e)(2) Protective Equipment .253(d)(4) .253(d)(4) Electrical safety-related work practices, use of ppe. .333(c)(2), 335(a) Signs .253(d)(2) Emergency Showers and Fountains: .335(a) Station Outlets .253(d)(5) Pulp, Paper and Paperboard Mills. .261(g)(5), (18) Piping, Valves, and Fittings: .252(d)(1)(vii)	- /			
Piping Systems, Oxygen-Fuel .253(d) .253			Safety Relief Devices	
Abrasive Blasting				
Asbestos Exposure				
Clothing				.253(d)(1)
Clothing	Asbestos Exposure	.1001(d)	Installation	.253(d)(3)
Bloodborne pathogens, exposure to, use of ppe. Color of the practices, use of ppe.		.1001(d)(3)	Painting	.253(d)(4)
posure to, use of ppe. Content to the proper to the pr	Bloodborne pathogens, ex-	.1030(c)(2)(ii),		
Electrical Protective Equipment. Electrical safety-related work practices, use of ppe. Emergency Showers and Fountains: Pulp, Paper and Paperboard Mills. Electrical safety-related work practices, use of ppe. Safety Signs	posure to, use of ppe.	(d)(2)(i) and (3)		.253(d)(2)
ment. Electrical safety-related work practices, use of ppe. Emergency Showers and Fountains: Pulp, Paper and Paperboard Mills. Protective Equipment				
Electrical safety-related work practices, use of ppe. Emergency Showers and Fountains: Pulp, Paper and Paperboard Mills. Electrical safety-related work practices, use of ppe. 333(c)(2), 3igns		' '/		
practices, use of ppe. 335(a) Station Outlets		.333(c)(2)		
Emergency Showers and Fountains: Pulp, Paper and Paperboard Mills. Emergency Showers and Testing				
Fountains: X-ray Inspections		.000(a)		
Pulp, Paper and Paper- board Mills. 261(g)(5), (18) Piping, Valves, and Fittings: Flammable and Combustible .106(c)				
board Mills. Flammable and Combustible .106(c)		264(a)(E) (40)		.202(u)(1)(VII)
		.∠o i(g)(ɔ), (¹iఠ)		400(-)
Eye Protection 1.133 Liquids.		400		.106(C)
	Eye Protection	⊥.133	Liquids.	I

TIEAETHOTANDARDO CONTINO	100	TIERETTIOTANDANDO CONTINO	100
Subject term	Section No.	Subject term	Section No.
Corrosion Protection	.106(c)(5)	Batteries	.178(g)
Design	.106(c)(1)	Combustible Dusts	.178(c)(2)(vi)
Joints	.106(c)(3)	Conversion	.178(d), (q)(12)
Materials	.106(c)(2)	Design and Construction	.178(a)(2)
Supports	.106(c)(4)	Designated Locations	.178(c)(1)
Testing	.106(c)(7)	Designations, Trucks:	.170(0)(1)
Valves	.106(c)(7)	D	.178(b)(1)
Liquefied Petroleum Gases		DS	.178(b)(2)
	.110(h)(7)		
Processing Plants	.106(h)(4)(ii)	DY	.178(b)(3)
Pits	.23(a)(5)	E	.178(b)(4)
Drains	.110(d)(11)	ES	.178(b)(5)
Planing Machines	.213(n)	EE	.178(b)(6)
Plasterers' Scaffolds	.28(o)	EX	.178(b)(7)
Plastics Industry: (see also Mills,		G	.178(b)(8)
Rubber and Plastics Industry)		GS	.178(b)(9)
Auxiliary Equipment	.216(a)(3)	LP	.178(b)(10)
Effective Dates	.216(a)(1), (2),	LPS	.178(b)(11)
	.220	Effective Dates	.182 ^ ^
Installations:		Fire Protection	.178(a)(1)
Existing	.216(a)(2)	Front End Attachments	.178(a)(5)
New	.216(a)(1)	Fuel Handling	.178(f)
Mills and Calenders	.216	Gases and Fumes	.178(i)
Standards Sources	.221	Grain Handling	.178(c)(2)(vi), (b)
Platform Lift Trucks: (see also	.178	Hazardous Materials	.178(c)(2)
Powered Industrial Trucks).		Lighting	.178(h)
Platforms, Scaffolds: (see also		Loading	.178(n)
Listings Under Specific Type			
Scaffold)		Maintenance	.178(q)
	22(a)	Markings	.178(a)(6)
Guarding Manlifts	.23(c)	Modifications	.178(a)(4)
Pneumatic Powered Tools	.68(c)(3)	Operations	.178(p)
Airhoses	.243(b)	Repairs	.178(q)
	.243(b)(2)	Safety Guards	.178(e)
Portable	.243(b)(1)	Standards Sources	.183
Point of Operation Guarding	.212(a)(3),	Training Operators	.178(I)
D " 1 '	.217(c)	Traveling	.178(n)
Polishing: (see Grinding,		Truck Operations	.178(m)
Polishing and Buffing)	457	Powered Platforms	.66–.70
Portable Fire Extinguishers: (see	.157	Access	.66(f)(3) (i)(K),
also Fire Extinguishers, Port-			(ii)(D),
able).			(iii)(C)(2),
Portable Metal Ladders: (see	.26		(f)(5)(ii)(J)
also Ladders, Portable Metal).		Application	.66(b)
Portable Stepladders: (see Step-		Buildings, affected parts	.66(e)
ladders, Portable)		Definitions	.66(d)
Portable Tank Storage: (see		Electrical	.66(e)(11), (f)(8)
Tank Storage, Portable)		Equipment	.66(f)
Portable Tanks: (see Tanks,		Fall Arrest systems	66(f)(5)(ii)(L),
Portable)		·	(M), (iii)(B), (j),
Portable Tools: (see also Pow-	.244		App. C
ered Tools, Hand and Port-		Hoisting Equipment	.66(f)(4), (g)(6)
able).		Inspections	.66(g)
Portable Welding Machines: (see		Lockout	.66(f)(3)(i)(J)
Welding Machines, Portable)		Maintenance	.66(e)(5), (10),
Portable Wood Ladders: (see	.25	diritoriarioo	(g), (h)
also Ladders, Portable Wood).		Manlifts	.68
Powder Coatings	.107(I)	Reshackling Hoists	.66(h)(4)
Power Presses, Mechanical:	. 107 (1)	Ropes	
(see Mechanical Power Press-		πορεσ	.66(f)(7), (g)(5),
•		Standarda Caurasa	(h)(3), (4)
es)		Standards Sources	.69
Powered Industrial Trucks:	179(0)(2) (7)	Tests	.66(g)
Approval Labels	1.110(a)(3), (1)	Vehicle-Mounted	.07

SUBJECT INDEX FOR 29 CFR PART 1910—OC-CUPATIONAL SAFETY AND HEALTHSTANDARDS—Continued

HEALTHSTANDARDS—CONTINUED		HEALTHSTANDARDS—COILLING	ieu
Subject term	Section No.	Subject term	Section No.
Powered Tools, Hand and Port-		Examinations	.1003(g)(1)
able:		Records	.1003(g)(2)
Abrasive Wheels	.243(c)	Regulated area require-	.1003(d) ´
Compressed Air Cleaning	.242(b)	ments.	
Definitions	.241	Contamination control	.1003(d)(4)
Effective Dates	.245	Emergencies	.1003(d)(2)
Employees	.242(a)	Hygiene facilities and	.1003(d)(3)
Explosive Actuated Fas-	.243(d)	practices.	
tening.		Reports	.1003(f)
Guarding	.243	Incidents	.1003(f)(2)
Lawn Mowers, Power	.243(e)	Operations	.1003(f)(1)
Pneumatic Powered	.243(b)	Signs, information, and train-	.1003(e)
Standards Sources	.246	ing.	
Woodworking	.243(a)	Container contents	.1003(e)(2)
Presses: (see also Mechanical		identification.	
Power Presses)		Lettering	.1003(e)(3)
Cold Trimming	.218(g)(2)	Prohibited statements	.1003(e)(4)
Forging	.218(f)	Signs	.1003(e)(1)
Hot Trimming	.218(g)(2)	Training and indoctrina-	.1003(e)(5)
Hydraulic Forging	.218(f)(2)	tion.	
Trimming	.218(g)	Protective Clothing: (see Cloth-	
Pressure Gages, Air Receivers	.169(b)(3)	ing, Protective and Personal	
Pressure Vessels	.106(b)(1)(v),	Protective Equipment)	
	.217(b)(12)	Protective Equipment, Piping:	.253(e)
Chemical Plants	.106(i)(3)	(see also Personal Protective	
Distilleries	.106(i)(3)	Equipment).	
Pulp and Paper Mills	.216(g)(16), (17)	Hoses and Connections	.253(5)
Refineries	.106(i)(3)	Pressure-Reducing Regula-	.253(6)
Pressures: (see Safety Relief		tions.	
Devices)		Stations Outlet	.253(4)
Prime Mover Guards	.219(b)	Pulleys	.219(d), (k),
Primers, Ammunition	.109(j)(4)		(p)(5)
Process safety management of	.119	Pulp, Paper and Paperboard	
highly hazardous chemicals		Mills:	004()(40)
(see Chemicals, etc.).	400(1)	Barking Devices	.261(c)(12)
Processing Plants, Flammable	.106(h)	Belt Conveyors	.261(c)(15)
and Combustible Liquids.	400/5\/4\	Bleaching	.261(h)
Application	.106(h)(1)	Bridge or Dock Plates	.261(c)(11)
Buildings	.106(h)(3)	Chemical Processes	.261(g)
Fire Protection	.106(h)(6)	Cranes	.261(c)(8)
Housekeeping Ignition Sources	.106(h)(8) .106(h)(7)	Finishing Rooms Hand Tools	.261(1)
Liquid Handling	.106(h)(7)		.261(c)(13)
Loading	.106(h)(4)	Handling Lighting	.261(c), (d)
Location	.106(h)(2)	Lighting	.261(b)(2),
Maintenance		Lockouts	(c)(10), (k)(21)
Profile Lathes	.106(h)(8) .213(o)	Machine Rooms	.261(b)(1) .261(k)
Projections	.219(h)	Materials Handling	.261(m)
beta-Propiolactone	.1003	Mechanical Pulp Processes	.261(ii)
Area requirements	.1003 .1003(c)	Personal Protective Equip-	.261(d)(1)
Closed system oper-	.1003(c)(2)	ment.	.201(u)(1)
ation.	.1000(0)(2)	Pulpwood:	
Isolated systems	.1003(c)(1)	Preparation	.261(e)
Maintenance and de-	.1003(c)(5)	Removal	.261(c)(14)
contamination activi-		Rags and Old Paper	.261(t)(14)
ties.		Safe Practices	.261(b)
Open-vessel system op-	.1003(c)(3)	Signs:	0.(0)
erations.		Conveyors	.261(c)(16)
Transfer from a closed	.1003(c)(4)	Traffic	.261(c)(9)
operation.	(-)(')	Standards Sources	.261(a)(3), (4);
Medical surveillance	.1003(a)	2	.268
	(3)		

SUBJECT INDEX FOR 29 CFR PART 1910—OC-CUPATIONAL SAFETY AND SUBJECT INDEX FOR 29 CFR PART 1910—OC-CUPATIONAL SAFETY AND HEALTHSTANDARDS—Continued

HEALTHSTANDARDS—Continued

Subject term	Section No.	Subject term	Section No.
Stock Preparation	.261(j)	Ramps:	
Storage	.261(c), (d)	Egress	.37(j)
Chocking Rolls	.261(d)(4)	Rated Load Markings:	10.07
Clearances	.261(d)(2)	Cranes	.179(b)(5)
Piling	.261(d)(3)	Derricks	.181(c)(2)
Traffic Warning Signs	.261(c)(9)	Rated Load Test:	.101(0)(2)
Pulpwood Logging	.266	Crawler, Locomotive, and	.180(e)(2)
Chain Saw Operations	.266(e)(2)	Truck Cranes.	.100(6)(2)
		Overhead and Gantry	.179(k)(2)
Chipping	.266(h)(4)	,	.179(K)(Z)
Environmental Conditions	.266(d)(5)	Cranes.	
Explosives	.266(d)(10)	Recordkeeping:	4004(:) (:)(0)
First Aid	.266(d)(2), (i)(7),	Asbestos	.1001(i), (j)(6)
	App. A, App. B	Bloodborne pathogens, ex-	.1030(f)(6), (h)
Hand and Portable Powered	.266(e)	posure to.	
Tools.		Building Inspection, assur-	.66(c)
Harvesting	.266(h)	ance for powered platform	
Bucking	.266(h)(3)	use.	
Felling	.266(h)(2)	Communicable Diseases	.142(I)(1) and (2)
Limbing	.266(h)(3)	Cranes:	.,,,
Loading	.266(h)(6)	Crawler, Locomotive	.180(d)(2) and
Machines for Moving Mate-	.266(f)	and Truck.	(6), (e)(2),
rials.	.200(1)	ana maani	(g)(i) and (2)
designated operator	.266(f)(2)	Overhead and Gantry	.179(k)(2), (m)(1)
FOPS/ROPS	.266(f)(3)	Overnead and Gantry	and (2)
overhead guard		Derricks	
	.266(f)(4)	Demicks	.181(g)(1) and
machine access	.266(f)(5)	Foreign Favinment Inches	(3)
exhaust system	.266(f)(6)	Forging Equipment Inspec-	.218(a)(2)
brakes	.266(f)(7)	tion.	400(6)(7)
guarding	.266(f)(8)	Hazardous Waste Oper-	.120(f)(7)
Personal Protective Equip-	.266(d)(1)	ations.	
ment.		Injury Reporting, Welding	.252(c)(13)
Seat Belts	.266(d)(3)	Ionizing Radiation Exposure	.96(m), (o)
Storage	.266(h)(8)	Labor Camps	.142(I)(1) and (2)
Training	.266((i)	Liquid Storage Tanks, Class	.106(g)(1)
frequency	.266(i)(2)	l.	
content	.266(i)(3)	Manlifts	.68(e)(3)
first-aid	.266(i)(7)	Mechanical Power Presses	.217(e)(1)
designated trainer	.266(i)(8)	Personal Monitoring:	
certification	.266(i)(10)	Asbestos	.1001(i)(1)
meetings	.266(i)(11)	Ionizing Radiation	.96(n)
Vehicles	.266(g)	Power Presses Inspection	.217(e)(1)
maintenance	.266(g)(1)	Powered Platforms Inspec-	.66(g)
inspection		tion.	.00(g)
instructions	.266(g)(2) .266(g)(3)	Radiation Exposure	.96(b)(2)(iii),
		Natiation Exposure	
Work Areas	.266(d)(6)		(m)(1), (n),
Pumps, Gasoline: (see also	.106(g)(3), (4)	December Distriction Inc.	(o)(1)
Service Stations).	400(1) 440	Records, Disclosure, Ion-	.96(o)(1)
Pyrotechnics	.109(k), .119	izing Radiation.	
Radial Saws	.213(h)	Respirators	.134(e)(2),
Radiation:			(f)(2)(iv)
lonizing	.96	Welding Operations	.252(c)(13),
Nonionizing	.97		.255(e)
Radioactive Materials:		Records:	
Packaged	.96(h)	Asbestos	.93a(i), (j)(6)
Storage	.96(j)	Ionizing Radiation	.96(m), (n)
Rail Clamps	.179(b)(4),	Mechanical Power Presses	.217(e)(1)
	.180(i)(1)	Refineries, Chemical Plants and	.106(i)
Rail Sweeps	.179(e)(4)	Distilleries.	
Railroad Cars	.176, .178(k)(2)–	Application	.106(j)
	(4)	Fire Protection	
Explosivos			.106(i)(5)
Explosives	1.109(1)	Pressure Vessels	1.100(1)(3)

SUBJECT INDEX FOR 29 CFR PART 1910—OC-CUPATIONAL SAFETY AND HEALTHSTANDARDS—Continued

HEALTHSTANDARDS—Continued		HEALTHSTANDARDS—COILLING	ieu
Subject term	Section No.	Subject term	Section No.
Process Unit Location	.106(i)(4)	Respiratory Protection: (see also	.134
Storage Tanks	.106(i)(1)	Respirators).	04(a)(6) 134(d)
Wharves	.106(i)(2)	Air Quality	.94(a)(6), .134(d) .94(a)(6), .134(d)
Refrigerated Containers:	444(-1)	Fire brigades	.156(f)
Anhydrous Ammonia	.111(d)	Fit testing	.1001(g)(4), App.
Refueling: Cranes	100(:)(4)	Tit tooting	C, .1025(f)(3),
Derricks	.180(i)(4) .181(j)(4)		App. D,
Trucks	.178(p)(2)		.1028(g)(5),
Refuse:	.170(ρ)(2)		App. E,
Disposal	.142(h)		.1048(g)(3)(ii),
Receptacles	.141(a)(4)		App. E
Relief Devices: (see Safety Re-	(۵)(۱)	Gas Mask Canister Identi-	.134(g)
lief Devices)		fication.	
Remote Gas Pumping Systems	.106(g)(3)(v)	Minimum Acceptable Pro-	.134(b)
Residue Disposal: (see Waste	37(3)(-)(-)	gram.	
Disposal)		Permissible Practices	.134(a)(1)
Resistance Welding Equipment	.255(c)	Respirators	.134(a)(2), (b),
Capacitor Discharge Weld-	.255(b)(2)	Use	(c), (e)
ing.		Right to know	.134(e)(5) .1200
Disconnecting Means	.306(d)(2)	Rim wheels, multi-piece	.177
Foot Switches	.255(b)(6)	Ring Test	.215(d)(1)
Grounding	.255(b)(9)	Ripsaws	.213(c), .214(d)
Guarding	.255(a)(4), (b)(4)	Risers, Open	.24(j)
Installation	.255(a)(1)	Rodent Control	.141(a)(5)
Interlocks Safety Pins	.255(b)(3) .255(b)(8)	Labor Camps	.142(j)
Shields	.255(b)(5)	Rolling Scaffolds: (see Work	
Spot and Seam Welding	.255(b)	Platforms, Mobile).	00/-)
Stop Buttons	.255(b)(7)	Roofing Brackets	.28(s)
Thermal Protection	.255(a)(2)	Catch Platforms Construction	.28(s)(3) .28(s)(1)
Resistors:		Supports	.28(s)(1)
Cranes	.179(g)(4)	Rope Inspections:	.20(0)(2)
Respirators: (see also Gas Mask	.134	Cranes	.179(m), .180(g)
Canisters).		Derricks	.181(g)
Abrasive Blasting	.94 (a)(1)(ii),	Ropes:	
Air Cumple	(a)(5)	Cranes	.179(m), .180(g)
Air Supply Asbestos	.94(a)(6), .134(d) .1001(d)(1), (2)	Hoists	.179(h)(2)
Cleaning	.134(b)(5), (f)(3)	Inspections	.179(m), .180(g)
Color Codes	.134(g)(6)	Running Derricks	.179(m)(1) .181(g)
Employer Provided	.134(a)(2)	Idle Ropes	.181(g)(3)
Fire brigades	.156(f)	Limited Travel	.181(g)(2)
Identification	.134(g)	Nonrotating Ropes	.181(g)(4)
Inspection	.134(b)(7), (f)	Running	.181(g)(1)
Labeling	.134(g)	Powered Platforms	.66(f)(7), (g)(5),
Maintenance	.134(f)		(h)(3), (4)
Minimum Acceptable Pro-	.134(b)	Rotary Lawn Mowers	.243(e)(1), (4)
gram.	450(0)(0)	Rotating Work Platforms: (see	.67
Positive-pressure Pulp, and Paper Mills	.156(f)(2)	also Vehicle-Mounted	
Fulp, and Faper Willis	.261(g)(2), (6), (10), (15)(ii)	WorkPlatforms).	
Repairs	.134(f)(4)	Rubber Industry: (see also Mills, Rubber and Plastics Industry)	
Selection	.134(c)	Auxiliary Equipment	.216(a)(3), (b)(3)
Storage	.134(b)(6), (f)(5)	Effective Dates	.216(a)(1), (2);
Training	.134(b)(3)		.220
Use	.134(e)	Installations:	
Welding	.252(c)(4)(ii), (iii);	Existing	.216(a)(2)
	(5)(ii); (7)(ii);	New	.216(a)(1)
	(8); (9); (10)	Mills and Calenders	1.∠16

HEALTHSTANDARDS—COILLITUEG		TEALTHSTANDARDS—Continued		
Subject term	Section No.	Subject term	Section No.	
Standards Sources	.221	Sawmills:		
Rubber Protective Equipment	.221	Bins, Bunkers, Hoppers, and	.265(c)(23)	
Rung Ladders, Portable	.25(c)(3)	Fuel Houses.		
Running Ropes:	. , , ,	Lighting	.265(c)(23)(iii)	
Cranes	.179(m)(1),	Loading Bins	.265(c)(23)(ii)	
	.180(g)(1)	Blower Systems	.265(c)(20)	
Derricks	.181(g)(1)	Building Facilities	.265(c)	
Runway Conductors:	,	Docks	.265(c)(4)	
Cranes	.179(g)(6)	Emergency Exits	.265(c)(6)	
Runway Protection	.23(c)	Fire Escapes	.265(c)(6)	
Safety Belts: (see also Lifelines)		Floors	.265(c)(3)	
Powered Platforms	.66(f)(5(ii), (L),	Lighting	.265(c)(9)	
	(M), (iii)(B), (j),	Platforms	.265(c)(4)	
	App. C	Stairways	.265(c)(5)	
Pulp, Paper, and Paper-	.261(g)(4), (15)	Handrails	.265(c)(5)(ii)	
board Mills.		Lighting	.265(c)(5)(iii)	
Scaffolding	.28(j)(4), (n)(8),	Tanks	.265(c)(8)	
-	(s)(3),	Vats	.265(c)(8)	
	(t)(2),(u)(6)	Walkways	.265(c)(4)	
Welding	.252(b)(4)(iv)	Work Areas	.265(c)(2)	
Safety Color Codes:		Burners	.265(c)(29)	
Effective Dates	.149	Chippers	.265(c)(21)	
Standards Sources	.147	Conveyors	.265(c)(18)	
Safety Devices:		Definitions	.265(b)	
Ladders	.27(d)(5)	Effective Dates	.265(j)	
Safety Guard Design, Abrasive	.215(a)(2),	Exhaust Systems	.265(c)(20)	
Wheel Machinery.	(b)(10)–(12)	Gas Piping and Appliances	.265(c)(15)	
Safety Instruction Signs	.145(c)(3), (d)(6)	General Requirements	.265(a)	
Safety Relief Devices:		Hydraulic Systems	.265(c)(13)	
Bulk Oxygen Systems	.104(b)(6), (7)(ii)	Kilns, Dry	.265(f)	
Flammable Liquids	.107(e)(8)	Log Breakdown	.265(e)	
Gaseous Hydrogen Systems	.103(b)(1)(ii)	Log Handling, Sorting, and	.265(d)	
Liquefied Hydrogen Systems	.103(c)(1)(iv)	Storage.	',	
Liquefied Petroleum Gases	.110(b)(10),	Barking Devices	.265(d)(4)	
	(c)(7), (d)(4),	Log Decks	.265(d)(3)	
	(e)(7), (g)(7),	Storage Areas	.265(d)(2)	
	(h)(4)	Unloading	.265(d)(1)	
Non-DOT Containers	.110(d)(4)	Unloading Areas	.265(d)(2)	
Spraying	.107(e)(8)	Lumber:		
Safety-Toe Footwear: (see Foot		Loading	.265(c)(28)	
Protection)		Piling	.265(c)(27)	
Sanding Machines	.213(p),	Storage	.265(c)(27)	
	.243(a)(3)	Marking Physical Hazards	.265(c)(11)	
Sanitation	.141	Refuse Removal	.265(c)(20)(vi)	
Application	.141(a)(1)	Ropes, Cables, Slings, and	.265(c)(24)	
Change Rooms	.141(e)	Chains.		
Effective Dates	.149	Stackers and Unstackers	.265(c)(26)	
Food Handling	.141(h)	Standards Sources	.265(a)(2), (j);	
Hazardous Waste Oper-	.120(b)(13), (n)		.268	
ations.		Traffic Control	.265(c)(31)	
Housekeeping	.141(a)(3)	Tramways	.265(c)(19)	
Insect Control	.141(a)(5)	Trestles	.265(c)(19)	
Lunchrooms	.141(g)	Vehicles	.265(c)(30)	
Rodent Control	.141(a)(5)	Saws:		
Sawmills	.265(h)	Band	.213(i)	
Standards Sources	.150	Band Resaws	.213(i)	
Toilet Facilities	.141(c)	Circular	.213(f); .243(a)(1)	
Vermin Control	.141(a)(5)	Circular Resaws	.213(e)	
Washing Facilities	.141(d) ´	Cracked	.243(a)(4)	
Waste Disposal		Cylindrical Saws	.214(c)	
Water Supply		Drag		
	. ,	•	• •	

SUBJECT INDEX FOR 29 CFR PART 1910—OC-CUPATIONAL SAFETY AND HEALTHSTANDARDS—Continued

TIERETTIOTANDANDO CONTINO	200	TIERETHOTANDANDO CONTINO	aca
Subject term	Section No.	Subject term	Section No.
Forging Machines	.218(j)(2)	Fire Protection	.106(g)(9)
Heading Bolt	.214(a), (c)	Handling	.106(g)(1)
Inspection	.213(s)	Heating Equipment	.106(g)(6)
Radial	.213(h)	Ignition Sources	.106(g)(8)
Ripsaws	.213(c)	Marine Stations	.106(g)(4)
Swing Cutoff	.213(g)	Multi-piece rim wheels,	.177
Table	.213(d)	servicing.	,
Scaffolding: (see also Scaffolds)	.213(u)	Private Stations	.106(g)(2)
Safety Requirements	.28		
Scaffolds: (see also Ladder	.20	Storage	.106(g)(1)
		Waste Disposal	.106(g)(7)
Stands Listings by Names of		Liquefied Petroleum Gases	.110(h)
Scaffolds)	200	Containers	.110(h)(2)
Boatswain's Chair	.28(j)	Accessories	.110(h)(3)
Bricklayers' Square	.28(I)	Capacity	.110(h)(5)
Carpenters' Bracket	.28(k)	Installation	.110(h)(6)
Chicken Ladders	.28(t)	Protecting Fittings	.110(h)(7), (9)
Coupler, Mobile	.29(d)	Valves	.110(h)(3)
Crawling Boards	.28(t)	Dispensing Devices	.110(h)(11)
Decorators'	.28(o)	Electrical Systems	.110(h)(13)
Float	.28(u)	Fire Protection	.110(h)(14)
Horse	.28(m)	Fittings	.110(h)(7)
Interior Hung	.28(p)	Piping	.110(h)(7)
Ladder-Jack	.28(q)	Pumps	.110(h)(10)
Masons' Adjustable Multiple-	.28(f)	Safety Relief Valves	.110(h)(4)
Point Suspension.	.20(1)	Truck Unloading	.110(h)(8)
Needle Beam	.28(n)		.110(h)(7)
		Valves	
Outrigger	.28(e)	Setscrews	.219(h)
Plasterers'	.28(o) .66	Sewage Disposal	.142(e)
Powered platforms		Shafting Guarding:	040(-)(0)
Roofing Brackets	.28(s)	Horizontal	.219(c)(2)
Ship	.28(u)	Inclined	.219(c)(3)
Single-Point Adjustable Sus-	.28(i)	Vertical	.219(c)(3)
pension.	00(1)	Sheaves:	470(1)(4)
Stone Setters' Adjustable	.28(h)	Crane Hoists	.179(h)(1)
Multiple Point Suspension.	22(0) () (() (()	Shelters, Labor Camps: (see	.142(b)
Suspension	.28(f), (g), (h), (i)	also Facilities, Labor Camps).	,
Swinging	.28(g)	Ship Scaffolds: (see also Float	.28(u)
Tube and Coupler	.28(c)	Scaffolds).	,
Tube and Coupler, Mobile	.29(d)	Side-Rolling Ladders	.25(c)(5)
Tubular Welded Frame	.28(d), .29(b)	Signs and Tags: (see also Mark-	
Tubular Welded Sectional	.29(c)	ings)	
Folding.		Accident Prevention	.145
Two-Point Suspension	.28(g)	Classification	.145(c)
Window-Jack	.28(r)	Definitions	.145(b)
Wood Pole	.28(b)	Use Classification	.145(c)
Scaffolds, Manual Mobile: (see	.29	Biological Hazards	.145(e)(4), (f)(8)
also Work Platforms, Mobile		Caution	.1001(g),
Scaffolds).			.145(c)(2),
Scientific Diving (see Diving, Sci-			(d)(4), (f)(6)
entific		Colors	.145(d)
Semigantry Cranes: (see Gantry		Danger	.145(c)(1), (d)(2),
Cranes)		· ·	(e)(3), (f)(5)
Separation Walls: (see also Dis-		Design	.145(d), (f)(4)
tances From Hazards)		Effective Dates	.149
Ammonium Nitrate	.109(i)(5)	Egress Means	.37(q)
Service Stations:	(-/(-/	Exits	.37(q)
Flammable and Combustible	.106(g)	Gas Mask Canisters	.134(g)
Liquids.	(9)	Hazardous materials, reten-	.1201
Dispensing Systems	.106(g)(3)	tion of DOT markings.	201
Drainage	.106(g)(3)	Powered Platforms	.66(f)(7)(vi)
Electrical Equipment		Pulp and Paper Mills	
Licotrical Equipment		Taip and Laper Mino	

HEALTHSTANDARDS—Continu	ied	HEALTHSTANDARDS—Continu	ied
Subject term	Section No.	Subject term	Section No.
Radiation Warning	.97(a)(3)	Electrostatic Apparatus	.107(h), (1)
Respirators	.134(g)	Fire Protection	.107(f)
Safety Instruction	.145(c)(3), (d)(6)	Flammable Liquids Storage	.107(e)
Slow-Moving Vehicles	.145(d)(10)	Fusion Apparatus	.107(j)
Specifications	.93a(g)(ii), .145	Ignition Sources	.107(c)
Standards Sources	.150	Location	.94(c)(2)
Wordings	.145(e)	Maintenance	.106(g)
Single-Point Adjustable Suspen-	.28(i)	Make-Up Air	.94(c)(7)
sion Scaffolds.		Organic Peroxide Coatings	.107(m)
Single-Rung Ladders	.25(c)(3)(ii)	Powder Coatings	.107(I)
Mason's	.25(c)(4)(iii)	Spray Booths	.94(c)(3), .107(b)
Skylight Floor Openings	.23(a)(4)	Spray Rooms	.94(c)(4)
Sleeping Facilities, temporary	.120(n)(5)	Undercoatings	.107(k)
Sleeves, Rubber Insulating	.137	Velocity	.94(c)(6)
Slings	.184	Ventilation	.94(c)(5), .107(d)
Slurries	.109(h)	Spray Liquid Heaters	.107(e)(7)
Small Arms Ammunition	.109(j)	Spraying Operations	.107(g)
Primers	.109(j)(4)	Sprinkler Systems:	
Smokeless Propellants	.109(j)(3)	Egress	.37(m)
Storage	.109(j)	Sprinkler Systems, Automatic	.159
Smokeless Propellants	.109(j)(3)	Acceptance tests	.159(c)(3)
Smoking:	407()(0)	Design	.159(c)(1)
Dual Component Coatings	.107(m)(2)	Drainage	.159(c)(7)
Explosives	.109(e)(1)	Exemptions	.159(a)
Flammable Liquids	.106(d)(7)(iii)	Hose Connections	.159(c)(5)
Powder Coatings	.107(I)(4)(iii)	Hydraulically Designed	.159(c)(11)
Spraying	.107(g)(7),	Maintenance	.159(c)(2)
0	(I)(4)(iii), (m)(2)	Protection of Piping	.159(c)(6)
Snagging Machines	.215(b)(7)	Sprinkler Alarms	.159(c)(9)
Sources of Standards: (see		Sprinkler Spacing	.159(c)(10)
Standards Sources)		Water supply	.159(c)(4)
Special Industries:	262	Sprinklers	405(6)
Bakeries	.263	Dip Tanks	.125(f)
Cooperage	.214	Egress Means	.37(m)
Forging	.218	Sprockets	.219(f)
Hazardous Waste Oper-	.120	Stability Margin:	100(=)(1)(i) (ii)
ations.	264	Crane Loads	.180(c)(1)(i)–(iv)
Laundries	.264	Stainless Steel Cutting Stairs, Fixed Industrial	.252(c)(12) .24
Paper and Paperboard Mills	.261 .216	Handrails	.24 .24(h)
Plastics Industry Pulp Mills	.261	Length of Stairways	.24(II) .24(g)
Pulpwood Logging	.266	Railings	.24(g) .24(h)
Rubber Industry	.216	Rise Angle	.24(f)
Sawmills	.265	Strength	.24(c)
Standards Sources	.268	Treads	.24(f)
Textiles	.219(a)(3), .262	Vertical Clearance	.24(i)
Woodworking	.213	Width	.24(d)
Spill Containment	.106(d)(6)(iii)	Standards Sources:	.24(u)
Spot and Seam Welding Ma-	.255(b)	Accident Prevention Signs	.150
chines.	.200(b)	and Tags.	.100
Spray Booths	.107(b)	Acetylene	.115
Spray Finishing	.107	Air Contaminants	.99
Air Flow	.94(c)(6)	Air Receivers	.169(a)(2), .170
Application	.107(n)	Anhydrous Ammonia	.115
Automobile Undercoatings	.107(k)	Asbestos	.99
Clean Air	.94(c)(7)	Blasting Agents	.115
Combustible Liquids Storage	.107(e)	Color Codes	.150
Curing Apparatus	.107(c)	Combustible Gases	.115
Drying Apparatus	.107(j)	Combustible Liquids	.115
Dual Component Coatings		Compressed Gas Equipment	-
Electrical Systems		Compressed Gases	
	(0)	- 5p. 00000	•

SUBJECT INDEX FOR 29 CFR PART 1910—OC-CUPATIONAL SAFETY AND HEALTHSTANDARDS—Continued

TIERETHOTANDARDO CONTINO	100	TIERETTIOTANDANDO CONTINO	100
Subject term	Section No.	Subject term	Section No.
Cranes	.189	Maintenance	.158(e)(2)
Derricks	.189	Water Supply	.158(d)
Dip Tanks	.115	Stands, Ladder: (see also Scaf-	()
Egress Means	.39	folds; Work Platforms, Mobile)	
Environmental Controls	.99, .150	Stationary Derricks: (see also	.181
Explosives	.115	Derricks).	
First Aid	.153	Static Sparks	.219(p)(2)(ii)
Flammable Liquids	.115	Steps: (see Stairs)	
Guarding Machinery	.221	Stepladders:	
Hand-Held Equipment	.246	Portable Metal	.26(a)(3)
Hazardous Materials	.115	Stepladders, Portable	.25(c)(2)
Hydrogen	.115	Sticking Machines	.213(n)
Indoor Storage	.189	Stiffleg Derricks: (see also Der-	.181
Ionizing Radiation	.99	ricks).	
Labor Camps	.150	Stone Setters' Adjustable Mul-	
Ladders	.31	tiple-Point:	00(1)
Life Safety Code	.39	Suspension Scaffolds	.28(h)
Liquefied Petroleum Gases	.115	Stopping Limits, Mills and Calenders.	.216(f) (1)–(3)
Machinery Guarding	.221		
Manlifts	.69	Stops: (see also Safety Devices)	69(a)(E) (6)
Materials Handling	.189	Manlifts Storage: (see also Materials	.68(c)(5), (6)
Medical Medical Services	.153	Storage: (see also Materials Storage: Storage Areas; Tank	
	.153 .115	Storage: Storage Areas, Tank Storage: Tank Storage, Port-	
Nitrous Oxide Noise Exposure	.99	able)	
Nonionizing Radiation	.99	Ammonium Nitrate	.109(i)
Nonwater Disposal Systems	.150	Anhydrous Ammonia	.111
Occupational Health	.99	Blasting Agents	.109(g)(5)
Oxygen	.115	Buildings	.106(d)(5)
Physical Hazards Markings	.150	Mercantile Occupancies	.106(d)(5)(iv)
Platforms, Powered	.69	Office Occupancies	.106(d)(5)(iii)
Powered Industrial Trucks	.189	Warehouses	.106(d)(5)(v)
Powered Platforms	.69	Clothing	.107(g)(4)
Powered Tools, Hand and	.246	Compressed Gases	.101(b), .167–
Portable.	-	,	.168
Railings	.31	Containers, Bulk Oxygen	.104(b)(4), (6)
Safety Color Codes	.150	Explosives	.109(c), (e)(2),
Sanitation	.150		(b)(1)
Signs and Tags	.150	Flammable and Combustible	.106(b), (d)
Special Industries	.274	Liquids.	
Spray Finishing	.115	Inside Storage Rooms	.106(d)(4)
Tanks, Cargo and Portable	.170	Storage Inside Buildings	.106(d)(5)
Toeboards	.31	Storage Outside Build-	.106(d)(6)
Toxic Substances	.1499	ings.	
Vehicle Mounted Work Plat-	.69	Indoor Rooms	.106(d)(5)
forms.		Liquefied Petroleum Gases	.110
Ventilation	.99	Logs	.265(d)
Walking-Working Surfaces	.31	Lumber	.265(c)(27)
Wall Openings	.31 .158	Pulp and Paper Mills	.261(c), (d)
Standpipe and Hose Systems Equipment	.158(c)	Pulpwood Logging Respirators	.266(e)(12)
Hose	.158(c)(3)	Service Stations	.134(f)(5) .106(g)(1)
Hose Outlets and Con-	.158(c)(2)	Storage Areas:	.100(g)(1)
nections.	.100(0)(2)	Aisles and Passageways	.176(a)
Nozzles	.158(c)(4)	Bridge Plates	.178(j), (k)(4)
Reels and Equipment	.158(c)(1)	Clearance Signs	.176(j), (k)(4)
Exceptions	.158(a)(2)	Clearances	.176(a)
Protection	.158(b)	Dockboards	.178(j), (k)(4)
Scope and Application	.158(a)(1)	Drainage	.176(d)
Tests and Maintenance	.158(e)	Housekeeping	.176(c)
Acceptance Tests		Lighting	
•	` / ` /	5 5	` '

SUBJECT INDEX FOR 29 CFR PART 1910—OC-CUPATIONAL SAFETY AND SUBJECT INDEX FOR 29 CFR PART 1910—OC-CUPATIONAL SAFETY AND HEALTHSTANDARDS—Continued

HEALTHSTANDARDS—Continued

Subject term	Section No.	Subject term	Section No.
Noxious Gases	.178(i)	Storage Cabinets	.106(d)(3)
Railroad Cars	.178(k)(2)–(4)	Temporary Floor Openings	.23(a)(7)
Securing	.176(b)	Temporary Labor Camps: (see	.142
Trucks, Highway	.178(k)(1), (3);	also Labor Camps, Tem-	
	(m)	porary).	
Storage Batteries: (see Battery		Tempering Tanks	.126(a)
Changing and Charging)		Tenoning Machines	.213(k)
Storage Bridge Cranes: (see		Telecommunications	.268
Gantry Cranes)		Testing:	
Storage, Tanks: (see Tank Stor-		Bulk Oxygen	.104(b)(8)(v)
age; Tank Storage, Portable)	00()(0)	Cranes	.179(k), .180(e)
Straight Ladders, Portable Metal	.26(a)(2)	Derricks	.18(e)
Surface Grinders	.215(b)(5)	Fire Extinguishers:	.157(e)
Swing Frame Grinders	.215(b)(6)	Gaseous Hydrogen Systems	.103(b)(1)(vi)
Swing-Head Lathes Swinging Locomotive Cranes	.213(o) .180(i)(6)	Liquefied Hydrogen Systems	.103(c)(1)(vii)
Swinging Scaffolds: (see also	.28(g)	Piping Powered Platforms	.106(c)(7)
Two-Point Suspension Scaf-	.20(g)	Radiation Alarm	.66(g) .96(f)(3)
folds).		Sprinkler Systems	.159(c)(3)
Switches:		Standpipe and hose sys-	.158(e)
Electric	.305(c)	tems.	1.00(0)
Cranes	.179(g)(5)	Storage Tanks	.106(b)(7)
Trip and Emergency	.216(e)	Textiles:	
Table Saws	.213(d)	Acid Carboys	.262(nn)
Tags: (see Signs and Tags)	, ,	Bleaching	.262(p)
Tanks: (see also Cargo Tanks—		Calenders	.262(ee)
Portable Tanks)		Caustics	.262(00)
Hardening	.126(a)(1)(i),(ii)	Color-Mixing Room	.262(kk)
Tempering	.126(a)	Cotton Cards	.262(e)
Tanks, Dip: (see also Dip Tanks)	.123–.126	Cotton Combers	.262(j)
Tanks, Storage:	400(1)	Drawing Frames	.262(j)
Flammable and Combustible	.106(b)	Drying Cans	.262(w)
Liquids.	10C(b)(1)(iii)	Drying Tumblers	.262(cc)
Atmospheric Tanks Construction	.106(b)(1)(iii) .106(b)(1)	Dyeing Jigs Dye Vats	.262(u) .262(mm)
Corrosion	.106(b)(1) .106(b)(1)(vi)	Extractors	.262(IIIII)
Diking	.106(b)(1)(vii)	First Aid	.262(pp)
Ignition Sources	.106(b)(6)	Flat Work Ironers	.262(x)
Installation:		Folders, Overhead	.262(jj)
Above Ground,	.106(b)(2)	Garnet Machines	.262(f)
Outside.		Gill Boxes	.262(k)
Inside Buildings	.106(b)(4)	Hand Boiling Machines	.262(hh)
Underground	.106(b)(3)	Kiers	.262(q)
Low Pressure Tanks	.106(b)(1)(iv)	Lappers	.262(m)
Materials	.106(b)(1)(i)	Looms	.262(n)
Pressure Vessels	.106(b)(1)(v)	Mercerizing Ranges	.262(s)
Supports	.106(b)(5)	Nip Guards	.262(dd)(1), (v),
Testing	.106(b)(7)	•	(z)
Venting	.106(b)(2)(iv), (v),	Openers	.262(d)
	(vi), (3)(iv),	Padders	.262(v)
Tanks, Storage, Portable:	(4)(ii), (iii)	Personal Protective Equip- ment.	.262(qq)
Flammable and Combustible	.106(d)	Pickers	.262(d)
Liquids.	.100(u)	Power Transmission	.219(a)(3)
Application	.106(d)(1)(i)	Printing Machines	.262(dd)
Capacity	.106(d)(1)(l)	Rings Frames	.262(i)
Design	.106(d)(2)	Roll Bench	.262(j)
Exceptions	.106(d)(1), (2)	Rope Washers	.262(bb)
Fire Protection	.106(d)(7)	Sanforizing and Palmer Ma-	.262(aa)
Indoor Storage	.106(d)(4), (5)	chines.	` ′
Outdoor Storage		Shearing Machines	.262(o)
<u> </u>		-	

SUBJECT INDEX FOR 29 CFR PART 1910—OC-CUPATIONAL SAFETY AND HEALTHSTANDARDS—Continued

Subject term	Section No.	Subject term	Section No.
Slashers	.262(h)	X-ray Inspection	.252(d)(1)(vii)
Slubbers	.262(j)	Transportation:	
Spinning Mules	.262(g)	Blasting Agents	.109(g)(6)
Standards Sources	.262(a)(2), .265(j)	Explosives	.109(d)
Staple Cullers	.262(ff)	Fire Extinguishers	.109(d)(2)(iii)
Tanks, Open	.262(II)	Markings	.109(d)(2)(ii)
Tenter Frames	.262(t)	Vehicles	.109(d)(2), (3)
Tumblers	.262(cc)	Trapdoors	.23(a)(5)
Warpers	.262(i)	Traps, Air Receivers	.169(b)(2)
Worsted Drawingoe Protection: (see Foot Pro-	.262(I)	Treads, Stairs	.24(f)(k)
tection)		Treadles Trestle Ladders, Portable:	.217(b)(4)
oeboards:		Metal	.26(a)(4)
Cranes	.179(d)(3)	Wood	.25(c)(3)(v)
Definition	.21(a)(9)	Trimming Presses	.218(g)
Power Transmission Appa-	.219(o)(5)	Trips, Two-Hand	.217(b)(6)
ratus.	.219(0)(3)	Trolley Bumpers, Cranes	.179(e)(3)
Powered Platforms	.66(f)(5)(i)(G)	Trolley Ladders, Portable	.25(c)(5)
Walking-Working Surfaces	.23(a)(2), (3)(ii),	Trolley Stops, Cranes	.179(e)(1)
Walking Working Curaces	(e)	Truck Cranes: (see Crawler, Lo-	.180
oilet Facilities: (see also Toilets)	.141(c)	comotive and Truck Cranes).	.100
Construction	.141(c)(2), (3)	Trucks	.178(k), (m)
Hazardous Waste	.120(n)(3)	Forklift	.261(c)(1)
Labor Camps	.142(d)	Hand	.261(m)(1)
Lavatories	.141(d)(2)	Highway	.178(k), (m)
Minimum Numbers	.141(c)(1), (d)(2)	Powered Industrial	.178
Towels	.141(d)(3)(v)	Trucks, Powered Industrial: (see	.178
Washing Facilities	.141(e)(1)(vii), (d)	also Powered IndustrialTrucks).	
ongs, Upsetters	.218(h)(4)	Tube and Coupler Scaffolds	.28(c)
ooling	.217(d)(5)	Tube and Coupler Scaffolds, Mo-	.29(d)
orch Valves, Welding	.252(a)(4)(ii)	bile.	- (- /
owels	.141(d)(3)(v)	Tubing: (see Piping, Fittings, and	
owers, Scaffolds: (see Ladder	.29	Tubing)	
Stands and Scaffolds; Scaf-		Tubular Welded Frame Scaffolds	.28(d)
folds; Work Platforms, Mobile).		Tubular Welded Frame Scaf-	.29(b)
ractors: (see also Powered In-	.178	folds, Mobile.	
dustrial Trucks).		Tubular Welded Sectional Fold-	.29(c)
railers	.111(d)(7)	ing Scaffolds.	
raining Personnel	.96(i), .217(e)(3)	Turning Machines	.213(o)
Bloodborne pathogens, ex-	.1030(e)(5),	Two-Point Suspension Scaffolds	.28(g)
posure to.	(g)(2)	Two-Section Rung Ladders	.25(c)(3)(iii)
Electrical safety-related work	.332	U-Guards	.219(m)(3)
practices.		Underground Storage Tanks,	.106(b)(3)
Fire brigades	.156	Flammable and	
Fire extinguishers	.157(g)	CombustibleLiquids.	
Hazardous chemicals	.1200	Location	.106(b)(3)(i)
Hazardous chemicals, high-	.119(g)	Depth and Cover	.106(b)(3)(ii)
ly, process safety man-		Corrosion Protection	.106(b)(3)(iii)
agement.	400() ()(=)	Vents	.106(b)(3)(iv)
Hazardous waste operations	.120(e), (p)(7),	Unit Physical Operations	.106(e)(3)(v)
	(q)(6)	Upsetters	.218(h)
Respirators	.134(b)(3), (e)(5)	Dies Changing	.218(h)(5)
Telecommunications	.268(c)	Lockouts	.218(h)(2)
Truck Operators	.178(I)	Manual Controls	.218(h)(3)
Working platform operations	.66(i)(1)	Supporting Foundations	.218(h)(1)
	.252(d)(1)	Tongs	.218(h)(4)
ransmission Pipeline Welding		Valves: (see also Piping, Valves,	l
ransmission Pipeline Welding Construction Standards	.252(d)(1)(v)		
ransmission Pipeline Welding Construction Standards Electric Shock	.252(d)(1)(iii)	and Fittings)	400(1)(0)
ransmission Pipeline Welding Construction Standards			.169(b)(3) .110(b)(7)

SUBJECT INDEX FOR 29 CFR PART 1910—OC-CUPATIONAL SAFETY AND SUBJECT INDEX FOR 29 CFR PART 1910—OC-CUPATIONAL SAFETY AND HEALTHSTANDARDS—Continued

HEALTHSTANDARDS—Continued

HEALTHSTANDARDS—COILLING	ieu	HEALTHSTANDARDS—COILLING	ieu
Subject term	Section No.	Subject term	Section No.
Vaporizers:		Ladders:	
Liquefied Petroleum Gases	.110(b)(11)	Fixed	.27
Liquid Hydrogen	.103(c)(1)(viii)	Portable:	,
Liquid Oxygen	.104(b)(7)	Metal	.26
Vehicles, slow-moving, signs	.145(d)(10)	Wood	.25
Veneer Machinery	.30(c)	Stands	.29
Cutters	.213(q), (s)(13)	Passageways	.29 .22(b)
Ventilation	.94, .107(d)		l ' '
Abrasive Blasting	.94(a)	Scaffolding Safety	.28
Asbestos	.1001(c)(1)(ii)	Scaffolds (Towers)	.29
Bulk Oxygen Systems	.104(b)(3)(xii)	Stairs, Fixed Industrial	.24
Bulk Plants	.106(f)(2)(iii)	Standards Sources	.31
Confined Spaces	.255(e)(4)(ii), (f)	Wall Openings Guarding	.23
Dip Tanks	.124(b),	Working Surfaces	.30
Dip Tariko	.125(d)(2)	Wall Cranes: (see Gantry	
Effective Dates	.98	Cranes)	
Electrostatic Spraying	.107(i), .107(r)(9)	Wall Openings (Holes)	.23(b)
Grinding, Polishing, and	.94(b)	Warehouses:	
Buffing.	.34(0)	Ammonium Nitrate	.109(i)(4)
Inside Storage Rooms	.106(d)(4)(iv)	Flammable Liquids	.106(d)(5)(v)
Laundries	.262(c)(4)(ii),	Warning Devices and Signs:	. , , , , ,
Lauriuries	(d)(1)(ii)	(see also Signs and Tags)	
Powder Coatings	.107(1)(2)	Bloodborne pathogens	.1030(g)(1)
Processing Buildings	.107(1)(2) .106(h)(3)(iii)	Cranes	.179(i)
Sawmills	.265(c)(7)	Ionizing Radiation	.96(f)
Spray Finishing	.94(c)(5)	Manlifts	.68(c)(7)
Spraying Operations	.94(c), .107(d)	Nonionizing Radiation	.97(a)(3)
Exhaust Duct System	.107(d)(3), (7)	Washing Facilities	.141(d), .142(f),
Fan-Rotating Element	.107(d)(4)	vvdorning i donnico	.120(n)(6)
Independent Exhaust	.107(d)(3)	Waste Disposal	.141(a)(4)
Room Intakes	.107(d)(11)	Asbestos	.1001(h)(2)
Standards Sources	.99	Bulk Plants	.106(f)(7)
Venting, Tanks:		Containers	.141(g)(3)
Aboveground	.106(b)(2)(iv)–(vi)	Dip Tanks	
Inside	.106(b)(4)(ii)	lonizing Radiation	.125(e)(4)(ii),(iii) .96(k)
Portable	.106(d)(2)(ii)		
Underground	.106(b)(3)(iv)	Labor Camps	.142(e), (h)
Vents: (see Venting)		Processing Plants	.106(h)(8)(iii)
Vermin Control	.141(a)(5)	Radiation	.96(k)
Vinyl Chloride	.1017	Service Stations	.106(g)(7)
Emergency situations	.1017(i)	Spraying	.107(g)(3)
Hazardous operations	.1017(h)	Water Gels	.109(h)
Medical surveillance	.1017(k)	Water Spray Extinguishing Sys-	.163
Methods of compliance	.1017(f)	tems, Fixed.	
Monitoring	.1017(d)	Water Supply:	
Permissible exposure limit	.1017(c)	Hazardous waste operations	.120(n)
Regulated area	.1017(e)	Labor Camps	.142(c)
Respiratory protection	.1017(g)	Nonpotable Water	.141(b)(2)
Signs and labels	.1017(I)	Potable Water	.141(b)(1)
Training	.1017(j)	Sprinkler Systems	.159(c)(4)
Walking-Working Surfaces:	3 ,	Standpipe and Hose Sys-	.158(d)
Aisles	.22(b)	tems.	
Covers	.22(c)	Weather Protection Manlifts	.68(b)(15)
Definitions	.21 ′	Welding: (see also Acetylene	.251–.257
Fixed Industrial Stairs	.24	Generators; Arc Welding;	
Floor Loading	.22(d)	Flash Welding Equipment; Re-	
Floor Openings Guard	.23	sistance Welding Equipment;	
General Requirements	.22	Welding Machines, Portable).	
Guardrails	.22(c)	Beryllium	.252(c)(8)
Housekeeping	.22(a)	Cadmium	.252(c)(1)(v), (9)
•			•

SUBJECT INDEX	FOR 29	CFR PART	1910-Oc-
CUPATIONAL		SAFETY	AND
HEALTHSTAND	ARDS—	Continued	

Subject term	Section No.	Subject term	Section No
Chemicals, highly haz-	.119(k)	Band Saws and Resaws	.213(i)
ardous, process safety		Boring Machines	.213(l)
management; hot-work		Circular Resaws	.213(e)
permits.		Construction	.213(a)
Cleaning Compounds	.252(c)(11)	Controls	.213(b)
Concentrations, Maximum	.252(c)(1)(iii)	Crosscut Table Saws	.213(d)
Allowable.	1202(0)(1)(11)	Definitions	` '
Containers	.252(a)(3)		.211(a)
Contamination	.252(d)(0)	Drag Saws	.213(r)
Definitions	.251	Effective Dates	.220
Exhaust Hoods	.252(c)(3)	Glue Spreaders, Roll-Type	.213(r)
Fire Protection	.252(a)(2)(i), (ii),	Hand-Fed Crosscut Table Saws.	.213(d)
e	(xv)	Hand-Fed Ripsaws	.213(c)
First Aid Equipment	.252(c)(13)	Inspection	.213(s)
Fluorine Compounds	.252(c)(1)(v), (5)	Jointers	.213(j)
Labels	.252(c)(1)(iv)	Maintenance	.213(s)
Ladders, Fixed	.27(b)(6)	Matching Machines	.213(n)
Lead	.252(c)(7)	Molding Machines	.213(n)
Liquefied Petroleum Gases	.110(b)(4)	Mortising Machines	.213(I)
Mercury	.252(c)(10)		
Piping Systems, Mechanical	.252(d)(2)	Planing Machines	.213(n)
Personnel Protection	.252(b)	Profile Lathes	.213(o)
Precautions	.252(a)(2),	Radial Saws	.213(h)
	.255(e)	Ripsaws	.213(c)
Prohibited Areas	.252(a)(2)(vi)	Sanding Machines	.213(p)
Screens	.252(c)(1)(ii)	Self-Fed Circular Saws	.213(f)
Spot and Seam	.255(b)	Standards Sources	.221
Stainless Steels	.252(c)(12)	Sticking	.213(n)
Supervisory Responsibility	.252(a)(2)(xiv)	Swing Cutoff Saws	.213(g)
Transmission Pipelines	.252(d)(1)	Swing Head Lathes	.213(o)
Ventilation	.252(d)(1) .252(c)(1)(ii),	Table Saws	.213(d)
ventilation		Tenoning Machines	.213(k)
7ina	(c)(2)–(4)	Turning Machines	.213(o)
Zinc	.252(c)(6)	Veneer Cutters	.213(g)
/elding Machines, Portable	.255(c)		
Clevis	.255(c)(3)	Wood Heel Turning Ma-	.213(o)
Counterbalance	.255(c)(1)	chines.	040()
Grounding	.255(c)(6)	Wood Shapers	.213(m)
Holder, Movable	.255(c)(5)	Woodworking Tools, Portable	.243(a)
Safety Chains	.255(c)(2)	Powered.	
Switch Guards	.255(c)(4)	Belt Sanding Machines	.243(a)(3)
/harves:		Circular Saws	.243(a)(1)
Bulk Plants	.106(f)(4)	Cracked Saws	.243(a)(4)
Chemical Plants	.106(i)(2)	Dead-Man Controls	.243(a)(2)
Distilleries	.106(i)(2)	Grounding	.243(a)(5)
Explosives	.109(f)	Sanding Machines	.243(a)(3)
Marine Service Stations	.106(g)(4)	Work Platforms	.66, .67
Refineries	.106(i)(2)	Elevating and Rotating	.67
/heels, Multi-Piece Rim: Serv-	.177	Powered Platforms	.66
icing.		Vehicle-Mounted	.67
/inch Heads, Derricks	.181(i)(5)	Application	.67(b)(1)
/ind Indicators	.179(b)(4)	Design	.67(b)(2)
/indow-Jack Scaffolds	.28(r)	Work Platforms, Mobile: (see	.29(e)
Guardrails	.28(r)(3)	also Scaffolds).	.23(6)
Use	.28(r)(1), (2)		30
/ood Heel Turning Machines	.213(o)	Working Surfaces: (see also	.30
/ood Ladders, Portable: (see	.25	Walking-Working Surfaces).	050(-1)(0)(")
also Ladders, Portable Wood).		X-ray Inspections, Mechanical	.252(d)(2)(ii)
ood Pole Scaffolds	.28(b)	Piping Systems.	,
lood Shapers		Zinc	.252(c)(6)
1000 SHapels	.213(m)	Confined Spaces	.252(c)(6)(i)
Vooden Guards	.219(o)(2)	Indoors	.252(c)(6)(ii)